

The Industry's Complete Home, Hearth and Fireplace Furnishings Supplier

| AES Contact and Terms | Page Number |
|--|----------------|
| About AES | b |
| Catalog Navigation - Products by Tab | С |
| Product Availability by State and Territory Map | e-i |
| Index | k-o |
| Standard Terms - Contact Information | q-r |
| Standard Terms - Distribution Center Locations | S |
| Standard Terms - Shipping | t |
| Standard Terms - Billing | u |
| Standard Terms - Product Terms and Returns | V |
| Standard Terms - Ordering Product & Pick Tickets | w |
| Standard Terms - Co-op Guidelines | X |
| Standard Terms - Display Guidelines | У |
| Standard Terms - Warranty Programs | Z |
| Dealer Service Support Policy | aa-ab |
| POP Materials | ac-aj |
| AES Product Order Form | ak |
| Co-op and Display Forms | al-am |
| Warranty & Product Return Authorization Forms | an-ao |

We endorse



AES is a proud sponsor of these affiliate industry organizations:

Arizona Midwest North Central Northwest Oregon Pacific

Rocky Mountain South Central





Our Mission Statement

Associated Energy Systems is a high-spirited sales company based on integrity and great customer service. As a market leader, we consistently distribute the best products and values to select customers in the home and hearth industries. Our business partnerships insure mutual profitability and excellence both personally and professionally.

Who We Are

Associated Energy Systems (AES) is a two-step, third generation distribution company providing a wide variety of high quality domestic and imported products to specialty retailers in the hearth and home industry.

What We Do

As a two-step distribution company our goal is to provide retailer establishments with quality products that deliver strong margins and above average returns.

We strive to offer a "One Stop Shopping" experience by conveniently offering a wide selection of products to our valued customers.

This Product Catalog outlines nearly 7,500 items available to the home & hearth retailer. In addition to traditional hearth products, AES provides a mix of distinctive outdoor products for the warmer seasons of the year.

AES will continue to be measured by exceeding customer expectations as we enter a new generation of retailing.

Kirk Newby President

Catalog Navigation - Products by Tab

Section 100 Wood Chimney & Pipe

- Duravent Class A Venting
- U.S. Fireplace Dampers
- Reliance Chimney Caps
- HYC Chimney Caps

• American Chimney Shrouds & Pots

Section 200 Pellet Venting

- Duravent Pellet Venting
- Z Flex Pellet Venting
- Misc. Pellet Venting Components

Section 300 Wood Liner & Components

- Z Flex Wood Venting
- Durablanket Insulation
- Reliance Wood Venting Adapters
- Reliance Masonry Liner System

Duravent Wood Venting

Section 400 Gas Venting

- Duravent Gas Venting
- Z Flex Gas Venting
- RHP Gas Timer
- Sturgis Gas Hoses

- Log Lighters, Connectors & Valves
- Gastite & FlashShield Gas Piping
- Condar Air Supply

Section 500 Gas Logs

- Real Fyre Gas Logs & Accessories
- Hargrove Gas Logs & Accessories
- Firegear
- Fireglass Plus

Section 600 Fireplace Accessories

- Graysen Woods Hearth Pads
- Ember Guard (HYC) Steel Hearth Pads
- HYC Firepit & Log Rack
- Goods of the Woods Firestarters, Rugs
- & Accessories
- Condar Totes, Baskets & Screens
- Liberty Foundry Grates
- Empire Heaters

Section 700 Fireplaces, Inserts & Stoves

- Real Fyre Gas Appliances
- Kingsman Gas Appliances
- True North Gas, Pellet and Wood Appliances
- Faber Gas Fireplaces
- Plaza Gas Fireplaces
- Nectre Wood Appliances
- Empire Gas Appliances

Section 800 Maintenance & Installation

- Forrest Paint (Stove Bright) Paint, Cleaners & Accessories
- Meeco Paint, Cleaners, Gasket, Silicone & Accessories.
- Condar Thermometers, Cumbustors & Air Supply
- HYC Stove Board
- Speedy White Cleaner
- AES Gasket Spools

- Rutland Gasket, Cement, Firestarters & Accessories
- Sooteater Chimney Cleaning
- Saver Systems Maintenance
- Skytech Remotes, Valves & Accessories
- Flame Tec
- Robertshaw Thermostats & Thermocouples
- SIT Regulators & Controls
- Enervex Chimney Fans
- Greenfan Replacement Fans

Section 900 Electric Fireplaces

- Modern Flames Electric Fireplaces
- Dimplex Electric Fireplaces
- Faber Electric Fireplaces

c

Product Availability by State 2023





























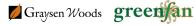






































































American Chimney Shroud, American Fyre Designs, AOG, Barbara Jean, Big Green Egg, Butt Rub, Condar, Dante, Dimplex, Duravent, Dwyer, Ember Guard, Empire, Enervex, Enviro, Faber, Fire Magic, Firegear, Fireglass Plus, Flame Genie, Flame Tec, Forrest Paint, Gastite, Goods of the Woods, Graysen Woods, GreenFan, HYC, Infratech, Jackson Grills, Kingsman, Le Bol, Liberty Foundry, Malco, Marquis, Modern Flames, Nectre, Plaza, Real Fyre, Reliance, Renaissance, RH Peterson, Ritchie, Robertshaw, RSF, Rutland, Saver Systems, SIT, Skamol, Skytech, Sturgis, TIF, U.S. Fireplace Products, Urbana, Z Flex

Arizona: American Chimney Shroud, Barbara Jean, Butt Rub, Condar, Dante, Duravent, Dwyer, Ember Guard, Empire Enervex, Faber, Firegear, Fireglass Plus, Flame Genie, Flame Tec, Forrest Paint, Gastite, Goods of the Woods, Graysen Woods, GreenFan, HYC, Infratech, Jackson Grills, Kingsman, Le Bol, Liberty Foundry, Malco, Marquis, Modern Flames, Nectre, Pacific Energy, Plaza, Real Fyre, Reliance, Renaissance, Ritchie, Robertshaw, RSF, Rutland, Saver Systems, SIT, Skamol, Skytech, Sturgis, TIF, Town & Country, True North, U.S. Fireplace Products, Urbana, Z Flex

American Chimney Shroud, Barbara Jean, Butt Rub, Condar, Dante, Dimplex, Duravent, Dwyer, Ember Guard, Empire, Enervex, Enviro, Faber, Firegear, Fireglass Plus, Flame Genie, Flame Tec, Gastite, Goods of the Woods, Graysen Woods, GreenFan, Hargrove, HYC, Infratech, Jackson Grills, Kingsman, Le Bol, Liberty Foundry, Malco, Marquis, Meeco, Modern Flames, Nectre, Pacific Energy, Plaza, Reliance, Renaissance, RH Peterson, Ritchie, Robertshaw, RSF, SIT, Skytech, Sturgis, TIF, Town & Country, True North, US Fireplace Products, Urbana, Z Flex

Product Availability by State

California: American Chimney Shroud, American Fyre Designs (no so-cal), AOG (no so-cal), Barbara Jean, Butt Rub, Condar, Dante, Dimplex, Duravent, Dwyer, Ember Guard, Empire, Enervex, Enviro, Faber, Fire Magic (no so-cal), Firegear, Fireglass Plus, Flame Genie, Flame Tec, Forrest Paint, Gastite, Goods of the Woods, Graysen Woods, GreenFan, HYC, Infratech, Jackson Grills, Kingsman, Le Bol, Liberty Foundry, Malco, Marquis, Modern Flames, Nectre, Pacific Energy, Plaza, Real Fyre (no so-cal) Reliance, Renaissance, RH Peterson, Ritchie, Robertshaw, RSF, Rutland, Saver Systems, SIT, Skamol, Skytech, Sturgis, TIF, Town & Country, True North, U.S. Fireplace Products, Urbana, Z Flex

Colorado: American Chimney Shroud, American Fyre Designs, AOG, Barbara Jean, Butt Rub, Condar, Dante, Dimplex, Duravent, Dwyer, Ember Guard, Empire, Enervex, Enviro, Faber, Fire Magic, Firegear, Fireglass Plus, Flame Genie, Flame Tec, Forrest Paint, Gastite, Goods of the Woods, Graysen Woods, GreenFan, HYC, Infratech, Jackson Grills, Kingsman, Le Bol, Liberty Foundry, Malco, Modern Flames, Nectre, Pacific Energy, Plaza, Real Fyre, Reliance, Renaissance, RH Peterson, Ritchie, Robertshaw, RSF, Rutland, Saver Systems, SIT, Skamol, Skytech, Sturgis, TIF, Town & Country, True North, U.S. Fireplace Products, Urbana, Z Flex

Hawaii: American Chimney Shroud, American Fyre Designs, AOG, Barbara Jean, Big Green Egg, Butt Rub, Condar, Dante, Dimplex, Duravent, Dwyer, Ember Guard, Empire, Enervex, Enviro, Faber, Fire Magic, Firegear, Fireglass Plus, Flame Genie, Flame Tec, Forrest Paint, Gastite, Goods of the Woods, Graysen Woods, GreenFan, HYC, Infratech, Jackson Grills, Kingsman, Le Bol, Liberty Foundry, Malco, Marquis, Modern Flames, Nectre, Pacific Energy, Plaza, Real Fyre, Reliance, Renaissance, RH Peterson, Ritchie, Robertshaw, RSF, Rutland, Saver Systems, SIT, Skamol, Skytech, Sturgis, TIF, Town & Country, U.S. Fireplace Products, Urbana, Z Flex

Idaho: American Chimney Shroud, American Fyre Designs, AOG, Barbara Jean, Big Green Egg, Butt Rub, Condar, Dante, Dimplex, Duravent, Dwyer, Ember Guard, Enervex, Enviro, Faber, Fire Magic, Firegear, Fireglass Plus, Flame Genie, Flame Tec, Forrest Paint, Gastite, Goods of the Woods, Graysen Woods, GreenFan, HYC, Infratech, Jackson Grills, Kingsman, Le Bol, Liberty Foundry, Malco, Marquis, Meeco, Modern Flames, Nectre, Plaza, Real Fyre, Reliance, Renaissance, RH Peterson, Ritchie, Robertshaw, RSF, Rutland, Saver Systems, SIT, Skamol, Skytech, Sturgis, TIF, U.S. Fireplace Products, Urbana, Z Flex

Illinois: American Chimney Shroud, Barbara Jean, Butt Rub, Condar, Dante, Dimplex, Duravent, Dwyer, Ember Guard, Empire, Enervex, Enviro, Faber, Firegear, Fireglass Plus, Flame Genie, Flame Tec, Gastite, Goods of the Woods, Graysen Woods, GreenFan, Hargrove, HYC, Infratech, Jackson Grills, Kingsman, Le Bol, Liberty Foundry, Malco, Marquis, Meeco, Modern Flames, Nectre, Pacific Energy, Plaza, Reliance, Renaissance, RH Peterson, Ritchie, Robertshaw, RSF, SIT, Skytech, Sturgis, TIF, Town & Country, True North, US Fireplace Products, Urbana, Z Flex

<u>Iowa:</u> American Chimney Shroud, Barbara Jean, Butt Rub, Condar, Dante, Dimplex, Duravent, Dwyer, Ember Guard, Empire, Enervex, Enviro, Faber, Firegear, Fireglass Plus, Flame Genie, Flame Tec, Gastite, Goods of the Woods, Graysen Woods, GreenFan, Hargrove, HYC, Infratech, Jackson Grills, Kingsman, Le Bol, Liberty Foundry, Malco, Marquis, Meeco, Modern Flames, Nectre, Pacific Energy, Plaza, Reliance, Renaissance, RH Peterson, Ritchie, Robertshaw, RSF, SIT, Skytech, Sturgis, TIF, Town & Country, True North, US Fireplace Products, Urbana, Z Flex

Kansas: American Chimney Shroud, Barbara Jean, Butt Rub, Condar, Dante, Dimplex, Duravent, Dwyer, Ember Guard, Empire, Enervex, Enviro, Faber, Firegear, Fireglass Plus, Flame Genie, Flame Tec, Gastite, Goods of the Woods, Graysen Woods, GreenFan, Hargrove, HYC, Infratech, Jackson Grills, Kingsman, Le Bol, Liberty Foundry, Malco, Marquis, Meeco, Modern Flames, Nectre, Pacific Energy, Plaza, Reliance, Renaissance, RH Peterson, Ritchie, Robertshaw, RSF, SIT, Skytech, Sturgis, TIF, Town & Country, True North, US Fireplace Products, Urbana, Z Flex

Louisiana: American Chimney Shroud, Barbara Jean, Butt Rub, Condar, Dante, Dimplex, Duravent, Dwyer, Ember Guard, Empire, Enervex, Enviro, Faber, Firegear, Fireglass Plus, Flame Genie, Flame Tec, Gastite, Goods of the Woods, Graysen Woods, GreenFan, Hargrove, HYC, Infratech, Jackson Grills, Kingsman, Le Bol, Liberty Foundry, Malco, Marquis, Meeco, Modern Flames, Nectre, Pacific Energy, Plaza, Reliance, Renaissance, RH Peterson, Ritchie, Robertshaw, RSF, SIT, Skytech, Sturgis, TIF, Town & Country, True North, US Fireplace Products, Urbana, Z Flex

Michigan (Upper): American Chimney Shroud, Butt Rub, Condar, Dante, Dimplex, Duravent, Dwyer, Ember Guard,

Product Availability by State

Empire, Enervex, Enviro, Faber, Firegear, Fireglass Plus, Flame Genie, Flame Tec, Gastite, Goods of the Woods, Graysen Woods, GreenFan, Hargrove, HYC, Infratech, Jackson Grills, Le Bol, Liberty Foundry, Malco, Meeco, Modern Flames, Nectre, Pacific Energy, Plaza, Reliance, Renaissance, RH Peterson, Ritchie, Robertshaw, RSF, SIT, Skytech, Sturgis, TIF, Town & Country, True North, US Fireplace Products, Urbana, Z Flex

Minnesota: American Chimney Shroud, Butt Rub, Condar, Dante, Dimplex, Duravent, Dwyer, Ember Guard, Empire, Enervex, Enviro, Faber, Firegear, Fireglass Plus, Flame Genie, Flame Tec, Gastite, Goods of the Woods, Graysen Woods, GreenFan, Hargrove, HYC, Infratech, Jackson Grills, Le Bol, Liberty Foundry, Malco, Meeco, Modern Flames, Nectre, Pacific Energy, Plaza, Reliance, Renaissance, RH Peterson, Ritchie, Robertshaw, RSF, SIT, Skytech, Sturgis, TIF, Town & Country, True North, US Fireplace Products, Urbana, Z Flex

Missouri: American Chimney Shroud, Barbara Jean, Butt Rub, Condar, Dante, Dimplex, Duravent, Dwyer, Ember Guard, Empire, Enervex, Enviro, Faber, Firegear, Fireglass Plus, Flame Genie, Flame Tec, Gastite, Goods of the Woods, Graysen Woods, GreenFan, Hargrove, HYC, Infratech, Jackson Grills, Kingsman, Le Bol, Liberty Foundry, Malco, Marquis, Meeco, Modern Flames, Nectre, Pacific Energy, Plaza, Reliance, Renaissance, RH Peterson, Ritchie, Robertshaw, RSF, SIT, Skytech, Sturgis, TIF, Town & Country, True North, US Fireplace Products, Urbana, Z Flex

Montana: American Chimney Shroud, American Fyre Designs, AOG, Barbara Jean, Big Green Egg, Butt Rub, Condar, Dante, Dimplex, Duravent, Dwyer, Ember Guard, Empire, Enervex, Enviro, Faber, Fire Magic, Firegear, Fireglass Plus, Flame Genie, Flame Tec, Forrest Paint, Gastite, Goods of the Woods, Graysen Woods, GreenFan, HYC, Infratech, Jackson Grills, Kingsman, Le Bol, Liberty Foundry, Malco, Marquis, Modern Flames, Plaza, Real Fyre, Reliance, Renaissance, RH Peterson, Ritchie, Robertshaw, RSF, Rutland, Saver Systems, SIT, Skamol, Skytech, Sturgis, TIF, U.S. Fireplace Products, Urbana, Z Flex

Nebraska: American Chimney Shroud, Barbara Jean, Butt Rub, Condar, Dante, Dimplex, Duravent, Dwyer, Ember Guard, Empire, Enervex, Enviro, Faber, Firegear, Fireglass Plus, Flame Genie, Flame Tec, Gastite, Goods of the Woods, Graysen Woods, GreenFan, Hargrove, HYC, Infratech, Jackson Grills, Kingsman, Liberty Foundry, Le Bol, Malco, Marquis, Meeco, Modern Flames, Nectre, Pacific Energy, Plaza, Reliance, Renaissance, RH Peterson, Ritchie, Robertshaw, RSF, SIT, Skytech, Sturgis, TIF, Town & Country, True North, US Fireplace Products, Urbana, Z Flex

Mevada: American Chimney Shroud, American Fyre Designs, AOG, Barbara Jean, Butt Rub, Condar, Dante, Dimplex, Duravent, Dwyer, Ember Guard, Empire, Enervex, Enviro, Faber, Fire Magic, Firegear, Fireglass Plus, Flame Genie, Flame Tec, Forrest Paint, Gastite, Goods of the Woods, Graysen Woods, GreenFan, HYC, Infratech, Jackson Grills, Kingsman, Le Bol, Liberty Foundry, Malco, Marquis, Modern Flames, Nectre, Pacific Energy, Plaza, Real Fyre, Reliance, Renaissance, RH Peterson, Ritchie, Robertshaw, RSF, Rutland, Saver Systems, SIT, Skamol, Skytech, Sturgis, TIF, Town & Country, True North, U.S. Fireplace Products, Urbana, Z Flex

New Mexico: American Chimney Shroud, American Fyre Designs, AOG, Barbara Jean, Butt Rub, Condar, Dante, Dimplex, Duravent, Dwyer, Ember Guard, Empire, Enervex, Faber, Fire Magic, Firegear, Fireglass Plus, Flame Genie, Flame Tec, Forrest Paint, Gastite, Goods of the Woods, Graysen Woods, GreenFan, HYC, Infratech, Jackson Grills, Kingsman, Le Bol, Liberty Foundry, Malco, Marquis, Modern Flames, Nectre, Pacific Energy, Plaza, Real Fyre, Reliance, Renaissance, RH Peterson, Ritchie, Robertshaw, RSF, Rutland, Saver Systems, SIT, Skamol, Skytech, Sturgis, TIF, Town & Country, True North, U.S. Fireplace Products, Urbana, Z Flex

North Dakota: American Chimney Shroud, Butt Rub, Condar, Dante, Dimplex, Duravent, Dwyer, Ember Guard, Empire, Enervex, Enviro, Faber, Firegear, Fireglass Plus, Flame Genie, Flame Tec, Gastite, Goods of the Woods, Graysen Woods, GreenFan, Hargrove, HYC, Infratech, Jackson Grills, Le Bol, Liberty Foundry, Malco, Meeco, Modern Flames, Nectre, Pacific Energy, Plaza, Reliance, Renaissance, RH Peterson, Ritchie, Robertshaw, RSF, SIT, Skytech, Sturgis, TIF, Town & Country, True North, US Fireplace Products, Urbana, Z Flex

<u>Oklahoma:</u> American Chimney Shroud, Barbara Jean, Butt Rub, Condar, Dante, Dimplex, Duravent, Dwyer, Ember Guard, Empire, Enervex, Enviro, Faber, Firegear, Fireglass Plus, Flame Genie, Flame Tec, Gastite, Goods of the Woods, Graysen Woods,

Product Availability by State

GreenFan, Hargrove, HYC, Infratech, Jackson Grills, Kingsman, Le Bol, Liberty Foundry, Malco, Marquis, Meeco, Modern Flames, Nectre, Pacific Energy, Plaza, Reliance, Renaissance, RH Peterson, Ritchie, Robertshaw, RSF, SIT, Skytech, Sturgis, TIF, Town & Country, True North, US Fireplace Products, Urbana, Z Flex

Oregon: American Chimney Shroud, American Fyre Designs, AOG, Barbara Jean, Big Green Egg, Butt Rub, Condar, Dante, Dimplex, Duravent, Dwyer, Ember Guard, Empire, Enervex, Enviro, Faber, Fire Magic, Firegear, Fireglass Plus, Flame Genie, Flame Tec, Forrest Paint, Gastite, Goods of the Woods, Graysen Woods, GreenFan, HYC, Infratech, Jackson Grills, Kingsman, Le Bol, Liberty Foundry, Malco, Marquis, Meeco, Modern Flames, Nectre, Plaza, Real Fyre, Reliance, Renaissance, RH Peterson, Ritchie, Robertshaw, RSF, Rutland, Saver Systems, SIT, Skamol, Skytech, Sturgis, TIF, U.S. Fireplace Products, Urbana, Z Flex

<u>South Dakota:</u> American Chimney Shroud, Butt Rub, Condar, Dante, Dimplex, Duravent, Dwyer, Ember Guard, Empire, Enervex, Enviro, Faber, Firegear, Fireglass Plus, Flame Genie, Flame Tec, Gastite, Goods of the Woods, Graysen Woods, GreenFan, Hargrove, HYC, Infratech, Jackson Grills, Le Bol, Liberty Foundry, Malco, Meeco, Modern Flames, Nectre, Pacific Energy, Plaza, Reliance, Renaissance, RH Peterson, Ritchie, Robertshaw, RSF, SIT, Skytech, Sturgis, TIF, Town & Country, True North, US Fireplace Products, Urbana, Z Flex


Texas: American Chimney Shroud, Barbara Jean, Butt Rub, Condar, Dante, Dimplex, Duravent, Dwyer, Ember Guard, Empire, Enervex, Enviro, Faber, Firegear, Fireglass Plus, Flame Genie, Flame Tec, Gastite, Goods of the Woods, Graysen Woods, GreenFan, Hargrove, HYC, Infratech, Jackson Grills, Kingsman, Le Bol, Liberty Foundry, Malco, Marquis, Meeco, Modern Flames, Nectre, Pacific Energy, Plaza, Reliance, Renaissance, RH Peterson, Ritchie, Robertshaw, RSF, SIT, Skytech, Sturgis, TIF, Town & Country, True North, US Fireplace Products, Urbana, Z Flex

<u>Utah:</u> American Chimney Shroud, American Fyre Designs, AOG, Barbara Jean, Butt Rub, Condar, Dante, Dimplex, Duravent, Dwyer, Ember Guard, Empire, Enervex, Faber, Fire Magic, Firegear, Fireglass Plus, Flame Genie, Flame Tec, Forrest Paint, Gastite, Goods of the Woods, Graysen Woods, GreenFan, HYC, Infratech, Jackson Grills, Kingsman, Le Bol, Liberty Foundry, Malco, Marquis, Modern Flames, Nectre, Pacific Energy, Plaza, Real Fyre, Reliance, Renaissance, RH Peterson, Ritchie, Robertshaw, RSF, Rutland, Saver Systems, SIT, Skamol, Skytech, Sturgis, TIF, Town & Country, True North, U.S. Fireplace Products, Urbana, Z Flex

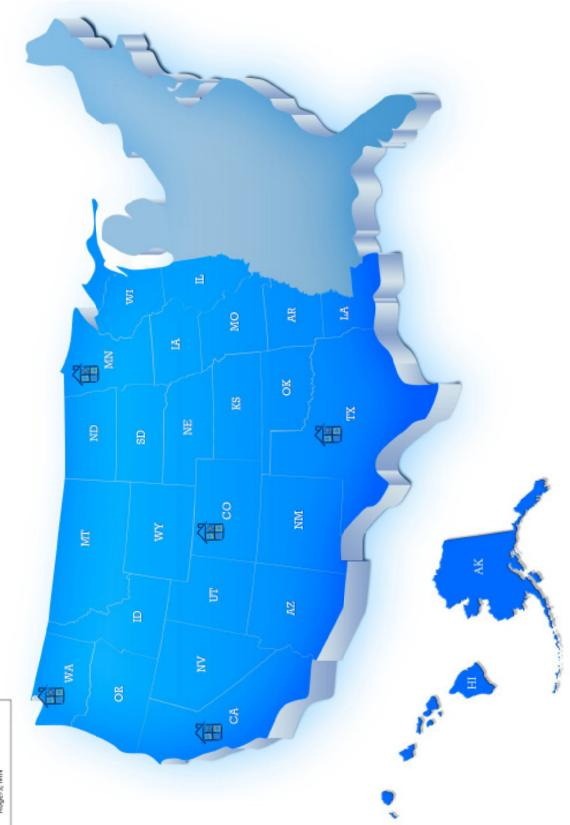
Washington: American Chimney Shroud, American Fyre Designs, AOG, Barbara Jean, Big Green Egg, Butt Rub, Condar, Dante, Dimplex, Duravent, Dwyer, Ember Guard, Empire, Enervex, Enviro, Faber, Fire Magic, Firegear, Fireglass Plus, Flame Genie, Flame Tec, Forrest Paint, Gastite, Goods of the Woods, Graysen Woods, GreenFan, HYC, Infratech, Jackson Grills, Kingsman, Le Bol, Liberty Foundry, Malco, Marquis, Modern Flames, Nectre, Plaza, Real Fyre, Reliance, Renaissance, RH Peterson, Ritchie, Robertshaw, RSF, Rutland, Saver Systems, SIT, Skamol, Skytech, Sturgis, TIF, U.S. Fireplace Products, Urbana, Z Flex

<u>Wisconsin:</u> American Chimney Shroud, Butt Rub, Condar, Dante, Dimplex, Duravent, Dwyer, Ember Guard, Empire, Enervex, Enviro, Faber, Firegear, Fireglass Plus, Flame Genie, Flame Tec, Gastite, Goods of the Woods, Graysen Woods, GreenFan, Hargrove, HYC, Infratech, Jackson Grills, Le Bol, Liberty Foundry, Malco, Meeco, Modern Flames, Nectre, Pacific Energy, Plaza, Reliance, Renaissance, RH Peterson, Ritchie, Robertshaw, RSF, SIT, Skytech, Sturgis, TIF, Town & Country, True North, US Fireplace Products, Urbana, Z Flex

Wyoming: American Chimney Shroud, American Fyre Designs, AOG, Barbara Jean, Butt Rub, Condar, Dante, Dimplex, Duravent, Dwyer, Ember Guard, Empire, Enervex, Enviro, Faber, Fire Magic, Firegear, Fireglass Plus, Flame Genie, Flame Tec, Forrest Paint, Gastite, Goods of the Woods, Graysen Woods, GreenFan, HYC, Infratech, Jackson Grills, Kingsman, Le Bol, Liberty Foundry, Malco, Marquis, Modern Flames, Nectre, Pacific Energy, Plaza, Real Fyre, Reliance, Renaissance, RH Peterson, Ritchie, Robertshaw, RSF, Rutland, Saver Systems, SIT, Skamol, Skytech, Sturgis, TIF, Town & Country, True North, U.S. Fireplace Products, Urbana, Z Flex



Associated Energy Systems Territory Map



*Territories and product availability subject to change without notice

Index 100 200 300 400 500 600 700 800 900

| A | |
|---|--------------------------------|
| Adapters, Insert to Liner | 304 |
| Air Circulation Systems | |
| Condar Air Supply Ventilator | 424, 813 |
| Air Freshener | C11 |
| Condar Stove Scents | 611 |
| Aluminum Air Intake Ducting Aluminum Chimney Liner Kits | 416 |
| Aluminum Flex | 406, 415 |
| Aluminum Tape | 212, 311 |
| Aluminum Tubing | 833 |
| American Chimney Shroud | 055 |
| Decorative Shrouds and Pots | 147-151 |
| American Hearth Products "Reliance Li | |
| Air Basket | 311 |
| Base Conversion Adapters | 208 |
| Chimney Cap Stainless | 144 |
| Clamp Hanger | 307 |
| Drawband Cap | 209, 210 |
| Elbows | 209, 210 |
| Flat Plates | 209, 210, 307 |
| Flex Couplers | 306 |
| Flex Offsets | 306 |
| Increasers | 141, 307 |
| Insert/Liner Adapters | 310 |
| Liner, "Zero-Zero" System | 311 |
| Nose Cones | 212, 300 |
| Oval Flex | 300-301 |
| Pipe Baffles | 142 |
| Pipe Lengths | 209, 210 |
| Rectangle to Round Adapter | 310 |
| Reducers | 129, 208, 209, 210, 307 |
| Rodent Screens | 208 |
| Square to Round Adapters | 310 |
| Star Clamp | 311 |
| Storm Collar | 209, 210 |
| Tees: | 200 240 |
| Pellet Liner | 209-210 |
| Wood Liner (Universal) | 305-311 |
| Thimbles | 306 |
| Tile Caps | 200 210 200 |
| Weatherband Cap Wind Directional Caps | 209, 210, 308 209, 210, 308 |
| Wind Hoods | 203, 210, 308 |
| Anchor Screws | 837 |
| Automatic Shut-off Valve, RH Peterson | 416 |
| Aviation Snips | 839 |
| Awl, Scratch | 840 |
| B | 040 |
| _ | |
| Baffles, American Hearth Products "Reliance" | 142 |
| Rase Conversion Adapters, Pellet | 200 |
| • | See Section 600 |
| Baskets, Wood Dante Log Lighters | 3ee Section 600 417 |
| Brass Cleaner | 1 417 |
| Flitz | 814 |
| Meeco | |
| Rutland | 806 |
| | 805 |
| Stove Bright | 1 803 |
| Stove Bright | Л10 |
| SS Flex Connectors | 418 |
| Stove Bright SS Flex Connectors Brushes, Chimney Meeco | 810-811 |

| Burners | |
|---|-------------------------|
| Hargrove | Section 500 |
| RH Peterson | Section 500 |
| C | |
| Carbon Monoxide Monitors | 833 |
| Catalytic Combustors | 813 |
| Caulking, Perma-Chink | 814 |
| Ceramic Wool, Foil Faced | 309, 311 |
| Chimney | |
| Dura-Vent | |
| Direct-Vent Pro | 400-408 |
| Dura-Black Single Wall Stove | 136-138 |
| Pipe Dura-Chimney II | 139-140 |
| DuraPlus 2100° HT Class A | 117-121 |
| Duratech Chimney | 122-132 |
| , | |
| DVL Close Clearance Connector | 133-135 |
| Pellet VentPro | 200-202 |
| Industrial Chimney Company | 400 407 |
| EXCEL 103HT Class A | 100-107 |
| EXCELiner EXCEL Direct Vent | 303-304 410-414 |
| EXCEL Direct Vent | 203-206 |
| "RIS" Large Diameter | 108-113 |
| UltraBlack | 113 |
| EXCEL Prime | 114-115 |
| Chimney Brushes and Rods, Meeco | 810-811 |
| Chimney Brushes and Rods, Rutland | 821-824 |
| Chimney Cleaners | |
| Meeco | 806 |
| Rutland | 819 |
| SaverSystems | 825-826 |
| Sooteater | 824 |
| Chimney Covers and Hatches: | |
| HY-C, Big Top and Draft King | 132-133 |
| American Hearth Products | 143-144 |
| "Reliance Liner" | 044.042 |
| Chimney Fans, Envervex | 841-843 |
| Chimney Lining and Parts: American Hearth "Reliance" | |
| Pellet | 207 210 212 |
| Wood | 207-210, 212 305-311 |
| Chimney Shrouds | 303-311 |
| American Chimney Shroud | 147-151 |
| Class "A" Chimney and Parts | 217 202 |
| DuraPlus 2100HT | 117-121 |
| Cleaning Products | |
| Flitz Polish | 814 |
| Meeco | 806-807 |
| Rutland | 819 |
| Speedy White | 815 |
| Stove Bright by Forrest Paint | 804-805 |
| SaverSystems | 825-826 |
| Cobalt Drill Bits | 838 |
| Combo Spins | 607-608 |
| Combo Snips Consentric Flox Bing, Durayont | 409 400 |
| Concentric Flex Pipe, Duravent | 408-409 |
| Condar: Catalytic Combustors | 813 |
| Fireplace Accessories | 611 |
| ASV-90 Air Supply Ventilator | 424, 813 |
| Connectors | 12 1, 013 |
| Stainless Steel | 418 |
| Whistle Free, Firegear | 418 |
| | |

Index 100 200 300 400 500 600 700 800 900

| Controls | |
|---|----------------------------|
| Gas, Flame Tec | 831 |
| Gas, SIT | 834-835 |
| Remote, Skytech | 827-830 |
| Corrugated Stainless Steel Flex Liner | 211, 300-302 |
| Crimpers | 839 |
| D | |
| Dampers: | |
| Chimney Top, US Fireplace | 142-143 |
| Dante Valves | 417 |
| Dimplex | |
| Electric Fireplaces | Section 900 |
| Electric Log Sets and Cassettes Direct Vent Gas Fireplaces | Section 900 |
| Faber | Section 700 |
| Kingsman | Section 700 |
| Plaza | Section 700 |
| Direct Vent Gas Inserts | 3000.011.700 |
| Kingsman | Section 700 |
| Real Fyre | Section 700 |
| Direct Vent Gas Stoves | |
| Kingsman | Section 700 |
| True North | Section 700 |
| Multi Sided Direct Vent Gas Fireplaces | |
| Faber | Section 700 |
| Kingsman | Section 700 Section 700 |
| Plaza | Section 700 |
| Direct Vent Pipe Dura-Vent | |
| DirectVent Pro | 400-408 |
| Drill Bits | 838 |
| Duct Holder | 840 |
| Durablanket | 309, 311 |
| Dura-Vent | , |
| Concentric Flex | 408-409 |
| CVS | 410 |
| Direct Vent Direct Vent Pro | 400-409 |
| Dura-Black Single Wall Stove Pipe | 136-138 |
| DuraChimney II | 139-140 |
| DuraPlus 2100°HT Class A Chimney | 117-121 |
| DuraTech Chimney | 122-132 |
| DVL Close Clearance Connector | 133-135 |
| PelletVent Pro Dwyer | 200-202 |
| Magnahelic Pressure Gauge | 836 |
| E | |
| Electrical Connectors | 838 |
| Electrical connectors Electric Fireplaces | 038 |
| Dimplex | Section 900 |
| Faber E-Matrix | Section 900 |
| Modern Flames | Section 900 |
| Electric Logs | Section 900 |
| EXCEL 103HT Chimney | 100-107 |
| Empire Products | |
| Gas Appliances | Section 700 |
| Plaque Heaters | 613-620 |
| EXCEL Direct Vent | 410-414 |
| EXCELiner | 303-304 |
| EXCEL Pellet Vent | 200-202 |
| Enervex Chimney Fans | 841-843 |
| F | |
| Fans | |
| | |

| Enervex | 841-843 |
|-------------------------------------|----------------------------|
| GreenFan | 845-847 |
| Fire Lighter/Starter | |
| Goods of the Woods, Fatwood & | 607-608 |
| Cones Rutland, Gelled & Solid | 820 |
| Stove Bright, Gelled | 804 |
| Fire Cones/Crystals | 004 |
| Goods of the Woods | 607 |
| Rutland | 820 |
| Fireplaces | |
| Dimplex | Section 900 |
| Empire | Section 700 |
| Faber | Section 700 |
| Kingsman Modern Flames | Section 700 Section 900 |
| Modern Flames Plaza | Section 700 |
| RH Peterson | Section 700 |
| Fireplace Grates | 3000001700 |
| Liberty Foundry | 612 |
| Fireplace Inserts | |
| Empire | Section 700 |
| Kingsman | Section 700 |
| RH Peterson | Section 700 |
| Flame Genie Pellet Fire Pit | 606 |
| Flame Stick/Crystals, Rutland | 820 |
| Flame Tec | 831 |
| Flaring Tool FlashShield | 839 421-423 |
| Flat Plates, Stainless | 209-211, 302, 307 |
| Flex | 203-211, 302, 307 |
| Adapters | 406-407 |
| Air Intake | 208 |
| Aluminum Chimney Liner and Kits | 406 |
| Aluminum Ducting | 416 |
| Connectors, gas: | |
| Brass | 418-422 |
| Stainless Steel | 418-422 |
| Couplers, Stainless | 212, 306 |
| Fittings, Oval-to-Round | 300 |
| Liner: | 200 242 |
| Outside Air | 208, 212 |
| Pellet Stainless Steel Flex | 207-210 300-302 |
| Wood | 300-302 |
| Flitz Polish and Fiberglass Cleaner | 814 |
| Floor Protectors | 014 |
| Graysen Woods | 601-604 |
| HY-C | 605, 814 |
| Rugs, Goods of the Woods | 609-610 |
| Forrest Paint | 801-805, 815 |
| Furnace Cement | |
| Meeco | 807 |
| Rutland | 817 |
| G | |
| Gas Controls, Flame Tec | 831 |
| Gas Controls, SIT | 834-835 |
| Gas Detectors/Testers | 836 |
| Gas Fireplaces | _ · |
| Empire | Section 700 |
| Kingsman | Section 700 |
| Faber Plaza | Section 700 |
| Gas Flexible Connectors | Section 700 418 |
| Gas FIEXINIE CUITIECCUIS | 418 |

 Index
 100
 200
 300
 400
 500
 600
 700
 800
 900

| Gas Logs | |
|---|-----------------|
| Hargrove | Section 500 |
| Real-Fyre, R.H. Peterson | Section 500 |
| Gas Log Maintenance Materials | |
| ACS Gas Log Cleaner | 826 |
| Rutland, Log Bright | 818 |
| Gas Piping FlashShield | 421-422 |
| Gastite | 419-420 |
| Gas Pressure Testers | 836 |
| Gas Stoves | |
| Kingsman | Section 700 |
| True North | Section 700 |
| Gas Valves | |
| Dante | 417 |
| Firegear | 418 |
| Millivolt, Robertshaw | 833 |
| Gas Vent Dura-Vent | |
| Direct VentPro | 400-407 |
| Gas Vent Paint, Stove Bright by Forrest | |
| Paint | 802 |
| Gasket | |
| AES | 816 |
| Meeco | 808-810 |
| Rutland | 816 |
| Stovebright by Forrest Paint | 815 |
| Gasket Cement, Meeco | 807 |
| Gasket Cement, Rutland | 816 |
| Gastite Corrugated Stainless Piping | 419-420 |
| Gelled Firestarter | 000 |
| Meeco | 806 |
| Rutland Stove Bright by Forrest Paint | 820 804 |
| Gift Baskets/Crates | 608 |
| Glass Cleaner | 000 |
| Meeco | 806 |
| Rutland | 819 |
| Stove Bright by Forrest Paint | 804 |
| Gloves, Meeco | 807 |
| Gloves, Rutland | 606 |
| Goods of the Woods | |
| Color Cones | 607 |
| Firestarters | 607-608 |
| Scented Cones & Potpourri | 608 |
| Starter Crates & Samplers | 608 |
| Hearth Rugs Log Carriers | 609-610 |
| Grates | 608 |
| Liberty Foundry | 612 |
| Coal, RH Peterson | See Section 500 |
| Graysen Woods | 300 30011 300 |
| Tile Hearth Pads and Extensions | 601-604 |
| GreenFan | 845-847 |
| Η | |
| Hand Notchor | 040 |
| Hand Notcher Hand Seamer | 840 840 |
| Hargrove | 040 |
| Vented Logs & Accessories | 521-526 |
| Vent Free Logs & Accessories | 526-534 |
| Hearth Pads, Ember Guard (HYC) | 605 |
| Hearth Pads, Graysen Woods | 601-604 |
| Hearth Rugs, Goods of the Woods | 609-610 |
| Heaters | |

| _ | |
|---|--|
| Empire, Plaque | 613-620 |
| Hex Head Screws Hex Key Set | 837 837 |
| Hole Cutter | 840 |
| HY-C | 040 |
| Ember Guard Hearth Pads | 605 |
| Flame Genie Pellet Fire Pit | 606 |
| Chimney Caps | 144-145 |
| Log Holder/Log Rack | 606 |
| Stove Board | 814 |
| Wall Spacing Kit | 814 |
| | |
| Industrial Chimney Company | |
| Excel 103HT | 100-107 |
| EXCEL Direct | 410-414 |
| EXCELiner | 303-304 |
| EXCEL Pellet | 203-206 |
| Excel Prime | 115-116 |
| "RIS", 10"-24" | 108-113 |
| Ultrablack | 114 |
| Increasers | 407.400 |
| Black, Duravent | 137-138 |
| Stainless, Reliance Inserts, Gas | 307 |
| Kingsman | Section 700 |
| Inserts, Electric | Section 700 |
| Dimplex | Section 900 |
| Modern Flames | Section 900 |
| Inserts, Wood | |
| True North | Section 700 |
| Insert/Liner Adapters | 310 |
| Insulation | 309, 311 |
| Insulation Tie Bands | 311 |
| Interior Gas Piping, Gastite | 419-420 |
| | |
| K | |
| K Kettles | |
| Kettles | 611 |
| | 611 |
| Kettles Condar | 611 Section 700 |
| Kettles Condar Kingsman | - |
| Kettles Condar Kingsman B-Vent Gas Insert Direct Vent Gas Stoves Direct Vent Gas Fireplaces | Section 700 Section 700 Section 700 |
| Kettles Condar Kingsman B-Vent Gas Insert Direct Vent Gas Stoves Direct Vent Gas Fireplaces Direct Vent Gas Inserts | Section 700 Section 700 Section 700 Section 700 |
| Kettles Condar Kingsman B-Vent Gas Insert Direct Vent Gas Stoves Direct Vent Gas Fireplaces | Section 700 Section 700 Section 700 |
| Kettles Condar Kingsman B-Vent Gas Insert Direct Vent Gas Stoves Direct Vent Gas Fireplaces Direct Vent Gas Inserts | Section 700 Section 700 Section 700 Section 700 |
| Kettles Condar Kingsman B-Vent Gas Insert Direct Vent Gas Stoves Direct Vent Gas Fireplaces Direct Vent Gas Inserts Venting | Section 700 Section 700 Section 700 Section 700 Section 700 |
| Kettles Condar Kingsman B-Vent Gas Insert Direct Vent Gas Stoves Direct Vent Gas Fireplaces Direct Vent Gas Inserts Venting L Liberty Foundry, Grates | Section 700 Section 700 Section 700 Section 700 |
| Kettles Condar Kingsman B-Vent Gas Insert Direct Vent Gas Stoves Direct Vent Gas Fireplaces Direct Vent Gas Inserts Venting L Liberty Foundry, Grates Liner | Section 700 Section 700 Section 700 Section 700 Section 700 |
| Kettles Condar Kingsman B-Vent Gas Insert Direct Vent Gas Stoves Direct Vent Gas Fireplaces Direct Vent Gas Inserts Venting L Liberty Foundry, Grates Liner EXCELiner | Section 700 Section 700 Section 700 Section 700 Section 700 612 |
| Kettles Condar Kingsman B-Vent Gas Insert Direct Vent Gas Stoves Direct Vent Gas Fireplaces Direct Vent Gas Inserts Venting L Liberty Foundry, Grates Liner EXCELiner Gas | Section 700 Section 700 Section 700 Section 700 Section 700 612 303-304 406-407 |
| Kettles Condar Kingsman B-Vent Gas Insert Direct Vent Gas Stoves Direct Vent Gas Fireplaces Direct Vent Gas Inserts Venting L Liberty Foundry, Grates Liner EXCELiner | Section 700 Section 700 Section 700 Section 700 Section 700 612 |
| Kettles Condar Kingsman B-Vent Gas Insert Direct Vent Gas Stoves Direct Vent Gas Fireplaces Direct Vent Gas Inserts Venting L Liberty Foundry, Grates Liner EXCELiner Gas Outside Air Flex | Section 700 Section 700 Section 700 Section 700 Section 700 612 303-304 406-407 208 |
| Kettles Condar Kingsman B-Vent Gas Insert Direct Vent Gas Stoves Direct Vent Gas Fireplaces Direct Vent Gas Inserts Venting L Liberty Foundry, Grates Liner EXCELiner Gas Outside Air Flex Pellet | Section 700 Section 700 Section 700 Section 700 Section 700 612 303-304 406-407 208 200-212 |
| Kettles Condar Kingsman B-Vent Gas Insert Direct Vent Gas Stoves Direct Vent Gas Fireplaces Direct Vent Gas Inserts Venting L Liberty Foundry, Grates Liner EXCELiner Gas Outside Air Flex Pellet Reliance "Zero-Zero" Liner System Stainless Steel Flex, Pellet Stainless Steel Flex, Wood | Section 700 Section 700 Section 700 Section 700 Section 700 612 303-304 406-407 208 200-212 311 |
| Kettles Condar Kingsman B-Vent Gas Insert Direct Vent Gas Stoves Direct Vent Gas Fireplaces Direct Vent Gas Inserts Venting L Liberty Foundry, Grates Liner EXCELiner Gas Outside Air Flex Pellet Reliance "Zero-Zero" Liner System Stainless Steel Flex, Pellet Stainless Steel Flex, Wood Log Holders/Carriers/Totes | Section 700 Section 700 Section 700 Section 700 Section 700 612 303-304 406-407 208 200-212 311 211 300-302 |
| Kettles Condar Kingsman B-Vent Gas Insert Direct Vent Gas Stoves Direct Vent Gas Fireplaces Direct Vent Gas Inserts Venting Liberty Foundry, Grates Liner EXCELiner Gas Outside Air Flex Pellet Reliance "Zero-Zero" Liner System Stainless Steel Flex, Pellet Stainless Steel Flex, Wood Log Holders/Carriers/Totes Condar | Section 700 Section 700 Section 700 Section 700 Section 700 612 303-304 406-407 208 200-212 311 211 300-302 |
| Kettles Condar Kingsman B-Vent Gas Insert Direct Vent Gas Stoves Direct Vent Gas Fireplaces Direct Vent Gas Inserts Venting Liberty Foundry, Grates Liner EXCELiner Gas Outside Air Flex Pellet Reliance "Zero-Zero" Liner System Stainless Steel Flex, Pellet Stainless Steel Flex, Wood Log Holders/Carriers/Totes Condar Goods of the Woods | Section 700 Section 700 Section 700 Section 700 Section 700 Section 700 612 303-304 406-407 208 200-212 311 211 300-302 611 608 |
| Kettles Condar Kingsman B-Vent Gas Insert Direct Vent Gas Stoves Direct Vent Gas Fireplaces Direct Vent Gas Inserts Venting Liberty Foundry, Grates Liner EXCELiner Gas Outside Air Flex Pellet Reliance "Zero-Zero" Liner System Stainless Steel Flex, Pellet Stainless Steel Flex, Wood Log Holders/Carriers/Totes Condar Goods of the Woods HYC | Section 700 Section 700 Section 700 Section 700 Section 700 Section 700 612 303-304 406-407 208 200-212 311 211 300-302 611 608 606 |
| Kettles Condar Kingsman B-Vent Gas Insert Direct Vent Gas Stoves Direct Vent Gas Fireplaces Direct Vent Gas Inserts Venting Liberty Foundry, Grates Liner EXCELiner Gas Outside Air Flex Pellet Reliance "Zero-Zero" Liner System Stainless Steel Flex, Pellet Stainless Steel Flex, Wood Log Holders/Carriers/Totes Condar Goods of the Woods HYC Log Lighters, Dante | Section 700 Section 700 Section 700 Section 700 Section 700 Section 700 612 303-304 406-407 208 200-212 311 211 300-302 611 608 |
| Kettles Condar Kingsman B-Vent Gas Insert Direct Vent Gas Stoves Direct Vent Gas Fireplaces Direct Vent Gas Inserts Venting L Liberty Foundry, Grates Liner EXCELiner Gas Outside Air Flex Pellet Reliance "Zero-Zero" Liner System Stainless Steel Flex, Pellet Stainless Steel Flex, Wood Log Holders/Carriers/Totes Condar Goods of the Woods HYC Log Lighters, Dante Logs, Electric | Section 700 Section 700 Section 700 Section 700 Section 700 Section 700 612 303-304 406-407 208 200-212 311 211 300-302 611 608 606 417 |
| Kettles Condar Kingsman B-Vent Gas Insert Direct Vent Gas Stoves Direct Vent Gas Fireplaces Direct Vent Gas Inserts Venting Liberty Foundry, Grates Liner EXCELiner Gas Outside Air Flex Pellet Reliance "Zero-Zero" Liner System Stainless Steel Flex, Pellet Stainless Steel Flex, Wood Log Holders/Carriers/Totes Condar Goods of the Woods HYC Log Lighters, Dante Logs, Electric Modern Flames | Section 700 Section 700 Section 700 Section 700 Section 700 Section 700 612 303-304 406-407 208 200-212 311 211 300-302 611 608 606 |
| Kettles Condar Kingsman B-Vent Gas Insert Direct Vent Gas Stoves Direct Vent Gas Fireplaces Direct Vent Gas Inserts Venting L Liberty Foundry, Grates Liner EXCELiner Gas Outside Air Flex Pellet Reliance "Zero-Zero" Liner System Stainless Steel Flex, Pellet Stainless Steel Flex, Wood Log Holders/Carriers/Totes Condar Goods of the Woods HYC Log Lighters, Dante Logs, Electric | Section 700 Section 700 Section 700 Section 700 Section 700 Section 700 612 303-304 406-407 208 200-212 311 211 300-302 611 608 606 417 |

| R.H. Peterson | Section 500 |
|---|--|
| M | |
| Malco Tools | 839-840 |
| Matches | 039-040 |
| Rutland | 820 |
| Meeco | 020 |
| Cleaners, Paints, Polishes & | 906 |
| Firestarters | 806 |
| Gasket, Cement & Silicone Sealants | 807 |
| Thermometers, Ash Cleanup, | 808-810 |
| Glass, Rope & Tape | |
| Brushes & Rods | 810-811 |
| Millivolt Valves | 835-836 |
| Modern Flames Electric Fireplaces | I |
| Landscape Pro Multi-Sided Series | Section 900 |
| Fireplace | |
| Landscape Pro Slim Fireplace | Section 900 |
| Landscape 2 Series Fireplace | Section 900 |
| CLX2 Series Recessed or Wall | Section 900 |
| Mount Fireplace Spectrum Series Slide-In/Flush | |
| Mount Fireplace | Section 900 |
| Spectrum Slimline Fireplace | Section 900 |
| Home Fire Series Built-In Fireplace | Section 900 |
| ZCR2 Series Insert | Section 900 |
| Builder Series Fireplace | Section 900 |
| Sunset Charred Oak Log Set | Section 900 |
| Mortar, Rutland | 817 |
| | |
| N | |
| Nectre Wood Appliances | Section 700 |
| 0 | |
| | |
| 0.10 | 027 |
| Orifice Drill Set | 837 |
| Outside Air Venting | |
| Outside Air Venting Pellet | 208 |
| Outside Air Venting Pellet Ovalizing | |
| Outside Air Venting Pellet | 208 |
| Outside Air Venting Pellet Ovalizing P | 208 |
| Outside Air Venting Pellet Ovalizing P | 208 |
| Outside Air Venting Pellet Ovalizing P Paint Stove Bright by Forrest Paint | 208 300 801-804 |
| Outside Air Venting Pellet Ovalizing P Paint Stove Bright by Forrest Paint Pellet Brushes, Rutland | 208 300 801-804 821 |
| Outside Air Venting Pellet Ovalizing Paint Stove Bright by Forrest Paint Pellet Brushes, Rutland Pellet Fire Pit, Flame Genie | 208 300 801-804 821 606 |
| Outside Air Venting Pellet Ovalizing P Paint Stove Bright by Forrest Paint Pellet Brushes, Rutland | 801-804 821 606 835 |
| Outside Air Venting Pellet Ovalizing Paint Stove Bright by Forrest Paint Pellet Brushes, Rutland Pellet Fire Pit, Flame Genie Pellet Pressure Magnahelic Gauge | 801-804 821 606 835 |
| Outside Air Venting Pellet Ovalizing Paint Stove Bright by Forrest Paint Pellet Brushes, Rutland Pellet Fire Pit, Flame Genie Pellet Pressure Magnahelic Gauge Pellet Relining Parts | 801-804 821 606 835 207-212 |
| Outside Air Venting Pellet Ovalizing Paint Stove Bright by Forrest Paint Pellet Brushes, Rutland Pellet Fire Pit, Flame Genie Pellet Pressure Magnahelic Gauge Pellet Relining Parts Pellet Vent | 801-804 821 606 835 207-212 |
| Outside Air Venting Pellet Ovalizing Paint Stove Bright by Forrest Paint Pellet Brushes, Rutland Pellet Fire Pit, Flame Genie Pellet Pressure Magnahelic Gauge Pellet Relining Parts Pellet Vent Dura Vent | 208 300 801-804 821 606 835 207-212 200-202 203-206 |
| Outside Air Venting Pellet Ovalizing Paint Stove Bright by Forrest Paint Pellet Brushes, Rutland Pellet Fire Pit, Flame Genie Pellet Pressure Magnahelic Gauge Pellet Relining Parts Pellet Vent Dura Vent EXCEL Pellet | 208 300 801-804 821 606 835 207-212 200-202 203-206 207-210 |
| Outside Air Venting Pellet Ovalizing P Paint Stove Bright by Forrest Paint Pellet Brushes, Rutland Pellet Fire Pit, Flame Genie Pellet Pressure Magnahelic Gauge Pellet Relining Parts Pellet Vent Dura Vent EXCEL Pellet Reliance | 208 300 801-804 821 606 835 207-212 200-202 203-206 207-210 211-212 |
| Outside Air Venting Pellet Ovalizing Paint Stove Bright by Forrest Paint Pellet Brushes, Rutland Pellet Fire Pit, Flame Genie Pellet Pressure Magnahelic Gauge Pellet Relining Parts Pellet Vent Dura Vent EXCEL Pellet Reliance Z-Flex Perma-Chink Texture Grout Pilot Re-light Kit, Robertshaw | 208 300 801-804 821 606 835 207-212 200-202 203-206 207-210 211-212 814 |
| Outside Air Venting Pellet Ovalizing Paint Stove Bright by Forrest Paint Pellet Brushes, Rutland Pellet Fire Pit, Flame Genie Pellet Pressure Magnahelic Gauge Pellet Relining Parts Pellet Vent Dura Vent EXCEL Pellet Reliance Z-Flex Perma-Chink Texture Grout Pilot Re-light Kit, Robertshaw Pipe Deflectors/Baffles: | 208 300 801-804 821 606 835 207-212 200-202 203-206 207-210 211-212 814 |
| Outside Air Venting Pellet Ovalizing Paint Stove Bright by Forrest Paint Pellet Brushes, Rutland Pellet Fire Pit, Flame Genie Pellet Pressure Magnahelic Gauge Pellet Relining Parts Pellet Vent Dura Vent EXCEL Pellet Reliance Z-Flex Perma-Chink Texture Grout Pilot Re-light Kit, Robertshaw Pipe Deflectors/Baffles: American Hearth Products | 208 300 801-804 821 606 835 207-212 200-202 203-206 207-210 211-212 814 832 |
| Outside Air Venting Pellet Ovalizing Paint Stove Bright by Forrest Paint Pellet Brushes, Rutland Pellet Fire Pit, Flame Genie Pellet Pressure Magnahelic Gauge Pellet Relining Parts Pellet Vent Dura Vent EXCEL Pellet Reliance Z-Flex Perma-Chink Texture Grout Pilot Re-light Kit, Robertshaw Pipe Deflectors/Baffles: American Hearth Products "Reliance Liner" | 208 300 801-804 821 606 835 207-212 200-202 203-206 207-210 211-212 814 832 |
| Outside Air Venting Pellet Ovalizing Paint Stove Bright by Forrest Paint Pellet Brushes, Rutland Pellet Fire Pit, Flame Genie Pellet Pressure Magnahelic Gauge Pellet Relining Parts Pellet Vent Dura Vent EXCEL Pellet Reliance Z-Flex Perma-Chink Texture Grout Pilot Re-light Kit, Robertshaw Pipe Deflectors/Baffles: American Hearth Products "Reliance Liner" Polish | 208 300 801-804 821 606 835 207-212 200-202 203-206 207-210 211-212 814 832 |
| Pellet Ovalizing Paint Stove Bright by Forrest Paint Pellet Brushes, Rutland Pellet Fire Pit, Flame Genie Pellet Pressure Magnahelic Gauge Pellet Relining Parts Pellet Vent Dura Vent EXCEL Pellet Reliance Z-Flex Perma-Chink Texture Grout Pilot Re-light Kit, Robertshaw Pipe Deflectors/Baffles: American Hearth Products "Reliance Liner" Polish Flitz | 208 300 801-804 821 606 835 207-212 200-202 203-206 207-210 211-212 814 832 |
| Outside Air Venting Pellet Ovalizing Paint Stove Bright by Forrest Paint Pellet Brushes, Rutland Pellet Fire Pit, Flame Genie Pellet Pressure Magnahelic Gauge Pellet Relining Parts Pellet Vent Dura Vent EXCEL Pellet Reliance Z-Flex Perma-Chink Texture Grout Pilot Re-light Kit, Robertshaw Pipe Deflectors/Baffles: American Hearth Products "Reliance Liner" Polish Flitz Rutland | 208 300 801-804 821 606 835 207-212 200-202 203-206 207-210 211-212 814 832 |
| Pellet Ovalizing Paint Stove Bright by Forrest Paint Pellet Brushes, Rutland Pellet Fire Pit, Flame Genie Pellet Pressure Magnahelic Gauge Pellet Relining Parts Pellet Vent Dura Vent EXCEL Pellet Reliance Z-Flex Perma-Chink Texture Grout Pilot Re-light Kit, Robertshaw Pipe Deflectors/Baffles: American Hearth Products "Reliance Liner" Polish Flitz | 208 300 801-804 821 606 835 207-212 200-202 203-206 207-210 211-212 814 832 |
| Outside Air Venting Pellet Ovalizing Paint Stove Bright by Forrest Paint Pellet Brushes, Rutland Pellet Fire Pit, Flame Genie Pellet Pressure Magnahelic Gauge Pellet Relining Parts Pellet Vent Dura Vent EXCEL Pellet Reliance Z-Flex Perma-Chink Texture Grout Pilot Re-light Kit, Robertshaw Pipe Deflectors/Baffles: American Hearth Products "Reliance Liner" Polish Flitz Rutland | 208 300 801-804 821 606 835 207-212 200-202 203-206 207-210 211-212 814 832 |
| Outside Air Venting Pellet Ovalizing Paint Stove Bright by Forrest Paint Pellet Brushes, Rutland Pellet Fire Pit, Flame Genie Pellet Pressure Magnahelic Gauge Pellet Relining Parts Pellet Vent Dura Vent EXCEL Pellet Reliance Z-Flex Perma-Chink Texture Grout Pilot Re-light Kit, Robertshaw Pipe Deflectors/Baffles: American Hearth Products "Reliance Liner" Polish Flitz Rutland Stove Bright | 208 300 801-804 821 606 835 207-212 200-202 203-206 207-210 211-212 814 832 |
| Outside Air Venting Pellet Ovalizing Paint Stove Bright by Forrest Paint Pellet Brushes, Rutland Pellet Fire Pit, Flame Genie Pellet Pressure Magnahelic Gauge Pellet Relining Parts Pellet Vent Dura Vent EXCEL Pellet Reliance Z-Flex Perma-Chink Texture Grout Pilot Re-light Kit, Robertshaw Pipe Deflectors/Baffles: American Hearth Products "Reliance Liner" Polish Flitz Rutland Stove Bright | 208 300 801-804 821 606 835 207-212 200-202 203-206 207-210 211-212 814 832 141-142 |
| Outside Air Venting Pellet Ovalizing Paint Stove Bright by Forrest Paint Pellet Brushes, Rutland Pellet Fire Pit, Flame Genie Pellet Pressure Magnahelic Gauge Pellet Relining Parts Pellet Vent Dura Vent EXCEL Pellet Reliance Z-Flex Perma-Chink Texture Grout Pilot Re-light Kit, Robertshaw Pipe Deflectors/Baffles: American Hearth Products "Reliance Liner" Polish Flitz Rutland Stove Bright Rainbow Color Cones, Goods of the Woods | 208 300 801-804 821 606 835 207-212 200-202 203-206 207-210 211-212 814 832 141-142 |
| Outside Air Venting Pellet Ovalizing P Paint Stove Bright by Forrest Paint Pellet Brushes, Rutland Pellet Fire Pit, Flame Genie Pellet Pressure Magnahelic Gauge Pellet Relining Parts Pellet Vent Dura Vent EXCEL Pellet Reliance Z-Flex Perma-Chink Texture Grout Pilot Re-light Kit, Robertshaw Pipe Deflectors/Baffles: American Hearth Products "Reliance Liner" Polish Flitz Rutland Stove Bright R Rainbow | 208 |

| Reducers | |
|-----------------------------------|------------------|
| Regulators Hi-Lo Adjustable | 833 |
| Robertshaw | 833 |
| SIT | 833 |
| | 141-142, 144, |
| "Reliance Liner" | 207-210, 305-311 |
| Remote Controls, Skytech | 827-830 |
| R.H. Peterson | |
| Burners | Section 500 |
| Geo Shapes & Fyre stones | Section 500 |
| Real-Fyre Gas Logs | Section 500 |
| Ritchie Gas Test Kits | 836 |
| Robertshaw | |
| Automatic Pilot Relight Kit | 832 |
| Carbon Monoxide Detector/Alarms | 833 |
| Electrical Connectors | 838 |
| Lubricant | 838 |
| Thermocouples/Thermopiles | 832-833 |
| Thermostats | 832 |
| Valves | 833 |
| Rock Wool | 818 |
| Rock Wool, Hargrove | 525 |
| Rugs, Goods of the Woods | 609-610 |
| Rope Gasket, AES | 816 |
| Rope Gasket, Meeco | 808-810 |
| Rope Gasket, Rutland | 816 |
| Rutland Products | 816-824 |
| S | |
| | |
| Saf-T-Grates, Liberty Foundry | 612 |
| SaverSystems Products | 825-826 |
| Scratch Awl | 840 |
| Screws | |
| Misc. | 837 |
| Shrouds, Chimney | 147-151 |
| Shut-Off Valves | 416 |
| Silicone | 015 |
| Forrest Paint | 815 |
| Meeco Rutland | 807 818 |
| Single Wall Pipe Baffles | 142 |
| SIT Gas Regulators | 834-835 |
| Skamol | 844 |
| Skytech Remote Controls | 827-830 |
| Speedy White | 815 |
| Square-to-Round Adapters | 310 |
| Stainless Steel | 310 |
| Cleaner, Forrest Paint | 805 |
| Connectors, Flex | 418 |
| ZF Light Flex | 211 |
| HP Flex, Type 304 | 300 |
| Star Clamps, Stainless | 307 |
| Steamers | |
| Condar | 611 |
| Steel Hearth Pads | |
| Ember Guard, HYC | 605 |
| Storm Collars, Stainless Reliance | 209-210 |
| Stoves, Gas | |
| Kingsman | Section 700 |
| True North | Section 700 |
| | |
| Stoves, Pellet | |
| True North | Section 700 |
| True North Stoves, Wood | |
| True North Stoves, Wood Nectre | Section 700 |
| True North Stoves, Wood | |

| Stove Bright by Forrest Paint | 801-805, 815 |
|--|--|
| T | |
| Tape & Self Adhesive Gasket | 815-816 |
| Tea Kettles | |
| Condar | 611 |
| Tensioning Tool | 838 |
| Thermocouples/Thermopiles | 832 |
| Thermometers | 212 |
| Condar | 812 |
| Meeco | 808 |
| Thermostat, Robertshaw Tiff Gas Detector | 832 836 |
| Tile Hearth Pads, Graysen Woods | 601-604 |
| Titeflex, Gastite Flexible Gas Piping | 419-420 |
| Top Sealing Fireplace Damper | 413 420 |
| | 142 142 |
| US Fireplace Products Tube Benders | 142-143 839 |
| Tube Cutter | 840 |
| Tubing | 340 |
| Flashshield | 421-423 |
| Gastite | 419-420 |
| | |
| U | |
| Underground Gas Piping, Gastite | 421 |
| US Fireplace Products | 142-143 |
| V | |
| <u> </u> | |
| Valves | |
| Valves Dante | 417 |
| | 417 418 |
| Dante Firegear Millivolt, Robertshaw | |
| Dante Firegear Millivolt, Robertshaw Regulators, SIT | 418 |
| Dante Firegear Millivolt, Robertshaw Regulators, SIT Vent Free Appliances | 418 832 834-835 |
| Dante Firegear Millivolt, Robertshaw Regulators, SIT Vent Free Appliances Hargrove, Gas Logs | 418 832 834-835 Section 500 |
| Dante Firegear Millivolt, Robertshaw Regulators, SIT Vent Free Appliances | 418 832 834-835 |
| Dante Firegear Millivolt, Robertshaw Regulators, SIT Vent Free Appliances Hargrove, Gas Logs | 418 832 834-835 Section 500 |
| Dante Firegear Millivolt, Robertshaw Regulators, SIT Vent Free Appliances Hargrove, Gas Logs | 418 832 834-835 Section 500 |
| Dante Firegear Millivolt, Robertshaw Regulators, SIT Vent Free Appliances Hargrove, Gas Logs R.H. Peterson, Gas Logs | 418 832 834-835 Section 500 Section 500 |
| Dante Firegear Millivolt, Robertshaw Regulators, SIT Vent Free Appliances Hargrove, Gas Logs R.H. Peterson, Gas Logs W Wall Shield, HY-C Wall Spacer Kits Water Proofing/Repellent | 418 832 834-835 Section 500 Section 500 |
| Dante Firegear Millivolt, Robertshaw Regulators, SIT Vent Free Appliances Hargrove, Gas Logs R.H. Peterson, Gas Logs W Wall Shield, HY-C Wall Spacer Kits | 418 832 834-835 Section 500 Section 500 |
| Dante Firegear Millivolt, Robertshaw Regulators, SIT Vent Free Appliances Hargrove, Gas Logs R.H. Peterson, Gas Logs W Wall Shield, HY-C Wall Spacer Kits Water Proofing/Repellent Saver Systems Weatherband Caps | 418 832 834-835 Section 500 Section 500 |
| Dante Firegear Millivolt, Robertshaw Regulators, SIT Vent Free Appliances Hargrove, Gas Logs R.H. Peterson, Gas Logs W Wall Shield, HY-C Wall Spacer Kits Water Proofing/Repellent Saver Systems Weatherband Caps White-off Glass Cleaner, Rutland | 418 832 834-835 Section 500 Section 500 814 814 825 210, 308 819 |
| Dante Firegear Millivolt, Robertshaw Regulators, SIT Vent Free Appliances Hargrove, Gas Logs R.H. Peterson, Gas Logs W Wall Shield, HY-C Wall Spacer Kits Water Proofing/Repellent Saver Systems Weatherband Caps White-off Glass Cleaner, Rutland Wind Directional Caps, Stainless | 418 832 834-835 Section 500 Section 500 814 814 825 210, 308 819 209-210, 308 |
| Dante Firegear Millivolt, Robertshaw Regulators, SIT Vent Free Appliances Hargrove, Gas Logs R.H. Peterson, Gas Logs Wall Shield, HY-C Wall Spacer Kits Water Proofing/Repellent Saver Systems Weatherband Caps White-off Glass Cleaner, Rutland Wind Directional Caps, Stainless Wire Mesh Sleeve | 418 832 834-835 Section 500 Section 500 814 814 825 210, 308 819 |
| Dante Firegear Millivolt, Robertshaw Regulators, SIT Vent Free Appliances Hargrove, Gas Logs R.H. Peterson, Gas Logs W Wall Shield, HY-C Wall Spacer Kits Water Proofing/Repellent Saver Systems Weatherband Caps White-off Glass Cleaner, Rutland Wind Directional Caps, Stainless Wire Mesh Sleeve Wood and Log Holders | 418 832 834-835 Section 500 Section 500 814 814 825 210, 308 819 209-210, 308 309, 311 |
| Dante Firegear Millivolt, Robertshaw Regulators, SIT Vent Free Appliances Hargrove, Gas Logs R.H. Peterson, Gas Logs Wall Shield, HY-C Wall Spacer Kits Water Proofing/Repellent Saver Systems Weatherband Caps White-off Glass Cleaner, Rutland Wind Directional Caps, Stainless Wire Mesh Sleeve Wood and Log Holders Condar | 418 832 834-835 Section 500 Section 500 814 814 825 210, 308 819 209-210, 308 309, 311 |
| Dante Firegear Millivolt, Robertshaw Regulators, SIT Vent Free Appliances Hargrove, Gas Logs R.H. Peterson, Gas Logs Wall Shield, HY-C Wall Spacer Kits Water Proofing/Repellent Saver Systems Weatherband Caps White-off Glass Cleaner, Rutland Wind Directional Caps, Stainless Wire Mesh Sleeve Wood and Log Holders Condar HY-C | 418 832 834-835 Section 500 Section 500 814 814 825 210, 308 819 209-210, 308 309, 311 |
| Dante Firegear Millivolt, Robertshaw Regulators, SIT Vent Free Appliances Hargrove, Gas Logs R.H. Peterson, Gas Logs Wall Shield, HY-C Wall Spacer Kits Water Proofing/Repellent Saver Systems Weatherband Caps White-off Glass Cleaner, Rutland Wind Directional Caps, Stainless Wire Mesh Sleeve Wood and Log Holders Condar HY-C Wool, Rock | 418 832 834-835 Section 500 Section 500 814 814 825 210, 308 819 209-210, 308 309, 311 |
| Dante Firegear Millivolt, Robertshaw Regulators, SIT Vent Free Appliances Hargrove, Gas Logs R.H. Peterson, Gas Logs Wall Shield, HY-C Wall Spacer Kits Water Proofing/Repellent Saver Systems Weatherband Caps White-off Glass Cleaner, Rutland Wind Directional Caps, Stainless Wire Mesh Sleeve Wood and Log Holders Condar HY-C | 418 832 834-835 Section 500 Section 500 814 814 825 210, 308 819 209-210, 308 309, 311 611 606 Section 500 |
| Dante Firegear Millivolt, Robertshaw Regulators, SIT Vent Free Appliances Hargrove, Gas Logs R.H. Peterson, Gas Logs W Wall Shield, HY-C Wall Spacer Kits Water Proofing/Repellent Saver Systems Weatherband Caps White-off Glass Cleaner, Rutland Wind Directional Caps, Stainless Wire Mesh Sleeve Wood and Log Holders Condar HY-C Wool, Rock Hargrove Rutland | 418 832 834-835 Section 500 Section 500 814 814 825 210, 308 819 209-210, 308 309, 311 |
| Dante Firegear Millivolt, Robertshaw Regulators, SIT Vent Free Appliances Hargrove, Gas Logs R.H. Peterson, Gas Logs Wall Shield, HY-C Wall Spacer Kits Water Proofing/Repellent Saver Systems Weatherband Caps White-off Glass Cleaner, Rutland Wind Directional Caps, Stainless Wire Mesh Sleeve Wood and Log Holders Condar HY-C Wool, Rock Hargrove Rutland | 418 832 834-835 Section 500 Section 500 814 814 814 825 210, 308 819 209-210, 308 309, 311 611 606 Section 500 818 |
| Dante Firegear Millivolt, Robertshaw Regulators, SIT Vent Free Appliances Hargrove, Gas Logs R.H. Peterson, Gas Logs W Wall Shield, HY-C Wall Spacer Kits Water Proofing/Repellent Saver Systems Weatherband Caps White-off Glass Cleaner, Rutland Wind Directional Caps, Stainless Wire Mesh Sleeve Wood and Log Holders Condar HY-C Wool, Rock Hargrove Rutland | 418 832 834-835 Section 500 Section 500 814 814 825 210, 308 819 209-210, 308 309, 311 611 606 Section 500 |

700

800

About AES, Products, Index and Dealer Information

Standard Terms

General Information

HOW TO REACH US

Customer Service:

Toll-Free Customer Service Numbers

Business Office Phone: 800-682-8602

Sales & Service Phone:

800-682-9722

Local Service Numbers

Business Office, Local:

425-251-3901

Sales & Service, Local:

425-251-9190

| Sales & | Technical | Management - CALL 800-682-9722 |
|---------|-----------|--------------------------------|
| | | |

| Name | Position | Ext. Email | |
|-----------------------|---|------------|-------------------|
| Don Pierce | Inside Sales and Technical Team Manager | 1005 | donp@aes4home.com |
| Our Inside Sales & Te | chnical Team - CALL 800-682-9722 | | |
| | | | |
| Name | Territory | Ext. | Email |

| Heather Smith | Alaska, Hawaii, Idaho, Oregon, Washington, Montana, Utah, W. Wyoming | 1006 | heathers@aes4home.com |
|----------------|--|------|------------------------|
| Tony Klontz | Graysen Woods, Custom Outdoor & Inside Sales Support | 1026 | tonyk@aes4home.com |
| Mike Franks | Colorado, E. Wyoming, S. Utah, New Mexico, N. California, N. Nevada | 1011 | mikef@aes4home.com |
| Scott Robinson | Texas, Louisiana, Oklahoma, Arkansas, Nebraska, Oklahoma, Kansas, Missouri, Michigan, Minnesota, N. Dakota, S. Dakota, Wisconsin, Iowa, Illinois, & Midwest Technical | 3804 | scottr@aes4home.com |
| Jessica Lisk | Central California, Southern California & Arizona | 1007 | jessical@aes4home.com |
| Dustin Perasso | Internet Sales Manager | 1012 | dustinp@aes4home.com |
| Charlene Hern | Etail and Support | 1028 | charleneh@aes4home.com |

Our Outside Sales Team - CALL 800-682-9722

| Our Outside Sale | 3 Team - CALL 600-062-3722 | | |
|------------------|---|------|------------------------|
| Name | Territory | Ext. | Email |
| Dave Anderson | W. Montana, N. Idaho, E. Washington | - | davea@aes4home.com |
| Chuck Bigford | Pacific Northwest - Outdoor Products | - | chuckb@aes4home.com |
| Daniel Bunton | Texas, Louisiana, Oklahoma, Arkansas, Kansas & Missouri | - | danielb@aes4home.com |
| Jon Julian | S. Idaho, E. Montana, Utah, W. Wyoming | - | jonj@aes4home.com |
| Kevin Obee | NE. Arkansas, Iowa, Illinois, E. Missouri, Nebraska | - | kevino@aes4home.com |
| Jeremy Johnson | SW Washington, N. Oregon | - | jeremyj@aes4home.com |
| Lucretia Walker | Greater Dallas Area | - | lucretiaw@aes4home.com |
| Mario Allen | Central California, Southern California & Arizona | - | marioa@aes4home.com |
| Mike Adair | Michigan, Minnesota, N. Dakota, S. Dakota, Wisconsin | - | mikea@aes4home.com |
| Nic Crutchfield | Colorado, E. Wyoming, S. Utah, New Mexico | - | nicc@aes4home.com |
| Rick Lucas | W. Washington, Alaska & Hawaii | - | rickl@aes4home.com |
| Steve Clark | N. California, S. Oregon | - | stevec@aes4home.com |

 Index
 100
 200
 300
 400
 500
 600
 700
 800
 900

About AES, Products, Index and Dealer Information

Standard Terms

General Information

HOW TO REACH US

| _ | | _ | _ |
|-------|-----|-------|--------|
| Custo | | C ~ " | .: |
| CHSIO | mer | 2617 | /1("6" |

Payment Remittance Address: Checks made Payable to:

Associated Energy Systems

8621 South 180th Kent, WA 98032

Correspondence Address: Associated Energy Systems

8621 South 180th Kent, WA 98032

Hours Of Business: Monday through Friday - CA, CO, and TX

8:00 AM to 5:00 PM - Local Time

Monday through Friday - MN and WA 7:00 AM to 4:00 PM - Local Time

Web Address: <u>www.aes4home.com</u>

order.aes4home.com

ASSOCIATED ENERGY SYSTEMS IS A WHOLESALE DISTRIBUTOR

Possession of this catalog does not constitute an offer to sell and does not qualify the holder the ability to purchase at wholesale. We only sell our products to retail dealers with storefront displays operating during normal business hours and to legitimate contractors involved in the trades we serve. Prior to any sale, we require a *Customer Information Form* and Resale Card (if applicable) to be signed and completed in full. Upon completion, a determination will be made whether to set up an account for the applicant.

Please remember we are a wholesale business and do not sell to the public. Our business is to serve you. *Please do not give our telephone number or catalog to your customer*. Our customer service representatives will do their best to have answers to your technical questions at their fingertips. Sometimes, however, your questions may require some research. Please understand that we may have to return your call at a later time to allow for accurate research and answers. Advice is given at no charge and should be used at your own risk. AES does not assume the liability that a particular product or service is suitable under all conditions, but rather represents the best use in our judgment according to the given circumstances.

r

Standard Terms

General Information

DISTRIBUTION CENTER BRANCHES

To reduce the cost of freight for our customers, AES operates off-site distribution centers where product may be shipped from or picked-up via will call.

AES Distribution Center Locations

Kent, WA

8621 South 180th Kent, WA 98032 Phone: 800-682-9722 Will-Call Pick-Up: 7a-4p M-F

Denver, CO

6700 East Stapleton Drive South

Denver, CO 80216 Phone: 303-937-9014 Will-Call Pick-Up: 8a-5p M-F

West Sacramento, CA

3250 Reed Avenue West Sacramento, CA 95605 Phone: 916-372-7070 Will-Call Pick-Up: 8a-5p M-F

Rogers, MN

20195 South Diamond Lake Road

Suite 650

Rogers, MN 55374 Phone: 800-682-9722 Will-Call Pick-Up: 7a-4p M-F

Dallas, TX

14332 Gillis Rd Dallas, TX 75244 Phone: 972-387-3473

Will-Call Pick-Up: 8a-5p M-F

<u>Frequently-Used Freight Carriers:</u>

 Kent
 Phone Number

 Reddaway:
 253-872-1837

 Peninsula:
 206-762-3490

 Oak Harbor:
 800-888-5130

 CH Robinson:
 800-323-7587

Denver

 Old Dominion:
 800-235-5569

 RAC Transport:
 303-289-5500

 Worldwide Express:
 800-785-7447

California

CH Robinson: 800-323-7587 Reddaway: 800-456-3109

Dallas

World Wide Express: 800-785-7447

Rogers

CH Robinson: 800-323-7587

UPS

(All Locations): 800-742-5877

WILL-CALL ORDERS

- It is our goal to have your order ready when you arrive.
- Depending on the season/activity level it may take up to 45 minutes from the time the order is placed to have it ready.
- For faster service, place your order ahead of time via phone or at <u>order.aes4home.com</u> and let us know of your planned arrival.
- Will call orders not picked up within 10 days are returned to stock.

DELIVEDY

AES delivers to qualified dealers in some metropolitan areas. \$40.00 delivery service charge.

PRICING

This catalog lists individual items priced at retail unless noted on a specific page. This helps to make the catalog a useful sales tool for you and your customers. Prices are subject to change without notice. We will make every effort to inform you when a manufacturer expects to increase prices during the year between publications of our catalog. Notices of price increases are sent in e-mails or mailings. To protect yourself, you should mark your catalog with any increases we inform you of. Please download current pricing at order.aes4home.com

STOCK STATUS

For information on items regularly stocked at our distribution center locations please visit <u>order.aes4home.com</u> or call AES Inside Sales for more information. Stock status of an item may change at any given time without notice.

 Index
 100
 200
 300
 400
 500
 600
 700
 800
 900

About AES, Products, Index and Dealer Information

Standard Terms

Shipping

SHIPPING

All freight is shipped FOB all AES Distribution Centers. Same-day shipping is employed whenever possible and priority is given to orders placed *before*: 1pm (WA, CO), 2pm (CA) and 11am (MN, TX). Orders placed *after* that time are subject to the warehouse staff's ability to ship that day. It is crucial that a staff member is available at your store to accept deliveries. There is a significant charge added by the carrier to handle COD shipments; shipments may be prepaid to save the service charge.

Goods are sent via the "best" method as determined by AES under the freight program. If a specific carrier is preferred at other times, it should be designated at the time the order is placed. All orders are shipped at your option and risk. Certain items are subject to damage, particularly insulated chimney pipe and related fittings. We recommend ordering these goods in quantities that can be palletized for auto freight or will-call.

Freight quotes are offered as a tool to dealers without a guarantee of pricing unless in writing from AES. AES is subject to residential fees, delivery location fees and other additional charges incurred from the carrier, and these will be passed on to the dealer as applicable.

AES cannot guarantee stock of inventory in every distribution center location. If an item is in stock at an alternate distribution center, we will do our best to keep freight charges to the dealer at a minimum by including the item on an inter-company stock transfer. However, any additional freight charges to bring or ship product from another distribution center will be the responsibility of the dealer.

Should special packaging be required by the carriers or requested for shipping, a minimum service charge of \$7.00 per box will be applied to the invoice. A crating fee may apply for large diameter chimney pipe. Smaller steel grates may be shipped UPS, however, they require a \$7.00 handling charge and you are responsible for full shipping charges.

Some items may not be recommended to ship via UPS, despite being sized for UPS approval. These items will be noted as such on your sales order confirmation. In these instances, AES will NOT ship the item under our freight program. If the dealer requests in writing, the item may ship via UPS. The dealer then accepts liability for the product and any damage and costs that may be incurred.

Standard Terms

Billing

COD OR OPEN ACCOUNT

Most customers pay COD and have the option of using Visa, Mastercard or Discover bank cards (3% CC processing fee) and business or cashier's checks. Open Account billing is available in most areas of the country to customers who can show a two year business history and are approved for credit. Approval takes one week from receipt of your completed application. A Customer Information Form is included at the end of this section for your convenience. Associated Energy Systems reserves the right to refuse credit to anyone.

TERMS OF SALE

Terms of sale are noted on each invoice, see (A) in the typical invoice below. Any applicable discounts are listed on the last lines of your invoice. Invoice due dates are calculated from date of shipping (B). Exceptions are noted on each invoice. Payment is to be made by invoices as statements are not issued unless requested. Payments are only to be made with business or cashier's checks; personal checks will not be accepted. Past due and disputed accounts will be placed on COD.

PAYMENT REMITTANCE ADDRESS:

Checks made Payable to: **Associated Energy Systems** 8621 South 180th Street Kent, WA 98032

Orders will not be processed for any account past due. Any account 60 days past due will lose its credit privilege. When the account is paid in full, future orders will be shipped on a "check-with-order" basis. To re-establish credit, a new credit application and credit report will be required.

Invoices past due are subject to a finance charge not to exceed 1-1/2% per month. In addition to such late payment charges, costs and expenses associated with collection of past due amounts, including reasonable attorney's fees, shall be added to amounts past due. Credits are to be used toward future purchases as a deduction on invoices due. Associated Energy Systems reports customer credit information on a regular basis as a member of the Hearth Products Credit Association.

RETURNED CHECKS

All returned checks will incur a \$40.00 service charge. Your account may be placed on a COD basis with prepayment required for a minimum of one year. Returned checks affect your credit rating.

ERRORS

Associated Energy Systems reserves the right to correct errors in quotes, orders, invoices or other documents.



Standard Terms

Product Terms and Returns

CUSTOM AND SPECIAL ORDERS

Custom or special orders include custom cut, custom assembled, custom built, special order and orders of non-stock items. These items cannot be returned for credit.

To ensure accuracy, please have your order dimensions repeated back to you. Written confirmation is required. AES cannot accept returns or grant credit on custom cut or assembled products like Reliance, ACS or Graysen Outdoor. To protect all of us, we require an emailed order for these items. If the finished dimensions match our written invoice, any changes will be made at your expense.

Orders over \$500.00 or new accounts may be required to prepay rather than sending COD and you will be asked to mail payment to AES before the order is placed.

Special orders of non-stock items must be in case quantities, if applicable. Once special orders for non-stock products have been placed with the manufacturer, cancellation is subject to the manufacturer. Custom, Special Orders and Non-Stock goods cannot be returned for credit.

PRODUCT RETURNS

In order for us to properly credit your account, all merchandise must be pre-approved with a Return Authorization Number prior to shipping back to AES.

To request a Return Authorization Number, contact AES, either online at <u>order.aes4home.com</u> or by telephone. Please have the invoice number available for the item originally purchased; this will expedite your credit. If approved, a Return Authorization Number will be assigned. Ship pre-approved merchandise to AES accompanied by the Return Authorization Number; product will not be accepted without an accompanying "R.A." number.

Return Authorizations are void at 60 days from the issue date if product has not been returned. All merchandise must be unused and in the original carton. Special Order, Non-Stock and Discontinued merchandise will *not* be accepted for return. Freight charges to return product are *not* the responsibility of AES.

Only those goods purchased within 60 days may be returned for credit or exchange.

Defective merchandise must be shipped back to the corporate headquarters in Kent regardless if the product originated from another distribution center location, and freight must be pre-paid. Notify AES of your intention of returning defective goods by filing a Warranty Service Authorization Form with us prior to shipping. You can find this form online at order.aes4home.com

Goods cannot be accepted at the AES distribution center without a Return Authorization Number attached and the proper information received.

Credit for returned merchandise should be issued within two weeks of the return provided the above conditions are met. All credits are issued to accounts toward future purchases. Shipment must be prepaid or it will be refused at the distribution center. Freight charges cannot be credited.

All returns are subject to a minimum 20% restocking fee.

Standard Terms

Ordering Product & Understanding Pick Tickets

Errors can cost all of us time and money, not to mention the inconvenience to your customer. That is why we ask that you be prepared by having the following ready when placing an order.

CUSTOMER NUMBER

Customer numbers are extremely helpful to us. Although we do our best to remember all customer numbers, we occasionally forget one. Customer numbers expedite the process of getting all your account information at our fingertips and ready to process your order as efficiently as possible.

PURCHASE ORDER NUMBER

If your company uses purchase order numbers, please have the number ready.

SHIPPING INFORMATION

If there is a specific mode of shipping you would like us to use regarding a specific order or all orders, please indicate this information at the time you are placing each order.

AES ITEM NUMBERS

Product item numbers are extremely important in preventing errors. All items in this catalog have item numbers associated with them unless they are a special order. AES *cannot* take responsibility for incorrect orders when item numbers are not used.

CONFIRMATION INFORMATION

Please remind us to read your order back to you and confirm that all is correct. Product orders may be placed by calling AES Inside Sales, visiting our online orders website <u>orders.aes4home.com</u>, emailed (to your AES Inside Sales Rep.) or mailed. Orders will ship same day if placed by: 1pm (CO), 2pm (CA, WA) and 11am (MN, TX). Orders to be shipped via the AES truck should be placed the *day prior* to your scheduled delivery (same times).

UPON RECEIPT OF YOUR ORDER

Immediately upon receipt of your order, please help us help you by following these steps:

- -Before signing for product, inspect the shipment for damage or any sign of damage.
- -Note anything suspected of damage on the BOL.
- -Ask the driver if you may inspect items for damage.
- -Report any damage to the freight company and then contact AES. Together we can work through the freight claim.
- -Notification of errors in your order or shipping damage must be made to AES within 48 hours of receipt of merchandise.
- -Provide pictures when applicable.

SHORTAGES

If an item was not received, please check the Packing Slip or Pick Ticket. Are all of the items you ordered itemized on the individual lines? If not, please call AES and we will reship the missing items as soon as possible.

In the center of the pick ticket is written the number of boxes which were shipped. Check that against the number of boxes you actually received. If you did not receive all the boxes noted on the pick ticket, it may have gotten separated during shipment and may be delivered the following day. If you do not receive the missing box the next day, call AES and we will be happy to trace the missing product with the carrier. Please have your pick ticket available, we will need information off of it to process a trace on the missing box. You may also check the pick ticket for any special notes concerning your order that might explain why you did not receive all of your products.

If an item is on the pick ticket but you did not receive it, it's possible it was out of stock and was back ordered for you. Back orders with ETA's are noted on the order confirmation. You can verify this by looking at the quantity ordered column vs. the quantity shipped column. First, make sure the quantity ordered is correct. Then check the quantity shipped, it will most likely be zero. This confirms that we did not have stock on the item and it was automatically back ordered for you.

Standard Terms

General Co-op Advertising Guidelines

CO-OP ADVERTISING PROGRAMS

Many of the manufacturers whose products we represent offer co-op advertising programs as well as various discounts and incentives for displaying those products on your showroom floor. We highly encourage you to take advantage of these programs in your marketing efforts as they can greatly reduce your advertising costs. The type of advertising that the fund will support varies from manufacturer to manufacturer but generally covers radio and television advertising, newspaper and magazine advertisements, printing and phone book listings. Space rental at Home Shows and Fairs also qualifies for co-op reimbursement in some cases. For specific coverages, or if you are ever in doubt, call the AES Data Processing Department for details.

Various product literature is also available in limited quantities to help with your marketing efforts. AES carries literature and/ or other marketing materials for a majority of products that we sell. In most cases, there is no charge for literature, however, freight charges do apply. Promotional materials that have a cost associated with them usually qualify for co-op under the regular program guidelines. To obtain these marketing and point of purchase materials, contact the AES Inside Sales Department.

ADVERTISING GUIDELINES:

"Proof" of advertising varies from media to media. Agency creative or production fees are not eligible for claim through the co-op advertising fund, nor are shipping, handling or freight charges. Advertisements must prominently display the product name or logo in order to qualify for co-op reimbursement. Credit for ads featuring multiple brands may be divided according to the proportion of brand representation.

Print Advertisements - Please send two copies of your original invoice showing the total you paid for the ad and two copies of a "tear sheet" (usually provided by the newspaper or magazine) or an original copy of the ad. The product name and logo must be displayed prominently in all printed forms of print advertising including Yellow Pages directory ads.

Broadcast Advertisements - Please send two copies of your script and two copies of your original invoice from the station. Television broadcast advertisements must display the product name/logo and the product itself twice to qualify for co-op advertising credit. Radio broadcast advertisements must mention the product name twice in a 30-second spot or four times in a 60-second spot to qualify. Live broadcasts must also provide photos of displays in showroom on the day of live remote.

Fair and Home Show Participation - Please send pictures of your booth clearly showing ALL items on display at the show, as well as an itemized list and a copy of the paid invoice for the booth. Credit is issued based on the percentage of space and/or products compared to the total number of products displayed and available co-op funds. Reimbursement will be based on the rental cost of the booth space only.

CO-OP CLAIM SCHEDULE:

Credit for cooperative advertising claims MUST be mailed into AES in a timely manner according to the following schedule. Overdue claims will NOT be accepted for credit.

January-March Advertising

April-June Advertising

Claims must be filed by August 31.

Claims must be filed by August 31.

Claims must be filed by November 30.

October-December Advertising Claims must be filed by February 28 of the following year.

TO OBTAIN ADVERTISING CREDIT:

Advertising claims must be submitted to AES, attention "Co-op Advertising", according to the claim schedule above. All claims must include a "Co-op Advertising Claim Form" and "proof" of advertising. All correspondence regarding co-op programs should be submitted to AES Correspondence Address and not the manufacturer. Co-op advertising credits are issued by AES to your account towards future purchases; cash refunds are not disbursed. Co-op claims can only be processed for current product.

EMAIL CLAIMS TO: Lisa Thompson

LisaT@aes4home.com

MAIL CLAIMS TO: Associated Energy Systems

Attn: Co-op Advertising 8621 South 180th Kent, WA 98032

800

About AES, Products, Index and Dealer Information

Standard Terms

General Showroom Display Guidelines

DISPLAY PROGRAM

To help offset the cost of the products displayed on your showroom floor, AES offers a showroom display program for many product lines. A portion of your cost or a flat rate credit may be offered if the showroom display requirements are met.

In some cases, display credit may be granted for products shown at special events such as home shows, parade of homes and model homes, etc. For unusual situations such as these or other display requests outside of the manufacturer guidelines, contact your AES Outside Sales representative. Prior written approval must be obtained by AES before credit will be granted.

For details on specific coverage and requirements, please reference the individual manufacturer program guidelines, or contact the AES Data Processing Department.

DISPLAY GUIDELINES

The following is a list of guidelines that must be met in order to receive display credit:

- The unit must be a current, up-to-date model
- The unit must be a burning model
- The unit must be shown in a complete, finished display
- The unit must be properly installed according to the owner's manual and building codes
- The dealer must commit to keeping the display on the showroom floor for a minimum of 12 months

Rules for display credit:

- Credit will be granted ONCE per model per year.
- A specific model and serial number qualifies for ONE showroom display credit only, regardless of the number of years it is on the showroom floor.
- Generally, multiple burning displays of the same model qualify for ONE showroom display credit only

For example: TWO "Model A" fireplace units displayed in a showroom, one in black and the other in Porcelain Red, qualify for ONE showroom display credit only. *This may not apply to certain fireplaces or inserts, where various fascias and front options create a defined, unique visual appeal for consumers.*

TO OBTAIN SHOWROOM DISPLAY CREDIT

Display claims must be submitted to AES, attention "Display." Requests must be accompanied by a "Display Program Claim Form" and a clear photo of the burning display model. Please submit one form and photo for each unit you are requesting credit.

All correspondence regarding display programs should be submitted to AES correspondence address and not the manufacturer. Display credits are issued by AES to your account towards future purchases; cash refunds are not disbursed.

EMAIL CLAIMS TO: Lisa Thompson

LisaT@aes4home.com

MAIL CLAIMS TO: Associated Energy Systems

Attn: Co-op Advertising 8621 South 180th Kent, WA 98032

Standard Terms

Warranty Programs

WARRANTY PROGRAMS

AES is proud to offer quality products from the industry's leading manufacturers. As a quality guarantee, most product lines represented in this catalog have warranty programs to support you in the rare case of a defective product. Programs vary between manufacturers, but generally offer credit for specific parts, and in some cases labor expense. A labor schedule including specific coverage for labor reimbursement is available upon request. The return or replacement of defective goods will be handled according to the instructions and procedures of manufacturers. Most warranties do not include shipping or labor. For more details on a particular product line, please contact AES Inside Sales.

Warranty credit requests should be sent to your Inside Sales Account Manager and must be accompanied by a completed AES Warranty Service Authorization Form (included in this section). Your account manager will then order replacement parts, if needed. Warranty credits are issued by AES to your account towards future purchases; cash refunds are not disbursed.

WARRANTIES ON DEFECTIVE GOODS

A brief summary of vendor warranties is listed below. Please refer to the vendor's brochure or call AES Inside Sales for more details on a particular product line. Warranty terms are subject to change without notice according to manufacturer policy.

Aluminum Chimney Liner:

15-year limited warranty to the original owner, no labor.

Condar ASV-90:

1-year limited warranty, no labor.

Dante Lighters and Valves:

1-year limited warranty, no labor.

Dimplex:

1-2 year warranty on most electric models

Dura-Vent (all types):

25-year limited to replacement, no labor, 5-year on caps and Dura-Black stove pipe.

Empire Products

1-year remote controls.

3-year vented parts.

5-year vent free parts and fireboxes.

10-year combustion chamber and glass.

Enervex Fans:

2-year limited warranty. 10-year against corrosion perforation.

GASAV-R Valves:

1-year replacement, no labor.

Gastite by Titeflex:

1-year replacement, no labor.

Graysen Woods Hearth Pads:

Limited lifetime on metal-wrapped hearth pads.

GreenFan:

2-year warranty, no labor.

Hargrove

Lifetime limited warranty logs

5-year limited warranty burners and grates

2-year limited warranty valves, pilots and other accessories

1-year limited warranty outdoor logs

HY-C Chimney Caps:

Stainless caps- lifetime warranty. Galvanized caps, no warranty.

Kingsman Gas Appliances:

1-year warranty on defective materials/workmanship (excludes light bulbs, gasket and paint).

Limited lifetime warranty - Heat exchanger, combustion chamber and hurner.

Liberty Foundry:

3-year limited warranty.

Malco

Lifetime limited warranty.

Modern Flames:

Within twenty-four months from the date of purchase of the appliance, parts will be supplied for repair or the product will be replaced free of charge. Repair or replacement is at the option of Modern Flames. Labor is covered for twelve months (12) from the date of purchase. This warranty does not cover consumable items such as bulbs and fuses which have a limited lifespan.

Nectre Wood Appliances:

10-year warranty

Panasonic Ductless Heat Pumps:

7-year warranty compressors

5-year warranty parts

R.H. Peterson Gas Inserts:

Lifetime warranty insert body and firebox

10-year warranty burner assemblies

5-year warranty ceramic glass panel (thermal breakage only)

5-year warranty gas logs

1-year warranty electronics and gas controls

R.H. Peterson Gas Logs:

Lifetime warranty on logs. 5-year warranty on burners.

1-year warranty on valves and controls.

"Reliance" Liner by American Hearth Products:

10-year limited warranty on parts, no labor.

Robertshaw:

5-year warranty on wall thermostats and carbon monoxide alarms. 1-year limited warranty on other parts.

Skytech Remote Controls:

5-year limited warranty on remote units. 1-year warranty on valve kits. 2-year warranty on fan kits.

True North Appliances:

3-year firebox, castings and glass

1-year parts (gas valves, electrical components, switches, gaskets, paint, bricks, baffle tubes and manifold, burn pot and iner.

US Fireplace Products:

Lifetime warranty

ZFlex:

Lifetime warranty to the original purchaser

Standard Terms Dealer Service Support Policy

Dealer Service Support Policy

AES and our Appliance Vendor will provide our dealers technical training to ensure safe installation and professional service on our products. This training will be provided at the time you are set up as a dealer, at the time we introduce new products or at special training events conducted from time to time. We will provide this training to your installation and service staff at your place of business or an AES facility at a mutually agreeable time. It is your responsibility to get your staff to this training as needed and make the scheduling commitment so they can receive this training. It is the dealers responsibility to provide their service and installation personnel with the tools, installation and testing equipment needed to provide safe installation and professional service on hearth appliances.

The training we provide is product specific and does not replace the general level of training required for safe installation and professional service that can only be obtained through HPBA "Hearth" supported certification training that provides a general level of understanding of installation and service practices for our industry's equipment.

Service Support

Our vendors, for the most part, will <u>not</u> provide technical support directly to dealers and, for sure, <u>not</u> to consumers. AES will provide technical support on the products we sell to our dealers or their personnel, but we will <u>not</u> provide that support to consumers. Each consumer contact will be directed back to the closest authorized dealer. In the event that a dealer is no longer in business to service a product, AES Inside Sales will assist a consumer on how to contact another servicing dealer in the area.

AES does not sell appliances over the internet, nor do we support our dealers selling appliances over the internet. A consumer should only be buying our appliances from a local servicing authorized dealer who is approved and has training and support to sell and service our products. If a consumer buys a product outside of a dealer's service area or through a non-approved channel, or if they do the installation themselves, they have made the decision to provide their own service and technical support. AES does not support any sales channel other than our approved dealer list.

AES Phone Support

Dealers should contact any AES inside sales personnel Monday - Friday between the hours of 8:00 – 5:00 to gain technical support on products we sell. All AES sales staff receive technical training from our vendors and most are already NFI certified (the rest have been working to become "Hearth Certified"). We are committed to providing industry leading support to our dealers.

Prior to providing technical support on the phone our inside sales staff will require the dealer to have on hand the unit serial number along with the product model number and installation specific's. We request the dealer have an internet/smart phone connection at the time they call in, if at all possible, or at a minimum to have on hand a copy of the owner's manual for the product. Experience has shown that a picture or other information which can be quickly shared over the internet can aid in effective and accurate communication for both sides of the phone call. It is our goal to review technical issues/questions while the tech is on the jobsite and hopefully avoid any further call backs.

Index 100 200 300 400 500 600 700 800 900

About AES, Products, Index and Dealer Information

Standard Terms

Dealer Service Support Policy

AES Personnel Support

AES personnel will not make field service calls without a qualified dealer representative or the <u>paid</u> designated installing contractor who did the installation or service. AES personnel will not make field calls at the direction of consumers or to any consumer who bought a product other than through our approved dealer list. Further, AES personnel will not make a field service call on any appliance that was installed by anyone other than our dealer or their designated installer.

Field Service Call Procedure

The products we sell will require field service. This will be required either as a normal service call or as a warranty service. The following is the process by which AES will make calls with a dealer to a product installed in a consumer's home.

- 1) First Service Call on any appliance is expected to be made by the selling dealer. If the dealer is not able to affect a successful result or diagnosis, the dealer should contact AES Inside Sales staff while at the consumer's home in an attempt to get support needed to resolve the service issue at this time.
- 2) Second Service Call for the same appliance on the same issue is expected to be made by the selling dealer. Prior to the second call which is required because the repair could not be affected during the first call the dealer service personnel should contact AES Inside Sales staff. Obviously, it does not make sense to go out to the home a second time without having additional information to support a more thorough and successful second service call. If the repair is not affected at the time of the second service call do not leave the site! Call AES Inside Sales again for support on the installation. Attempt to talk with the same inside sales person for support as you did prior.
- 3) Third Service Call If AES Inside Sales have been involved in the first two service calls and have obtained complete information from the dealer which may include photo's and a successful repair has not been achieved, then AES Inside Sales will direct the AES Outside Territory manager to make a service call at the installation site at the soonest possible time. Dealer service personnel will be required to be on site with the AES staff. It is the dealer's responsibility to have their own testing and calibration equipment during this service call.

| Page Number | Vendor | POP Materials Available | | |
|---|----------------|---|--|--|
| Please note: These POP materials aren't regularly stocked. Please allow time after your order is placed for your items to arrive. To order call 800-682-9722 | | | | |
| ad | Empire Gas | Literature Rack Display, Rack Display Sign and Vinyl Banner | | |
| ae | Fireglass Plus | Display Stand for Glass Jars | | |
| af | Hargrove | Log Display Stand and Posters | | |
| ai | Real Fyre | Retractable Banner Stands, Tiered Log Display, Glass Sample Kits, Brochure Holder, Decals, Cut Out Log Display, Banner and Finish Samples | | |
| aj | Skytech | Remote Control Spinning Display, Stand and Mantel Cards | | |

POP Materials

EMPIRE

Empire Display and POP Materials

Order via EmpireInsider.com







Literature Rack Display

White Mountain Hearth Literature Rack Display Sign

\$40.00 \$15.00

White Mountain Hearth Vinyl Banner

\$35.00

FIREGLASS PLUS

Fireglass Plus Display and POP Materials

Glass Display Stand (FSDISPLAY)
Holds 32 Jars (10 lb. each)
\$70.00



Picture is shown with bags, but glass now comes in jars

POP Materials



Hargrove Display and POP Materials

Log Stand Display

\$300 for the display stand

Logs sold seperately (18"-24"), but qualify for 100% burn credit.

All log sets must burn and must be vent free.


Requires minimal floor space 20"x24"

Access holes in back for gas piping.



Radiant Heat Log Set Posters Features High Res Images of Cross, Rustic, Woodland and Aspen Timbers 24.5"W x 36.5"H

\$ No Charge



Vertical Standup Banner \$25





Logo Banner \$25

POP Materials

Real Fyre Point of Purchase Items



Accessory Display Rack * ‡ (Part #: RFDA-08, Price: \$600.00)



Three Unit Log Display Rack * ‡ (Part #: RFD-08, Price: \$600.00)



LED Light Accessory Kit * (Part #: RFDL-08, Price: \$170.00)



Two Stair Step Accessory * (Part #: RFDS-08, Price: \$60.00)



Display Rack Upgrade Kit* (Part #: RFD-05-08Kit, Price: \$160.00)



Real Fyre 6' x 3' Wall Banner



Real Fyre "Authorized Dealer" **Window Decal**



Glass/Gem/Nugget Sample Boxes * (Part #: GL-SAMPLE, GLG-SAMPLE, GLD-SAMPLE, Price: \$6.00 EA.)



RF Stainless Steel Literature Holder * (Part #: DISPLAY-LIT-RF, Price: \$12.00)





Vented Collection Retractable Banner Stand * (Part #: SUB-RF-02, Price: \$90.00)

[‡] If display is fully stocked with Real Fyre[™] products, it may be submitted for a Real Fyre[™] Co-op reimbursement of \$225.

^{*}Toplaceanorderforthisitem,e-mailarequestto:<u>orderdesk@rhpeterson.com</u>.ForeveryotherPOPorpromotionalitem,e-mailyourrequestto:<u>literature@rhpeterson.com</u>.



Skytech Display and POP Materials



STPOPCOUNTER
POP Spinning Counter Display
with Three Remotes
\$74.00



Remotes Included with STPOPCOUNTER



STZZPOPKIT Easel Backed Mantel Cards No Charge



| PICK TICKET # |
|------------------------|
| ATTN: AES ACCOUNT MGR. |
| |
| |

AES PRODUCT ORDER FORM

| CUSTOMER NAME/CITY/STATE | | AES CUSTOMER NO. | | |
|-------------------------------|------------------|------------------|------------|---------------|
| CUSTOMER PHONE CUSTOMER EMAIL | | | OMER EMAIL | |
| Submitted | D BY | | SHIP VIA | |
| Qty. | Item No. | Description | PO No. | Consumer Name |
| | | | | |
| | | | | |
| | | | | |
| | | | | |
| | | | | |
| | | | | |
| | | | | |
| | | | | |
| | | | | |
| | | | | |
| | | | | |
| | | | | |
| | | | | |
| | | | | |
| I | <u>'</u> | | | |
| | | | | |
| SPECIAL INS | STRUCTIONS/NOTES | | | |
| | | | | |

| DATE | | | |
|------|--|--|--|
| | | | |



CO-OP ADVERTISING CLAIM FORM

PLEASE USE SEPARATE FORM FOR EACH MANUFACTURER

| CUSTOMER NAME/CITY/STATE | | AES CUSTOMER NO. | | | |
|--|--|------------------|--------------------|---------------------------|---|
| CUSTOMER PHONE CUSTOMER REFERENCE NO. | | CUSTOMER EMAIL | | | |
| | | | Submit | red By | |
| Include an oIncomplete | nit your claim within 30 days after your promotion. original sample of the ad and a copy of the invoice of claims cannot be processed. te forms for each product or manufacturer. | | advertising media. | | |
| Date | Media | | Invoice Amount | Requested Co-op Amount | Approved Co-op Amount (for office use only) |
| | | | | | |
| | | | | | |
| | | | | | |
| | | | | | |
| | | | | | |
| | | | | | |
| | | | | | |
| | | | | | |
| | | Total = | | | |
| Total Invoice A | Amount | = | | | |
| PERCENTAGE OF | AD DEDICATED TO PRODUCT LINE | x | % | | |
| TOTAL | | = | | | |
| Manufactures | r's covered percentage (typically 50%) | x | % | | |
| PEOLIESTED CO-OD AMOLINT (PROVIDED ELINDS ARE AVAILABLE) | | -¢ | | | |

| DATI | <u> </u> | |
|------|----------|--|
| | | |



DISPLAY PROGRAM CLAIM FORM

PLEASE USE SEPARATE FORM FOR EACH UNIT OR MANUFACTURER.

| | ty/State | | AES CUSTOMER NO. | | | | |
|-----------------------------------|---|--------------------|------------------|--------------------|-----------------|---------|--|
| USTOMER PHONE | | | CUSTOMER EMAIL | | | | |
| CUSTOMER REFERENCE | E NO. | | S | UBMITTED BY | | | |
| MANUFACTURER | | | | | | | |
| Attach a phot | components that qualify for cograph of the fully installed and below must be on display for | appliance, burning | if applicable. | der to qualify for | display credit. | | |
| Item No | Serial No. & Date Code (if applicable) | AES Invoice No. | Dealer Cost | Display Allow | Office Us | se Only | |
| | | | | | | | |
| | | | | | | | |
| | | | | | | | |
| | | | | | | | |
| | | | | | | | |
| | | | | | | | |
| | | | | | | | |
| | | | | 1 | | | |
| | | | | | | | |

| \sim | |
|--------|---|
| | Associated Energy Systems |
| . 10 💥 | A housewarming presence for every season. |

| DATE: | | |
|-------|--|--|

WARRANTY REQUEST FORM

| AES ISSUED RA#: | |
|-----------------|--|
|-----------------|--|

- Warranty process for all brands goes as follows: Replacement order is placed and billed to dealer, warranty RA is written, you send back defective part back to AES when requested and/or send pictures when applicable, we file the warranty with the factory for credit, we receive approval/credit from factory, then the dealer receives the warranty credit from AES.
- To insure you receive an accurate and expedited credit or replacement part, please fill in all necessary information below.
- Warranty parts not found to be defective will be returned back to the dealer at the dealer's expense.

** Warranties will not be processed until AES is provided with the following information. **

| STEP | #1 - DEALER INFORMATION | DN | | | | | | |
|---|--|----------------------|----------|---------------------------|------------|------------------------|----------------|--|
| Dealer | Name: | | Dealer A | Account #: | | Phone: | | |
| City: | | State: | Contact | : | | Email: | | |
| STEP | #2 - CONSUMER INFORM | ATION | | | | | | |
| Consumer Name: Consumer Address: | | | | | Cor | Consumer Phone Number: | | |
| STEP #3 - Technical Data (Symptoms/Readings/Diagn | | | | sis) | | | | |
| manuf | *IMPORTANT* Be clear on your description. "It's broken" or "it doesn't work" does not give us enough information to file the warranty with the manufacturer. Please include the following information: 1) Description of problem. 2) Troubleshooting steps taken. 3) Is the problem solved? Photos are required for any visible damage/defects. Please send pictures to your Inside Sales Rep. WARRANTY: DIAGNOSIS/SOLUTIONS/RESULTS: | | | | | | | |
| | | | | | | | | |
| STEP | #4 - Product Information | | | | | | | |
| Model | #: | Serial#: | | Dealer PO or AES Invoice: | Date Insta | lled: | Date Serviced: | |
| Qty | Part# Used for Repair: | | | Description: | | | | |
| | | | | | | | | |
| | | | | | | | | |
| | | | | | | | | |
| Manuf | acturer Labor Requested? 🔲 | Yes No Reques | ting | Hours Miles | | | | |
| Preapp | proved? 🔲 Yes 🔲 No 🛮 By | | | | | | | |
| STEP | #5 - Send Part or Credit? | *MUST CHECK C | NE BO | K * | | | | |
| Sen | d Replacement (Have not orde | ered, place order no | w). Re | placement Order # | | | | |
| Cre | dit Only (Already ordered, and | need credit only). | Re | placement Invoice # | | | | |

Questions? Call 800-682-9722 Email completed form to your Inside Sales Rep



| DATE: | | |
|-------|--|--|

PRODUCT RETURN REQUEST FORM

- Email the completed form to your Inside Sales Rep.
- A Return Authorization must be issued by Inside Sales before product is sent back to AES.
- Inside Sales will email the RA back. You must include a copy of the RA when returning product to AES.
- Returns will NOT be accepted if it's a special order item, non-stock item, item is not in original packaging, original packaging is written on or if it is not in new condition.
- Items must be returned within 90 days from purchase. Anything over 90 days requires management approval.
- Returned products are subject to a 20% minimum restocking fee.
- Units and Barbeques require Management Approval to be returned and are subject to a \$125 restock fee per unit.
- To insure you receive an accurate and expedited credit and replacement part, please fill all necessary information below.

| | | , | | | |
|--------------------|------------------------|-------------------|----------|----------|--------------|
| STEP #1 - DEAI | LER INFORMATION | ON | | | |
| Dealer Name: | | Dealer Account #: | Phone: | | |
| City: | | State: | | Contact: | Email: |
| STEP #2 - PRO | DUCT INFORMAT | TION FO | OR RETUR | N/CREDIT | |
| Order Date: | Dealer PO or AES I | nvoice: | Qty: | Part #: | Description: |
| | | | | | |
| | | | | | |
| | | | | | |
| | | | | | |
| | | | | | |
| | | | | | |
| STEP #3 - REAS | SON FOR RETUR | N | | | |
| What is the reason | n you are asking to re | eturn? | | | |
| | | | | | |
| | | | | | |
| | | | | | |
| | | | | | |
| | | | | | |
| | | | | | |
| | | | | | |
| | | | | | |

Questions? Call 800-682-9722 Email completed form to your Inside Sales Rep

Wood Chimney & Pipe

200

Section 100

Wood Chimney & Pipe

| Page Number | Vendor | Product | Sold Regionally | Publish Date |
|----------------|-------------------------------------|-------------------------------------|--------------------|-----------------|
| 101-105 | M & G Dura-Vent | DuraPlus 2100HT Class A Chimney | | 01/25 |
| 106-116 | M & G Dura-Vent | Duratech Chimney | * | 01/25 |
| 117-119 | M & G Dura-Vent | DVL Close Clearance Connector | | 01/25 |
| 120-122 | M & G Dura-Vent | Dura-Black Single Wall Stove Pipe | | 01/25 |
| 123-124 | M & G Dura-Vent | Dura Chimney II | | 01/25 |
| 125 | "Reliance Liner" by American Hearth | Reducers/Increasers | | 08/21 |
| 126 | "Reliance Liner" by American Hearth | Single Wall Pipe Baffles | | 08/21 |
| 126-127 | U.S. Fireplace Products | Seal Tight & Energy Top Dampers | | 05/23 |
| 127-128 | "Reliance Liner" by American Hearth | Chimney Caps, Stainless Steel | | 08/21 |
| 128-129 | HY-C | Chimney Caps | | 04/24 |
| 129 | HY-C | Smoke Guard - Draft Enhancer | | 04/24 |
| 130-134 | American Chimney Shroud | Decorative Chimney Shrouds and Pots | | 06/18 |

PLEASE NOTE: Not all products are sold throughout all AES territories/regions. If "**Sold Regionally**" please contact AES Inside Sales for availability 800-682-9722

Or by visiting...











For same day shipping, place order by: 1pm (CO), 2pm (CA, WA) and 11am (MN, TX). Give us a call at 1-800-682-9722

Associated Energy Systems - Serving you with distribution centers in: Kent, WA | West Sacramento, CA | Denver, CO | Dallas, TX | Rogers, MN

Wood Chimney & Pipe

200

M & G Dura-Vent

DuraPlus 2100° F Chimney System

DuraPlus 2100°F Chimney System - The innovative triple-wall chimney system from Simpson Dura-Vent, offering superior performance and ease of installation. DuraPlus is the leader in triple-wall chimney for wood, oil, gas and coal-fired appliances. DuraPlus Chimney features a patented firesafe design and:

- Chimney components for every conceivable installation requirement
- Twist-lock pipe and fittings for ease of installation
- · Lightweight for easy handling
- .016" 430 stainless steel inner liner
- Galvanized steel outer wall (or optional stainless steel)
- U.L. listed to 103 HT Standard
- 25-year warranty

The DuraPlus 2100° F Chimney System, offered in 6", 7"*, and 8" sizes, is designed for use with gravity appliances that have been tested and listed for use with a 2100° HT chimney system, including wood stoves, fireplaces, oil, gas and coal fired appliances. Allow a minimum of 2" airspace clearance to combustibles.

A DuraPlus chimney STAYS COOL ON THE OUTSIDE at all times to protect the building during normal stove operation. It STAYS HOT ON THE INSIDE to discourage the deposit of creosote, while providing the correct draft for stove performance. Two layers of insulation (ceramic blanket plus air space) keep the DuraPlus cool outside to protect the building, and hot inside to boost stove efficiency during normal stove operation. If a red hot creosote fire does erupt, the patented DuraPlus FIRESAFE DESIGN serves to protect both the chimney and the building.

DuraPlus liner is designed to not warp or buckle. Special end ring suspension at each joint flexes to allow the inner liner to expand lengthwise when hot. In addition, ceramic insulating blanket is flexible and compressible, so the liner can expand outward when hot.

Chimney Lengths - DuraPlus chimney pipe in 6", 9" and 12" lengths have a 1" insulating blanket. The 24" and 36" lengths have a 1/2" blanket. To calculate the installed length of DuraPlus or Dura-Chimney pipe lengths, subtract 1-1/2" from each length of chimney pipe.

Elbows - Use elbows to offset obstructions such as rafters, ridgepoles or joists. 6", 7" and 8" diameters may have two pairs of elbows, if needed. Larger diameters are restricted to one pair of offsets. Offsets greater than 30° are not allowed. Elbows are not adjustable. DuraPlus elbows have a 1" insulating blanket.

Tee with Cap - The tee can be used to start chimneys indoors (inside a chase) or outdoors. The tee clean-out cap is removable for easy chimney cleaning or inspection. Wall straps, a wall thimble and a tee support must be installed with the tee as directed. DuraPlus tees have 1" insulating blanket. Ventilation for chimney must be drawn from outdoors.

Tee Support Bracket - Use to support the tee, the tee bracket is suspended from a wall. Safety shelf protects against creosote leaks. Supports up to 35' of DuraPlus Chimney or 50' of DCR Chimney.

Wall Thimble - The wall thimble adjusts from 4 3/4" to 7 3/4" and fits between standard wall studs. The telescoping pieces can be separated and an extension installed to accommodate thicker walls. The interior trim ring is painted black. The wall thimble must be installed with an appropriate length of chimney pipe through the wall horizontally.





Length



15° Elbow



30° Elbow



Tee with Cap



Tee Support Bracket

For same day shipping, place order by: 1pm (CO), 2pm (CA, WA) and 11am (MN, TX). Give us a call at 1-800-682-9722 Stock: Y = Stock, N or * = Non-Stock, LTSD = Limited to Stock on Hand

101

M & G Dura-Vent

Dura/Plus 2100° F Chimney System

Square Ceiling Support Box and Trim Collar - Square locking ceiling support boxes are painted black. A 1 1/2" wide trim collar is included with all square support boxes. Supports up to 35' of DuraPlus Chimney or 50' of DCR or DC Chimney.

Round Ceiling Support Box - Round locking support boxes are painted black. 1 1/2" trim is included. Supports up to 35' of DuraPlus Chimney or 50' of DCR Chimney.

Flat Ceiling Support Box - Flat ceiling support boxes are not painted. Can be painted with high temperature paint. They are designed for installation in flat ceilings only. One-inch wide trim is attached. Supports up to 35' of DuraPlus Chimney or 50' of DCR or DC Chimney.

Firestop Radiation Shield - Install where a chimney passes through a floor or ceiling without a support box. Centers pipe and provides proper clearance.

Close Clearance Shield - Used when chimney passes through the roof opening with less than the normal 2" minimum clearance to roof trusses or rafters. Pipe must be centered within close clearance shield.

Attic Insulation Shield - Attic insulation shields consist of two parts: collar and base. This universal attic insulation shield must be used in all installations that pass through an attic to prevent insulation and debris from accumulating near the chimney.

Roof Flashings - Select the proper flashing based on the pitch of the roof. Note: a 6/12 pitch has a vertical rise of 6 inches over a horizontal distance of 12 inches. Steep roof flashings are available to accommodate pitches up to 24/12.

Chimney Caps - Chimney caps are made from stainless steel and include spark arrestor

Storm Collars - The storm collar slips around the pipe just above the flashing. Seal the inner edge to the chimney with a non-hardening 500° high temperature sealant.

Extended Roof Bracket - Use to support the chimney when it extends more than 4 feet above the roof. Install with 3/4" thin-wall galvanized electrical conduit. Conduit not included.

Wall Strap - For use in interior or exterior installations to support and stabilize the chimney while assuring a 2" clearance. Wall straps are required every four feet on exterior of building only.

Snap-Lock Adapter - Snaps into the ceiling support box and extends down to fit inside most stovepipe for a drip-free connection to a DuraPlus Chimney system. Painted black. Not a U.L. listed product.

Elbow Strap - Elbow straps are required between two elbows to support the weight of the

Base Plate - Zero-clearance fireplace adapter. The base plate is to be used on a zero-clearance fireplace when using DuraPlus directly off the unit.

Masonry Anchor Plate - Provides a base for beginning the installation on the top of a masonry fireplace. Factory built chimney's low weight reduces footing requirements and ensures fastest installation time.

Transition Anchor Plate - Provides easy installation of Duraliner and DuraPlus combinations, as well as DuraPlus installation on masonry fireplaces and chimneys.





Wall Thimble



Round Ceiling Support Box



Flat Ceiling **Support Box**



Firestop Radiation Shield



Attic Insulation Shield



Flat Roof Flashing

300

Wood Chimney & Pipe

200

M & G Dura-Vent

6" DuraPlus 2100° F Chimney System (6" I.D. - 10" O.D.)

To calculate the installed length of DuraPlus or Dura-Chimney pipe lengths, subtract 1-1/2" from each length of chimney pipe

| length of chimney L | | | | | |
|---------------------|---|-------|---------|---|---------|
| Item No. | | Dka | Wt. | Retail | Stocked |
| SD6DP12 | Description 12" Chimney Section | Pkg. | 7 lbs. | \$190.75 | Y |
| SD6DP09 | 9" Chimney Section | 1 | 6 lbs. | 167.14 | Y |
| SD6DP36SS | 36" Stainless Chimney Section | 1 | 15 lbs. | 426.46 | Y |
| SD6DP36 | 36" Chimney Section | 1 | 18 lbs. | 398.35 | Y |
| SD6DP24 | 24" Chimney Section | 1 | 12 lbs. | 281.51 | Y |
| SD6DP24SS | 24" Stainless Chimney Section | 1 | 12 lbs. | 329.12 | Y |
| 6" Tees and E | · | 1 | 12 103. | 323.12 | ı |
| SD6DPE15 | 15° Elbow Kit: 2 Elbows & 1 Elbow Strap | 1 | 5 lbs. | \$668.62 | Υ |
| SD6DPE15KSS | 15° Stainless Elbow Kit: 2 Elbows & 1 Elbow Strap | 1 | 5 lbs. | 879.59 | N |
| SD6DPE30 | 30° Elbow Kit: 2 Elbows & 1 Elbow Strap | 1 | 13 lbs. | 889.28 | Y |
| SD6DPE30KSS | 30° Stainless Elbow Kit: 2 Elbows & 1 Elbow Strap | 1 | 6 lbs. | 1,173.57 | N |
| SD6DPTSS | Stainless Tee with Cap | 1 | 10 lbs. | 603.40 | N |
| SD6DPT | Tee with Cap | 1 | 10 lbs. | 540.24 | Y |
| 6" Supports | ree with cap | 1 | 10 103. | 340.24 | ı |
| SD6DPRCS | Round Ceiling Support Cover | 1 | 9 lbs. | \$276.62 | Υ |
| SD6DPFCS | Flat Ceiling Support (Unfinished) | 1 | 6 lbs. | 188.10 | Y |
| SD6DPCS11 | 11" Support Box w/Trim Collar | 1 | 10 lbs. | 214.83 | Y |
| SD6DPCS24 | 24" Support Box w/Trim Collar | 1 | 14 lbs. | 240.70 | Y |
| SD6DPCS36 | 36" Support Box w/Trim Collar | 1 | 19 lbs. | 503.73 | Y |
| SD6DPTSB | Tee Support Bracket | 1 | 9 lbs. | 226.54 | Y |
| SD6DPTSBSS | Stainless Tee Support Bracket | 1 | 9 lbs. | 423.30 | N |
| 6" Firestop | Staniess ree support Bracket | | 5 165. | 423.30 | |
| SD6DPWT | Wall Thimble | 1 | 8 lbs. | \$173.43 | Υ |
| SD6DPWTSS | Stainless Wall Thimble | 1 | 7 lbs. | 215.03 | N |
| SD6DPFRS | Firestop Radiation Shield | 1 | 8 lbs. | 168.19 | Y |
| SD6DPIS | 6"-8" Attic Insulation Shield | 1 | 9 lbs. | 187.49 | Y |
| SD6DPCCS36 | Close Clearance Shield, 3' | 1 set | 13 lbs. | 299.83 | N |
| SD6DPCCS48 | Close Clearance Shield, 4' | 1 set | 19 lbs. | 195.95 | N |
| SD6DPCCS60 | Close Clearance Shield, 5' | 1 set | 21 lbs. | 1,583.47 | N |
| 6" Caps and F | | | | _,,,,,,,,,,,,,,,,,,,,,,,,,,,,,,,,,,,,,, | |
| SD6DPF6 | Adj. Flashing 0/12-6/12 Ventilated | 1 | 4 lbs. | \$148.28 | Υ |
| SD6DPF12 | Adj. Flashing 7/12-12/12 Ventilated | 1 | 8 lbs. | 250.31 | Y |
| SD6DPFF | Flat Roof Flashing (Tall Cone) Ventilated | 1 | 7 lbs. | 160.48 | Y |
| SD6DPF24 | Adj. Flashing 19/12-24/12 Ventilated | 1 | 14 lbs. | 571.38 | Y |
| SD6DPF18 | Adj. Flashing 13/12-18/12 Ventilated | 1 | 14 lbs. | 944.48 | Y |
| SD6DPVC | Chimney Cap with Spark Arrestor | 1 | 5 lbs. | 192.40 | Y |
| SD6DPSC | 6"-8" Storm Collar | 10 | 11 lbs. | 31.81 | Y |
| 6" Accessorie | | | | | |
| SD6DTCAI | Chase Air Intake w/Rodent Guard | 1 | 3 lbs. | \$274.13 | N |
| SD6DPBP | Base Plate | 1 | 4 lbs. | 114.58 | N |
| SD6DPES | Elbow Strap | 2 | 5 lbs. | 83.62 | Υ |
| SD6DPXRB | Extended Roof Bracket | 1 | 3 lbs. | 264.86 | Υ |
| SD6DPWS | Wall Strap | 2 | 4 lbs. | 69.98 | Y |
| SD6DPWSSS | Stainless Wall Strap | 2 | 4 lbs. | 87.19 | N |
| | | | | | |





Lengt



15° Elbow



30° Elbow



Tee with Cap



Tee Support Bracket

Wood Chimney & Pipe

M & G Dura-Vent

7" DuraPlus 2100° F Chimney System (7" I.D. - 11" O.D.)



To calculate the installed length of Dura-Plus or Dura-Chimney pipe lengths, subtract 1-1/2" from each

| | Lengths | | T | | |
|--------------|---|-------|---------|----------|---------|
| Item No. | Description | Pkg. | Wt. | Retail | Stocked |
| SD7DP06 | 6" Chimney Section | 1 | 5 lbs. | \$176.52 | N |
| SD7DP12 | 12" Chimney Section | 1 | 8 lbs. | 242.29 | N |
| SD7DP09 | 9" Chimney Section | 1 | 6 lbs. | 203.35 | N |
| SD7DP36SS | 36" Stainless Chimney Section | 1 | 19 lbs. | 602.29 | N |
| SD7DP36 | 36" Chimney Section | 1 | 19 lbs. | 474.97 | N |
| SD7DP24 | 24" Chimney Section | 1 | 13 lbs. | 358.95 | N |
| SD7DP24SS | 24" Stainless Chimney Section | 1 | 12 lbs. | 438.90 | N |
| 7" Tees and | Elbows | | | | |
| SD7DPE15 | 15° Elbow Kit: 2 Elbows & 1 Elbow Strap | 1 | 6 lbs. | \$811.25 | N |
| SD7DPE15KSS | 15° Stainless Elbow Kit: 2 Elbows & 1 Elbow Strap | 1 | 6 lbs. | 1,120.87 | N |
| SD7DPE30 | 30° Elbow Kit: 2 Elbows & 1 Elbow Strap | 1 | 7 lbs. | 1,031.91 | N |
| SD7DPE30KSS | 30° Stainless Elbow Kit: 2 Elbows & 1 Elbow Strap | 1 | 7 lbs. | 1,414.39 | N |
| SD7DPT | Tee with Cap | 1 | 14 lbs. | 661.75 | N |
| SD7DPTSS | Stainless Tee with Cap | 1 | 13 lbs. | 727.23 | N |
| 7" Supports | | | | | |
| SD7DPRCS | Round Ceiling Support Cover with Trim Collar | 1 | 9 lbs. | \$472.24 | N |
| SD7DPFCS | Flat Ceiling Support (Unfinished) | 1 | 6 lbs. | 409.27 | N |
| SD7DPCS11 | 11" Support Box w/Trim Collar | 1 | 10 lbs. | 440.76 | N |
| SD7DPCS24 | 24" Support Box w/Trim Collar | 1 | 15 lbs. | 535.21 | N |
| SD7DPCS36 | 36" Support Box w/Trim Collar | 1 | 20 lbs. | 623.36 | N |
| SD7DPTSB | Tee Support Bracket | 1 | 11 lbs. | 255.96 | N |
| SD7DPTSBSS | Stainless Tee Support Bracket | 1 | 10 lbs. | 444.47 | N |
| 7" Firestop | otaliness ved support Draunet | _ | 20 1001 | | |
| SD7DPWT | Wall Thimble | 1 | 8 lbs. | \$454.10 | N |
| SD7DPWTSS | Stainless Wall Thimble | 1 | 7 lbs. | 250.15 | N |
| SD7DPFRS | Firestop Radiation Shield | 1 | 8 lbs. | 210.23 | N |
| SD6DPIS | 6"-8" Attic Insulation Shield | 1 | 9 lbs. | 187.49 | Y |
| SD6DPCCS36 | Close Clearance Shield, 3' | 1 set | 13 lbs. | 314.82 | N |
| SD6DPCCS48 | Close Clearance Shield, 4' | 1 set | 19 lbs. | 205.74 | N |
| SD6DPCCS60 | Close Clearance Shield, 5' | 1 set | 21 lbs. | 1,662.65 | N |
| 7" Caps and | <u> </u> | 1300 | 21 103. | 1,002.03 | |
| SD7DPF6 | Adj. Flashing 0/12-6/12 Ventilated | 1 | 4 lbs. | \$166.74 | N |
| | | | | | N |
| SD7DPF12 | Adj. Flashing 7/12-12/12 Ventilated | 1 | 9 lbs. | 755.58 | N |
| SD7DPFF | Flat Roof Flashing (Tall Cone) Ventilated | 1 | 7 lbs. | 302.71 | N |
| SD7DPF24 | Adj. Flashing 19/12-24/12 Ventilated | 1 | 7 lbs. | 629.33 | N |
| SD7DPF18 | Adj. Flashing 13/12-18/12 Ventilated | 1 | 14 lbs. | 424.94 | N |
| SD7DPVC | Chimney Cap | 1 | 6 lbs. | 257.16 | N |
| SD6DPSC | 6"-8" Storm Collar | 10 | 11 lbs. | 31.81 | Υ |
| 7" Accessori | | | | 40. | |
| SD6DTCAI | Chase Air Intake w/Rodent Guard | 1 | 3 lbs. | \$274.13 | N |
| SD7DPBP | Base Plate | 1 | 4 lbs. | 220.37 | N |
| SD7DPES | Elbow Strap | 2 | 5 lbs. | 84.56 | N |
| SD7DPXRB | Extended Roof Bracket | 1 set | 3 lbs. | 272.34 | N |
| SD7DPWS | Wall Strap | 2 | 5 lbs. | 94.45 | N |
| SD7DPWSSS | Stainless Wall Strap | 2 | 4 lbs. | 93.93 | N |





15° Elbow



30° Elbow



Tee with Cap



Tee Support Bracket

Wood Chimney & Pipe

200

M & G Dura-Vent

8" DuraPlus 2100° F Chimney System (8" I.D. - 12" O.D.)

To calculate the installed length of DuraPlus or Dura-Chimney pipe lengths, subtract 1-1/2" from each length of chimney pipe.

| length of chimn | iey pipe. | | | | |
|-----------------|---|-------|---------|----------|---------|
| 8" Chimney Le | engths | | | | |
| Item No. | Description | Pkg. | Wt. | Retail | Stocked |
| SD8DP06 | 6" Chimney Section | 1 | 5 lbs. | \$223.99 | Υ |
| SD8DP12 | 12" Chimney Section | 1 | 9 lbs. | 302.77 | Υ |
| SD8DP36SS | 36" Stainless Chimney Section | 1 | 21 lbs. | 634.76 | N |
| SD8DP36 | 36" Chimney Section | 1 | 22 lbs. | 580.97 | Υ |
| SD8DP09 | 9" Chimney Section | 1 | 7 lbs. | 254.47 | Υ |
| SD8DP24 | 24" Chimney Section | 1 | 15 lbs. | 411.89 | Υ |
| SD8DP24SS | 24" Stainless Chimney Section | 1 | 14 lbs. | 548.63 | N |
| 8" Tees and El | lbows | | | | |
| SD8DPE15 | 15° Elbow Kit: 2 Elbows & 1 Elbow Strap | 1 | 7 lbs. | \$841.62 | Υ |
| SD8DPE15KSS | 15° Stainless Elbow Kit: 2 Elbows & 1 Elbow Strap | 1 | 7 lbs. | 1,230.12 | N |
| SD8DPE30K | 30° Elbow Kit: 2 Elbows & 1 Elbow Strap | 1 | 7 lbs. | 1,080.48 | Υ |
| SD8DPE30KSS | 30° Stainless Elbow Kit: 2 Elbows & 1 Elbow Strap | 1 | 7 lbs. | 1,517.57 | N |
| SD8DPT | Tee with Cap | 1 | 14 lbs. | 774.65 | N |
| SD8DPTSS | Stainless Tee with Cap | 1 | 14 lbs. | 856.89 | N |
| 8" Supports | | | | | |
| SD8DPRCS | Round Ceiling Support Box | 1 | 9 lbs. | \$365.21 | N |
| SD8DPFCS | Flat Ceiling Support Box (Unfinished) | 1 | 7 lbs. | 203.59 | N |
| SD8DPCS11 | 11" Square Ceiling Support Box w/Trim Collar | 1 | 10 lbs. | 290.97 | Υ |
| SD8DPCS24 | 24" Square Ceiling Support Box w/Trim Collar | 1 | 15 lbs. | 316.62 | Υ |
| SD8DPCS36 | 36" Square Ceiling Support Box w/Trim Collar | 1 | 20 lbs. | 492.55 | Υ |
| SD8DPTSB | Tee Support Bracket | 1 | 10 lbs. | 281.48 | N |
| SD8DPTSBSS | Stainless Tee Support Bracket | 1 | 12 lbs. | 444.47 | N |
| 8" Firestop | | | | | |
| SD8DPWT | Wall Thimble | 1 | 8 lbs. | \$223.27 | Υ |
| SD8DPWTSS | Stainless Wall Thimble | 1 | 7 lbs. | 259.02 | N |
| SD8DPFRS | Firestop Radiation Shield | 1 | 7 lbs. | 188.10 | Υ |
| SD6DPIS | 6"-8" Attic Insulation Shield | 1 | 9 lbs. | 187.49 | Υ |
| SD6DPCCS36 | Close Clearance Shield, 3' | 1 set | 13 lbs. | 314.82 | N |
| SD6DPCCS48 | Close Clearance Shield, 4' | 1 set | 19 lbs. | 205.74 | N |
| SD6DPCCS60 | Close Clearance Shield, 5' | 1 set | 21 lbs. | 1,662.65 | N |
| 8" Caps and F | lashings | | | | |
| SD8DPF6 | Adj. Flashing 0/12-6/12 Ventilated | 1 | 5 lbs. | \$204.89 | Υ |
| SD8DPF12 | Adj. Flashing 7/12-12/12 Ventilated | 1 | 10 lbs. | 342.01 | Υ |
| SD8DPFF | Flat Roof Flashing (Tall Cone) Ventilated | 1 | 7 lbs. | 240.88 | N |
| SD8DPF24 | Adj. Flashing 19/12-24/12 Ventilated | 1 | 13 lbs. | 666.89 | N |
| SD8DPF18 | Adj. Flashing 13/12-18/12 Ventilated | 1 | 14 lbs. | 461.73 | N |
| SD8DPVC | Chimney Cap with Spark Arrestor | 1 | 6 lbs. | 289.10 | Υ |
| SD6DPSC | 6"-8" Storm Collar | 10 | 11 lbs. | 31.81 | Υ |
| 8" Accessories | s | | | | |
| SD6DTCAI | Chase Air Intake w/Rodent Guard | 1 | 3 lbs. | \$274.13 | N |
| SD8DPBP | Base Plate | 1 | 10 lbs. | 168.58 | Υ |
| SD8DPES | Elbow Strap | 2 | 9 lbs. | 93.35 | N |
| SD8DPXRB | Extended Roof Bracket | 1 set | 4 lbs. | 279.88 | Υ |
| SD8DPWS | Wall Strap | 2 | 9 lbs. | 87.97 | Υ |
| SD8DPWSSS | Stainless Wall Strap | 2 | 4 lbs. | 151.12 | N |



Chimney Cap



Flat Roof Flashing



Storm Collar



Elbow Strap



Wall Strap



Extended Roof Bracket



Base Plate

M & G Dura-Vent

Duratech Chimney Systems - 5" Diameter



| 5" Chimney Le | engths | | | | |
|---------------|--|------|-----------|----------|---------|
| Item No. | Description | Pkg. | Wt. | Retail | Stocked |
| SD5DT06SS | 6" Chimney Pipe - Stainless | 1 | 2.3 lbs. | \$128.46 | N |
| SD5DT09B | 9" Chimney Pipe - Black | 1 | 2.3 lbs. | 180.36 | N |
| SD5DT12SS | 12" Chimney Pipe - Stainless | 1 | 4.3 lbs. | 220.37 | Υ |
| SD5DT18SS | 18" Chimney Pipe - Stainless | 1 | 6.6 lbs. | 314.82 | Υ |
| SD5DT24SS | 24" Chimney Pipe - Stainless | 1 | 8.8 lbs. | 409.27 | Υ |
| SD5DT24SSCF | 24" Chimney Pipe - Stainless (CF) | 1 | 8.8 lbs. | 289.45 | N |
| SD5DT36SS | 36" Chimney Pipe - Stainless | 1 | 11.6 lbs. | 344.86 | Υ |
| SD5DT36SSCF | 36" Chimney Pipe - Stainless (CF) | 1 | 12.9 lbs. | 369.00 | N |
| SD5DT48SS | 48" Chimney Pipe - Stainless | 1 | 15.7 lbs. | 453.05 | N |
| SD5DT48SSCF | 48" Chimney Pipe - Stainless (CF) | 1 | 19.2 lbs. | 484.77 | N |
| SD5DT60SSCF | 60" Chimney Pipe - Stainless (CF) | 1 | 15.7 lbs. | 563.18 | N |
| 5" Elbows and | Tees | | | | |
| SD5DTE15KSS | 15° Elbow Kit - Stainless 2 Elbows & 1 Elbow Strap | 1 | 8.5 lbs. | \$823.87 | N |
| SD5DTE30KSS | 30° Elbow Kit - Stainless 2 Elbows & 1 Elbow Strap | 1 | 6.7 lbs. | 1,017.02 | Υ |
| SD5DTTSS | Tee w/Cap - Stainless | 1 | 5.8 lbs. | 534.22 | N |
| SD5DTSTSS | Standard Tee w/Cap - Stainless | 1 | N/A | 534.21 | Υ |
| SD5DTTCO | Tee Cap | 1 | 1.7 lbs. | 114.86 | N |
| 5" Supports | | | | | |
| SD5DTCS11 | 11" Square Ceiling Support Box (SD5DTCS112) | 1 | 8.4 lbs. | \$329.86 | N |
| SD5DTCS24 | 24" Square Ceiling Support Box | 1 | 12.6 lbs. | 605.86 | N |
| SD5DTCS36 | 36" Square Ceiling Support Box | 1 | 17 lbs. | 388.82 | N |
| SD5DTRCS | Round Ceiling Support Box | 1 | 4 lbs. | 369.48 | N |
| SD5DTFCS | Flat Ceiling Support Box | 1 | 6 lbs. | 870.06 | N |
| SD5DTARS | Adjustable Roof Support | 1 | 6.2 lbs. | 163.72 | Υ |
| SD5DTRSTC3 | Trim Collar for Roof Support 0/12 - 3/12 | 1 | 2.3 lbs. | 157.42 | N |
| SD5DTTSB | Adjustable Tee Support Bracket - Galvalume | 1 | 14 lbs. | 254.26 | N |
| SD5DTTSBSS | Adjustable Tee Support Bracket - Stainless | 1 | 5.3 lbs. | 484.77 | N |
| SD5DTRES | Adjustable Re-Support | 1 | N/A | 144.06 | N |
| SD5DTAWS | Adjustable Wall Support | 1 | 1.8 lbs. | 104.78 | Υ |
| SD5DTAWSSS | Adjustable Wall Support - Stainless | 1 | 1.8 lbs. | 150.61 | N |
| SD5DTXWS | Extended Wall Support | 1 | N/A | 242.29 | Υ |
| SD5DTXWSSS | Extended Wall Support - Stainless | 1 | 9.5 lbs. | 392.90 | N |

500

400

Wood Chimney & Pipe

M & G Dura-Vent

Duratech Chimney Systems - 5" Diameter



| 5" Firestop | | | | | |
|----------------|--|------|-----------|----------|---------|
| Item No. | Description | Pkg. | Wt. | Retail | Stocked |
| SD5DTWT | Wall Thimble | 1 | 2.3 lbs. | \$251.85 | N |
| SD5DTIWT | Insulated Wall Thimble | 1 | N/A | 298.93 | N |
| SD5DTFRS | Firestop Radiation Shield | 1 | 6.2 lbs. | 169.52 | N |
| SD5DTIS | Attic Insulation Shield | 1 | 4.8 lbs. | 165.68 | N |
| SD5DTRRS | Roof Radiation Shield | 1 | N/A | 187.02 | Υ |
| 5" Caps and Fl | ashings | | | | |
| SD5DTCTF | Chase Top Flashing | 1 | 2.2 lbs. | \$111.57 | N |
| SD5DTF6 | Adjustable Roof Flashing 0/12 - 6/12 | 4 | 24.2 lbs. | 174.09 | Υ |
| SD5DTF12 | Adjustable Roof Flashing 7/12 - 12/12 | 1 | 10.5 lbs. | 199.48 | N |
| SD5DTF18 | Adjustable Roof Flashing 13/12 - 18/12 | 1 | 10 lbs. | 294.16 | N |
| SD5DTF24 | Adjustable Roof Flashing 19/12 - 24/12 | 1 | 10 lbs. | 400.67 | N |
| SD5DTFF | Flat Roof Flashing | 4 | 64.4 lbs. | 204.54 | N |
| 5" Caps and Fl | ashings | | | | |
| SD5DTVC | Chimney Cap | 1 | 3 lbs. | \$182.57 | Υ |
| SD5DTSC | Storm Collar | 10 | 6 lbs. | 32.08 | Υ |
| 5" Accessories | | | | | |
| SD5DTES | Diameter Elbow Strap | 1 | 1.4 lbs. | \$140.31 | N |
| SD5DTAES | Adjustable Elbow Support | 1 | N/A | 98.23 | Υ |
| SD5DTTC | Trim Collar for Round Support Box - Square | 1 | 1.9 lbs. | 101.39 | N |
| SD5DTTCR | Trim Collar for Round Support Box - Round | 1 | 1.9 lbs. | 106.45 | N |
| SD5DTRSTC3 | Trim Collar for Roof Support 0/12 - 3/12 | 1 | 2.3 lbs. | 157.42 | N |
| SD5DTRSTC6 | Trim Collar for Roof Support 4/12 - 6/12 | 1 | 2.3 lbs. | 131.84 | N |
| SD5DTRSTC9 | Trim Collar for Roof Support 7/12 - 9/12 | 1 | 2.3 lbs. | 131.84 | N |
| SD5DTRSTC12 | Trim Collar for Roof Support 10/12 - 12/12 | 1 | 2.3 lbs. | 131.84 | N |
| SD5DTAWSX | DT Extended Adj Wall Strap | 1 | 1.8 lbs. | 196.78 | N |
| SD5DTAWSXSS | DT Extended Adj Wall Strap Stainless | 1 | 1.8 lbs. | 248.32 | N |
| SD5DTFC | Finishing Collar w/adapter | 1 | 1 lbs. | 151.12 | N |
| SD5DTAP | Anchor Plate | 1 | 2 lbs. | 188.91 | N |
| SD5DTXRS | Extended Roof Bracket | 1 | N/A | 235.74 | Υ |
| SD5DTLB | Locking Band | 24 | 2.4 lbs. | 20.22 | Υ |
| SD5DTWSSS | Adjustable Wall Strap - SS | 1 | 1.2 lbs. | 163.70 | N |
| SD5DTSA | Spark Arrestor | 1 | 3.3 lbs. | 38.96 | Υ |
| SD5DTFS | Firestop | 1 | 2 lbs. | 106.56 | N |

For same day shipping, place order by: 1pm (CO), 2pm (CA, WA) and 11am (MN, TX). Give us a call at 1-800-682-9722

01/25

M & G Dura-Vent

Duratech Chimney Systems - 6" Diameter



| naths | | | | |
|--|---|--|--|---|
| = | Die | 14/4 | Datail | Charles |
| • | | | | Stocked |
| , , | | | | Υ |
| , . | | | | N |
| · · | | | | Υ |
| , , | | | | N |
| , . | | | | Y |
| , . | 1 | | 140.31 | Υ |
| 12" Chimney Pipe - Black | 1 | 5.6 lbs. | 226.52 | N |
| 12" Chimney Pipe - Stainless | 1 | 5.0 lbs. | 167.35 | Υ |
| 12" Chimney Pipe - Galvalume | 1 | 5.6 lbs. | 165.68 | Υ |
| 18" Chimney Pipe - Stainless | 1 | 8.2 lbs. | 228.23 | Υ |
| 18" Chimney Pipe - Galvalume | 1 | 8.6 lbs. | 209.61 | Υ |
| 24" Chimney Pipe - Stainless | 1 | 9.9 lbs. | 304.29 | Υ |
| 24" Chimney Pipe - Stainless (CF) | 1 | 11 lbs. | 325.57 | N |
| 24" Chimney Pipe - Galvalume | 1 | 10.5 lbs. | 265.44 | Υ |
| 24" Chimney Pipe - Galvalume (CF) | | 10.5 lbs. | 283.96 | N |
| 36" Chimney Pipe - Stainless | 1 | 14 lbs. | 405.71 | Υ |
| | 1 | 15 lbs. | | Υ |
| , , | | | | Y |
| | | | | N |
| , , | | | | Y |
| , 1 | | | | N |
| | | | | Y |
| , . | | | | N |
| , , , , , , | | | | |
| , , , | | | | N |
| | | | | N |
| | 1 | 10 lbs. | 502.65 | Υ |
| Tees | | | | |
| 15° Elbow Kit - Stainless 2 Elbows & 1 Elbow Strap | 1 | 9 lbs. | \$802.78 | Υ |
| 30° Elbow Kit - Stainless 2 Elbows & 1 Elbow Strap | 1 | 9 lbs. | 1,070.30 | Υ |
| 30° Elbow Kit - Galvalume 2 Elbows & 1 Elbow Strap | 1 | 9 lbs. | 777.82 | Υ |
| Standard Tee w/Cap - Galvalume | 1 | 1.3 lbs. | 434.50 | Υ |
| Standard Tee w/Cap - Stainless | 1 | 1.1 lbs. | 573.12 | Υ |
| Tee Cap | 1 | N/A | 123.62 | N |
| | | | | |
| 11" Square Ceiling Support Box NEW | 1 | 8.5 lbs. | \$336.35 | Υ |
| | | | | Υ |
| | | | | Υ |
| | | 12.0 103. | 331.43 | ' |
| | 1 | N/A | 418.54 | N |
| | | | | |
| · - · · · | 1 | N/A | 380.60 | LTSD |
| | | | | |
| - · · · | 1 | N/A | 399.07 | Y |
| | | | | LTCD |
| 36" Square Ceiling Support Box | 1 | 18.2 lbs. | 392.86 | LTSD |
| | 12" Chimney Pipe - Stainless 12" Chimney Pipe - Galvalume 18" Chimney Pipe - Galvalume 24" Chimney Pipe - Stainless 24" Chimney Pipe - Stainless 24" Chimney Pipe - Stainless 24" Chimney Pipe - Galvalume 36" Chimney Pipe - Stainless 36" Chimney Pipe - Galvalume 48" Chimney Pipe - Stainless 48" Chimney Pipe - Galvalume (CF) 60" Chimney Pipe - Galvalume (CF) 60" Chimney Pipe - Galvalume (CF) 80" Chimney Pipe - Galvalume (CF) 81" Tees 815° Elbow Kit - Stainless 2 Elbows & 1 Elbow Strap 810° Elbow Kit - Galvalume 2 Elbows & 1 Elbow Strap 810° Elbow Kit - Galvalume 2 Elbows & 1 Elbow Strap 810° Elbow Kit - Galvalume 2 Elbows & 1 Elbow Strap 810° Elbow Kit - Galvalume 2 Elbows & 1 Elbow Strap 810° Elbow Kit - Galvalume 2 Elbows & 1 Elbow Strap 810° Elbow Kit - Galvalume 2 Elbows & 1 Elbow Strap 810° Elbow Kit - Galvalume 2 Elbows & 1 Elbow Strap 810° Elbow Kit - Galvalume 2 Elbows & 1 Elbow Strap 810° Elbow Kit - Galvalume 2 Elbows & 1 Elbow Strap 810° Elbow Kit - Galvalume | Description Pkg. 6" Chimney Pipe - Stainless 1 6" Chimney Pipe - Black 1 6" Chimney Pipe - Galvalume 1 9" Chimney Pipe - Stainless 1 9" Chimney Pipe - Stainless 1 9" Chimney Pipe - Stainless 1 9" Chimney Pipe - Galvalume 1 12" Chimney Pipe - Black 1 12" Chimney Pipe - Black 1 12" Chimney Pipe - Black 1 12" Chimney Pipe - Galvalume 1 12" Chimney Pipe - Galvalume 1 12" Chimney Pipe - Galvalume 1 12" Chimney Pipe - Stainless 1 12" Chimney Pipe - Stainless 1 12" Chimney Pipe - Galvalume 1 18" Chimney Pipe - Stainless 1 18" Chimney Pipe - Stainless 1 12" Chimney Pipe - Galvalume 1 24" Chimney Pipe - Stainless (CF) 1 24" Chimney Pipe - Stainless (CF) 1 36" Chimney Pipe - Galvalume (CF) 1 38" Chimney Pipe - Galvalume (CF) 1 48" Chimney Pipe - Galv | Description Pkg. Wt. 6" Chimney Pipe - Stainless 1 2.7 lbs. 6" Chimney Pipe - Black 1 2.8 lbs. 9" Chimney Pipe - Galvalume 1 4 lbs. 9" Chimney Pipe - Stainless 1 4 lbs. 9" Chimney Pipe - Galvalume 1 4 lbs. 12" Chimney Pipe - Galvalume 1 5.6 lbs. 12" Chimney Pipe - Stainless 1 5.6 lbs. 18" Chimney Pipe - Galvalume 1 5.6 lbs. 18" Chimney Pipe - Galvalume 1 5.6 lbs. 18" Chimney Pipe - Galvalume 1 8.6 lbs. 24" Chimney Pipe - Galvalume 1 8.6 lbs. 24" Chimney Pipe - Stainless 1 9.9 lbs. 24" Chimney Pipe - Stainless (CF) 1 11 lbs. 24" Chimney Pipe - Galvalume (CF) 10.5 lbs. 36" Chimney Pipe - Stainless (CF) 1 15 lbs. 36" Chimney Pipe - Stainless (CF) 1 15 lbs. 36" Chimney Pipe - Galvalume (CF) 1 16 lbs. 48" Chimney Pipe - Galvalume (CF) 1 20 l | Description Pkg. Wt. Retail 6" Chimney Pipe - Stainless 1 2.7 lbs. 5147.05 6" Chimney Pipe - Galvalume 1 2.8 lbs. 191.01 6" Chimney Pipe - Galvalume 1 2.8 lbs. 113.25 9" Chimney Pipe - Stainless 1 4 lbs. 212.99 9" Chimney Pipe - Stainless 1 4 lbs. 157.20 9" Chimney Pipe - Stainless 1 4 lbs. 120.31 12" Chimney Pipe - Stainless 1 5.6 lbs. 226.52 12" Chimney Pipe - Stainless 1 5.6 lbs. 165.68 12" Chimney Pipe - Galvalume 1 5.6 lbs. 165.68 18" Chimney Pipe - Galvalume 1 8.6 lbs. 209.61 18" Chimney Pipe - Stainless 1 9.9 lbs. 304.29 24" Chimney Pipe - Stainless (CF) 1 11 lbs. 325.57 24" Chimney Pipe - Stainless (CF) 1 11 lbs. 225.57 24" Chimney Pipe - Galvalume 1 1.0.5 lbs. 265.44 24" Chimney Pipe - Galvalume (CF |

400

500

100

Wood Chimney & Pipe

M & G Dura-Vent

Duratech Chimney Systems - 6" Diameter



| 6" Supports | | | | | |
|----------------|--|------|-----------|----------|---------|
| Item No. | Description | Pkg. | Wt. | Retail | Stocked |
| SD6DTCS36IS | 36" Square Ceiling Support Box with Attic Insulation Shield | 1 | N/A | \$435.84 | LTSD |
| SD6DTCS36IS2 | 36" Square Ceiling Support Box with Attic Insulation Shield NEW | 1 | N/A | 457.47 | N |
| SD6DTRCS | Round Ceiling Support Box | 1 | 4 lbs. | 167.91 | LTSD |
| SD6DTRCS2 | Round Ceiling Support Box NEW | 1 | 4 lbs. | 194.67 | Υ |
| SD6DTFCS2 | Flat Ceiling Support Box NEW | 1 | 9.3 lbs. | 228.20 | Υ |
| SD6DTARS | Adjustable Roof Support | 1 | 5.4 lbs. | 163.70 | Υ |
| SD6DTRSTC3 | Trim Collar for Roof Support 0/12 - 3/12 | 1 | 2.2 lbs. | 133.49 | N |
| SD6DTTSB | Adjustable Tee Support Bracket - Galvalume | 1 | 10 lbs. | 216.37 | Υ |
| SD6DTTSBSS | Adjustable Tee Support Bracket - Stainless | 1 | 10 lbs. | 525.77 | Υ |
| SD6DTRES | Adjustable Re-Support | 1 | N/A | 144.06 | Υ |
| SD6DTAWS | Adjustable Wall Support | 1 | 2.2 lbs. | 104.78 | Υ |
| SD6DTAWSSS | Adjustable Wall Support - Stainless | 1 | N/A | 150.61 | Υ |
| SD6DTXWS | Extended Wall Support | 1 | N/A | 242.29 | Υ |
| SD6DTXWSSS | Extended Wall Support - Stainless | 1 | 9.6 lbs. | 392.90 | Υ |
| 6" Firestop | | | | | |
| SD6DTWT | Wall Thimble | 1 | 5.6 lbs. | \$170.71 | Υ |
| SD6DTIWT | Insulated Wall Thimble | 1 | N/A | 206.54 | N |
| SD6DTFRS | Firestop Radiation Shield | 1 | 6.9 lbs. | 133.49 | Υ |
| SD6DTIS | Attic Insulation Shield | 1 | 6.6 lbs. | 174.09 | Υ |
| SD6DTRRS | Roof Radiation Shield | 1 | 3 lbs. | 187.02 | Υ |
| 6" Caps and Fl | | | | | |
| SD6DTCTF | Chase Top Flashing | 1 | 2.2 lbs. | \$114.93 | N |
| SD6DTF6 | Adjustable Roof Flashing 0/12 - 6/12 | 4 | 10.4 lbs. | 177.45 | Υ |
| SD6DTF12 | Adjustable Roof Flashing 7/12 - 12/12 | 1 | 2.6 lbs. | 229.91 | Υ |
| SD6DTF18 | Adjustable Roof Flashing 13/12 - 18/12 | 1 | 10.8 lbs. | 341.50 | N |
| SD6DTF24 | Adjustable Roof Flashing 19/12 - 24/12 | 1 | 10 lbs. | 464.90 | N |
| SD6DTFF | Flat Roof Flashing | 4 | 10.5 lbs. | 238.38 | Y |
| SD6DTF6DSA | DSA Roof Flashing | 4 | 2.6 lbs. | 246.97 | Y |
| SD6DTF12DSA | DSA Roof Flashing | 1 | 2.6 lbs. | 394.07 | N |
| SD6DTF6L | Large Base Adjustable Roof Flashing 0/12 - 6/12 | 1 | 2.6 lbs. | 236.65 | Y |
| SD6DTF12L | Large Base Adjustable Roof Flashing 7/12 - 12/12 | 1 | 2.5 lbs. | 314.44 | N |
| 6" Caps and Fl | | _ | 2.3 103. | 311.11 | |
| SD6DTVC | Chimney Cap | 1 | 3.3 lbs. | \$194.39 | Υ |
| SD5DTSC | Storm Collar | 10 | 6 lbs. | 32.08 | Y |
| 6" Accessories | | | | | |
| SD6DTES | Diameter Elbow Strap | 1 | 1.6 lbs. | \$148.73 | Υ |
| SD6DTAES | Adjustable Elbow Support | 1 | 1.6 lbs. | 98.23 | Υ |
| SD5DTTC | Trim Collar for Round Support Box - Square | 1 | 1.9 lbs. | 101.39 | N |
| SD5DTTCR | Trim Collar for Round Support Box - Round | 1 | 1.9 lbs. | 106.45 | N |
| SD6DTRSTC3 | Trim Collar for Roof Support 0/12 - 3/12 | 1 | 2.2 lbs. | 133.49 | N |
| SD6DTRSTC6 | Trim Collar for Roof Support 4/12 - 6/12 | 1 | 2.2 lbs. | 133.49 | Y |
| SD6DTRSTC9 | Trim Collar for Roof Support 7/12 - 9/12 | 1 | 2.2 lbs. | 133.49 | Υ |

M & G Dura-Vent

Duratech Chimney Systems - 6" Diameter



| 6" Accessories | | | | | |
|----------------|--|------|----------|----------|---------|
| Item No. | Description | Pkg. | Wt. | Retail | Stocked |
| SD6DTRSTC12 | Trim Collar for Roof Support 10/12 - 12/12 | 1 | 2.2 lbs. | \$133.49 | N |
| SD6DTAWSX | DT Extended Adj Wall Strap | 1 | 2.2 lbs. | 196.78 | Ν |
| SD6DTAWSXSS | DT Extended Adj Wall Strap Stainless | 1 | 2.2 lbs. | 242.78 | N |
| SD6DTFC | Finishing Collar w/adapter | 1 | 1.3 lbs. | 103.52 | Υ |
| SD6DTAP | Anchor Plate | 1 | 2.2 lbs. | 138.61 | Υ |
| SD6DTXRS | Extended Roof Bracket | 1 | N/A | 235.74 | Υ |
| SD6DTLB | Locking Band | 24 | 3 lbs. | 21.95 | Υ |
| SD6DTWS | Adjustable Wall Strap - GA | 1 | 3 lbs. | 89.59 | Υ |
| SD6DTWSSS | Adjustable Wall Strap - SS | 1 | 1.2 lbs. | 157.20 | Υ |
| SD5DTSA | Spark Arrestor | 1 | 3.3 lbs. | 38.96 | Υ |
| SD6DTFS | Firestop | 1 | 2.3 lbs. | 119.88 | Ν |
| SD6DTWTSS | Wall Thimble Exterior Trim - Stainless | 1 | 1.4 lbs. | 99.16 | N |
| SD6DTAP14x17 | Transition Anchor Plate 14" x 17" | 1 | 8.7 lbs. | 720.57 | Ν |
| SD6DTAP17x17 | Transition Anchor Plate 17" x 17" | 1 | 9.8 lbs. | 727.12 | Υ |
| SD6DTAP13x21 | Transition Anchor Plate 13" x 21" | 1 | 9.8 lbs. | 723.82 | N |
| SD6DTAP17x21 | Transition Anchor Plate 17" x 21" | 1 | 9.8 lbs. | 738.63 | N |
| SD6DTSP | Snow Splitter 6"-10" | 1 | 1.3 lbs. | 259.86 | Υ |
| SD6DTSBRU | Support Box Rails | 1 | N/A | 69.05 | N |
| SD6DTCAI | Chase Air Intake w/ Rodent Guard | 1 | 2.6 lbs. | 274.13 | N |

Wood Chimney & Pipe

200

M & G Dura-Vent

Duratech Chimney Systems - 7" Diameter



| SD7DT06SS | 7" Chimney Le | engths | | | | |
|---|---------------|--|------|-----------|----------|---------|
| SD7DT06B 6" Chimney Pipe - Black 1 3.4 lbs. 213.66 N SD7DT06 6" Chimney Pipe - Galvalume 1 3.4 lbs. 220.37 N SD7DT09B 9" Chimney Pipe - Black 1 2.3 lbs. 223.17 Y SD7DT09 9" Chimney Pipe - Galvalume 1 2.3 lbs. 223.17 N SD7DT12B 12" Chimney Pipe - Galvalume 1 2.3 lbs. 203.71 N SD7DT12B 12" Chimney Pipe - Black 1 6 lbs. 229.48 N SD7DT12SD 12" Chimney Pipe - Stainless 1 5.8 lbs. 245.12 Y SD7DT12SD 12" Chimney Pipe - Stainless 1 8 lbs. 247.275 Y SD7DT12MSD 18" Chimney Pipe - Galvalume 1 8.8 lbs. 332.99 N SD7DT24SDS 24" Chimney Pipe - Stainless 1 10 lbs. 334.71 Y SD7DT24SDSCC 24" Chimney Pipe - Stainless (CF) 1 11.7 lbs. 337.70 N SD7DT24SDSCC 24" Chimney Pipe - Galvalume (| Item No. | Description | Pkg. | Wt. | Retail | Stocked |
| SD7DT06 6" Chimney Pipe - Galvalume 1 3.4 lbs. 220.37 N SD7DT09BB 9" Chimney Pipe - Black 1 2.3 lbs. 218.08 N SD7DT09S 9" Chimney Pipe - Stainless 1 2.3 lbs. 223.17 Y SD7DT09 9" Chimney Pipe - Galvalume 1 2.3 lbs. 302.71 N SD7DT12B 12" Chimney Pipe - Black 1 6 lbs. 229.48 N SD7DT12SS 12" Chimney Pipe - Stainless 1 5.8 lbs. 245.12 Y SD7DT12BS 12" Chimney Pipe - Galvalume 1 6 lbs. 192.69 N SD7DT18S 18" Chimney Pipe - Galvalume 1 8 lbs. 277.25 Y SD7DT12BS 24" Chimney Pipe - Stainless 1 10 lbs. 334.71 Y SD7DT24SSC 24" Chimney Pipe - Stainless (CF) 1 12 lbs. 358.15 N SD7DT24CF 24" Chimney Pipe - Galvalume (CF) 1 11.7 lbs. 307.20 N SD7DT36CSSC 36" Chimney Pipe - Stainless | SD7DT06SS | 6" Chimney Pipe - Stainless | 1 | 3.2 lbs. | \$314.82 | Υ |
| SD7DT09B 9" Chimney Pipe - Black 1 2.3 lbs. 218.08 N SD7DT09SS 9" Chimney Pipe - Stainless 1 2.3 lbs. 223.17 Y SD7DT09 9" Chimney Pipe - Galvalume 1 2.3 lbs. 302.71 N SD7DT12B 12" Chimney Pipe - Black 1 6 lbs. 229.48 N SD7DT12SS 12" Chimney Pipe - Stainless 1 5.8 lbs. 245.12 Y SD7DT18S 18" Chimney Pipe - Stainless 1 8 lbs. 247.25 Y SD7DT24SS 18" Chimney Pipe - Stainless 1 1 lbs. 332.99 N SD7DT24SS 24" Chimney Pipe - Stainless 1 1 lbs. 332.99 N SD7DT24SS 24" Chimney Pipe - Stainless 1 1 lbs. 334.71 Y SD7DT24SS 24" Chimney Pipe - Galvalume 1 11.7 lbs. 307.70 N SD7DT36SS 36" Chimney Pipe - Galvalume (CF) 1 11.7 lbs. 522.39 Y SD7DT36SS 36" Chimney Pipe - Stainless (CF) </td <td>SD7DT06B</td> <td>6" Chimney Pipe - Black</td> <td>1</td> <td>3.4 lbs.</td> <td>213.66</td> <td>N</td> | SD7DT06B | 6" Chimney Pipe - Black | 1 | 3.4 lbs. | 213.66 | N |
| SD7DT09SS 9" Chimney Pipe - Stainless 1 2.3 lbs. 223.17 Y SD7DT09 9" Chimney Pipe - Galvalume 1 2.3 lbs. 302.71 N SD7DT12B 12" Chimney Pipe - Black 1 6 lbs. 229.48 N SD7DT12S 12" Chimney Pipe - Stainless 1 5.8 lbs. 245.12 Y SD7DT12 12" Chimney Pipe - Galvalume 1 6 lbs. 192.69 N SD7DT18S 18" Chimney Pipe - Stainless 1 8 lbs. 277.25 Y SD7DT18 18" Chimney Pipe - Stainless 1 10 lbs. 334.71 Y SD7DT24SSC 24" Chimney Pipe - Stainless (CF) 1 12 lbs. 358.15 N SD7DT24SSCF 24" Chimney Pipe - Galvalume 1 11.7 lbs. 307.70 N SD7DT24CF 24" Chimney Pipe - Galvalume (CF) 1 11.7 lbs. 307.70 N SD7DT36SS 36" Chimney Pipe - Stainless (CF) 1 18.2 lbs. 58.97 N SD7DT36CS 36" Chimney Pipe - | SD7DT06 | 6" Chimney Pipe - Galvalume | 1 | 3.4 lbs. | 220.37 | Ν |
| SD7DT09 | SD7DT09B | 9" Chimney Pipe - Black | 1 | 2.3 lbs. | 218.08 | N |
| SD7DT12B 12" Chimney Pipe - Black 1 6 lbs. 229.48 N SD7DT12SS 12" Chimney Pipe - Stainless 1 5.8 lbs. 245.12 Y SD7DT12 12" Chimney Pipe - Galvalume 1 6 lbs. 192.69 N SD7DT18SS 18" Chimney Pipe - Stainless 1 8 lbs. 277.25 Y SD7DT18 18" Chimney Pipe - Galvalume 1 8.8 lbs. 332.99 N SD7DT24SS 24" Chimney Pipe - Stainless 1 10 lbs. 334.71 Y SD7DT24SSCF 24" Chimney Pipe - Stainless (CF) 1 12 lbs. 358.15 N SD7DT24 24" Chimney Pipe - Galvalume (CF) 1 11.7 lbs. 307.70 N SD7DT36SS 36" Chimney Pipe - Stainless 1 15.7 lbs. 522.39 N SD7DT36SSCF 36" Chimney Pipe - Stainless (CF) 1 18.2 lbs. 558.97 N SD7DT36S 36" Chimney Pipe - Galvalume (CF) 1 20.2 lbs. 461.28 N SD7DT4SSS 48" Chim | SD7DT09SS | 9" Chimney Pipe - Stainless | 1 | 2.3 lbs. | 223.17 | Υ |
| SD7DT12SS 12" Chimney Pipe - Stainless 1 5.8 lbs. 245.12 Y SD7DT12 12" Chimney Pipe - Galvalume 1 6 lbs. 192.69 N SD7DT18SS 18" Chimney Pipe - Stainless 1 8 lbs. 277.25 Y SD7DT14S 18" Chimney Pipe - Stainless 1 10 lbs. 332.99 N SD7DT24SSCF 24" Chimney Pipe - Stainless (CF) 1 10 lbs. 334.71 Y SD7DT24SSCF 24" Chimney Pipe - Galvalume 1 11.7 lbs. 332.70 N SD7DT24CF 24" Chimney Pipe - Galvalume 1 11.7 lbs. 307.70 N SD7DT36SS 36" Chimney Pipe - Galvalume (CF) 1 11.7 lbs. 329.22 N SD7DT36SSCF 36" Chimney Pipe - Stainless (CF) 1 18.2 lbs. 558.97 N SD7DT36CF 36" Chimney Pipe - Galvalume 1 16.7 lbs. 431.07 N SD7DT48SSCF 48" Chimney Pipe - Stainless 1 20.5 lbs. 593.39 Y SD7DT48SSCF | SD7DT09 | 9" Chimney Pipe - Galvalume | 1 | 2.3 lbs. | 302.71 | N |
| SD7DT12 12" Chimney Pipe - Galvalume 1 6 lbs. 192.69 N | SD7DT12B | 12" Chimney Pipe - Black | 1 | 6 lbs. | 229.48 | N |
| SD7DT18SS 18" Chimney Pipe - Stainless 1 8 lbs. 277.25 Y SD7DT18 18" Chimney Pipe - Galvalume 1 8.8 lbs. 332.99 N SD7DT24SS 24" Chimney Pipe - Stainless 1 10 lbs. 334.71 Y SD7DT24SSCF 24" Chimney Pipe - Stainless (CF) 1 12 lbs. 358.15 N SD7DT24CF 24" Chimney Pipe - Galvalume 1 11.7 lbs. 307.70 N SD7DT36SS 36" Chimney Pipe - Galvalume (CF) 1 11.7 lbs. 329.22 N SD7DT36SSCF 36" Chimney Pipe - Stainless 1 15.7 lbs. 522.39 Y SD7DT36CS 36" Chimney Pipe - Galvalume 1 16.7 lbs. 431.07 N SD7DT36CF 36" Chimney Pipe - Galvalume (CF) 1 20.2 lbs. 461.28 N SD7DT48SS 48" Chimney Pipe - Stainless 1 20.5 lbs. 593.39 Y SD7DT48SSCF 48" Chimney Pipe - Galvalume 1 21.5 lbs. 634.92 N SD7DT48CF | SD7DT12SS | 12" Chimney Pipe - Stainless | 1 | 5.8 lbs. | 245.12 | Υ |
| SD7DT18 18" Chimney Pipe - Galvalume 1 8.8 lbs. 332.99 N SD7DT24SS 24" Chimney Pipe - Stainless 1 10 lbs. 334.71 Y SD7DT24SSCF 24" Chimney Pipe - Stainless (CF) 1 12 lbs. 358.15 N SD7DT24 24" Chimney Pipe - Galvalume 1 11.7 lbs. 307.70 N SD7DT24CF 24" Chimney Pipe - Galvalume 1 11.7 lbs. 307.70 N SD7DT36SS 36" Chimney Pipe - Stainless 1 15.7 lbs. 522.39 Y SD7DT36SS 36" Chimney Pipe - Stainless (CF) 1 18.2 lbs. 558.97 N SD7DT36CF 36" Chimney Pipe - Galvalume 1 16.7 lbs. 431.07 N SD7DT36CF 36" Chimney Pipe - Galvalume (CF) 1 20.2 lbs. 461.28 N SD7DT48SS 48" Chimney Pipe - Stainless 1 20.5 lbs. 593.39 Y SD7DT48SSCF 48" Chimney Pipe - Stainless (CF) 1 23.4 lbs. 634.92 N SD7DT48CF | SD7DT12 | 12" Chimney Pipe - Galvalume | 1 | 6 lbs. | 192.69 | N |
| SD7DT24SS 24" Chimney Pipe - Stainless 1 10 lbs. 334.71 Y SD7DT24SSCF 24" Chimney Pipe - Stainless (CF) 1 12 lbs. 358.15 N SD7DT24 24" Chimney Pipe - Galvalume 1 11.7 lbs. 307.70 N SD7DT24CF 24" Chimney Pipe - Galvalume (CF) 1 11.7 lbs. 329.22 N SD7DT36SS 36" Chimney Pipe - Stainless 1 15.7 lbs. 522.39 Y SD7DT36 Sor Galvalume Pipe - Galvalume 1 16.7 lbs. 558.97 N SD7DT36 Sor Galvalume Pipe - Galvalume (CF) 1 18.2 lbs. 558.97 N SD7DT36 Sor Chimney Pipe - Galvalume (CF) 1 20.2 lbs. 461.28 N SD7DT36 Sor Galvalume Pipe - Galvalume (CF) 1 20.2 lbs. 461.28 N SD7DT48SCF Alvalume Pipe - Stainless (CF) 1 20.5 lbs. 593.39 Y SD7DT48SCF Alvalume Pipe - Galvalume (CF) 1 20.6 lbs. 530.04 N SD7DT48CF Alvalume Pipe - Galvalume (CF) 1 26 lbs. 530.04< | SD7DT18SS | 18" Chimney Pipe - Stainless | 1 | 8 lbs. | 277.25 | Υ |
| SD7DT24SSCF 24" Chimney Pipe - Stainless (CF) 1 12 lbs. 358.15 N SD7DT24 24" Chimney Pipe - Galvalume 1 11.7 lbs. 307.70 N SD7DT24CF 24" Chimney Pipe - Galvalume (CF) 1 11.7 lbs. 329.22 N SD7DT36SS 36" Chimney Pipe - Stainless 1 15.7 lbs. 522.39 Y SD7DT36 36" Chimney Pipe - Galvalume 1 16.7 lbs. 431.07 N SD7DT36CF 36" Chimney Pipe - Galvalume 1 16.7 lbs. 431.07 N SD7DT48SS 48" Chimney Pipe - Galvalume (CF) 1 20.2 lbs. 461.28 N SD7DT48SSCF 48" Chimney Pipe - Stainless (CF) 1 23.4 lbs. 634.92 N SD7DT48SCF 48" Chimney Pipe - Galvalume 1 21.5 lbs. 495.32 Y SD7DT48CF 48" Chimney Pipe - Galvalume (CF) 1 20.6 lbs. 530.04 N SD7DT60SSCF 60" Chimney Pipe - Stainless (CF) 1 26 lbs. 700.35 N SD7 | SD7DT18 | 18" Chimney Pipe - Galvalume | 1 | 8.8 lbs. | 332.99 | Ν |
| SD7DT24 24" Chimney Pipe - Galvalume 1 11.7 lbs. 307.70 N SD7DT24CF 24" Chimney Pipe - Galvalume (CF) 1 11.7 lbs. 329.22 N SD7DT36SS 36" Chimney Pipe - Stainless 1 15.7 lbs. 522.39 Y SD7DT36SSCF 36" Chimney Pipe - Stainless (CF) 1 18.2 lbs. 558.97 N SD7DT36CF 36" Chimney Pipe - Galvalume 1 16.7 lbs. 431.07 N SD7DT36CF 36" Chimney Pipe - Galvalume (CF) 1 20.2 lbs. 461.28 N SD7DT48SS 48" Chimney Pipe - Stainless 1 20.5 lbs. 593.39 Y SD7DT48SSCF 48" Chimney Pipe - Stainless (CF) 1 23.4 lbs. 634.92 N SD7DT48CF 48" Chimney Pipe - Galvalume (CF) 1 20.6 lbs. 530.04 N SD7DT60SSCF 60" Chimney Pipe - Stainless (CF) 1 26 lbs. 500.44 N SD7DT60CF 60" Chimney Pipe - Galvalume (CF) 1 26 lbs. 563.18 N < | SD7DT24SS | 24" Chimney Pipe - Stainless | 1 | 10 lbs. | 334.71 | Υ |
| SD7DT24CF 24" Chimney Pipe - Galvalume (CF) 1 11.7 lbs. 329.22 N SD7DT36SS 36" Chimney Pipe - Stainless 1 15.7 lbs. 522.39 Y SD7DT36SSCF 36" Chimney Pipe - Stainless (CF) 1 18.2 lbs. 558.97 N SD7DT36 36" Chimney Pipe - Galvalume 1 16.7 lbs. 431.07 N SD7DT36CF 36" Chimney Pipe - Galvalume 1 20.2 lbs. 4431.07 N SD7DT48SS 48" Chimney Pipe - Galvalume (CF) 1 20.5 lbs. 593.39 Y SD7DT48SSCF 48" Chimney Pipe - Stainless (CF) 1 23.4 lbs. 634.92 N SD7DT48 48" Chimney Pipe - Galvalume 1 21.5 lbs. 495.32 Y SD7DT48CF 48" Chimney Pipe - Galvalume (CF) 1 20.6 lbs. 530.04 N SD7DT60SSCF 60" Chimney Pipe - Stainless (CF) 1 26 lbs. 700.35 N SD7DT60SF 60" Chimney Pipe - Galvalume (CF) 1 26 lbs. 563.18 N <t< td=""><td>SD7DT24SSCF</td><td>24" Chimney Pipe - Stainless (CF)</td><td>1</td><td>12 lbs.</td><td>358.15</td><td>N</td></t<> | SD7DT24SSCF | 24" Chimney Pipe - Stainless (CF) | 1 | 12 lbs. | 358.15 | N |
| SD7DT36SS 36" Chimney Pipe - Stainless 1 15.7 lbs. 522.39 Y SD7DT36SSCF 36" Chimney Pipe - Stainless (CF) 1 18.2 lbs. 558.97 N SD7DT36 36" Chimney Pipe - Galvalume 1 16.7 lbs. 431.07 N SD7DT36CF 36" Chimney Pipe - Galvalume (CF) 1 20.2 lbs. 441.28 N SD7DT48SS 48" Chimney Pipe - Stainless (CF) 1 20.5 lbs. 593.39 Y SD7DT48SSCF 48" Chimney Pipe - Stainless (CF) 1 23.4 lbs. 634.92 N SD7DT48 48" Chimney Pipe - Galvalume 1 21.5 lbs. 495.32 Y SD7DT48CF 48" Chimney Pipe - Galvalume (CF) 1 20.6 lbs. 530.04 N SD7DT60SSCF 60" Chimney Pipe - Stainless (CF) 1 26 lbs. 700.35 N SD7DT60CF 60" Chimney Pipe - Galvalume (CF) 1 26 lbs. 563.18 N 7" Elbows and Tees SD7DTE15KS 15° Elbow Kit - Stainless 2 Elbows & 1 Elbow Strap 1 <t< td=""><td>SD7DT24</td><td>24" Chimney Pipe - Galvalume</td><td>1</td><td>11.7 lbs.</td><td>307.70</td><td>N</td></t<> | SD7DT24 | 24" Chimney Pipe - Galvalume | 1 | 11.7 lbs. | 307.70 | N |
| SD7DT36SSCF 36" Chimney Pipe - Stainless (CF) 1 18.2 lbs. 558.97 N SD7DT36 36" Chimney Pipe - Galvalume 1 16.7 lbs. 431.07 N SD7DT36CF 36" Chimney Pipe - Galvalume (CF) 1 20.2 lbs. 461.28 N SD7DT48SS 48" Chimney Pipe - Stainless 1 20.5 lbs. 593.39 Y SD7DT48SSCF 48" Chimney Pipe - Stainless (CF) 1 23.4 lbs. 634.92 N SD7DT48 48" Chimney Pipe - Galvalume 1 21.5 lbs. 495.32 Y SD7DT48CF 48" Chimney Pipe - Galvalume (CF) 1 20.6 lbs. 530.04 N SD7DT60SSCF 60" Chimney Pipe - Stainless (CF) 1 26 lbs. 700.35 N SD7DT60CF 60" Chimney Pipe - Galvalume (CF) 1 26 lbs. 563.18 N 7" Elbows and Tees SD7DTE15KSS 15° Elbow Kit - Stainless 2 Elbows & 1 Elbow Strap 1 19.7 lbs. \$952.93 Y SD7DTE30KSS 30° Elbow Kit - Galvalume 2 Elbows & 1 Elbow Strap 1 8.2 lbs. 800.01 N SD7DTE30K 30° Elbow Kit - Galvalume 2 Elbows & 1 Elbow Strap 1 4.5 lbs. 877.16 N SD7DTSTS Standard Tee w/Cap - Galvalume 1 8 lbs. 752.31 | SD7DT24CF | 24" Chimney Pipe - Galvalume (CF) | 1 | 11.7 lbs. | 329.22 | N |
| SD7DT36 36" Chimney Pipe - Galvalume 1 16.7 lbs. 431.07 N SD7DT36CF 36" Chimney Pipe - Galvalume (CF) 1 20.2 lbs. 461.28 N SD7DT48SS 48" Chimney Pipe - Stainless (CF) 1 20.5 lbs. 593.39 Y SD7DT48SSCF 48" Chimney Pipe - Stainless (CF) 1 23.4 lbs. 634.92 N SD7DT48 48" Chimney Pipe - Galvalume 1 21.5 lbs. 495.32 Y SD7DT48CF 48" Chimney Pipe - Galvalume (CF) 1 20.6 lbs. 530.04 N SD7DT60SSCF 60" Chimney Pipe - Stainless (CF) 1 26 lbs. 530.04 N SD7DT60CF 60" Chimney Pipe - Galvalume (CF) 1 26 lbs. 563.18 N 7" Elbows and Tees SD7DTE15KSS 15° Elbow Kit - Stainless 2 Elbows & 1 Elbow Strap 1 19.7 lbs. \$952.93 Y SD7DTE30KSS 30° Elbow Kit - Stainless 2 Elbows & 1 Elbow Strap 1 8.2 lbs. 80.001 N SD7DTS3 Standard Tee w/Cap - Galvalume 1 | SD7DT36SS | 36" Chimney Pipe - Stainless | 1 | 15.7 lbs. | 522.39 | Υ |
| SD7DT36CF 36" Chimney Pipe - Galvalume (CF) 1 20.2 lbs. 461.28 N SD7DT48SS 48" Chimney Pipe - Stainless 1 20.5 lbs. 593.39 Y SD7DT48SSCF 48" Chimney Pipe - Stainless (CF) 1 23.4 lbs. 634.92 N SD7DT48 48" Chimney Pipe - Galvalume 1 21.5 lbs. 495.32 Y SD7DT48CF 48" Chimney Pipe - Galvalume (CF) 1 20.6 lbs. 530.04 N SD7DT60SSCF 60" Chimney Pipe - Stainless (CF) 1 26 lbs. 700.35 N SD7DT60CF 60" Chimney Pipe - Galvalume (CF) 1 26 lbs. 563.18 N 7" Elbows and Tees SD7DTE15KSS 15° Elbow Kit - Stainless 2 Elbows & 1 Elbow Strap 1 19.7 lbs. \$952.93 Y SD7DTE30KSS 30° Elbow Kit - Galvalume 2 Elbows & 1 Elbow Strap 1 8.2 lbs. 800.01 N SD7DTE30K 30° Elbow Kit - Galvalume 2 Elbows & 1 Elbow Strap 1 2.3 lbs. 1,202.39 Y SD7DTST Standard Tee w/Cap - Galvalume 1 8 lbs. 566.70 N SD7DTSSS Standard Tee w/Cap - Stainless 1 8 lbs. 752.31 Y SD7DTTCO Tee Cap 1 N/A 133.21 N | SD7DT36SSCF | 36" Chimney Pipe - Stainless (CF) | 1 | 18.2 lbs. | 558.97 | N |
| SD7DT48SS 48" Chimney Pipe - Stainless 1 20.5 lbs. 593.39 Y SD7DT48SSCF 48" Chimney Pipe - Stainless (CF) 1 23.4 lbs. 634.92 N SD7DT48 48" Chimney Pipe - Galvalume 1 21.5 lbs. 495.32 Y SD7DT48CF 48" Chimney Pipe - Galvalume (CF) 1 20.6 lbs. 530.04 N SD7DT60SSCF 60" Chimney Pipe - Stainless (CF) 1 26 lbs. 700.35 N SD7DT60CF 60" Chimney Pipe - Galvalume (CF) 1 26 lbs. 563.18 N 7" Elbows and Tees SD7DTE15KSS 15° Elbow Kit - Stainless 2 Elbows & 1 Elbow Strap 1 19.7 lbs. \$952.93 Y SD7DTE30KSS 30° Elbow Kit - Galvalume 2 Elbows & 1 Elbow Strap 1 8.2 lbs. 800.01 N SD7DTE30K 30° Elbow Kit - Stainless 2 Elbows & 1 Elbow Strap 1 2.3 lbs. 1,202.39 Y SD7DTST Standard Tee w/Cap - Galvalume 1 8 lbs. 566.70 N SD7DTSTSS Standard Tee w/Cap - Stainless 1 8 lbs. 752.31 Y SD7DTTCO Tee Cap 1 N/A 133.21 N | SD7DT36 | 36" Chimney Pipe - Galvalume | 1 | 16.7 lbs. | 431.07 | N |
| SD7DT48SSCF 48" Chimney Pipe - Stainless (CF) 1 23.4 lbs. 634.92 N SD7DT48 48" Chimney Pipe - Galvalume 1 21.5 lbs. 495.32 Y SD7DT48CF 48" Chimney Pipe - Galvalume (CF) 1 20.6 lbs. 530.04 N SD7DT60SSCF 60" Chimney Pipe - Stainless (CF) 1 26 lbs. 700.35 N SD7DT60CF 60" Chimney Pipe - Galvalume (CF) 1 26 lbs. 563.18 N 7" Elbows and Tees SD7DTE15KSS 15° Elbow Kit - Stainless 2 Elbows & 1 Elbow Strap 1 19.7 lbs. \$952.93 Y SD7DTE15K 15° Elbow Kit - Galvalume 2 Elbows & 1 Elbow Strap 1 8.2 lbs. 800.01 N SD7DTE30KSS 30° Elbow Kit - Stainless 2 Elbows & 1 Elbow Strap 1 2.3 lbs. 1,202.39 Y SD7DTE30K 30° Elbow Kit - Galvalume 2 Elbows & 1 Elbow Strap 1 4.5 lbs. 877.16 N SD7DTST Standard Tee w/Cap - Galvalume 1 8 lbs. 566.70 N SD7DTSTSS Standard Tee w/Cap - Stainless 1 8 lbs. 752.31 Y SD7DTTCO Tee Cap 1 N/A 133.21 N | SD7DT36CF | 36" Chimney Pipe - Galvalume (CF) | 1 | 20.2 lbs. | 461.28 | N |
| SD7DT48 48" Chimney Pipe - Galvalume 1 21.5 lbs. 495.32 Y SD7DT48CF 48" Chimney Pipe - Galvalume (CF) 1 20.6 lbs. 530.04 N SD7DT60SSCF 60" Chimney Pipe - Stainless (CF) 1 26 lbs. 700.35 N SD7DT60CF 60" Chimney Pipe - Galvalume (CF) 1 26 lbs. 563.18 N 7" Elbows and Tees SD7DTE15KSS 15° Elbow Kit - Stainless 2 Elbows & 1 Elbow Strap 1 19.7 lbs. \$952.93 Y SD7DTE15K 15° Elbow Kit - Galvalume 2 Elbows & 1 Elbow Strap 1 8.2 lbs. 800.01 N SD7DTE30KSS 30° Elbow Kit - Stainless 2 Elbows & 1 Elbow Strap 1 2.3 lbs. 1,202.39 Y SD7DTE30K 30° Elbow Kit - Galvalume 2 Elbows & 1 Elbow Strap 1 4.5 lbs. 877.16 N SD7DTST Standard Tee w/Cap - Galvalume 1 8 lbs. 566.70 N SD7DTSTSS Standard Tee w/Cap - Stainless 1 8 lbs. 752.31 Y SD7DTTCO Tee Cap 1 N/A 133.21 N | SD7DT48SS | 48" Chimney Pipe - Stainless | 1 | 20.5 lbs. | 593.39 | Υ |
| SD7DT48CF 48" Chimney Pipe - Galvalume (CF) 1 20.6 lbs. 530.04 N SD7DT60SSCF 60" Chimney Pipe - Stainless (CF) 1 26 lbs. 700.35 N SD7DT60CF 60" Chimney Pipe - Galvalume (CF) 1 26 lbs. 563.18 N 7" Elbows and Tees SD7DTE15KSS 15° Elbow Kit - Stainless 2 Elbows & 1 Elbow Strap 1 19.7 lbs. \$952.93 Y SD7DTE15K 15° Elbow Kit - Galvalume 2 Elbows & 1 Elbow Strap 1 8.2 lbs. 800.01 N SD7DTE30KSS 30° Elbow Kit - Stainless 2 Elbows & 1 Elbow Strap 1 2.3 lbs. 1,202.39 Y SD7DTE30K 30° Elbow Kit - Galvalume 2 Elbows & 1 Elbow Strap 1 4.5 lbs. 877.16 N SD7DTST Standard Tee w/Cap - Galvalume 1 8 lbs. 566.70 N SD7DTSTSS Standard Tee w/Cap - Stainless 1 8 lbs. 752.31 Y SD7DTTCO Tee Cap 1 N/A 133.21 N | SD7DT48SSCF | 48" Chimney Pipe - Stainless (CF) | 1 | 23.4 lbs. | 634.92 | N |
| SD7DT60SSCF 60" Chimney Pipe - Stainless (CF) 1 26 lbs. 700.35 N SD7DT60CF 60" Chimney Pipe - Galvalume (CF) 1 26 lbs. 563.18 N 7" Elbows and Tees SD7DTE15KSS 15° Elbow Kit - Stainless 2 Elbows & 1 Elbow Strap 1 19.7 lbs. \$952.93 Y SD7DTE15K 15° Elbow Kit - Galvalume 2 Elbows & 1 Elbow Strap 1 8.2 lbs. 800.01 N SD7DTE30KSS 30° Elbow Kit - Stainless 2 Elbows & 1 Elbow Strap 1 2.3 lbs. 1,202.39 Y SD7DTE30K 30° Elbow Kit - Galvalume 2 Elbows & 1 Elbow Strap 1 4.5 lbs. 877.16 N SD7DTST Standard Tee w/Cap - Galvalume 1 8 lbs. 566.70 N SD7DTSTSS Standard Tee w/Cap - Stainless 1 8 lbs. 752.31 Y SD7DTTCO Tee Cap 1 N/A 133.21 N | SD7DT48 | 48" Chimney Pipe - Galvalume | 1 | 21.5 lbs. | 495.32 | Υ |
| SD7DT60CF 60" Chimney Pipe - Galvalume (CF) 1 26 lbs. 563.18 N 7" Elbows and Tees SD7DTE15KSS 15° Elbow Kit - Stainless 2 Elbows & 1 Elbow Strap 1 19.7 lbs. \$952.93 Y SD7DTE15K 15° Elbow Kit - Galvalume 2 Elbows & 1 Elbow Strap 1 8.2 lbs. 800.01 N SD7DTE30KSS 30° Elbow Kit - Stainless 2 Elbows & 1 Elbow Strap 1 2.3 lbs. 1,202.39 Y SD7DTE30K 30° Elbow Kit - Galvalume 2 Elbows & 1 Elbow Strap 1 4.5 lbs. 877.16 N SD7DTST Standard Tee w/Cap - Galvalume 1 8 lbs. 566.70 N SD7DTSSS Standard Tee w/Cap - Stainless 1 8 lbs. 752.31 Y SD7DTTCO Tee Cap 1 N/A 133.21 N | SD7DT48CF | 48" Chimney Pipe - Galvalume (CF) | 1 | 20.6 lbs. | 530.04 | N |
| SD7DT60CF 60" Chimney Pipe - Galvalume (CF) 1 26 lbs. 563.18 N 7" Elbows and Tees SD7DTE15KSS 15° Elbow Kit - Stainless 2 Elbows & 1 Elbow Strap 1 19.7 lbs. \$952.93 Y SD7DTE15K 15° Elbow Kit - Galvalume 2 Elbows & 1 Elbow Strap 1 8.2 lbs. 800.01 N SD7DTE30KSS 30° Elbow Kit - Stainless 2 Elbows & 1 Elbow Strap 1 2.3 lbs. 1,202.39 Y SD7DTE30K 30° Elbow Kit - Galvalume 2 Elbows & 1 Elbow Strap 1 4.5 lbs. 877.16 N SD7DTST Standard Tee w/Cap - Galvalume 1 8 lbs. 566.70 N SD7DTSTSS Standard Tee w/Cap - Stainless 1 8 lbs. 752.31 Y SD7DTTCO Tee Cap 1 N/A 133.21 N | SD7DT60SSCF | | 1 | 26 lbs. | 700.35 | N |
| 7" Elbows and Tees SD7DTE15KSS 15° Elbow Kit - Stainless 2 Elbows & 1 Elbow Strap 1 19.7 lbs. \$952.93 Y SD7DTE15K 15° Elbow Kit - Galvalume 2 Elbows & 1 Elbow Strap 1 8.2 lbs. 800.01 N SD7DTE30KSS 30° Elbow Kit - Stainless 2 Elbows & 1 Elbow Strap 1 2.3 lbs. 1,202.39 Y SD7DTE30K 30° Elbow Kit - Galvalume 2 Elbows & 1 Elbow Strap 1 4.5 lbs. 877.16 N SD7DTST Standard Tee w/Cap - Galvalume 1 8 lbs. 566.70 N SD7DTSTSS Standard Tee w/Cap - Stainless 1 8 lbs. 752.31 Y SD7DTTCO Tee Cap 1 N/A 133.21 N | SD7DT60CF | 60" Chimney Pipe - Galvalume (CF) | 1 | 26 lbs. | 563.18 | N |
| SD7DTE15K 15° Elbow Kit - Galvalume 2 Elbows & 1 Elbow Strap 1 8.2 lbs. 800.01 N SD7DTE30KSS 30° Elbow Kit - Stainless 2 Elbows & 1 Elbow Strap 1 2.3 lbs. 1,202.39 Y SD7DTE30K 30° Elbow Kit - Galvalume 2 Elbows & 1 Elbow Strap 1 4.5 lbs. 877.16 N SD7DTST Standard Tee w/Cap - Galvalume 1 8 lbs. 566.70 N SD7DTSTSS Standard Tee w/Cap - Stainless 1 8 lbs. 752.31 Y SD7DTTCO Tee Cap 1 N/A 133.21 N | 7" Elbows and | Tees | | | | |
| SD7DTE30KSS 30° Elbow Kit - Stainless 2 Elbows & 1 Elbow Strap 1 2.3 lbs. 1,202.39 Y SD7DTE30K 30° Elbow Kit - Galvalume 2 Elbows & 1 Elbow Strap 1 4.5 lbs. 877.16 N SD7DTST Standard Tee w/Cap - Galvalume 1 8 lbs. 566.70 N SD7DTSTSS Standard Tee w/Cap - Stainless 1 8 lbs. 752.31 Y SD7DTTCO Tee Cap 1 N/A 133.21 N | SD7DTE15KSS | 15° Elbow Kit - Stainless 2 Elbows & 1 Elbow Strap | 1 | 19.7 lbs. | \$952.93 | Υ |
| SD7DTE30K 30° Elbow Kit - Galvalume 2 Elbows & 1 Elbow Strap 1 4.5 lbs. 877.16 N SD7DTST Standard Tee w/Cap - Galvalume 1 8 lbs. 566.70 N SD7DTSTSS Standard Tee w/Cap - Stainless 1 8 lbs. 752.31 Y SD7DTTCO Tee Cap 1 N/A 133.21 N | SD7DTE15K | 15° Elbow Kit - Galvalume 2 Elbows & 1 Elbow Strap | 1 | 8.2 lbs. | 800.01 | N |
| SD7DTST Standard Tee w/Cap - Galvalume 1 8 lbs. 566.70 N SD7DTSTSS Standard Tee w/Cap - Stainless 1 8 lbs. 752.31 Y SD7DTTCO Tee Cap 1 N/A 133.21 N | SD7DTE30KSS | 30° Elbow Kit - Stainless 2 Elbows & 1 Elbow Strap | 1 | 2.3 lbs. | 1,202.39 | Υ |
| SD7DTSTSS Standard Tee w/Cap - Stainless 1 8 lbs. 752.31 Y SD7DTTCO Tee Cap 1 N/A 133.21 N | SD7DTE30K | 30° Elbow Kit - Galvalume 2 Elbows & 1 Elbow Strap | 1 | 4.5 lbs. | 877.16 | N |
| SD7DTTCO Tee Cap 1 N/A 133.21 N | SD7DTST | Standard Tee w/Cap - Galvalume | 1 | 8 lbs. | 566.70 | N |
| SD7DTTCO Tee Cap 1 N/A 133.21 N | SD7DTSTSS | Standard Tee w/Cap - Stainless | 1 | 8 lbs. | 752.31 | Υ |
| 7" Supports | SD7DTTCO | Tee Cap | 1 | N/A | 133.21 | N |
| | 7" Supports | | | | | |
| SD7DTCS112 11" Square Ceiling Support Box NEW 1 9.2 lbs. \$351.49 N | SD7DTCS112 | 11" Square Ceiling Support Box NEW | 1 | 9.2 lbs. | \$351.49 | N |
| SD7DTCS24 24" Square Ceiling Support Box 1 18.8 lbs. 539.71 LTSD | | | | | - | LTSD |
| SD7DTCS242 24" Square Ceiling Support Box NEW 1 18.8 lbs. 389.34 Y | | | | | | |
| SD7DTCS36 36" Square Ceiling Support Box 1 21 lbs. 718.90 LTSD | | | 1 | | | LTSD |
| SD7DTCS362 36" Square Ceiling Support Box NEW 1 21 lbs. 432.60 N | | | 1 | | | |
| SD7DTRCS Round Ceiling Support Box 1 4.8 lbs. 479.74 LTSD | | | | | | |
| SD7DTRCS2 Round Ceiling Support Box NEW 1 4.8 lbs. 210.89 Y | | | | | | |
| SD7DTFCS2 Flat Ceiling Support Box NEW 1 9 lbs. 232.52 N | | 9 11 | | | | |
| SD5DTARS Adjustable Roof Support 1 6.2 lbs. 163.72 Y | | | | | | |
| SD7DTRSTC3 | | | | | | |
| SD7DTTSB Adjustable Tee Support Bracket - Galvalume 1 14.7 lbs. 270.51 N | | | | | | |
| SD7DTTSBSS Adjustable Tee Support Bracket - Stainless 1 14.7 lbs. 561.37 Y | | | | | | |

Wood Chimney & Pipe

M & G Dura-Vent

Duratech Chimney Systems - 7" Diameter



| 7" Supports | | | | | |
|---------------|---|------|-----------|----------|---------|
| Item No. | Description | Pkg. | Wt. | Retail | Stocked |
| SD5DTRES | Adjustable Re-Support | 1 | N/A | \$144.06 | N |
| SD5DTAWS | Adjustable Wall Support | 1 | 1.8 lbs. | 104.78 | Υ |
| SD5DTAWSSS | Adjustable Wall Support - Stainless | 1 | N/A | 150.61 | N |
| SD5DTXWS | Extended Wall Support | 1 | N/A | 242.29 | Y |
| SD5DTXWSSS | Extended Wall Support - Stainless | 1 | N/A | 392.90 | N |
| 7" Firestop | Extended Wall Support - Stalliess | 1 | N/A | 332.30 | 14 |
| SD7DTWT | Wall Thimble | 1 | 6.7 lbs. | \$346.31 | Υ |
| | Insulated Wall Thimble | 1 | 0.7 lbs. | | |
| SD7DTIWT | | | | 407.64 | N |
| SD7DTFRS | Firestop Radiation Shield | 1 | 7.2 lbs. | 207.79 | Y |
| SD7DTIS | Attic Insulation Shield | 1 | 7 lbs. | 220.37 | Υ |
| SD7DTRRS | Roof Radiation Shield | 1 | 5 lbs. | 187.02 | Υ |
| 7" Caps and F | | | | | |
| SD7DTCTF | Chase Top Flashing | 1 | 2.3 lbs. | \$138.52 | N |
| SD7DTF6 | Adjustable Roof Flashing 0/12 - 6/12 | 4 | 12 lbs. | 202.87 | Υ |
| SD7DTF12 | Adjustable Roof Flashing 7/12 - 12/12 | 1 | 7 lbs. | 265.44 | Υ |
| SD7DTF18 | Adjustable Roof Flashing 13/12 - 18/12 | 1 | 12.3 lbs. | 392.20 | N |
| SD7DTF24 | Adjustable Roof Flashing 19/12 - 24/12 | 1 | 15.1 lbs. | 527.45 | N |
| SD7DTFF | Flat Roof Flashing | 4 | 10.1 lbs. | 275.54 | Υ |
| SD7DTF6L | Large Base Adjustable Roof Flashing 0/12 - 6/12 | 1 | 6.5 lbs. | 275.54 | N |
| 7" Caps and F | lashings | | | | |
| SD7DTVC | Chimney Cap | 1 | 5.1 lbs. | \$265.44 | Υ |
| SD7DTSC | Storm Collar | 10 | 7 lbs. | 35.46 | Υ |
| 7" Accessorie | S | | | | |
| SD7DTES | Diameter Elbow Strap | 1 | 3.9 lbs. | \$158.88 | Υ |
| SD5DTAES | Adjustable Elbow Support | 1 | N/A | 98.23 | Υ |
| SD7DTTC | Trim Collar for Round Support Box - Square (SD7DTTC2) | 1 | 2.1 lbs. | 107.07 | N |
| SD7DTTCR | Trim Collar for Round Support Box - Round (SD7DTTCR2) | 1 | 2.1 lbs. | 107.04 | Υ |
| SD7DTRSTC3 | Trim Collar for Roof Support 0/12 - 3/12 | 1 | 2.6 lbs. | 135.23 | N |
| SD7DTRSTC6 | Trim Collar for Roof Support 4/12 - 6/12 | 1 | 2.6 lbs. | 135.23 | N |
| SD7DTRSTC9 | Trim Collar for Roof Support 7/12 - 9/12 | 1 | 2.6 lbs. | 135.23 | N |
| SD7DTRSTC12 | Trim Collar for Roof Support 10/12 - 12/12 | 1 | 2.5 lbs. | 135.23 | N |
| SD7DTFC | Finishing Collar w/adapter | 1 | 1.5 lbs. | 144.82 | N |
| SD7DTAP | Anchor Plate | 1 | 2.5 lbs. | 174.09 | N |
| SD5DTXRS | Extended Roof Bracket | 1 | N/A | 235.74 | Y |
| SD7DTLB | Locking Band | 24 | 5.3 lbs. | 23.66 | Y |
| SD7DTWS | Adjustable Wall Strap - GA | 1 | 1.9 lbs. | 98.04 | N |
| SD7DTWSSS | Adjustable Wall Strap - SS | 1 | 1.8 lbs. | 162.59 | Y |
| SD5DTSA | Spark Arrestor | 1 | 3.3 lbs. | 38.96 | Y |
| SD7DTFS | Firestop | | 2.3 lbs. | 133.20 | Y |
| SD7DTBT | Base Tee | 1 | 5.5 lbs. | 174.09 | N |

Wood Chimney & Pipe

200

M & G Dura-Vent

Duratech Chimney Systems - 8" Diameter



| 8" Chimney Le | engths | | | | |
|---------------|--|------|-----------|------------|---------|
| Item No. | Description | Pkg. | Wt. | Retail | Stocked |
| SD8DT06SS | 6" Chimney Pipe - Stainless | 1 | 3.5 lbs. | \$238.38 | Υ |
| SD8DT06B | 6" Chimney Pipe - Black | 1 | 3.8 lbs. | 214.48 | N |
| SD8DT06 | 6" Chimney Pipe - Galvalume | 1 | 3.8 lbs. | 130.14 | Υ |
| SD8DT09B | 9" Chimney Pipe - Black | 1 | 2.3 lbs. | 221.41 | N |
| SD8DT09SS | 9" Chimney Pipe - Stainless | 1 | 2.3 lbs. | 258.46 | Υ |
| SD8DT09 | 9" Chimney Pipe - Galvalume | 1 | 2.3 lbs. | 163.94 | Υ |
| SD8DT12B | 12" Chimney Pipe - Black | 1 | 7.3 lbs. | 267.10 | N |
| SD8DT12SS | 12" Chimney Pipe - Stainless | 1 | 6.8 lbs. | 299.20 | Υ |
| SD8DT12 | 12" Chimney Pipe - Galvalume | 1 | 6.3 lbs. | 197.78 | Υ |
| SD8DT18SS | 18" Chimney Pipe - Stainless | 1 | 9.4 lbs. | 326.24 | Υ |
| SD8DT18 | 18" Chimney Pipe - Galvalume | 1 | 11.1 lbs. | 248.47 | Υ |
| SD8DT24SS | 24" Chimney Pipe - Stainless | 1 | 11.7 lbs. | 387.11 | Υ |
| SD8DT24SSCF | 24" Chimney Pipe - Stainless (CF) | 1 | 13.2 lbs. | 414.20 | Υ |
| SD8DT24 | 24" Chimney Pipe - Galvalume | 1 | 12.6 lbs. | 321.18 | Υ |
| SD8DT24CF | 24" Chimney Pipe - Galvalume (CF) | 1 | 13 lbs. | 343.66 | N |
| SD8DT36SS | 36" Chimney Pipe - Stainless | 1 | 17.6 lbs. | 611.98 | Υ |
| SD8DT36SSCF | 36" Chimney Pipe - Stainless (CF) | 1 | 19.6 lbs. | 654.82 | N |
| SD8DT36 | 36" Chimney Pipe - Galvalume | 1 | 18.6 lbs. | 461.52 | Υ |
| SD8DT36CF | 36" Chimney Pipe - Galvalume (CF) | 1 | 20.5 lbs. | 493.86 | N |
| SD8DT48SS | 48" Chimney Pipe - Stainless | 1 | 25 lbs. | 696.51 | Υ |
| SD8DT48SSCF | 48" Chimney Pipe - Stainless (CF) | 1 | 27 lbs. | 745.26 | Υ |
| SD8DT48 | 48" Chimney Pipe - Galvalume | 1 | 52.2 lbs. | 530.81 | Υ |
| SD8DT48CF | 48" Chimney Pipe - Galvalume (CF) | 1 | 27 lbs. | 567.97 | N |
| SD8DT60SSCF | 60" Chimney Pipe - Stainless (CF) | 1 | 27 lbs. | 779.87 | N |
| SD8DT60CF | 60" Chimney Pipe - Galvalume (CF) | 1 | 25.2 lbs. | 603.35 | Υ |
| SD8DT21TASS | Adjustable Pipe 14"-21" | 1 | 13.7 lbs. | 565.48 | Υ |
| 8" Elbows and | Tees | | | | |
| SD8DTE15KSS | 15° Elbow Kit - Stainless 2 Elbows & 1 Elbow Strap | 1 | 10.4 lbs. | \$1,045.61 | Υ |
| SD8DTE15K | 15° Elbow Kit - Galvalume 2 Elbows & 1 Elbow Strap | 1 | 10.4 lbs. | 824.15 | N |
| SD8DTE30KSS | 30° Elbow Kit - Stainless 2 Elbows & 1 Elbow Strap | 1 | 9.5 lbs. | 1,290.09 | Υ |
| SD8DTE30K | 30° Elbow Kit - Galvalume 2 Elbows & 1 Elbow Strap | 1 | 9.5 lbs. | 940.17 | Υ |
| SD8DTST | Standard Tee w/Cap - Galvalume | 1 | 11 lbs. | 608.64 | Υ |
| SD8DTSTSS | Standard Tee w/Cap - Stainless | 1 | 11 lbs. | 850.37 | Υ |
| SD8DTTCO | Tee Cap | 1 | N/A | 137.51 | N |
| 8" Supports | | 1 | | | |
| SD8DTCS112 | 11" Square Ceiling Support Box | 1 | 9.8 lbs. | \$367.71 | N |
| SD8DTCS24 | 24" Square Ceiling Support Box (SD8DTCS242) | 1 | 14.9 lbs. | 409.89 | Υ |
| SD8DTCS36 | 36" Square Ceiling Support Box (SD8DTCS362) | 1 | 21 lbs. | 456.39 | Υ |
| SD8DTRCS | Round Ceiling Support Box (SD8DTRCS2) | 1 | 4.3 lbs. | 227.12 | Υ |
| SD8DTFCS | Flat Ceiling Support Box (SD8DTFCS2) | 1 | 6.3 lbs. | 235.77 | Υ |
| SD8DTRS | Roof Support | 1 | 5.5 lbs. | TBD | Υ |
| SD8DTTSB | Adjustable Tee Support Bracket - Galvalume | 1 | 12.9 lbs. | 314.44 | Υ |
| SD8DTTSBSS | Adjustable Tee Support Bracket - Stainless | 1 | 12.6 lbs. | 618.75 | Υ |
| SD6DTRES | Adjustable Re-Support | 1 | N/A | 144.06 | Υ |
| SD6DTAWS | Adjustable Wall Strap | 1 | 2.2 lbs. | 104.78 | Υ |
| SD6DTAWSSS | Adjustable Wall Support - Stainless | 1 | N/A | 150.61 | Υ |
| SD6DTXWS | Extended Wall Support | 1 | N/A | 242.29 | Υ |
| SD6DTXWSSS | Extended Wall Support - Stainless | 1 | N/A | 392.90 | Υ |

M & G Dura-Vent

Duratech Chimney Systems - 8" Diameter



| escription | Pkg. | Wt. | Retail | Stocked |
|---|--|--|---|--|
| all Thimble | 1 | 6.9 lbs. | \$218.02 | Υ |
| sulated Wall Thimble | 1 | N/A | 255.46 | N |
| restop Radiation Shield | 1 | | | Υ |
| <u>'</u> | | | | Y |
| | | | | Y |
| | _ | 5 165. | 107.02 | · |
| | 1 | 2.3 lbs. | \$123.37 | N |
| | | | | Υ |
| | | | | Y |
| | | | | N |
| | | | | Y |
| - | | | | Y |
| | | | | |
| | _ | | | N |
| | | | | N |
| | 10 | 1 lbs. | 35.46 | Υ |
| - | | | 4 | |
| | | | · · | Y |
| | | | | Y |
| SA ROOI Flashing | Τ | 0.5 IDS. | 441.24 | Y |
| amatar Elhau Stran | 1 | 2.4 lbs | ¢1CE C0 | N |
| · | | | | N Y |
| | | | | N |
| | | | | Y |
| | 1 | 2.3 lbs. | 136.90 | N |
| | 1 | 2.3 lbs. | 136.90 | N |
| im Collar for Roof Support 7/12 - 9/12 | 1 | 2.2 lbs. | 136.90 | N |
| im Collar for Roof Support 10/12 - 12/12 | 1 | 2.2 lbs. | 136.90 | N |
| nishing Collar w/adapter | | | 130.50 | 11 |
| | 1 | 1.6 lbs. | 119.77 | Y |
| nchor Plate | 1 | 2.5 lbs. | 119.77 194.39 | |
| nchor Plate Ijustable Roof Support | 1 | 2.5 lbs. 5.4 lbs. | 119.77 194.39 163.70 | Y Y Y |
| nchor Plate djustable Roof Support ktended Roof Bracket | 1 1 1 | 2.5 lbs. 5.4 lbs. N/A | 119.77 194.39 163.70 235.74 | Y Y Y Y |
| nchor Plate djustable Roof Support ktended Roof Bracket ocking Band | 1 1 1 24 | 2.5 lbs. 5.4 lbs. N/A 3.8 lbs. | 119.77 194.39 163.70 235.74 25.33 | Y Y Y Y |
| nchor Plate djustable Roof Support ktended Roof Bracket ocking Band djustable Wall Strap - Galvalume | 1 1 1 24 1 | 2.5 lbs. 5.4 lbs. N/A 3.8 lbs. 2.2 lbs. | 119.77 194.39 163.70 235.74 25.33 116.60 | Y Y Y Y Y |
| nchor Plate djustable Roof Support ktended Roof Bracket ocking Band djustable Wall Strap - Galvalume djustable Wall Strap - Stainless | 1 1 1 24 1 | 2.5 lbs. 5.4 lbs. N/A 3.8 lbs. 2.2 lbs. 2.2 lbs. | 119.77 194.39 163.70 235.74 25.33 116.60 167.35 | Y Y Y Y Y |
| nchor Plate djustable Roof Support stended Roof Bracket scking Band djustable Wall Strap - Galvalume djustable Wall Strap - Stainless sark Arrestor | 1 1 1 24 1 1 | 2.5 lbs. 5.4 lbs. N/A 3.8 lbs. 2.2 lbs. 2.2 lbs. 3.3 lbs. | 119.77 194.39 163.70 235.74 25.33 116.60 167.35 38.96 | Y Y Y Y Y Y |
| nchor Plate djustable Roof Support stended Roof Bracket ocking Band djustable Wall Strap - Galvalume djustable Wall Strap - Stainless oark Arrestor restop | 1 1 24 1 1 1 | 2.5 lbs. 5.4 lbs. N/A 3.8 lbs. 2.2 lbs. 2.2 lbs. 3.3 lbs. N/A | 119.77 194.39 163.70 235.74 25.33 116.60 167.35 38.96 146.51 | Y Y Y Y Y Y Y Y Y Y Y Y Y Y Y Y Y Y Y |
| nchor Plate djustable Roof Support stended Roof Bracket scking Band djustable Wall Strap - Galvalume djustable Wall Strap - Stainless park Arrestor restop ase Tee | 1 1 24 1 1 1 1 | 2.5 lbs. 5.4 lbs. N/A 3.8 lbs. 2.2 lbs. 2.2 lbs. 3.3 lbs. N/A 6.7 lbs. | 119.77 194.39 163.70 235.74 25.33 116.60 167.35 38.96 146.51 201.13 | Y Y Y Y Y Y Y Y Y Y N |
| nchor Plate djustable Roof Support stended Roof Bracket scking Band djustable Wall Strap - Galvalume djustable Wall Strap - Stainless park Arrestor restop ase Tee fall Thimble Exterior Trim - Stainless | 1 1 24 1 1 1 1 1 | 2.5 lbs. 5.4 lbs. N/A 3.8 lbs. 2.2 lbs. 3.3 lbs. N/A 6.7 lbs. 2.3 lbs. | 119.77 194.39 163.70 235.74 25.33 116.60 167.35 38.96 146.51 201.13 107.43 | Y Y Y Y Y Y Y Y Y N N |
| Achor Plate Adjustable Roof Support Attended Roof Bracket Adjustable Wall Strap - Galvalume Adjustable Wall Strap - Stainless Apark Arrestor Arrestop Asse Tee All Thimble Exterior Trim - Stainless Ansition Anchor Plate 14" x 17" | 1 1 24 1 1 1 1 1 1 | 2.5 lbs. 5.4 lbs. N/A 3.8 lbs. 2.2 lbs. 3.3 lbs. N/A 6.7 lbs. 2.3 lbs. 11.8 lbs. | 119.77 194.39 163.70 235.74 25.33 116.60 167.35 38.96 146.51 201.13 107.43 752.32 | Y Y Y Y Y Y Y Y Y N N N |
| nchor Plate djustable Roof Support stended Roof Bracket scking Band djustable Wall Strap - Galvalume djustable Wall Strap - Stainless park Arrestor restop ase Tee fall Thimble Exterior Trim - Stainless | 1 1 24 1 1 1 1 1 | 2.5 lbs. 5.4 lbs. N/A 3.8 lbs. 2.2 lbs. 3.3 lbs. N/A 6.7 lbs. 2.3 lbs. | 119.77 194.39 163.70 235.74 25.33 116.60 167.35 38.96 146.51 201.13 107.43 | Y Y Y Y Y Y Y Y Y N N |
| | restop Radiation Shield tic Insulation Shield pof Radiation Shield nings hase Top Flashing djustable Roof Flashing 0/12 - 6/12 djustable Roof Flashing 13/12 - 12/12 djustable Roof Flashing 13/12 - 24/12 at Roof Flashing rge Base Adjustable Roof Flashing 0/12 - 6/12 rge Base Adjustable Roof Flashing 0/12 - 12/12 orm Collar nings himney Cap SA Roof Flashing SA Roof Flashing SA Roof Flashing im Collar for Round Support Box - Square im Collar for Round Support 0/12 - 3/12 im Collar for Roof Support 4/12 - 6/12 im Collar for Roof Support 7/12 - 9/12 | restop Radiation Shield tic Insulation Shield of Radiation Shield 1 nings mase Top Flashing djustable Roof Flashing 0/12 - 6/12 djustable Roof Flashing 13/12 - 12/12 1 djustable Roof Flashing 13/12 - 24/12 at Roof Flashing rge Base Adjustable Roof Flashing 0/12 - 6/12 at Roof Flashing rge Base Adjustable Roof Flashing 0/12 - 6/12 at Roof Flashing rge Base Adjustable Roof Flashing 7/12 - 12/12 1 norm Collar nings sameter Elbow Strap djustable Elbow Support im Collar for Round Support Box - Square im Collar for Round Support Box - Round (SD7DTTCR2) im Collar for Roof Support 4/12 - 6/12 im Collar for Roof Support 7/12 - 9/12 1 1 1 1 1 1 1 1 1 1 1 1 | restop Radiation Shield 1 7.7 lbs. tic Insulation Shield 1 7.8 lbs. toof Radiation Shield 1 5 lbs. of Radiation Shield 1 2.3 lbs. of Radiation Shield 1 2.3 lbs. of Radiation Shield 1 2.3 lbs. of Radiation Shield 2 2 2 2 2 2 2 2 2 2 2 2 2 2 2 2 2 2 2 | restop Radiation Shield 1 7.7 lbs. 167.35 titic Insulation Shield 1 7.8 lbs. 233.26 to Radiation Shield 1 5 lbs. 187.02 tings tase Top Flashing 1 2.3 lbs. \$123.37 djustable Roof Flashing 0/12 - 6/12 4 26.6 lbs. 221.41 djustable Roof Flashing 13/12 - 12/12 1 6.5 lbs. 287.40 djustable Roof Flashing 13/12 - 18/12 1 12.5 lbs. 446.28 djustable Roof Flashing 19/12 - 24/12 2 1 15.5 lbs. 781.10 at Roof Flashing 4 11.5 lbs. 289.07 trge Base Adjustable Roof Flashing 0/12 - 6/12 1 6.7 lbs. 312.76 trge Base Adjustable Roof Flashing 7/12 - 12/12 1 10.4 lbs. 409.12 torm Collar torm Collar 1 4.9 lbs. \$348.24 SA Roof Flashing 1 4.9 lbs. \$348.24 SA Roof Flashing 1 5.5 lbs. 441.24 the sameter Elbow Strap 1 5.5 lbs. 441.24 the sameter Elbow Support 1 6.5 lbs. 107.07 tim Collar for Round Support Box - Square 1 1.6 lbs. 98.23 tim Collar for Round Support Box - Round (SD7DTTCR2) tim Collar for Roof Support 0/12 - 3/12 tim Collar for Roof Support 4/12 - 6/12 tim Collar for Roof Support 1 2.3 lbs. 136.90 tim Collar for Roof Support 7/12 - 9/12 |

Wood Chimney & Pipe

200

M & G Dura-Vent

Duratech Chimney Systems - Large Diameter 10" - 16"



| Duratech Chi | mney Lengths | | | | | | | | | |
|---------------------|--------------------------------------|---------|-------------|------------|-----------|------------|-----------|------------|-----------|------------|
| For stock statu | s, please visit shop.aes4home.co | m or co | all 800-682 | 2-9722 | | | | | | |
| Item No. | Description | Pkg. | 2 | 10" | - | 12" | 1 | 14" | - | 16" |
| ttem wo. | · | r kg. | Wt. | Retail | Wt. | Retail | Wt. | Retail | Wt. | Retail |
| SDDT06 | 6" Chimney Pipe - Galvalume | 1 | 6.3 lbs. | \$318.62 | 6.8 lbs. | \$357.41 | 8.6 lbs. | \$515.33 | 15.5 lbs. | \$626.16 |
| SDDT12 | 12" Chimney Pipe - Galvalume | 1 | 10 lbs. | 351.87 | 12.2 lbs. | 390.65 | 15 lbs. | 526.41 | 16 lbs. | 651.09 |
| SDDT12SS | 12" Chimney Pipe - Stainless | 1 | 11.6 lbs. | 374.03 | 12.2 lbs. | 454.10 | 15 lbs. | 609.53 | 17 lbs. | 748.06 |
| SD DT18 | 18" Chimney Pipe - Galvalume | 1 | 15.5 lbs. | 429.44 | 19.4 lbs. | 498.71 | 22 lbs. | 651.09 | 23 lbs. | 720.36 |
| SDDT18SS | 18" Chimney Pipe - Stainless | 1 | 17 lbs. | 692.61 | 19.4 lbs. | 567.97 | 21.7 lbs. | 748.06 | 23 lbs. | 1,259.31 |
| SDDT24 | 24" Chimney Pipe - Galvalume | 1 | 19 lbs. | 554.12 | 22.6 lbs. | 664.94 | 26.8 lbs. | 831.18 | 29.6 lbs. | 886.59 |
| SDDT24 CF | 24" Chimney Pipe - Galvalume | 1 | 20 lbs. | 581.83 | 23 lbs. | 692.65 | - | - | - | - |
| SDDT24SS | 24" Chimney Pipe - Stainless | 1 | 20 lbs. | 609.53 | 23 lbs. | 720.36 | 27.8 lbs. | 1,038.97 | 30.3 lbs. | 1,259.31 |
| SDDT36 | 36" Chimney Pipe - Galvalume | 1 | 29.6 lbs. | 748.06 | 34 lbs. | 886.59 | 40 lbs. | 942.00 | 42.7 lbs. | 997.42 |
| SDDT36 CF | 36" Chimney Pipe - Galvalume | 1 | 29.6 lbs. | 775.77 | 35 lbs. | 914.30 | - | - | - | - |
| SDDT36SS | 36" Chimney Pipe - Stainless | 1 | 27.2 lbs. | 858.89 | 33.2 lbs. | 1,025.12 | 39.3 lbs. | 1,246.77 | 46 lbs. | 1,496.12 |
| Elbows | | | | | | | | | | |
| SDDTE15 | 15° Elbow - Galvalume | 1 | 12.5 lbs. | \$664.94 | 15.7 lbs. | \$692.65 | 17.5 lbs. | \$748.06 | 19.4 lbs. | \$831.18 |
| SDDTE15SS | 15° Elbow - Stainless | 1 | 12.5 lbs. | 944.48 | 15.7 lbs. | 881.52 | 17.5 lbs. | 1,479.70 | 19.4 lbs. | 1,573.26 |
| SDDTE30 | 30° Elbow - Galvalume | 1 | 12.5 lbs. | 692.65 | 15.7 lbs. | 720.36 | 17.5 lbs. | 761.91 | 19.4 lbs. | 858.89 |
| SDDTE30SS | 30° Elbow - Stainless | 1 | 12.5 lbs. | 1,416.73 | 15.7 lbs. | 1,731.55 | 17.5 lbs. | 1,731.55 | 19.4 lbs. | 1,888.97 |
| SDDTES | Elbow Strap | 1 | 2.8 lbs. | 243.43 | 4 lbs. | 265.56 | 3 lbs. | 287.69 | 3 lbs. | 309.82 |
| Supports, Tea | es, Caps and Accessories | | | | | | | | | |
| SDDTRCS | Round Ceiling Support Box | 1 | 15 lbs. | \$1,047.29 | 16 lbs. | \$1,731.53 | 18 lbs. | \$1,232.92 | 33.5 lbs. | \$1,307.72 |
| SDDTTCSB | Trim Collar for Round Support Box | 1 | 2.8 lbs. | 105.28 | 3 lbs. | - | 2.3 lbs. | 119.14 | 6.6 lbs. | 124.68 |
| SDDTWT | Wall Thimble | 1 | 13 lbs. | 999.18 | 13.7 lbs. | 703.73 | 27 lbs. | 748.06 | 19 lbs. | 781.31 |
| SDDTT | Tee w/Cap - Galvalume | 1 | 26.6 lbs. | 2,161.07 | 41 lbs. | 2,368.86 | 50 lbs. | 2,632.07 | 50.4 lbs. | 2,798.30 |
| SDDTTSS | Tee w/Cap - Stainless | 1 | 26.6 lbs. | 2,584.97 | 41 lbs. | 2,701.33 | 50 lbs. | 2,920.21 | 50.4 lbs. | 3,130.78 |
| SDDTTSB | Tee Support Bracket | 1 | 17 lbs. | 443.30 | 11 lbs. | 1,028.97 | 22 lbs. | 487.63 | 13 lbs. | 518.10 |
| SDDTFC | Finishing Collar | 1 | 6 lbs. | 346.31 | N/A | 201.96 | N/A | 232.04 | N/A | 266.42 |
| SDDTAP | Anchor Plate | 1 | 4.2 lbs. | 216.11 | 4.9 lbs. | 235.50 | 5.5 lbs. | 376.80 | 7.4 lbs. | 404.51 |
| SDDTAPD | Anchor Plate w/Damper | 1 | 17 lbs. | 928.15 | 17 lbs. | 1,011.27 | 17 lbs. | 1,038.97 | 17 lbs. | 1,108.24 |
| SDDTFRS | Firestop Radiation Shield | 1 | 13 lbs. | 692.61 | 15.7 lbs. | 635.66 | 17.3 lbs. | 850.03 | 20 lbs. | 881.52 |
| SDDTIS | Attic Insulation Shield | 1 | 17 lbs. | 787.06 | 11.8 lbs. | 635.66 | 13 lbs. | 1,070.40 | 15.6 lbs. | 653.86 |
| SDDTCTF | Chase Top Flashing | 1 | 7 lbs. | 346.31 | 11.6 lbs. | 409.27 | 8 lbs. | 339.68 | 11 lbs. | 269.98 |
| SDDTXRB | Extended Roof Bracket | 1 | 15 lbs. | 379.57 | 15.2 lbs. | 379.57 | 15 lbs. | 379.57 | 15.3 lbs. | 379.57 |
| SDDTSC | Storm Collar | 1 | 3.7 lbs. | 74.81 | 6 lbs. | 80.35 | 5.2 lbs. | 85.89 | 4.3 lbs. | 91.43 |
| SDDTF6 | Adjustable Roof Flashing | 1 | 6 lbs. | 315.85 | 7.5 lbs. | 332.47 | 8 lbs. | 504.25 | - | - |
| SD16DTF12 | Adjustable Roof Flashing | 1 | - | - | - | - | - | - | 10 lbs. | 523.64 |
| SDDTFF | Flat Roof Flashing | 1 | 4 lbs. | 263.21 | 4.5 lbs. | 268.75 | 5 lbs. | 459.92 | 6 lbs. | 471.00 |
| SDDTVC1 | Chimney Cap | 1 | 10.5 lbs. | 623.39 | N/A | 651.09 | 13.8 lbs. | 748.06 | 13.7 lbs. | 914.30 |
| SDDTVCE | Economy Chimney Cap | 1 | 8 lbs. | TBD | 8.2 lbs. | TBD | 14 lbs. | TBD | 10.5 lbs. | TBD |
| SDDTWS | Wall Strap | 1 | 3 lbs. | 178.92 | 4.6 lbs. | 217.95 | 5.5 lbs. | 314.82 | 6.2 lbs. | 210.23 |
| SD10DTSA14 | Spark Arrestor 10-14 | 1 | 1 lb. | 74.14 | - | - | - | - | - | - |
| SD10DTSA16 | Spark Arrestor 10-16 Economy | 1 | 10.4 lbs. | 75.40 | - | - | - | - | - | - |
| SD10DTSA24 | Spark Arrestor 16-24 | 1 | 1 lb. | 78.54 | - | - | - | - | - | - |

M & G Dura-Vent

Duratech Chimney Systems - Large Diameter 18" - 24"



| Duratech Chin | nney Lengths | | | | | | | | | |
|----------------------|-------------------------------|------|-----------|------------|-----------|------------|-----------|------------|-----------|------------|
| | SPECIAL O | RDE | R - NC | RETUR | RNS O | R EXCH | ANGE | S | | |
| Item No. | Description | Pkg. | 18" | | 20" | | 22" | | | 24" |
| item No. | Description | rky. | Wt. | Retail | Wt. | Retail | Wt. | Retail | Wt. | Retail |
| SDDT12 | 12" Chimney Pipe - Galvalume | 1 | 16 lbs. | \$734.21 | 16 lbs. | \$847.16 | 16 lbs. | \$1,362.24 | 16 lbs. | \$1,120.05 |
| SDDT12SS | 12" Chimney Pipe - Stainless | 1 | 16 lbs. | 847.16 | 16 lbs. | 974.24 | 16 lbs. | 1,030.72 | 16 lbs. | 1,129.55 |
| SDDT18 | 18" Chimney Pipe - Galvalume | 1 | 23 lbs. | 847.16 | 23 lbs. | 960.12 | 23 lbs. | 1,016.60 | 23 lbs. | 1,115.43 |
| SDDT18SS | 18" Chimney Pipe - Stainless | 1 | 23 lbs. | 974.24 | 23 lbs. | 1,101.31 | 23 lbs. | 1,171.91 | 23 lbs. | 1,284.86 |
| SDDT24 | 24" Chimney Pipe - Galvalume | 1 | 29.6 lbs. | 960.12 | 50 lbs. | 1,073.07 | 29.6 lbs. | 1,575.24 | 29.6 lbs. | 1,228.39 |
| SDDT24SS | 24" Chimney Pipe - Stainless | 1 | 29.6 lbs. | 1,101.31 | 50 lbs. | 1,242.51 | 29.6 lbs. | 1,270.75 | 29.6 lbs. | 1,411.94 |
| SDDT36 | 36" Chimney Pipe - Galvalume | 1 | 42.7 lbs. | 1,073.07 | 65 lbs. | 1,129.55 | 42.7 lbs | 1,186.03 | 42.7 lbs. | 1,341.34 |
| SDDT36SS | 36" Chimney Pipe - Stainless | 1 | 42.7 lbs. | 1,228.39 | 42.7 lbs. | 1,298.98 | 42.7 lbs. | 1,369.58 | 42.7 lbs. | 1,553.13 |
| Elbows | | | | | | | | | | |
| SDDTE15 | 15° Elbow - Galvalume | 1 | 19.4 lbs. | \$1,016.60 | 19.4 lbs. | \$1,073.07 | 19.4 lbs. | \$1,101.31 | 19.4 lbs. | \$1,482.54 |
| SDDTE15SS | 15° Elbow - Stainless | 1 | 19.4 lbs. | 1,228.39 | 19.4 lbs. | 1,284.86 | 19.4 lbs. | 1,341.34 | 19.4 lbs. | 1,200.15 |
| SDDTE30 | 30° Elbow - Galvalume | 1 | 19 lbs. | 1,073.07 | 19 lbs. | 1,101.31 | 19 lbs. | 1,157.79 | 19 lbs. | 1,228.39 |
| SDDTE30SS | 30° Elbow - Stainless | 1 | 19 lbs. | 1,524.89 | 19 lbs. | 1,553.13 | 19 lbs. | 1,623.73 | 19 lbs. | 1,722.57 |
| SDDTES | Elbow Strap | 1 | 3 lbs. | 203.32 | 3 lbs. | 208.97 | 3 lbs. | 214.61 | 3 lbs. | 220.26 |
| Supports, Tee | s, Caps and Accessories | | | | | | | | | |
| SDDTAP | Anchor Plate | 1 | 7.4 lbs. | \$440.53 | 7.4 lbs. | \$497.00 | 7.4 lbs. | \$525.24 | 7.4 lbs. | \$581.72 |
| SDDTAPD | Anchor Plate w/Damper | 1 | 17 lbs. | 1,200.15 | 17 lbs. | 1,341.34 | 17 lbs. | 1,411.94 | 17 lbs. | 1,482.54 |
| SDDTFRS | Firestop Radiation Shield | 1 | 22 lbs. | 575.07 | 3 lbs. | 480.06 | 34 lbs. | 508.30 | N/A | 536.54 |
| SDDTIS | Attic Insulation Shield | 1 | 15.6 lbs. | 731.38 | 15.6 lbs. | 731.38 | 15.6 lbs. | 731.38 | 15.6 lbs. | 759.62 |
| SD18DTRRS | Roof Radiation Shield 18"-24" | 1 | 7.4 lbs. | 188.91 | - | - | - | - | - | - |
| SDDTCTF | Chase Top Flashing | 1 | 18 lbs. | 287.69 | 14 lbs. | 211.95 | N/A | 211.79 | N/A | 211.79 |
| SDDTSC | Storm Collar | 1 | 4.3 lbs. | 98.84 | 4.3 lbs. | 104.48 | 4.3 lbs. | 110.13 | 4.3 lbs. | 220.37 |
| SD20DTFF | Flat Flashing Tall Cone | 1 | - | - | 6 lbs. | 339.29 | - | - | - | - |
| SDDTVC | Chimney Cap | 1 | 10.5 lbs. | 703.15 | 10.5 lbs. | 731.38 | 10.5 lbs. | 731.38 | 10.5 lbs. | 759.62 |
| SDDTT | Tee w/Cap - Galvalume | 1 | 9.5 lbs. | 3,455.71 | N/A | 3,958.36 | N/A | 4,058.89 | N/A | 4,209.68 |
| SDDTFC | Finishing Collar | 1 | N/A | 386.74 | N/A | 444.75 | N/A | 511.35 | N/A | 588.70 |
| SDDTTSS | Tee w/Cap - Stainless | 1 | 10 lbs. | 3,556.24 | 64 lbs. | 4,058.89 | N/A | 4,159.42 | N/A | 4,310.21 |
| SDDTWS | Wall Strap | 1 | 6.2 lbs. | 259.80 | 6.2 lbs. | 265.44 | 6.2 lbs. | 271.09 | 6.2 lbs. | 276.74 |

Wood Chimney & Pipe

M & G Dura-Vent

DVL Close Clearance Connector

DVL double-wall stovepipe is engineered for enhanced safety and superior stove performance. The DVL double-wall air insulated design is made to reduce clearance to combustibles. DVL improves stove performance by maintaining high flue gas temperatures for a strong, steady draft.

- Available in sizes 6", 7"* and 8" diameters
- Durable .012" type 430 stainless steel inner liner
- Drip-free design, no cutting or crimping
- 6" clearance to walls, 8" clearance to ceilings
- U.L. listed to 2100° F
- 25-year warranty

DVL Close Clearance Connector

Double wall close clearance connector stovepipe is available in 6", 7"* and 8" diameters for installation with minimum clearance to combustibles (6" to walls, 8" to ceilings). DVL is constructed with a stainless steel inner wall for long lasting performance and safety. For mobile home installations, follow the appliance manufacturer's installation instructions.

DVL Adjustable Length

Used whenever fixed lengths of DVL are not appropriate because of interior obstructions. There is approximately 3" of adjustment on the 6" length and 7" of adjustment on the 12" length of pipe. All pieces must have a minimum 1" overlap with all connecting pipe.

DVL Telescoping Length

Allows one piece installation from stove to ceiling support box with close clearance connector. Available in 29"-48" and 40"-68" extensions. Easy to install; no cutting required.

DVL Close Clearance Adapter

This stainless steel close clearance adapter is the only part that will allow for a connection from double wall DVL to DuraPlus for a through-the-wall or ceiling support installation. Pipe cannot attach properly without this part.

DVL Oval to Round Adapter

Used on appliances with oval flue collars and allows adaption to round pipe.

DVL Increaser

To increase from a smaller appliance flue outlet to larger diameter chimney. Must be used with a close clearance adapter when connecting to the support box.

DVL Adapter Section

Connects DVL pipe to the appliance flue outlet. The damper is optional. To be used as a stove adapter.

DVL Elbows

Offsets obstructions as needed and angles DVL pipe towards the chimney's thimble or the appliance flue outlet. Elbows are not adjustable. 90° elbow not recommended for rear exit appliances.

DVL Tee

Tee comes with convenient clean-out cap. For use with rear exit appliances.





Length



DVL Adjustable Length



DVL Telescoping Length

For same day shipping, place order by: 1pm (CO), 2pm (CA, WA) and 11am (MN, TX). Give us a call at 1-800-682-9722

Stock: Y = Stock, N or * = Non-Stock, LTSD = Limited to Stock on Hand

M & G Dura-Vent

6" DVL Close Clearance Connector (6" I.D. - 7" O.D.)



| 6" DVL Doub | le Wall Lengths | | | | |
|--------------|---------------------------------------|------|---------|----------|---------|
| Item No. | Description | Pkg. | Wt. | Retail | Stocked |
| SD6DVL48 | 48" Length | 1 | 12 lbs. | \$290.11 | Υ |
| SD6DVL24 | 24" Length | 1 | 7 lbs. | 188.69 | Υ |
| SD6DVL18 | 18" Length | 1 | 5 lbs. | 136.21 | Υ |
| SD6DVL12 | 12" Length | 1 | 4 lbs. | 114.58 | Υ |
| SD6DVL06 | 6" Wall Length | 1 | 2 lbs. | 107.19 | Υ |
| SD6DVL12ADJ | 12" Adjustable Length (7" Adjustment) | 1 | 4 lbs. | 142.29 | Υ |
| SD6DVL6ADJ | 6" Adjustable Length (3" Adjustment) | 1 | 2 lbs. | 116.50 | Υ |
| SD6DVL68TA | 40"-68" Telescoping Length | 1 | 18 lbs. | 456.11 | Υ |
| SD6DVL46TA | 29"-48" Telescoping Length | 1 | 13 lbs. | 343.77 | Υ |
| 6" DVL Adapt | ters and Increasers | | | | |
| SD6DVLORAD | Oval to Round Adapter | 1 | 5 lbs. | \$240.91 | N |
| SD6DVLADT | DVL/DuraBlack Chimney Adapter w/Trim | 1 | 2 lbs. | 120.22 | Υ |
| SD6DVLADC | Chimney Adapter | 6 | 2 lbs. | 65.59 | Υ |
| SD6DVLADWD | Adapter/Damper Section | 1 | 3 lbs. | 138.66 | Υ |
| SD5DVLX6 | Increaser 5"-6" | 1 | 3 lbs. | 177.27 | N |
| 6" DVL Doub | le Wall Tees and Elbows | | | | |
| SD6DVLT | Black Tee | 1 | 5 lbs. | \$193.44 | Υ |
| SD6DVLE45 | 45° Black Elbow | 1 | 3 lbs. | 149.40 | Υ |
| SD6DVLE90 | 90° Black Elbow | 1 | 4 lbs. | 223.83 | Υ |



Oval to Round Adapter



Increaser



Adapter Section

7" DVL Close Clearance Connector (7" I.D. - 8" O.D.)

| 7" DVL Doubl | e Wall Lengths | | | | |
|--------------|---------------------------------------|------|---------|----------|---------|
| New Item No. | Description | Pkg. | Wt. | Retail | Stocked |
| SD7DVL48 | 48" Length | 1 | 13 lbs. | \$339.39 | N |
| SD7DVL24 | 24" Length | 1 | 7 lbs. | 240.19 | N |
| SD7DVL18 | 18" Length | 1 | 6 lbs. | 236.79 | N |
| SD7DVL12 | 12" Length | 1 | 4 lbs. | 152.33 | N |
| SD7DVL06 | 6" Wall Length | 1 | 3 lbs. | 239.27 | N |
| SD7DVL12ADJ | 12" Adjustable Length (7" Adjustment) | 1 | 4 lbs. | 164.96 | N |
| SD7DVL6ADJ | 6" Adjustable Length (3" Adjustment) | 1 | 3 lbs. | 177.04 | N |
| SD7DVL68TA | 40"-68" Telescoping Length | 1 | 21 lbs. | 487.28 | N |
| SD7DVL46TA | 29"-48" Telescoping Length | 1 | 15 lbs. | 367.02 | N |
| 7" DVL Adapt | ers and Increasers | | | | |
| SD7DVLADT | DVL/DuraBlack Chimney Adapter w/Trim | - | - | \$302.24 | N |
| SD7DVLADC | Chimney Adapter | 6 | 3 lbs. | 157.42 | N |
| SD7DVLADWD | Adapter/Damper Section | 1 | 4 lbs. | 166.48 | N |
| SD7DVLAD | Adapter Section without Damper | 1 | 2 lbs. | 127.69 | N |
| SD6DVLX7 | Increaser 6"-7" | 1 | 3 lbs. | 169.59 | N |
| 7" DVL Doubl | e Wall Tees and Elbows | | | | |
| SD7DVLT | Black Tee | 1 | 6 lbs. | \$472.24 | N |
| SD7DVLE45 | 45° Black Elbow | 1 | 4 lbs. | 184.38 | N |
| SD7DVLE90 | 90° Black Elbow | 1 | 5 lbs. | 273.09 | N |



90° Elbow



45° Elbow



For same day shipping, place order by: 1pm (CO), 2pm (CA, WA) and 11am (MN, TX). Give us a call at 1-800-682-9722

500

Wood Chimney & Pipe

M & G Dura-Vent

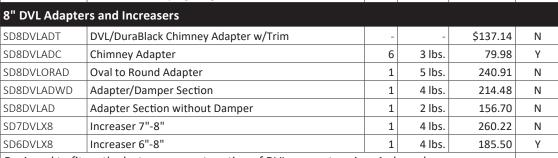
8" DVL Close Clearance Connector (8" I.D. - 9" O.D.)



| 8" DVL Double | Wall Lengths | | | | |
|---------------|---------------------------------------|------|---------|----------|---------|
| Item No. | Description | Pkg. | Wt. | Retail | Stocked |
| SD8DVL48 | 48" Length | 1 | 15 lbs. | \$391.08 | Υ |
| SD8DVL24 | 24" Length | 1 | 2 lbs. | 241.57 | Υ |
| SD8DVL18 | 18" Length | 1 | 7 lbs. | 223.89 | Υ |
| SD8DVL12 | 12" Length | 1 | 5 lbs. | 173.00 | Υ |
| SD8DVL06 | 6" Length | 1 | 3 lbs. | 151.85 | N |
| SD8DVL12ADJ | 12" Adjustable Length (7" Adjustment) | 1 | 5 lbs. | 200.52 | Υ |
| SD8DVL6ADJ | 6" Adjustable Length (3" Adjustment) | 1 | 3 lbs. | 166.18 | N |
| SD8DVL68TA | 40"-68" Telescoping Length | 1 | 23 lbs. | 544.10 | Υ |
| SD8DVL46TA | 29"-48" Telescoping Length | 1 | 17 lbs. | 451.63 | Υ |
| | | | | | |



Oval to Round Adapter





Increaser

Designed to fit on the last upper most section of DVL connector pipe. A close clearance adapter must be used.

| TO SMERS. | 00 |
|-----------|----|
| | |
| | |

Adapter Section

| 8" DVL Double | Wall Tees and Elbows | | | | |
|---------------|----------------------|---|--------|----------|---|
| SD8DVLT | Black Tee | 1 | 7 lbs. | \$326.61 | N |
| SD8DVLE45 | 45° Black Elbow | 1 | 5 lbs. | 212.35 | Υ |
| SD8DVLE90 | 90° Black Elbow | 1 | 6 lbs. | 303.27 | N |



90° Elbow



45° Elbow



M & G Dura-Vent

Dura-Black Single Wall Black Pipe

DuraventMember of & M&G Group

Dura-Black single-wall, 24-gauge drip free black stovepipe features die-formed end fittings and adjustable lengths that eliminate cutting and crimping. 18" clearance to combustibles required for single wall stovepipe. Warranted for a period of five years from installation.

Single Wall Length

To calculate the installed length, subtract 1-1/4" from the "B" measurement (reference the Simpson Dura-Vent brochure at the end of the section). "B" length is overall height of the pipe length.



Single Wall Length

Slip Connector

Connects Dura-Black pipe to ceiling support box or wall thimble. Allows 10 inches of adjustment for an easy, drip-free installation without cutting the pipe. Required for proper connection of pipe.



For offsetting Dura-Black stovepipe. Elbows are not adjustable.

Tee

Use the Dura-Black tee for a drip-free 90° turn with rear exit appliances. Includes clean-out cap.



Tee

Stovetop Adapter

Suitable for appliance flue outlets from the size specified to 1/8" smaller inside diameter.

Double Skirted Stovetop Adapter

Adapts appliance flue outlets from the size specified to 3/8" smaller inside diameter.



90° Elbow

Increaser

To increase from smaller appliance flue outlet to a larger diameter chimney.

Trim Collar

Use to trim pipe at ceiling support box or wall thimble.

Oval to Round Adapter

The bottom end ovals easily to connect to the oval flue outlet of the appliance.



Slip Connector

Damper Section

A short pipe section with the damper conveniently pre-installed.

6"-8" Slip Increaser

Adapts from 6" Dura-Black to 8" Dura/Plus neatly at the ceiling support box or wall thimble. No slip connector needed.



Double Skirted Stovetop Adapter



Stovetop Adapter



45° Elbow



Damper Section



Slip Increaser

900

Wood Chimney & Pipe

200

M & G Dura-Vent

5"-7" Dura-Black Single Wall Black Pipe

To calculate the installed lengths, subtract 1-1/4" from each length of chimney

| 5" Dura-Black Sin | gle Wall Accessories | | | | |
|-------------------|---------------------------------|------|--------|----------|---------|
| Item No. | Description | Pkg. | Wt. | Retail | Stocked |
| SD5DBKADSL | Snap-Lock Adapter w/Trim | 1 | 1 lb. | \$150.97 | N |
| 6" Dura-Black Sin | gle Wall Pipe | | | | |
| SD6DBK48 | 48" Length | 1 | 8 lbs. | \$95.16 | Υ |
| SD6DBK24 | 24" Length | 1 | 4 lbs. | 56.45 | Υ |
| SD6DBK12 | 12" Length | 1 | 3 lbs. | 50.43 | Υ |
| 6" Dura-Black Sin | gle Wall Accessories | | | | |
| SD6DBKSC | 14" Black Slip Connector | 1 | 3 lbs. | \$75.37 | Υ |
| SD6DBKE45 | 45° Black Elbow | 1 | 2 lbs. | 50.83 | Υ |
| SD6DBKE90 | 90° Black Elbow | 1 | 2 lbs. | 63.86 | Υ |
| SD6DBKT | Black Tee with Clean-Out Cap | 1 | 3 lbs. | 148.71 | N |
| SD6DBKAD | Stovetop Adapter | 1 | 1 lb. | 45.05 | Υ |
| SD6DBKADDB | Double Skirted Stovetop Adapter | 1 | 2 lbs. | 66.11 | Υ |
| SD5DBKX6 | Increaser 5"-6" | 1 | 2 lbs. | 64.47 | N |
| SD6DBKTC | Trim Collar | 1 | 1 lb. | 29.65 | Υ |
| SD6DBKADOR | Round to Oval Adapter | 1 | 3 lbs. | 53.73 | Υ |
| SD6DBKDS | Damper Section | 1 | 2 lbs. | 82.99 | Υ |
| SD6DVLADC | DVL/Dura Black Chimney Adapter | 6 | 2 lbs. | 65.59 | Υ |
| SD6DBKADSL | Snap-Lock Adapter w/Trim | 1 | 1 lb. | 114.61 | Υ |
| 7" Dura-Black Sin | gle Wall Pipe | | | | |
| SD7DBK48 | 48" Length | 1 | 9 lbs. | \$106.22 | N |
| SD7DBK24 | 24" Length | 1 | 5 lbs. | 73.39 | N |
| SD7DBK12 | 12" Length | 1 | 3 lbs. | 57.46 | N |
| 7" Dura-Black Sin | gle Wall Accessories | | | | |
| SD7DBKSC | 14" Black Slip Connector | 1 | 3 lbs. | \$107.03 | N |
| SD7DBKE45 | 45° Black Elbow | 1 | 3 lbs. | 100.75 | N |
| SD7DBKE90 | 90° Black Elbow | 1 | 3 lbs. | 119.64 | N |
| SD7DBKT | Black Tee with Clean-Out Cap | 1 | 5 lbs. | 346.31 | N |
| SD7DBKAD | Stovetop Adapter | 1 | 2 lbs. | 94.45 | N |
| SD7DBKADDB | Double Skirted Stovetop Adapter | 1 | 2 lbs. | 138.52 | N |
| SD6DBKX7 | Increaser 6"-7" | 1 | 2 lbs. | 70.95 | N |
| SD7DBKTC | Trim Collar | 1 | 1 lb. | 75.55 | N |
| SD7DBKADOR | Round to Oval Adapter | 1 | 3 lbs. | 113.33 | N |
| SD7DBKDS | Damper Section | 1 | 3 lbs. | 114.61 | N |
| SD7DVLADC | DVL/Dura Black Chimney Adapter | 6 | 3 lbs. | 157.42 | N |
| SD7DBKADSL | Snap-Lock Adapter w/Trim | 1 | 2 lbs. | 170.83 | N |





Stovetop Adapter



Oval to Round Adapter



Damper Section



Slip Increaser

M & G Dura-Vent

8" and 10" Dura-Black Single Wall Black Pipe



To calculate the installed lengths, subtract 1-1/4" from each length of chimney pipe.

| 8" DuraBlack Sin | gle Wall Pipe | | | | |
|------------------|-----------------------------------|------|---------|----------|---------|
| Item No. | Description | Pkg. | Wt. | Retail | Stocked |
| SD8DBK48 | 48" Length | 1 | 10 lbs. | \$107.39 | Υ |
| SD8DBK24 | 24" Length | 1 | 5 lbs. | 65.88 | Υ |
| SD8DBK12 | 12" Length | 1 | 4 lbs. | 52.03 | Υ |
| 8" DuraBlack Sin | gle Wall Accessories | | | | |
| SD8DBKSC | Black Slip Connector Without Trim | 1 | 3 lbs. | \$90.91 | Υ |
| SD8DBKE45 | 45° Black Elbow | 1 | 3 lbs. | 60.77 | Υ |
| SD8DBKE90 | 90° Black Elbow | 1 | 4 lbs. | 83.46 | Υ |
| SD8DBKTSS | Black Tee with Clean-Out Cap | 1 | 5 lbs. | 301.59 | N |
| SD8DBKAD | Stovetop Adapter | 1 | 2 lbs. | 62.45 | N |
| SD8DBKADDB | Double Skirted Stovetop Adapter | 1 | 2 lbs. | 67.72 | N |
| SD7DBKX8 | Increaser 7"-8" | 1 | 2 lbs. | 107.03 | N |
| SD8DBKTC | Trim Collar | 1 | 1 lb. | 47.23 | Υ |
| SD8DBKADOR | Round to Oval Adapter | 1 | 3 lbs. | 63.96 | N |
| SD8DBKDS | Damper Section | 1 | 4 lbs. | 106.22 | N |
| SD6DBKXS8 | Slip Increaser 6"-8" | 1 | 4 lbs. | 98.57 | Υ |
| SD8DBKADSL | Snap-Lock Adapter | 1 | 2 lbs. | 140.51 | Υ |
| 10" DuraBlack Si | ngle Wall Pipe | | | | |
| SD10DBK24 | 24" Length | 1 | 7 lbs. | \$150.97 | N |
| SD10DBK12 | 12" Length | 1 | 4 lbs. | 125.94 | N |
| 10" DuraBlack S | ingle Wall Accessories | | | | |
| SD10DBKSC | 14" Black Slip Connector | 1 | 5 lbs. | \$115.43 | N |
| SD10DBKE45 | 45° Black Elbow | 1 | 3 lbs. | 150.97 | N |
| SD10DBKE90 | 90° Black Elbow | 1 | 5 lbs. | 201.49 | N |
| SD10DBKT | Black Tee with Clean-Out Cap | 1 | 7 lbs. | 78.71 | N |
| SD10DBKADDB | Double Skirted Stovetop Adapter | 1 | 2 lbs. | 97.32 | N |
| SD8DBKX10 | Increaser 8"-10" | 1 | 3 lbs. | 157.42 | N |
| SD10DBKTC | Trim Collar | 1 | 1 lb. | 78.71 | N |



Double Skirted Stovetop Adapter



Increaser



Trim Collar



Oval to Round Adapter



Damper Section



Slip Increaser

200

M & G Dura-Vent

DuraChimney II Double Wall Chimney

100

DuraChimney II is a double-wall, air-cooled chimney system for use with masonry fireplaces which burn wood, oil, coal or gas. DuraChimney II is designed to stay cool on the outside, to provide a hot draft on the inside and to provide a fire-safe design that protects both the chimney and the building. The double-wall, air-cooled design allows the chimney to expand both radially and lengthwise under high temperatures.

- Available in 10", 12", 14" and 16" diameters.
- Durable .016" type 430 stainless steel liner.
- Unitized pipe sections. No field assembly of inners and outers required
- 2" clearance to combustibles.
- Limited lifetime warranty.
- UL Listed to UL 103 and ULC S604 standards.

Single Wall Length - To calculate the installed length, subtract 1-1/2" from the "B" measurement (reference the Simpson Dura-Vent brochure at the end of the section). "B" length is overall height of the pipe length.

Elbows - For offsetting DuraChimney II stovepipe. Offsets greater than 30° are not allowed. Elbows are not adjustable.

Supplementary Support - Use to help support weight of DuraChimney II. Supports a maximum of 25' of chimney. Use additional Supplementary Supports as needed.

Stabilizer - Use to hold DuraChimney II in place. Use inside chase enclosures to stabilize chimney installation. Refer to fireplace manufacturer for additional requirements on use of Stablilizer.

Anchor Plate - Use as a starter section for DuraChimney II. Bolts directly to fireplace outlet.

Anchor Plate with Damper - Use as a starter section for DuraChimney II. Bolts directly to fireplace outlet. Damper section allows chimney to be closed when fireplace is not in use. Includes chain and lintel hook.

Firestop - Use in ceiling/floor penetrations above fireplace. Firestop is not required when passing through the roof. Fits on underside of ceiling.

Attic Insulation Shield - Use in all installations that pass through an attic to prevent insulation and debris from accumulating near the chimney, unless chimney is enclosed through attic. Consists of two parts - collar and base.

Roof Radiation Shield - Required at top of chase enclosure or where chimney passes through the roof. Roof Radiation Shield is not required if chimney is unenclosed in the attic. Four plates (included) make up on shield.

Chase Top Flashing - Encloses the top of a chase while providing a ventilation air passage to the chase. Includes spacer clips.

Chimney Cap - Used to terminate chimney system. Required on all installations. Slides over previous section of DuraChimney II pipe to allow for chimney height adjustment. Include spark arrestor.

Storm Collar - Use to help prevent rain from entering chase. Use with a flashing and chimney cap.

Wall Strap - Use to support and to stabilize the chimney in interior or exterior installations to ensure a 2" clearance. Wall Straps are required every 8' on exterior of building only.

> For same day shipping, place order by: 1pm (CO), 2pm (CA, WA) and 11am (MN, TX). Give us a call at 1-800-682-9722 Stock: Y = Stock, N or * = Non-Stock, LTSD = Limited to Stock on Hand

M & G Dura-Vent

DuraChimney II 10" Thru 16" Double Wall Chimney



| DuraChimney I | l Pipe | | | | | | | | | |
|---------------|-----------------------------|---------|---------|-------------|----------|----------|---------|----------|---------|----------|
| For stock | k status, please visit orde | er.aes4 | home.co | m or call 8 | 00-682-9 | 722 | | | | |
| | | | 1 | 10" | 1 | 2" | 1 | 4" | 1 | 6" |
| Item No. | Description | Pkg. | Wt. | Retail | Wt. | Retail | Wt. | Retail | Wt. | Retail |
| SDDCA12 | 12" Chimney Pipe | 1 | 6 lbs. | \$239.27* | 10 lbs. | \$166.88 | 9 lbs. | \$184.14 | 10 lbs. | \$207.16 |
| SDDCA18 | 18" Chimney Pipe | 1 | 8 lbs. | 184.14 | 10 lbs. | 198.52 | 12 lbs. | 215.79 | 13 lbs. | 256.07 |
| SDDCA36 | 36" Chimney Pipe | 1 | 12 lbs. | 279.08* | 21 lbs. | 304.98 | 24 lbs. | 356.77 | 28 lbs. | 399.93 |
| SDDCA48 | 48" Chimney Pipe | 1 | 18 lbs. | 319.36 | 24 lbs. | 356.77 | 24 lbs. | 382.66 | 31 lbs. | 415.75 |
| DuraChimney I | l Accessories | | | | | | | | | |
| SDDCAE15 | 15° Elbow | 2 | 4 lbs. | \$535.21* | 4 lbs. | \$333.75 | 10 lbs. | \$365.41 | 5 lbs. | \$566.70 |
| SDDCAE30 | 30° Elbow | 2 | 4 lbs. | 299.22* | 5 lbs. | 333.74 | 10 lbs. | 365.40 | 12 lbs. | 399.93 |
| SDDCASS | Supplementary Support | 1 | 6 lbs. | 275.32* | 5 lbs. | 314.82 | 6 lbs. | 189.89 | 6 lbs. | 327.42 |
| SDDCAST | Stabilizer | 1 | 3 lbs. | 115.21* | 5 lbs. | 107.03 | 3 lbs. | 88.15 | 5 lbs. | 176.30 |
| SDDCAAP | Anchor Plate | 1 | 14 lbs. | 535.21* | 12 lbs. | 491.12 | 15 lbs. | 387.27 | 17 lbs. | 566.70 |
| SDDCAAPD | Anchor Plate w/Damper | 1 | 8 lbs. | 1,196.34* | 27 lbs. | 831.50 | 19 lbs. | 906.31 | 26 lbs. | 963.85 |
| SDDCAFS | Firestop | 1 | 4 lbs. | 87.75* | 4 lbs. | 92.07 | 1 lb. | 100.70 | 5 lbs. | 105.02 |
| SDDCAIS | Attic Insulation Shield | 1 | 12 lbs. | 673.26* | 5 lbs. | 684.76 | 12 lbs. | 713.54 | 12 lbs. | 719.29 |
| SDDCARRS | Roof Radiation Shield | 1 | 4 lbs. | 83.44* | 10 lbs. | 157.42 | 4 lbs. | 99.58 | 4 lbs. | 472.24 |
| SDDCACTF | Chase Top Flashing | 1 | 2 lbs. | 346.31* | 4 lbs. | 409.27 | 15 lbs. | 290.59 | 15 lbs. | 692.61 |
| SDDCAVC1 | Chimney Cap | 1 | 16 lbs. | 481.92* | 18 lbs. | 489.12 | 23 lbs. | 572.55 | 24 lbs. | 655.99 |
| SDDCASC | Storm Collar | 1 | 2 lbs. | 58.98* | 2 lbs. | 58.98 | 3 lbs. | 63.30 | 3 lbs. | 63.30 |
| SDDCAWS | Wall Strap | 1 | 5 lbs. | 182.70* | 5 lbs. | 187.02 | 7 lbs. | 192.77 | 7 lbs. | 287.04 |



Anchor Plate

Roof Radiation

Shield



30° Elbow





Pipe Length



Anchor Plate w

Damper

Attic Insulation Shield



Elbow Strap

For same day shipping, place order by: 1pm (CO), 2pm (CA, WA) and 11am (MN, TX). Give us a call at 1-800-682-9722

Chimney Cap

900

Wood Chimney & Pipe

200

"Reliance Liner" by American Hearth

Reducers/increasers



| American Hea | rth Products "Reliance" Reducer/Increasers | | | | |
|-----------------|--|-------------|-------------|----------------|---------|
| American Heart | h Products "Reliance Liner" brand, matte black, 24 | l-gauge. Or | ne piece, s | pun. Attractiv | /e, |
| durable and red | uires less space than tapered reducers. | | | | |
| Item No. | Description | Pkg. | Wt. | Retail | Stocked |
| RM3X6BLK | 3" x 6" Reducer/Increaser | 1 | 4 lbs. | \$37.00 | Υ |
| RM3X8BLK | 3" x 8" Reducer/Increaser | 1 | 5 lbs. | 42.00 | Υ |
| RM4X6BLK | 4" x 6" Reducer/Increaser | 1 | 6 lbs. | 35.00 | Υ |
| RM4X8BLK | 4" x 8" Reducer/Increaser | 1 | 7 lbs. | 38.00 | Υ |
| RM5X6BLK | 5" x 6" Reducer/Increaser | 1 | 7 lbs. | 21.00 | N |
| RM6X7BLK | 6" x 7" Reducer/Increaser | 1 | 8 lbs. | 29.00 | Υ |
| RM6X8BLK | 6" x 8" Reducer/Increaser | 1 | 10 lbs. | 35.00 | Υ |
| RM6X9BLK | 6" x 9" Reducer/Increaser | 1 | 10 lbs. | 37.00 | N |
| RM6X10BLK | 6" x 10" Reducer/Increaser | 1 | 11 lbs. | 34.00 | N |
| RM8X10BLK | 8" x 10" Reducer/Increaser | 1 | 11 lbs. | 27.00 | Υ |
| RM9X10BLK | 9" x 10" Reducer/Increaser | 1 | 11 lbs. | 25.00 | N |



Reliance Reducer/ Increaser

"Reliance Liner" by American Hearth

Single Wall Pipe Baffles

Single Wall Pipe Baffles

A 24-gauge, matte black baffle covering half the circumference of a single wall flue. Screw-mounted to the flue with welded brackets which maintain 1" air space between the flue and the baffle. Other lengths, multiple and single wall baffles available by special order; contact AES Inside Sales for pricing. To determine the reduced clearance with the pipe baffle, please consult the appliance manufacturer.

| Item No. | Description | Retail | Stocked |
|----------|-------------|---------|---------|
| RM612PB | 6" x 12" | \$40.00 | Υ |
| RM618PB | 6" x 18" | 42.00 | N |
| RM624PB | 6" x 24" | 46.00 | Υ |
| RM636PB | 6" x 36" | 54.00 | Υ |
| RM648PB | 6" x 48" | 62.00 | Υ |
| RM660PB | 6" x 60" | 71.00 | Υ |
| RM672PB | 6" x 72" | 85.00 | Υ |
| RM812PB | 8" x 12" | 43.00 | Υ |
| RM824PB | 8" x 24" | 49.00 | Υ |
| RM836PB | 8" x 36" | 60.00 | Υ |
| RM848PB | 8" x 48" | 67.00 | Υ |
| RM860PB | 8" x 60" | 73.00 | Υ |
| RM872PB | 8" x 72" | 84.00 | Υ |



U.S. Fireplace Products

Chimney Dampers

Seal Tight Damper

Damper seals in your heat and air conditioning and seals out animals, birds and insects. Constructed of stainless steel and aluminum components so damper will never rust or corrode. Damper is lined with a gasket to provide the tightest possible seal and is backed by a Lifetime Warranty. Damper comes with 30' of stainless steel cable and hardware pack.

| Item No. | Frame Size | Minimum Inside Flue Size | Maximum Inside Flue Size | Retail | Stocked |
|----------|------------|--------------------------|--------------------------|----------|---------|
| US88SD | 8" x 8" | 6-3/4" x 6-3/4" | 9" x 9" | \$347.00 | Υ |
| US817SD | 8" x 17" | 6-1/4" x 14-1/2" | 8-3/4" x 16-3/4" | 387.00 | Υ |
| US913SD | 9" x 13" | 6-1/2" x 10-1/2" | 9" x 12-3/4" | 348.00 | Υ |
| US1216SD | 12" x 16" | 9-1/4" x 13" | 11-3/4" x 15-1/2" | 455.00 | Υ |
| US1313SD | 13" x 13" | 10-1/8" x 10-1/8" | 12-3/4" x 12-3/4" | 365.00 | Υ |
| US1318SD | 13" x 18" | 9-5/8" x 15" | 12-3/4" x 17-1/2" | 433.00 | Υ |
| US1818SD | 18" x 18" | 15" x 15" | 17-3/4" x 17-3/4" | 566.00 | Υ |

| Accessories | | i i | |
|-------------|--|---------|---|
| USSDHRDWRE | Seal Tight Hardware Pack (Includes Chain Assembly, Bracket, Nail Anchors, Tube of Adhesive, Allen Wrench & Instruction Sheet, 30' Cable) | \$62.00 | Υ |
| USSDINSTALL | Seal Tight Installation Pack (Includes Chain Assembly, Bracket, Nail Anchors, Tube of Adhesive, Allen Wrench & Instruction Sheet) | 34.00 | Υ |
| USSD501 | Seal Tight 50' Cable for 9x13,13x13,12x16 & 13x18 Dampers | 70.00 | Υ |
| USSD502 | Seal Tight 50' Cable for 8x8 Damper | 70.00 | Υ |
| USSD503 | Seal Tight 50' Cable for 8x17 & 18x18 Dampers | 70.00 | Υ |



Wood Chimney & Pipe

U.S. Fireplace Products

Chimney Dampers

U.S. FIREPLACE PRODUCTS,

Energy Top Damper

Energy Top damper is fully gasketed to insure complete seal of the flue. The Energy Top opens as much as 81% higher than other dampers. Its superior design and spring strength opens to a preset height to ensure proper draft. Lifetime warranty. Comes with 30' of stainless cable. For more information visit www.energytop.com

| Item No. | Frame Size | Minimum Inside Flue Size | Maximum Inside Flue Size | Retail | Stocked |
|----------|------------|--------------------------|--------------------------|----------|---------|
| US88ED | 8" x 8" | 6" x 6" | 9" x 9" | \$427.00 | N |
| US817ED | 8" x 17" | 6" x 14" | 9" x 17-1/2" | 533.00 | N |
| US913ED | 9" x 13" | 6" x 9" | 9-1/2" x 12-1/2" | 465.00 | Υ |
| US1313ED | 13" x 13" | 9" x 9" | 12-1/2" x 12-1/2" | 483.00 | Υ |
| US1318ED | 13" x 18" | 9" x 14" | 12-1/2" x 17-1/2" | 584.00 | Υ |
| US1818ED | 18" x 18" | 14" x 14" | 17-1/2" x 17-1/2" | 656.00 | N |

| Access Plates | s | | |
|---------------|---|---------|---|
| US88SR | 8" x 8" Access Plate w/4-Hex Bolts and 4-Flat Washers | \$73.00 | N |
| US817SR | 8" x 17" Access Plate w/4-Hex Bolts and 4-Flat Washers | 79.00 | N |
| US913SR | 9" x 13" Access Plate w/4-Hex Bolts and 4-Flat Washers | 73.00 | N |
| US1216SR | 12" x 16" Access Plate w/4-Hex Bolts and 4-Flat Washers | 84.00 | N |
| US1313SR | 13" x 13" Access Plate w/4-Hex Bolts and 4-Flat Washers | 79.00 | N |
| US1318SR | 13" x 18" Access Plate w/4-Hex Bolts and 4-Flat Washers | 84.00 | N |
| US1818SR | 18" x 18" Access Plate w/4-Hex Bolts and 4-Flat Washers | 104.00 | N |


| Accessories | | | |
|-------------|--|---------|---|
| USED50 | Energy Top 50' Cable for All Sizes | \$37.00 | N |
| USEDHRDWRE | Energy Top Hardware Pack (Includes Chain Assembly, Bracket, Nail Anchors, Tube of Adhesive, Allen Wrench & Instruction Sheet, 30' Cable) | 59.00 | N |
| USEDINSTALL | Energy Top Installation Pack (Includes Chain Assembly, Bracket, Nail Anchors, Tube of Adhesive, Allen Wrench & Instruction Sheet) | 34.00 | N |





"Reliance Liner" by American Hearth

Chimney Hatches



"Reliance Liner" by American Hearth

Stainless Steel Chimney Caps

Stainless Steel chimney caps by Reliance Liner are stackable, taking up less stock space. A removable top allows convenient access for cleaning and installation. Made from both 22 and 24-gauge, 304 stainless steel. Featuring 4 stainless steel bolts for a secure attachment and a 3/4" x 3/4" stainless steel expanded metal screen. Custom sizes are available by special order; please call AES Inside Sales for pricing assistance. Lifetime warranty. California mesh is also available by adding "CA" after the item number, and CA caps are stocked at the West Sacramento, CA warehouse only.





| Item No. | Base Size Tile Dimension | Minimum Outside Tile Dimension | Maximum Outside | Retail | Stocked |
|-----------|------------------------------|--------------------------------|-------------------|---------|---------|
| RM9499 | 9" x 9" | 7-1/2" x 7-1/2" | 9" x 9" | \$84.00 | Υ |
| RM94913 | 9-1/2" x 13-1/2" | 7-1/2" x 11-1/2" | 9-1/2" x 13-1/2" | 94.00 | Υ |
| RM941313 | 13-1/2" x 13-1/2" | 11-1/2" x 11-1/2" | 13-1/2" x 13-1/2" | 103.00 | Υ |
| RM941317 | 13-1/2" x 17-1/2" | 11-1/2" x 15-1/2" | 13-1/2" x 17-1/2" | 113.00 | Υ |
| RM941717 | 17-1/2" x 17-1/2" | 15-1/2" x 15-1/2" | 17-1/2" x 17-1/2" | 135.00 | Υ |
| RM94LEG | Leg Kit For Chimney Caps 4/p | oc Set | | 12.00 | Υ |
| RM94BOLTS | Extra Bolt Bags for RM94 Cap | OS . | | 14.00 | N |

HY-C Chimney Caps

Big Top Multi-Flue

100% 304-stainless steel welded construction chimney cap with 24-gauge removable hood for easy cleaning and scalloped corners and rolled edges that add style and safety. 18-gauge, 3/4" expanded metal mesh, keeps out rain, birds, animals and debris. Standard mesh height is 8". Also features 24-gauge 304 stainless steel base flanges for extra strength in mounting. Tapmark masonry screw anchor attaches to chimney crown. Screws and adhesive are included. Models come fully assembled unless noted "KD", indicating Knocked Down. Lifetime warranty.

Mesh meeting California regulations (18-gauge, 5/8" 100% 304 expanded stainless steel) is available by special order only, please call AES Inside Sales for more information.





Big Top Multi-Flue

| Item No. | Base Size | Hood Size | Rise | Wt. | Retail | Stocked |
|-----------------------------|-----------|-------------------|------|---------|----------|---------|
| HCBT1319 | 13" x 19" | 20-1/4" x 25-1/4" | 8" | 11 lbs. | \$291.99 | N |
| HCBT1426KD (HCBT1426K) | 14" x 26" | 22-1/4" x 34-1/2" | 8" | 15 lbs. | 355.99 | N |
| HCBT1414 | 14" x 14" | 20-1/4" x 20-1/4" | 8" | 10 lbs. | 275.99 | N |
| HCBT1537KD (HCBT1537K) | 15" x 37" | 22-1/4" x 46-1/2" | 8" | 19 lbs. | 419.99 | N |
| HCBT1717 | 17" x 17" | 25-1/4" x 25-1/4" | 8" | 13 lbs. | 307.99 | N |
| HCBT1729KD (HCBT1729K) | 17" x 29" | 22-1/4" x 34-1/2" | 8" | 16 lbs. | 403.99 | N |
| HCBT172910KD (HCBT1729K10W) | 17" x 29" | 22-1/4" x 34-1/2" | 10" | 16 lbs. | 433.99 | N |
| HCBT1741KD (HCBT1741K) | 17" x 41" | 22-1/4" x 46-1/2" | 8" | 20 lbs. | 452.99 | N |
| HCBT172914KD (HCBT1729K14W) | 17" x 29" | 22-1/4" x 34-1/2" | 14" | 16 lbs. | 461.99 | N |
| HCBT174114KD (HCBT1741K14W) | 17" x 41" | 22-1/4" x 46-1/2" | 14" | 20 lbs. | 508.99 | N |

2 lbs.

\$27.99

\$132.99

138.99

146.99

Υ

Ν

Ν

Wood Chimney & Pipe

200

HY-C Chimney Caps

Draft King Single Flue Chimney Covers



An 8" high chimney cap, designed for outside mounting to provide 95% free air space. The free air space creates better draft and the durable construction provides strength to resist the elements. 18-gauge 3/4" expanded mesh is turned inward at the base to allow cover to rest firmly on the tile which closes any opening around the tile. Mesh meeting California regulations (18-gauge, 5/8" 100% 304 expanded stainless steel) is available by special order only, please call AES Inside Sales for more information. Available in all stainless steel or black painted galvanized steel.

| strength. Stain | less steel slotted hex-he | ad bolts. Lifetime warranty. | | | | |
|--|--|--|---|---|--|---------------------------------|
| Item No. | Outside Tile Size | Minimum Outside Tile Size | Maximum Outside Tile Size | Wt. | Retail | Stockea |
| HCSS99U | 9" x 9" | 7-1/2" x 7-1/2" | 9-1/2" x 9-1/2" | 7 lbs. | \$162.99 | Υ |
| HCSS913U | 9" x 13" | 7-1/2" x 11-1/2" | 9-1/2" x 13-1/2" | 8 lbs. | 186.99 | Υ |
| HCSS918U | 9" x 18" | 7-1/2" x 16-1/2" | 9-1/4" x 18-1/4" | 9 lbs. | 236.99 | Υ |
| HCSS1111U | 11" x 11" | 9-3/4" x 9-3/4" | 12" x 12" | 9 lbs. | 211.99 | Υ |
| HCSS1216U | 12" x 16" | 10" x 14" | 12-1/4" x 16-1/4" | 11 lbs. | 285.99 | Υ |
| HCSS1313U | 13" x 13" | 11-1/2" x 11-1/2" | 13-1/2" x 13-1/2 " | 10 lbs. | 261.99 | Υ |
| HCSS1318U | 13" x 18" | 11-1/2" x 16-1/2" | 13-1/4" x 18-1/4" | 11 lbs. | 336.99 | Υ |
| HCSS1515U | 15" x 15" | 13-3/4" x 13-3/4" | 16" x 16" | 12 lbs. | 311.99 | N |
| HCSS1818U | 18" x 18" | 16-1/2" x 16-1/2" | 18" x 18" | 13 lbs. | 361.99 | N |
| | | , , , , , | | O | | Siottea |
| Features a bla | ck powder coat paint fin | ish, 24-gauge single piece ga | alvanized steel hood and 14-gau | ige base for ex | tra strength. | Slotted |
| | | , , , , , , | 0 | · · | 0 | Siottea |
| hex head bolts | s. 7 year warranty. | | | | | |
| | | 7-1/2" x 7-1/2" | 9-1/2" x 9-1/2" | 7 lbs. 8 lbs. | \$103.99 106.99 | Y |
| hex head bolts HCCBO99 | 9" x 9" 9" x 13" | 7-1/2" x 7-1/2" 7-1/2" x 11-1/2" | 9-1/2" x 9-1/2" 9-1/2" x 13-1/2" | 7 lbs. 8 lbs. | \$103.99 106.99 | Υ |
| hex head bolts HCCBO99 HCCBO913 | 9" x 9" 9" x 13" 9" x 18" | 7-1/2" x 7-1/2" 7-1/2" x 11-1/2" 7-1/2" x 16-1/2" | 9-1/2" x 9-1/2" | 7 lbs. | \$103.99 | Y |
| hex head bolts HCCBO99 HCCBO913 HCCBO918 | 9" x 9" 9" x 13" | 7-1/2" x 7-1/2" 7-1/2" x 11-1/2" | 9-1/2" x 9-1/2" 9-1/2" x 13-1/2" 9-1/4" x 18-1/4" | 7 lbs. 8 lbs. 10 lbs. | \$103.99 106.99 113.99 | Y Y Y |
| hex head bolts HCCBO99 HCCBO913 HCCBO918 HCCBO1111 | 9" x 9" 9" x 13" 9" x 18" 11" x 11" | 7-1/2" x 7-1/2" 7-1/2" x 11-1/2" 7-1/2" x 16-1/2" 9-3/4" x 9-3/4" | 9-1/2" x 9-1/2" 9-1/2" x 13-1/2" 9-1/4" x 18-1/4" 12" x 12" | 7 lbs. 8 lbs. 10 lbs. 10 lbs. | \$103.99 106.99 113.99 109.99 | Y Y Y |
| hex head bolts HCCBO99 HCCBO913 HCCBO918 HCCBO1111 HCCBO1216 | 9" x 9" 9" x 13" 9" x 18" 11" x 11" 12" x 16" | 7-1/2" x 7-1/2" 7-1/2" x 11-1/2" 7-1/2" x 16-1/2" 9-3/4" x 9-3/4" 10" x 14" 11-1/2" x 11-1/2" | 9-1/2" x 9-1/2" 9-1/2" x 13-1/2" 9-1/4" x 18-1/4" 12" x 12" 12-1/4" x 16-1/4" | 7 lbs. 8 lbs. 10 lbs. 10 lbs. | \$103.99 106.99 113.99 109.99 125.99 | Y Y Y Y |
| hex head bolts HCCBO99 HCCBO913 HCCBO918 HCCBO1111 HCCBO1216 HCCBO1313 | 9" x 9" 9" x 13" 9" x 18" 11" x 11" 12" x 16" 13" x 13" | 7-1/2" x 7-1/2" 7-1/2" x 11-1/2" 7-1/2" x 16-1/2" 9-3/4" x 9-3/4" 10" x 14" | 9-1/2" x 9-1/2" 9-1/2" x 13-1/2" 9-1/4" x 18-1/4" 12" x 12" 12-1/4" x 16-1/4" 13-1/2" x 13-1/2" | 7 lbs. 8 lbs. 10 lbs. 10 lbs. 12 lbs. 10 lbs. | \$103.99 106.99 113.99 109.99 125.99 115.99 | Y Y Y Y Y |
| hex head bolts HCCBO99 HCCBO913 HCCBO918 HCCBO1111 HCCBO1216 HCCBO1313 HCCBO1318 | 9" x 9" 9" x 13" 9" x 18" 11" x 11" 12" x 16" 13" x 13" 13" x 18" | 7-1/2" x 7-1/2" 7-1/2" x 11-1/2" 7-1/2" x 16-1/2" 9-3/4" x 9-3/4" 10" x 14" 11-1/2" x 11-1/2" 11-1/2" x 16 -1/2" | 9-1/2" x 9-1/2" 9-1/2" x 13-1/2" 9-1/4" x 18-1/4" 12" x 12" 12-1/4" x 16-1/4" 13-1/2" x 13-1/2" 13-1/4" x 18-1/4" | 7 lbs. 8 lbs. 10 lbs. 10 lbs. 12 lbs. 10 lbs. 12 lbs. | \$103.99 106.99 113.99 109.99 125.99 115.99 146.99 | Y Y Y Y Y |
| hex head bolts HCCBO99 HCCBO913 HCCBO918 HCCBO1111 HCCBO1216 HCCBO1313 HCCBO1318 HCCBO1515 | 9" x 9" 9" x 13" 9" x 18" 11" x 11" 12" x 16" 13" x 13" 13" x 18" 15" x 15" | 7-1/2" x 7-1/2" 7-1/2" x 11-1/2" 7-1/2" x 16-1/2" 9-3/4" x 9-3/4" 10" x 14" 11-1/2" x 11-1/2" 11-1/2" x 16-1/2" 13-3/4" x 13-3/4" | 9-1/2" x 9-1/2" 9-1/2" x 13-1/2" 9-1/4" x 18-1/4" 12" x 12" 12-1/4" x 16-1/4" 13-1/2" x 13-1/2" 13-1/4" x 18-1/4" 16" x 16" | 7 lbs. 8 lbs. 10 lbs. 10 lbs. 12 lbs. 12 lbs. 14 lbs. | \$103.99 106.99 113.99 109.99 125.99 115.99 146.99 136.99 | Y Y Y Y Y Y |
| hex head bolts HCCBO99 HCCBO913 HCCBO918 HCCBO1111 HCCBO1216 HCCBO1313 HCCBO1318 HCCBO1515 HCCBO1818 | 9" x 9" 9" x 13" 9" x 18" 11" x 11" 12" x 16" 13" x 13" 13" x 18" 15" x 15" 18" x 18" | 7-1/2" x 7-1/2" 7-1/2" x 11-1/2" 7-1/2" x 16-1/2" 9-3/4" x 9-3/4" 10" x 14" 11-1/2" x 11-1/2" 11-1/2" x 16 -1/2" 13-3/4" x 13-3/4" 16-1/2" x 16-1/2" | 9-1/2" x 9-1/2" 9-1/2" x 13-1/2" 9-1/4" x 18-1/4" 12" x 12" 12-1/4" x 16-1/4" 13-1/2" x 13-1/2" 13-1/4" x 18-1/4" 16" x 16" 18" x 18" | 7 lbs. 8 lbs. 10 lbs. 10 lbs. 12 lbs. 12 lbs. 14 lbs. 15 lbs. | \$103.99 106.99 113.99 109.99 125.99 115.99 146.99 136.99 | Y Y Y Y Y Y Y |

Most fireplaces smoke because the opening is too high. SmokeGuard reduces the fireplace opening. It improves the draft and

SmokeGuard™

easily corrects the problem!

Smoke Guard 4"

Smoke Guard 6"

Smoke Guard 8"

HCSSLK

HCFSGBLK

HCFSGBLK6

HCFSGBLK8



(HCLK4SS) Stainless Legs for Draft King



Before

For same day shipping, place order by: 1pm (CO), 2pm (CA, WA) and 11am (MN, TX). Give us a call at 1-800-682-9722

After

Class. Defined.

Professional design and manufacturing of Chimney caps and shrouds for over 30 years.










Pride.

American Chimney Shroud is proud to offer more than 70 designs of che caps and shrouds, and 14 chimney pot designs, offered in 35 Finishes.



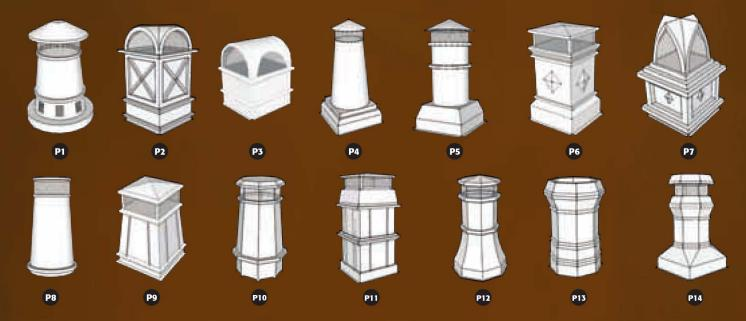


ney Shroud contact marketing@aes4home.com or 800.682.9722



Craftsmanship.*

Chimney Pots can also be used to cover an unsightly metal fireplace termination or used in lieu of a factory rain cap or spark arrestor (check with your local ordinance for proper application with pre-fabricated fireplace systems). Chimney pots are a popular selection for rain caps and spark arrestors for masonry chimneys as well.



All chimney pots available in custom sizes.

| Item# | Standard Size | Base | Overall Height |
|-------|---------------|----------------|----------------|
| P1 | 18" 20" | Round Round | 30" 40" |
| P2 | 20" | Square | 42" |
| P3 | 20″ | Square | 32" |
| P4 | 20" | Square | 46" |
| P5 | 20″ | Square | 40" |
| P6 | 20″ | Square | 36" |
| P7 | 22″ | Square | 42" |
| P8 | 20" | Round | 40" |

| Item# | Standard Size | Base | Overall Heigh |
|-------|---------------|-----------|---------------|
| P9 | 20" | Square | 32" |
| P10 | 18" | Octagonal | 40" |
| | 22" | Octagonal | 48" |
| P11 | 20" | Square | 46" |
| P12 | 22" | Octagonal | 40" |
| P13 | 18" | Octagonal | 32" |
| | 22" | Octagonal | 40" |
| P14 | 18" | Square | 36" |
| | 20" | Square | 40" |
| | 22" | Square | 48" |



Finish.

Our chimney shrouds are offered in a wide variety of colors and finishes for that perfect match. Contact us today to explore our full offering.



Natural Copper Paint Grade



Corten Steel



Green Patina



Stainless Steel



Copper



Freedom Gray Copper





Lead Coated Copper



Galvanized



COMPLETE THIS FORM AND RETURN TO AES TO START YOUR ORDER

Start.

Measuring Guide: Some information is required for proper manufacturing of your chimney cap. See below for information required. Not all information is required.

Chimney Shroud/Cap Worksheet

| DESIGN: | Height: Info and Orde |
|---|--|
| (#1-72) or (P1-P15) | Open Top: (Ex. #1, #2 etc.) |
| Custom (attach image) | Overall Height (20" unless Specified) |
| MATERIAL: *indicates stock gauge/material | Mailbox Style: (Ex. #5, #8 etc.) Overall Height (24" unless specified) |
| Natural Copper: 16 oz.* 20 oz.* 24 oz. 32 oz. | House Style: (Ex. #22, #25 etc.) |
| Patina: 🗆 Green or 🗅 Brown | Vertical Leg/Wall Height(20" unless specified) |
| Stainless Steel: 18 ga. 20 ga. 22 ga. 24 ga* 26 ga. | |
| Paint Grip Steel: 18 ga. 20ga. 22 ga. 24 ga* 26 ga. | BASE DIMENSION: Top mount: |
| Colored Steel. Please specify color | X Before Flange (includes flange if inward) |
| Lead Coated Copper: 16oz 20 oz. | X Including Flange (Flange 1" outward unless specified) |
| Freedom Grey Copper: 16 oz. | Outside Mount: |
| Stucco/Rock/Façade Ready | X Skirt Dimension (Outer dimension of chimney or chase cover) |
| Galv Stainless Copper | X Shroud/Cap Base dimension |
| MOUNTING STYLE | (Inset 1.5" on all sides from skirt, unless specified) |
| Mount: | Flush Mount: X Vertical flange dimension (Outer dimension of chimney or chase cover) |
| Flange outward (1" unless otherwise specified) | |
| Flange inward (2" unless otherwise specified) | Mesh/Screening: |
| Outside Mount: | Galv. (5/8") Stainless Steel (1/3") Copper (5/8") |
| Skirt Length (3" unless otherwise specified) | 45 Degree 90 degree |
| Flush Mount: | TERMINATION/CHIMNEY TYPE: |
| Vertical flange length (3"unless otherwise specified) | Masonry # of flues Tallest height |
| NOTES: | Metal/Pre-Fab: |
| | Direct Vent # of flues Tallest height |
| | B- Vent # of flues Tallest height |
| | All Fuel # of flues Tallest height |
| | Air Cooled # of flues Tallest height |
| | None: Other: |

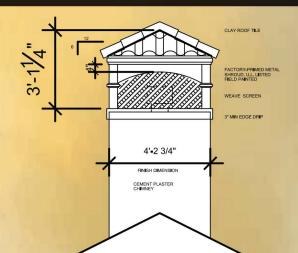
Customize.

American Chimney Shroud is accustomed to designing and manufacturing from sketches, architectural details or photographs. Feel free to supply us with your image, and we will glady supply a 3D rendering for approval.



Call 800-682-9722 or visit www.orders.aes4home.com





Pellet Vent, Liner & Custom Parts

Section 200 Pellet

| Page Number | Vendor | Product | Sold Regionally | Publish Date |
|----------------|-------------------------------------|--|--------------------|-----------------|
| 200-202 | M & G DuraVent | PelletVent Pro 3" & 4" Systems | | 01/25 |
| 203-204 | Reliance Liner | Freestanding Pellet Accessories | | 08/21 |
| 205-206 | Reliance Liner | Pellet Insert Accessories | | 08/21 |
| 207 | Z-Flex | Stainless Steel Flex Liner Kits, Liner and Accessories | | 02/24 |
| 208 | Miscellaneous Flex Liner Components | Liner and Installation Accessories | | 05/14 |

PLEASE NOTE: Not all products are sold throughout all AES territories/regions. If "**Sold Regionally**" please contact AES Inside Sales for availability 800-682-9722









M & G Dura-Vent

PelletVent Pro™



Dura-Vent PelletVent Pro provides a combination of both rigid and flexible pipe and accessories to provide the homeowner with a wide range of installation options, including:


- Horizontal through the wall installations
- Vertical through the ceiling and roof installations
- A-frame cathedral ceiling installations
- Chimney relining for pellet stove inserts

Dura-Vent PelletVent Pro is tested and listed to U.L. Standard 641, Type L and designed for venting pellet stoves, pellet inserts, pellet heaters and oil fired appliances.

Dura-Vent PelletVent Pro features:

- Heavy duty construction for safe, trouble-free performance.
- 100% rivet construction, no spot weld corrosion.
- Laser Welded inside and out for a sleek appearance and a silicone free installation. No silicone means a faster install and vent that is easy to take apart.
- 1" Clearance to combustibles for a low profile wall thimble.
- Swivel horizontal termination cap for ultimate control of fly ash.
- Double wall, air insulated design with twist-lock connections on pipe and fittings.
- .012" 430 stainless steel inner liner resists heat and corrosive flue gases, .018" galvalume steel outer wall.
- Pipe joints sealed with ceramic gaskets, fittings sealed with high temperature silicone to prevent fly ash leakage.
- Heavy duty stainless flex for chimney relining.
- Pellet Vent is U.L. and U.L.C. listed.
- 25-year warranty.





M & G Dura-Vent

3" & 4" PelletVent Pro



PelletVent Pro is not compatible with traditional pellet vent.

| Pipe Lengths | , | | | | | | |
|-------------------|--|-----------|------------|----------|---------|----------|--|
| | k status, please visit order.aes4home.com or call 800-682 | 2-9722 | | | | | |
| 0—0 | | | 3 | 3" | | 4" | |
| Item No. | Description | Pkg. | Wt./Cs. | Retail | Wt./Cs. | Retail | |
| SDPVP06 | 6" Straight Length Pipe | 6 | 5 lbs. | \$51.31 | 6 lbs. | \$54.91 | |
| SDPVP12 | 12" Straight Length Pipe | 6 | 8 lbs. | 73.50 | 11 lbs. | 78.51 | |
| SDPVP24 | 24" Straight Length Pipe | 6 | 16 lbs. | 97.10 | 20 lbs. | 122.63 | |
| SDPVP36 | 36" Straight Length Pipe | 6 | 22 lbs. | 133.18 | 30 lbs. | 159.26 | |
| SDPVP60 | 60" Straight Length Pipe | 6 | 38 lbs. | 190.35 | 47 lbs. | 215.87 | |
| SDPVP12A | 12" Adjustable Length Pipe | 6 | 9 lbs. | 99.87 | 11 lbs. | 110.42 | |
| SDPVP18A | 18" Adjustable Length Pipe | 6 | 9 lbs. | 153.42 | 11 lbs. | 169.81 | |
| SDPVP48A | 48" Adjustable Length Pipe | 6 | 9 lbs. | 201.06 | 11 lbs. | 238.76 | |
| SDPVP60F | 60" Flex Pipe | 1 | 3 lbs. | 327.15 | 24 lbs. | 468.12 | |
| Pipe Lengths - | Black (Special Order in Case Quantities Only) | | | | | | |
| SDPVP06B | 6" Straight Length Pipe (Black) | 6 | 5 lbs. | \$72.12 | 6 lbs. | \$89.62 | |
| SDPVP12B | 12" Straight Length Pipe (Black) | 6 | 8 lbs. | 96.54 | 11 lbs. | 124.01 | |
| SDPVP24B | 24" Straight Length Pipe (Black) | 6 | 16 lbs. | 120.68 | 20 lbs. | 167.30 | |
| SDPVP36B | 36" Straight Length Pipe (Black) | 6 | 23 lbs. | 150.65 | 30 lbs. | 196.18 | |
| SDPVP60B | 60" Straight Length Pipe (Black) | 6 | 38 lbs. | 225.59 | 41 lbs. | 259.98 | |
| SDPVP12AB | 12" Adjustable Length Pipe (Black) | 6 | 9 lbs. | 119.30 | 11 lbs. | 156.75 | |
| SDPVP18AB | 18" Adjustable Length Pipe (Black) | 6 | 9 lbs. | 183.39 | 11 lbs. | 241.12 | |
| SDPVP48AB | 48" Adjustable Length Pipe (Black) | 6 | 9 lbs. | 263.89 | 11 lbs. | 301.59 | |
| Supports and F | Firestops | | | | | | |
| SDPVPCS | Cathedral Ceiling Support Box | 1 | 7 lbs. | \$220.37 | 7 lbs. | \$220.37 | |
| SDPVPFS | Ceiling Support Firestop Spacer (For 1" Clearance) | 6 | 11 lbs. | 106.27 | 12 lbs. | 124.01 | |
| SD3PVPWTC | Ceiling Support Cover/Wall Thimble Cover | 1 | 3 lbs. | 114.02 | - | - | |
| Installed where I | Pellet Vent passes through a floor or ceiling and centers pipe to | provide p | roper clea | arances. | | | |
| SDPVPWT | Wall Thimble (For 1" Clearance) | 6 | 17 lbs. | 138.72 | 17 lbs. | 149.00 | |
| SDPVPWTI | 4" Wall Thimble Air Intake Kit (Includes SDPVPWT, 2" Aluminum Flex and 2 Hose Clamps.) | 6 | 16 lbs. | 324.37 | 17 lbs. | 348.51 | |
| SDPVPHS | House Shield | 6 | 6 lbs. | 55.47 | 6 lbs. | 81.85 | |
| For blower disch | arge protection in horizontal venting situations. | | | | | | |
| Caps and Flash | ings | | | | | | |
| SDPVPVC | Vertical Cap | 6 | 7 lbs. | \$120.68 | 8 lbs. | \$128.73 | |
| SDPVPHC2 | Horizontal Cap | 6 | 6 lbs. | 91.38 | 6 lbs. | 103.29 | |
| SDPVPF6 | Adjustable Roof Flashing | 6 | 14 lbs. | 41.59 | 12 lbs. | 46.33 | |
| SDPVPFF | Tall Cone Roof Flashing | 6 | 2 lbs. | 55.47 | 18 lbs. | 61.30 | |
| SDPVPSC | Storm Collar | 6 | 1.7 lbs. | 11.91 | 2 lbs. | 13.85 | |

M & G Dura-Vent

3" & 4" PelletVent Pro, Continued



| Tees and Elbo | ws ck status, please visit order.aes4home.com or call 800-682- | ·9722 | | | | |
|----------------|---|-------|---------|-----------|---------|-----------|
| Item No. | | | | 3" | 4" | |
| ntem No. | Description | Qty. | Wt./Cs. | Retail | Wt./Cs. | Retail |
| SDPVPT1 | Single Tee w/Clean-Out Tee Cap | 6 | 15 lbs. | \$217.55 | 15 lbs. | \$227.54 |
| SD4PVPT31 | Increaser Tee w/Clean-Out Tee Cap | 6 | - | - | 11 lbs. | 221.41 |
| SDPVPCO1 | Clean-Out Tee Cap | 6 | 3 lbs. | 81.85 | 15 lbs. | 81.85 |
| SDPVPTAD1 | Adapter Tee w/Clean-Out Tee Cap | 6 | 11 lbs. | 217.55 | 15 lbs. | - |
| SDPVPDBT1 | Double Tee w/Clean-Out Tee Cap | 6 | 11 lbs. | 424.71 | 15 lbs. | 454.89 |
| SDPVPWS | Wall Strap | 6 | 7 lbs. | 49.66 | 6 lbs. | 53.81 |
| SDPVPWSA | Adjustable Wall Strap | 6 | 7 lbs. | 54.08 | 6 lbs. | 58.53 |
| SDPVPE45 | 45° Elbow | 6 | 5 lbs. | 129.85 | 8 lbs. | 147.05 |
| SDPVPE90 | 90° Elbow | 6 | 8 lbs. | 162.32 | 11 lbs. | 204.23 |
| Tees and Elbo | ws - Black (Special Order in Case Quantities Only) | | | | | |
| SDPVPTB1 | Single Tee w/Clean-Out Tee Cap (Black) | 6 | 11 lbs. | \$236.41* | 15 lbs. | - |
| SD4PVPT3B1 | Increaser Tee w/Clean-Out Tee Cap (Black) | 6 | - | - | 11 lbs. | 248.34* |
| SD PVPCOB1 | Clean-Out Tee Cap (Black) | 6 | 3 lbs. | 94.45* | 15 lbs. | 100.75* |
| SD3PVPTADB1 | Adapter Tee w/Clean-Out Tee Cap (Black) | 6 | - | 236.40* | 15 lbs. | - |
| SD PVPDBTB1 | Double Tee w/Clean-Out Tee Cap (Black) | 6 | - | 424.71* | 15 lbs. | - |
| SD PVPE45B | 45° Elbow (Black) | 6 | 5 lbs. | 144.82* | 8 lbs. | 182.86* |
| SD PVPE90B | 90° Elbow (Black) | 6 | 8 lbs. | 182.86* | 11 lbs. | 238.06* |
| Accessories | | | | | | |
| SD PVPIS | Attic Insulation Shield | 1 | 5 lbs. | \$111.81 | 5 lbs. | \$111.81 |
| SD PVPX6 | Chimney Adapter - 6" | 6 | 12 lbs. | 177.03 | 12 lbs. | 185.90 |
| SD PVPX8 | Chimney Adapter - 8" | 6 | 14 lbs. | 218.64 | 9 lbs. | 225.03 |
| SD PVPAD | Appliance Adapter | 1 | 1 lbs. | 39.94 | 4 lbs. | 43.26 |
| SD PVPADFF | Female Flex Adapter | 6 | 3 lbs. | 50.37 | 3 lbs. | 41.59 |
| SD PVPADFM | Male Flex Adapter | 6 | 3 lbs. | 69.27 | 3 lbs. | 75.55 |
| SD PVPRC | Reduction Collar | 6 | 3 lbs. | 44.07 | 3 lbs. | 44.07 |
| SD3PVPX4 | Increaser 3" - 4" | 6 | 7 lbs. | 125.94 | - | - |
| SD3PVPX4AD | Appliance Adapter/Increaser 3" - 4" | 6 | 6 lbs. | 145.94 | - | - |
| | Black (Special Order in Case Quantities Only) | | | | | |
| SD PVPADB | Appliance Adapter (Black) | 1 | 1 lbs. | \$59.92 | 4 lbs. | \$113.33* |
| SD3PVPX4ADB | Appliance Adapter/Increaser 3" - 4" (Black) | 6 | 6 lbs. | 190.05 | - | - |
| PelletVent Pro | | | | | | |
| SDPVPKHA | PelletVent Pro Horizontal Kit (includes: Round Horizontal Cap, Wall Thimble [For 1" Clearance], Appliance Adapter) | 1 | 15 lbs. | \$388.47 | 19 lbs. | \$484.69 |
| SDPVPKVA | PelletVent Pro Vertical Kit - Flat Ceiling (includes: Vertical Cap, Storm Collar, Ceiling Support Firestop Spacer [For 1" Clearance], Adjustable Flashing, Appliance Adapter) | 1 | 16 lbs. | 516.13 | 19 lbs. | 554.97 |
| SDPVPKVB | PelletVent Pro Vertical Kit - Cathedral (includes: Vertical Cap, Storm Collar, Cathedral Ceiling Support Box, Adjustable Flashing, Appliance Adapter) | 1 | 16 lbs. | 405.12 | 19 lbs. | 727.04 |

Pellet Vent, Liner & Custom Parts

Liner Accessories by American Hearth

Pellet Vent Liner Systems

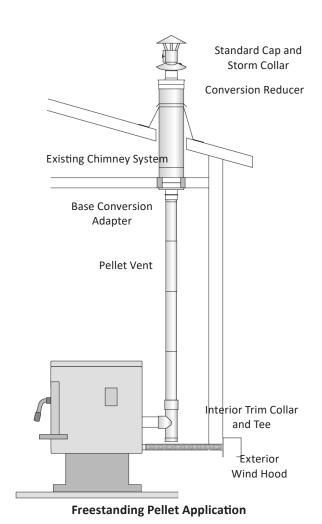


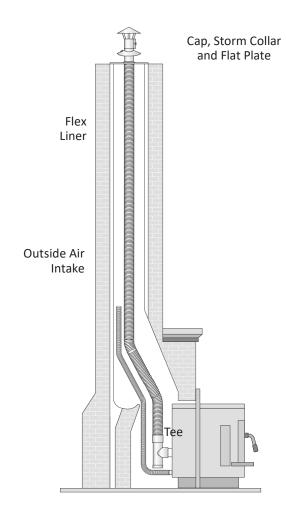
American Hearth is the leading Northwest supplier of pellet liner systems providing AES with custom relining components since 1972. Because of the unique and long lasting relationship between the two companies, we are able to stock the most extensive variety of reline components for both freestanding and pellet insert retrofitting and new installations into an existing chimney or fireplace.

All lining components are made of 24-gauge 304 stainless steel welded seam construction and are tested to UL 1777 standards.

Reliance Liner also offers Masonry Liner Systems for woodburning appliances. With over 30 years of experience with chimney relines, American Hearth Products "Reliance Liner" has developed a reputation in the Northwest for fast and capable fabrication of almost any custom element of a chimney reline system.

For assistance building your next reline system call AES Inside Sales.





Pellet Insert Application


Liner Accessories by American Hearth

200

3" - 4" Freestanding Pellet Vent Liner Systems



| Class A Chimn | ey Conversion Reducers | | | |
|-------------------------------------|--|---------------------------|----------------|----------|
| Sized for Dura-V | ent pellet vent to Class A Chimney. Seals for a complete ver | nt system. For exterior u | se. | |
| Item No. | Description | Chimney Size | Retail | Stocked |
| RM38REDDV | 3" x 8-1/8" Conversion Reducer | 8" O.D. | \$61.00 | Υ |
| RM310REDDV | 3" x 10-1/8" Conversion Reducer | 10" O.D. | 56.00 | Υ |
| RM48REDDV | 4" x 8-1/8" Conversion Reducer | 8" O.D. | 61.00 | Υ |
| RM410REDDV | 4" x 10-1/8" Conversion Reducer | 10" O.D. | 56.00 | Υ |
| Base Conversi | on Adapters | | | |
| Universal fit size chimneys. For in | d for Class A chimney, painted black. Includes trim ring. Conterior use. | nnects pellet or gas vent | to the base of | existing |
| RM36BCADV | 3" Base Conversion Adapter for DuraVent | 6" I.D. | \$71.00 | Υ |
| RM37BCADV | 3" Base Conversion Adapter for DuraVent | 7" I.D. | 75.00 | Υ |
| RM38BCADV | 3" Base Conversion Adapter for DuraVent | 8" I.D. | 77.00 | Υ |
| RM46BCADV | 4" Base Conversion Adapter for DuraVent | 6" I.D. | 73.00 | Υ |
| RM47BCADV | 4" Base Conversion Adapter for DuraVent | 7" I.D. | 77.00 | Υ |
| RM48BCADV | 4" Base Conversion Adapter for DuraVent | 8" I.D. | 79.00 | Υ |
| RM410BCADV | 4" Base Conversion Adapter for DuraVent | 10" I.D. | 82.00 | Υ |
| RM36BCAIC | 3" Base Conversion Adapter for ICC for DuraVent | 6" I.D. | 71.00 | Υ |
| RM38BCAIC | 3" Base Conversion Adapter for ICC for DuraVent | 8" I.D. | 77.00 | Υ |
| RM46BCAIC | 4" Base Conversion Adapter for ICC for DuraVent | 6" I.D. | 73.00 | Υ |
| RM48BCAIC | 4" Base Conversion Adapter for ICC for DuraVent | 8" I.D. | 79.00 | Υ |
| Accessories | | | | |
| RM158BLKTC | 1-7/8" I.D. Black Interior Trim Collar | | \$14.00 | Υ |
| RM2BLKTC | 2-1/4" I.D. Black Interior Trim Collar | | 15.00 | Υ |
| To finish interior | holes of outside air vent pass through. | | | |
| RM134WH | Exterior Wind Hood - 1 7/8" Hole - For use w/ Rodent Sc | creen | 17.00 | Υ |
| RM214RS | Rodent Screen, 2-1/4" | | 8.00 | Υ |
| Designed to kee | p debris and rodents clear of vent passage. | | | |
| Aluminum Fle | and Galvanized Steel Flex for Outside Air | | | |
| ZFAF225 | (ZF1TLXXXX0225) 2" x 25' Outside Air Aluminum Flex | | \$91.00 | Υ |









Conversion Reducer



Base Conversion Adapter

Exterior Wind Hood

Liner Accessories by American Hearth

3" Pellet Insert Liner System

100



| 3" Vent Pieces | | | |
|-----------------------------------|---|--------------|---------|
| Item No. | Description | Retail | Stocked |
| RM312 | 12" Length | \$30.00 | N |
| RM3X6BLK | 3" x 6" Reducer-Increaser, Black | 37.00 | Υ |
| RM3X8BLK | 3" x 8" Reducer-Increaser, Black | 42.00 | Υ |
| Matte black. Small | end undersized. One piece spun collar. | | |
| 3" Termination C | aps | | |
| RM3DC | Drawband Cap | \$47.00 | N |
| Adjusts for secure f | it. | | |
| RM3WB | Weatherband Cap | 66.00 | N |
| For high wind appli | cations. Design naturally induces draft. | | |
| 3" Storm Collars | | | |
| RM3SC | 3" Storm Collar | \$25.00 | N |
| 3" Flat Plates | | | |
| Diameter is oversize Flat Plates. | ed to accommodate flex. Spin collar on Dura-Vent Flat Plates is 3/4" la | rger than re | gular |
| RM31616FP | 16" x 16" Flat Plate | 57.00 | Υ |
| RM32424FP | 24" x 24" Flat Plate | 68.00 | Υ |
| RM31616FPDV | 16" x 16" Flat Plate for Dura-Vent | 57.00 | N |
| 3" Tees | | | |
| RM3TR | 3" True Tee Inlet, Fits Most Pellet Exhausts | \$43.00 | Υ |
| ZF2ZPT03 | 3" Tee for Enviro, Whitfield, With Quick Connect Band | 95.00 | Υ |
| RM3EXT | 8" Long Extension for OC3T, fits Breckwell Pellet Inserts | 22.00 | Υ |
| | | | |



Length



45° Elbow



Wind Directional Cap



Weatherband Cap



Pellet Tee

Liner Accessories by American Hearth

4" Pellet Insert Liner System

100



| 4" Vent Pieces | | | |
|-------------------|---|---------|---------|
| Item No. | Description | Retail | Stocked |
| RM412 | 12" Length | \$30.00 | N |
| RM424 | 24" Length | 57.00 | N |
| RM436 | 36" Length | 76.00 | N |
| Eliminates cuttin | g with 14" of adjustability. | | |
| RM4X6BLK | 4" x 6" Reducer-Increaser | 35.00 | Υ |
| RM4X8BLK | 4" x 8" Reducer-Increaser | 38.00 | Υ |
| Matte black Sm | all end undersized. One niece snun collar | | |



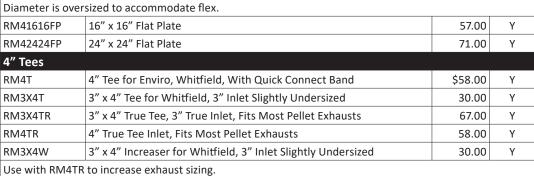
90° Elbow

| 4" Termination | on Caps | | |
|-----------------|--|---------|---|
| RM4DC | Drawband Cap | \$47.00 | N |
| Adjusts for sec | ure fit. | | |
| RM4WB | Weatherband Cap | 76.00 | N |
| For high wind | pplications. Design naturally induces draft. | | |
| RM4WD | Wind Directional Cap | 125.00 | N |
| Reduces down | drafts for high wind applications and extreme weather conditions | | |

| | | и. |
|-----|---------|-----|
| | | ш. |
| | | :50 |
| 100 | 10 (80) | |
| | | |
| | | |

Reducer-Increaser

| 4" Storm Colla | rs | | |
|------------------|----------------------------|---------|---|
| RM4SC | 4" Storm Collar | \$26.00 | Υ |
| 4" Flat Plates | | | |
| Diameter is over | sized to accommodate flex. | | |
| RM41616FP | 16" x 16" Flat Plate | 57.00 | Υ |
| RM42424FP | 24" x 24" Flat Plate | 71.00 | Υ |





Wind Directional Cap



Drawband Cap w/Spark Screen



Weatherband Cap

Pellet Vent, Liner & Custom Parts

Z-Flex

Flexible Stainless Steel Liners & Liner Kits



| Z-Flex Stainless Steel liners | | | | | |
|--|---|----------|----------|---------|--|
| .005 thickness, 316TI stainless steel, U.L. listed. Lighter weight, welded design provides greater flexibility for standard installations. | | | | | |
| Item No. | Description | Wt. | Retail | Stocked | |
| ZF320KSN | (ZF2ZPK0320) 3" x 20' Stainless Steel Flex Liner Kit w/18"x18" Flat Plate and Cap | 16 lbs. | \$400.00 | Υ | |
| ZF325KSN | (ZF2ZPK0325) 3" x 25' Stainless Steel Flex Liner Kit w/18"x18" Flat Plate and Cap | 17 lbs. | 500.00 | Υ | |
| ZF325LSN | (ZF2ZLSSXX0325AES) 3" x 25' Corrugated Stainless Steel Flex Liner Only | 12 lbs. | 470.00 | Υ | |
| ZF350LSN | (ZF2ZLSSXX0350AES) 3" x 50' Stainless Steel Flex Liner Only | 20 lbs. | 842.00 | Υ | |
| ZF3T | (ZF2ZPT03) 3" Tee for Enviro, Whitfield, with Quick Connect Band | 1 lb. | 95.00 | Υ | |
| ZF3X4T | (ZF2ZPT43) 3" X 4" Tee with Cap and Quick Disconnect Band | 1 lb. | 115.00 | Υ | |
| ZFQCLF3 | (ZF2CNNTRC03) 3" Quick Flex Connector | 1 lb. | 68.00 | Υ | |
| ZFTPNS31818 | (ZF2AFCX03) 3" No Sag Top Plate 18" x 18" | 4.8 lbs. | 99.00 | N | |
| ZFCSLF3 | (ZF2ZMRCS03) 3" Quick Cap With Screen | 1 lb. | 97.00 | Υ | |
| ZF420KSN | (ZF2ZPK0420) 4" x 20' Stainless Steel Flex Liner Kit w/18"x18" Flat Plate and Cap | 18 lbs. | 523.00 | Υ | |
| ZF425KSN | (ZF2ZPK0425) 4" x 25' Stainless Steel Flex Liner Kit w/18"x18" Flat Plate and Cap | 20 lbs. | 650.00 | Υ | |
| ZF435KSN | (ZF2ZPK0435) 4" x 35' Stainless Steel Flex Liner Kit w/18"x18" Flat Plate and Cap | 24 lbs. | 651.00 | Υ | |
| ZF425LSN | (ZF2ZLSSXX0425) 4" x 25' Corrugated Stainless Steel Flex Liner Only | 15 lbs. | 623.00 | Υ | |
| ZF450LSN | (ZF2ZLSSXX0450AES) 4" x 50' Corrugated Stainless Steel Flex Liner Only | | 1,357.00 | Υ | |
| ZFQCLF4 | (ZF2CNNTRC04) 4" Quick Flex Connector | 1 lb. | 70.00 | Υ | |
| ZFTPNS41818 | (ZF2AFCX04) 4" No Sag Top Plate 18" x 18" | | 99.00 | N | |
| ZFCSLF4 | (ZF2ZMRCS04) 4" Quick Cap With Screen | 1 lb. | 100.00 | N | |



Flex Liner

Components & Accessories

Flex Liner

| Nose Cone | Nose Cone | | | | | | |
|-------------|--|---------|---------|--|--|--|--|
| | To assist in the installation of difficult relines with offsets or other obstructions. Reliance brand, 24-gauge, 304 stainless steel. Recommended for use with Hi-Per-Flex liners. | | | | | | |
| Item No. | Description | Retail | Stocked | | | | |
| RM3NC | 3" Nose Cone | \$47.00 | N | | | | |
| Aluminum | Aluminum Flex and Galvanized Steel Flex for Outside Air | | | | | | |
| ZFAF225 | (ZF1TLXXXX0225) 2" x 25' Outside Air Aluminum Flex | \$91.00 | Υ | | | | |
| Installatio | n Supplies | | | | | | |
| AT2150 | 2" x 150' Aluminum Tape | \$26.90 | Υ | | | | |
| For wrappir | For wrapping each pellet pipe joint. | | | | | | |
| SRDURA | #7 x 1/4" Short Screw (100 pkg.) | 9.00 | Υ | | | | |



Nose Cone

Installation Supplies

| For attaching pellet vent or gas vent together. Will not penetrate inner liner. Requires 1/4" hex head driver. | | | | | | |
|--|---|---------|---------|--|--|--|
| Item No. | Description | Retail | Stocked | | | |
| RT76R | 600° RTV Silicone Super Red, 10 oz. Cartridge | \$19.30 | Υ | | | |
| RT76RT | 600° RTV Silicone Super Red, 3 oz. Tube | 9.00 | Υ | | | |
| Forms a tough rubbery seal, keeps its flexibility up to 550° F. | | | | | | |
| RT641 | 800° Seal it Right Silicone Sealant, 10.3 oz. Cartridge | \$17.93 | Υ | | | |



Aluminum Tape

| Stainless Steel Flex Coupler | | | | | | |
|------------------------------|--|---------|---------|--|--|--|
| Reliance bra | nd, 24-gauge, 304 stainless steel. Used to join flexible lining material to li | ner. | | | | |
| Item No. | Description | Retail | Stocked | | | |
| RM3FC | 3" Stainless Steel Flex Coupler | \$23.00 | N | | | |



Flex Coupler

Wood Liner & Components

Section 300

Wood Liner & Components

| Page Number | Vendor | Product | Sold Regionally | Publish Date |
|----------------|-----------------------|--------------------------------|--------------------|-----------------|
| 300 | Z-Flex | Heavy Flex Liner & Fittings | | 02/24 |
| 301-302 | Z-Flex | Flex Stainless Steel Flex Kits | | 02/24 |
| 303-306 | Reliance | Masonry Liner Accessories | | 08/21 |
| 307 | Durablanket (Unifrax) | Liner Insulation | | 05/24 |
| 308 | Reliance | Insert to Liner Adapters | | 08/21 |
| 309 | Reliance | Zero-Zero Masonry Liner System | | 08/21 |
| 310 | M & G Dura-Vent | 6" & 8" DuraLiner | | 01/25 |

PLEASE NOTE: Not all products are sold throughout all AES territories/regions. If "**Sold Regionally**" please contact AES Inside Sales for availability 800-682-9722

Or by visiting...









For same day shipping, place order by: 1pm (CO), 2pm (CA, WA) and 11am (MN, TX). Give us a call at 1-800-682-9722

Associated Energy Systems - Serving you with distribution centers in: Kent, WA | West Sacramento, CA | Denver, CO | Dallas, TX | Rogers, MN

Wood Liner & Components

Stainless Steel Heavy Flex Liner & Fittings

200



| Heavy F | lex Stainl | ess Steel | Chimney | Liner |
|---------|------------|-----------|---------|-------|
|---------|------------|-----------|---------|-------|

Made of .019 thick 304L stainless steel. 4 ply, continuous metal, fully interlocked, strip-wound construction provides extra strength and durability for demanding installations where the liner may be pulled and stressed more than normal. 25' rolls cannot ship via U.P.S.

| Item No. | Description | Retail | Stocked |
|------------|---|------------|---------|
| ZFLAF525 | (ZFMHLXX0525) 5" x 25' Roll Stainless Steel Flex Liner | \$1,366.00 | N |
| ZFLAF625 | (ZF2ZMHLXX0625) 6" x 25' Roll Stainless Steel Flex Liner | 1,344.00 | Υ |
| ZFLAF625OV | (ZF2ZMHLOX0625) 6" x 25' Roll Oval Stainless Steel Flex Liner | 1,678.00 | N |
| ZFLAF725 | (ZF2ZMHLXX0725) 7" x 25' Roll Stainless Steel Flex Liner | 1,768.00 | Υ |
| ZFLAF825 | (ZF2ZMHLXX0825) 8" x 25' Roll Stainless Steel Flex Liner | 1,846.00 | Υ |
| ZFLAF65 | (ZF2ZMHLXX0605) 6" x 5' Stainless Steel Flex Liner | 284.00 | Υ |
| ZFLAF75 | (ZF2ZMHLXX0705) 7" x 5' Stainless Steel Flex Liner | 359.00 | Υ |
| ZFLAF85 | (ZF2ZMHLXX0805) 8" x 5' Stainless Steel Flex Liner | 374.00 | Υ |



Flex Liner

Oval Heavy Flex Stainless Steel Chimney Liner

.019 thickness, 304L stainless steel. Ovalizing is available on other sizes of flex liner - please call AES Inside Sales for more information.

| ZFLAF65OV | (ZF2ZMHLOX0605) 6" x 5' Stainless Steel Flex Liner | \$330.00 | Υ |
|-----------|--|----------|---|
| ZFLAF75OV | (ZF2ZMHLOX0705) 7" x 5' Stainless Steel Flex Liner | 380.00 | N |
| ZFLAF85OV | (ZF2ZMHLOX0805) 8" x 5' Stainless Steel Flex Liner | 420.00 | N |

Available in W. Sacramento CA only. Features 1-foot of round flex and 4-feet of oval flex. 4-1/2" on oval.



Corrugated Flex Liner

Oval-Round Flex Fittings

304 stainless steel. For converting oval flex lining into round rigid liner.

| 304 stainless steet. For converting ovar nex inning into round rigid inter. | | | | |
|---|-------------------------------|---------|---|--|
| RM6ORT | 6" Top, Oval Side Crimped | \$75.00 | Υ | |
| RM6ORB | 6" Bottom, Round Side Crimped | 75.00 | Υ | |



Oval Flex Liner

RM8ORT8" Top, Oval Side Crimped128.00YRM8ORB8" Bottom, Round Side Crimped128.00Y

Nose Cones

ZFELHF630

ZFELHF645

24-gauge, 304 stainless steel. Recommended for use with Hi-Per-Flex liners. Assists with installation of difficult relines with offsets or other obstructions. Simply tie a rope onto the loop and attach the vent to the nose cone. Liner pulls down easily for placement in the chimney.

| RM3NC | 3" Nose Cone | \$47.00 | Υ | | |
|--------------------|---|---------|---|--|--|
| RM6NC | 6" Nose Cone | 47.00 | Υ | | |
| RM8NC | 8" Nose Cone | 47.00 | N | | |
| Heavy Flex Offsets | | | | | |
| ZFELHF615 | (ZF2ZOA1506) 6"x15 Degree Heavy Flex Offset | \$99.00 | Υ | | |

(ZF2ZOA3006) 6"x30 Degree Heavy Flex Offset

(ZF2ZOA4506) 6"x45 Degree Heavy Flex Offset



Oval-Round Flex Fitting

99.00

83.00



Nose Cone

Wood Liner & Components

500

Z-Flex

316Ti Stainless Steel Liner



| Z-Flex 316Ti St | ainless Steel liners | | | | | | |
|--|--|---------|----------|---------|--|--|--|
| Kits contain the sp | Kits contain the specified length of corrugated stainless steel flex liner, an 18" x 18" flat plate, appliance connector and | | | | | | |
| quick cap. Except, there are NO appliance connectors in the oval kits. | | | | | | | |
| Item No. | Description | Wt. | Retail | Stocked | | | |
| ZF525LSN | (ZF2ZLSSXX0525) 5" x 25' Stainless Steel Flex Liner Only | | \$614.00 | N | | | |
| ZF615KSA | (ZF2INSERTK615) 6" x 15' Stainless Steel Flex Liner Installation Kit | 21 lbs. | 659.00 | Υ | | | |
| ZF620KSA | (ZF2INSERTK620) 6" x 20' Stainless Steel Flex Liner Installation Kit | 24 lbs. | 752.00 | Υ | | | |
| ZF625KSA | (ZF2INSERTK625) 6" x 25' Stainless Steel Flex Liner Installation Kit | 27 lbs. | 824.00 | Υ | | | |
| ZF635KSA | (ZF2INSERTK635) 6" x 35' Stainless Steel Flex Liner Installation Kit | 38 lbs. | 1,091.00 | Υ | | | |
| ZF2ZFSFIKITCA- 0625PI | (Sold in CA Only) 6" x25' Pre-Insulated Solid Fuel Insert Kit includes Flex, 18x18 Flat Plate, CA Cap and Appliance Flex Connecter | | 2,089.00 | Υ | | | |
| ZF2ZFSFIKITCA- 0635PI | (Sold in CA Only) 6" x35' Pre-Insulated Solid Fuel Insert Kit includes Flex, 18x18 Flat top Plate, CA Cap and Appliance Flex Connecter | | 2,733.00 | N | | | |
| ZF620KSA-O | (ZF2OVKT0620) 6" x 20' OVAL SS Flex Liner Installation Kit (Appliance connector is not included.) | 24 lbs. | 855.00 | Υ | | | |
| ZF625KSA-O | (ZF2OVKT0625) 6" x 25' OVAL SS Flex Liner Installation Kit (Appliance connector is not included.) | 27 lbs. | 927.00 | Υ | | | |
| ZF625LSN | (ZF2ZLSSXX0625) 6" x 25' Stainless Steel Flex Liner Only (Cannot be ovalized) | 19 lbs. | 639.00 | Υ | | | |
| ZF635LSN | (ZF2ZLSSXX0635) 6" x 35' Stainless Steel Flex Liner Only (Cannot be ovalized) | | 875.00 | Υ | | | |
| ZF675LSN | (ZF2ZLSSXX0675) 6" x 75' Stainless Steel Flex Liner Only | | 2,246.00 | N | | | |
| ZF725KSA | (ZF2INSERTK725) 7" x 25' Stainless Steel Flex Liner Installation Kit | 35 lbs. | 1,138.00 | N | | | |
| ZF820KSA | (ZF2INSERTK820) 8" X 20' Stainless Steel Flex Liner Installation Kit | | 1,040.00 | N | | | |
| ZF825KSA | (ZF2INSERTK825) 8" x 25' Stainless Steel Flex Liner Installation Kit | 35 lbs. | 1,232.00 | Υ | | | |
| ZF825LSN | (ZF2ZLSSXX0825) 8" x 25' Stainless Steel Flex Liner Only (Cannot be ovalized) | | 3,718.00 | N | | | |
| ZF2OILKTX625KIT | *6" x 25' Smoothcore 316Ti Flex kit (Includes 316Ti SS Smoothcore Liner, Cap, 18 x 18 Flat Top Plate & Appliance Connector) | | 1,639.00 | N | | | |

301

Wood Liner & Components

Z-Flex316Ti Stainless Steel Liner



| Stainless Liner | Accessories | | | |
|-----------------|---|-----|---------|---------|
| Item No. | Description | Wt. | Retail | Stocked |
| ZFTPLF41616 | (ZF2ZSC1604 or ZFSCSXX04) 4" 16" x 16" Flat Top Plate | | \$78.00 | Υ |
| ZFTPLF61313 | (ZF2ZSCS1306) 6" Flat Top Plate, 13" x 13" | | 78.00 | Υ |
| ZFTPLF61818 | (ZF2ZSCS1806) 6" Flat Top Plate, 18" x 18" | | 93.00 | Υ |
| ZFTPNS41313 | (ZF2AFCS04) 4" 13" x 13" No Sag Top Plate | | 80.00 | Υ |
| ZFTPNS41818 | (ZF2AFCX04) 4" 18" x 18" No Sag Top Plate | | 99.00 | Υ |
| ZFTPNS61313 | (ZF2AFCS06) 6" 13" x 13" No Sag Top Plate | | 67.00 | Υ |
| ZFTPNS61818 | (ZF2AFCX06) 6" Top Plate, 18" x 18" | | 99.00 | Υ |
| ZFTPNS81818 | (ZF2AFCX08) 8" Top Plate, 18" x 18" | | 370.00 | Υ |
| ZFCSLF6 | (ZF2ZMRCS06) 6" Quick Cap with Screen | | 105.00 | Υ |
| ZFCNSLF6 | (ZF2ZMRN06) 6" Flex Cap w/NO Screen | | 389.00 | Υ |
| ZFCSLF8 | (ZF2ZMRCS08) 8" Quick Cap w/Screen - SPECIAL ORDER ONLY | | 409.00 | Υ |
| ZFCNSLF8 | 8" Flex Cap w/NO Screen | | 110.00 | Υ |
| ZFACLF6 | (ZF2CNNI06) 6" Quick Appliance Connector | | 51.00 | Υ |
| ZFACLF8 | (ZF2CNNI08) 8" Quick Appliance Connector | | 85.00 | Υ |
| ZFQCLF6 | (ZF2CNNTRC06) 6" Quick Flex Connector | | 51.00 | Υ |
| ZFQCLF7 | (ZF2CNNTRC07) 7" Quick Connector w/2 Bands - | | 80.00 | Υ |
| ZFQCLF8 | (ZF2CNNTRC08) 8" Quick Connector w/2 Bands | | 84.00 | Υ |
| RM6ADJ | 6" S/S Flat Adj. Insert/Liner Adapter, Adjustment Spec's 0"- 6" (2" x 12" x 14") | | 191.00 | Υ |
| ZF2ZFTCB06 | (ZF2ZFTCB06) 6" Tee w/Cap & 10" Branch | | 172.00 | Υ |
| RM8ADJ | 8" Adjustable Offset Adapter | | 231.00 | Υ |
| ZFORF66 | (ZF2ZRROAX06) *6" Round Stove Adapter to 6" Oval Female | | 116.00 | N |
| ZF630ADAPTER | (ZF2ZOAI3006) 6" X 30 Degree Offset Insert Adapter - Low Profile w/Grab Handle | | 83.00 | N |

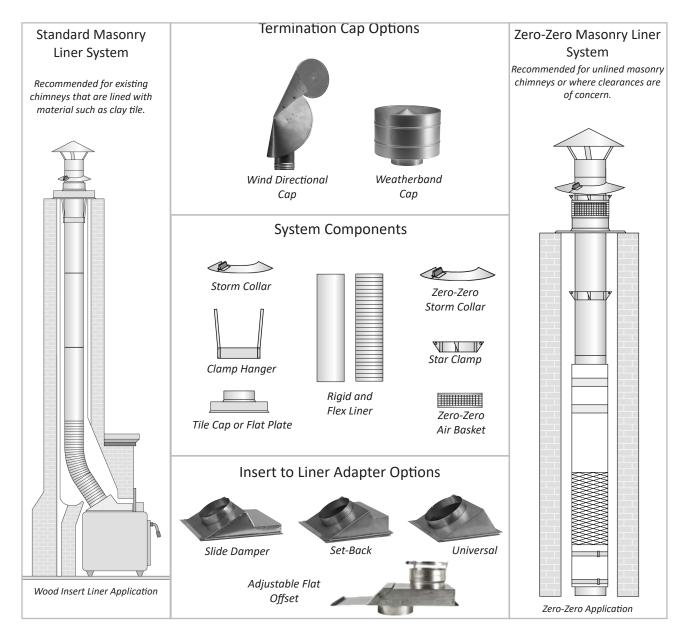
Wood Liner & Components

400

Liner Accessories

Masonry Liner Systems





Wood Liner & Components

Liner Accessories

Stainless Steel Flex Liner & Parts



| Mud-in Thimbles | | | | |
|-------------------------|--------------------------------------|-----------------------------|----------|---------|
| For passing liner thr | ough masonry. | | | |
| Item No. | Description | | Retail | Stocked |
| RM6MUD | 6" Thimble | | \$22.00 | Υ |
| RM8MUD | 8" Thimble | | 24.00 | N |
| Flex Offset Adapt | er with Flex Coupler | | | |
| ZFELHF615 | (ZF2ZOA1506) 6" x 15° Offset | | \$99.00 | Υ |
| ZFELHF630 | (ZF2ZOA3006) 6" x 30° Offset | | 99.00 | Υ |
| ZFELHF645 | (ZF2ZOA4506) 6" x 45° Offset | | 83.00 | Υ |
| RM715FC | 7" x 15° Offset | | 43.00 | N |
| RM730FC | 7" x 30° Offset | | 43.00 | Υ |
| RM745FC | 7" x 45° Offset | | 43.00 | N |
| Flex Couplers or A | Adapters | | | |
| To join flexible lining | g material to rigid liner. | | | |
| RM5FC | 5" Flex Coupler | | \$33.00 | Υ |
| RM6FC | 6" Flex Coupler | | 39.00 | Υ |
| RM8FC | 8" Flex Coupler | | 43.00 | Υ |
| Stainless Steel Fla | shings for ICC | | | |
| 30" x 30" base. Desi | gned to fit ICC Chimney or others wi | th the same O.D. dimensions | | |
| RM6FA | 6" Flashing for 8" O.D. | 1/12 to 7/12 | \$146.00 | Υ |
| RM6FB | 6" Flashing for 8" O.D. | 8/12 to 12/12 | 146.00 | Υ |
| RM10FA | 10" Flashing for 12" O.D. | 1/12 to 7/12 | 129.00 | N |
| RM10FB | 10" Flashing for 12" O.D. | 8/12 to 12/12 | 152.00 | N |



Mud-In Thimble



30° Elbow



Flashing

Wood Liner & Components

Liner Accessories by American Hearth

Stainless Steel Flex Liner & Parts



| Clamp Hanger | | | | |
|-------------------|---------------------------------------|-----------------------------------|----------------|---------|
| Supports liner as | sembly at termination or from ba | se. | | |
| Item No | Description | | Retail | Stocked |
| RM8CH | 8" Clamp Hanger | | \$43.00 | N |
| Star Clamps | | | | |
| Centers liner and | maintains air space when relining | g air cooled chimneys and supp | orts pipe from | above |
| when using flat p | plate or tile cap. | | | |
| RM6ST | 6" Star Clamp | | \$33.00 | N |
| Roof Brace | | | | |
| For packed chim | ney installations. Stainless Steel, f | or 6", 7", 8" pipe. Includes band | and struts. | |
| RMRB | Roof Brace Kit | | \$123.00 | N |
| Reducer/Incre | aser | | | |
| 3-piece plug type | e, no crimp. | | | |
| RM5X6 | 5" x 6" | | \$44.00 | Υ |
| ZFRDI76 | (ZF2ZRDI67) 6" x 7" | | 109.00 | Υ |
| ZFRDI86 | (ZF2ZRDI68) 6" x 8" | | 110.00 | Υ |
| Flat Plates | | | | |
| With spin collar | stiffener. | | | |
| RM51616FP | 5" Flat Plate | 16" x 16" | \$57.00 | N |
| RM52424FP | 5" Flat Plate | 24" x 24" | 100.00 | N |
| RM61616FP | 6" Flat Plate | 16" x 16" | 57.00 | N |
| RM61620FP | 6" Flat Plate | 16" x 20" | 59.00 | N |
| RM62424FP | 6" Flat Plate | 24" x 24" | 75.00 | N |
| RM71620FP | 7" Flat Plate | 16" x 20" | 59.00 | N |
| RM81212FP | 8" Flat Plate | 12" x 12" | 56.00 | N |
| RM81616FP | 8" Flat Plate | 16" x 16" | 57.00 | N |



Clamp Hanger





Norwesco 90° Adjustable Elbow



Reducer/Increaser

Weatherband Caps

Wood Liner & Components

Liner Accessories by American Hearth

Stainless Steel Liner Caps & Accessories

100



| Features a special weatherband giving the venting system additional protection from wind and foreign | | | | |
|--|---------------------|---------|---------|--|
| elements. Adjus | sts for secure fit. | | | |
| Item No. | Description | Retail | Stocked | |
| RM3WB | 3" Weatherband Cap | \$66.00 | Υ | |
| RM4WB | 4" Weatherband Cap | 76.00 | Υ | |
| RM5WB | 5" Weatherband Cap | 103.00 | Υ | |
| RM6WB | 6" Weatherband Cap | 114.00 | Υ | |
| RM7WB | 7" Weatherband Cap | 127.00 | Υ | |
| RM8WB | 8" Weatherband Cap | 137.00 | Υ | |
| RM10WB | 10" Weatherhand Can | 159.00 | γ | |



Weatherband Cap

Weatherband Caps with Adapter for ICC

A one-piece constructed weatherband cap and pre-attached chimney adapter. This design makes for a more efficient installation on packed chimney. Designed to fit ICC Chimney or others with the same I.D. and O.D dimensions.

| RM6WBICC | 6" Weatherband Cap with Adapter, 8" O.D. | \$145.00 | Υ |
|-----------|--|----------|---|
| RM7WBICC | 7" Weatherband Cap with Adapter, 9" O.D. | 164.00 | N |
| RM8WBICC | 8" Weatherband Cap with Adapter, 10" O.D. | 176.00 | N |
| RM10WBICC | 10" Weatherband Cap with Adapter, 12" O.D. | 204.00 | N |



Wind Directional Cap

Wind Directional Caps

Provides the ultimate protection from the elements. Unique design naturally adjusts for wind variation, keeping vent exposure to a minimum. May require adapters for connecting Class A, pellet or B-Vent chimney.

| - | | | |
|--------|--------------------------|----------|---|
| RM5WD | 5" Wind Directional Cap | \$131.00 | Υ |
| RM6WD | 6" Wind Directional Cap | 143.00 | Υ |
| RM7WD | 7" Wind Directional Cap | 143.00 | N |
| RM8WD | 8" Wind Directional Cap | 153.00 | Υ |
| RM10WD | 10" Wind Directional Cap | 159.00 | Υ |

Cap Adapters

Adapts any chimney into Reliance liner termination caps. Universal design fits all factory-built chimneys. Ideal for replacement caps. May be required to install specialty caps to existing class A or air cooled chimneys. Triple wall thermo types are available by special order only.

| Item No. | Description | Outside Diameter | Retail | Stocked |
|---------------|----------------------------|------------------|---------|---------|
| RM6WDADAPT | 6" Packed Adapter | 8" O.D. | \$48.00 | Υ |
| RM6ADAPT6D | 6" Adapter for 6" Duravent | 10" O.D. | 55.00 | Υ |
| RM7WDADAPT | 7" Packed Adapter | 9" O.D. | 56.00 | N |
| RM8WDADAPT | 8" Packed Adapter | 10" O.D. | 60.00 | Υ |
| RM8ADAPT8D | 8" Adapter for 8" Duravent | 12" O.D. | 61.00 | Υ |
| RM8ADAPT8UNI | 8" Adapter | 13" O.D. | 61.00 | Υ |
| RM8ADAPTSL300 | 8" Adapter for SL300 | 10-1/2" O.D. | 107.00 | N |
| RM10WDADAPT | 10" Packed Adapter | 13" O.D. | 68.00 | Υ |



Cap Adapter

500

Wood Liner & Components

Dura-Blanket

Liner Insulation

High heat reflecting insulation for wrapping liner. Protects against heat penetration and contains heat within liner. A lightweight and resilient material. Excellent corrosion resistance and thermal stability. Low thermal conductivity and heat storage. Made of carborundum with increased fiber dimensions preventing airborne fibers. Carborundum Insulfrax Durablanket conforms to requirements for "Incombustible Materials" 1832°F continuous use limit.

| Item No. | Description | Retail | Stocked |
|-----------|---|----------|---------|
| WC1254 | 4 lb. Density 1" x 2' x 25' Blanket (long liner runs) | \$279.00 | Υ |
| WC12258 | 8 lb. Density 1/2" x 2' x 25' Blanket (short liner runs) | 249.00 | Υ |
| WC12258CW | 8 lb. Density 1/2" x 2' x 25' Blanket (foil faced) | 399.00 | Υ |
| WC1258 | 8 lb. Density 1" x 2' x 25' Blanket (stove baffles) | 449.00 | Υ |
| RM00TB | Insulation Tie Band (Set of 6) (RMITB) | 22.00 | V |
| KIVIOUIB | insulation the band (Set of b) (RIVITIB) | 22.00 | ī |
| AT2150 | Aluminum Tape 2"x150' -24/cs (AF973/975) #106616 (50 Yds) | 26.90 | Υ |



Dura-Blanket

Wood Liner & Components

Liner Accessories by American Hearth

200

Insert to Liner Adapters



Connects wood inserts to stainless steel chimney liner systems. All liner adapters are available flat or offset. Round liner connections are available in rigid pipe size or flex size. Please reference the brochure at the end of this catalog section for specific measurements.

| Universal Adapters | | | | | |
|--|---|----------------|-----------|--|--|
| Universal style adapter fits over the round, square or rectangular discharge on insert without butterfly | | | | | |
| type damper. Fits most | Fisher and Kodiak brand appliances. | | | | |
| Item No. | Description | Retail | Stocked | | |
| RM630UNI | 6" x 30° Universal-12" | \$176.00 | Υ | | |
| RM630LGUNI | 6" x 30° Universal Large-17" | 182.00 | Υ | | |
| RM630XLGUNI | 6" x 30° Universal X-Large-21" | 182.00 | Υ | | |
| RM830UNI | 8" x 30° Universal-12" | 176.00 | Υ | | |
| RM830LGUNI | 8" x 30° Universal Large-17" | 182.00 | Υ | | |
| RM830XLGUNI | 8" x 30° Universal X-Large-21" | 182.00 | N | | |
| Slide Damper Adapt | ers | | | | |
| Slide damper style fits | rectangular, square or round discharge on insert with center sl | ide type dam | per. Fits | | |
| many Lopi brand applia | ances. | | | | |
| RM630LOPI | 6" x 30° Slide Adapter | \$190.00 | Υ | | |
| RM830LOPI | 8" x 30° Slide Adapter | 190.00 | Υ | | |
| Adjustable Flat Offse | et Adapters | | | | |
| Connects into round dis | scharge on insert and can be adjusted in the field to suit a vari | ety of applica | ations. | | |
| Designed for zero clear | ance insert connection to liners. | | | | |
| RM6ADJ | 6" Adjustable Offset Adapter | \$191.00 | Υ | | |
| RM8ADJ | 8" Adjustable Offset Adapter | 231.00 | Υ | | |



Universal Adapter



Set Back Adapter



Slide Damper Adapter



Adjustable Flat Offset Adapter

Wood Liner & Components

400

Liner Accessories by American Hearth

200

"Zero-Zero" Masonry Liner System



Specifically Designed for Zero Clearance Applications

This premium liner application eliminates worries from questionable chimney construction or clearances and provides the ultimate assurance of a safe chimney. Recommended for unlined masonry chimneys or where clearances are of concern. Tested and listed to U.L. 1777 standards. Make sure your installation meets these tough "Zero-Zero" safety standards by using this fully listed system. The components below can be safely installed with zero clearance to the inner masonry and zero clearance to exterior combustibles despite a jagged or uneven chimney. Used only for zero clearance applications.

Termination Cap Options

The Zero-Zero application uses standard termination cap options, flex, liner and components for all items not listed on this page. Use oversize flat plate (listed on page 305): for 6" system, use 7" flat plate; for 7" system, use 8" flat plate.

"Zero-Zero" Storm Collars

Adjustable shield that fits snugly onto the pipe redirecting the water away from the entire system. The band is wider in the Zero-Zero system in order to completely cover the air basket and insure protection of the overall system. For zero clearance applications.

| Item No. | Description | Retail | Stocked |
|----------|-----------------------------|---------|---------|
| RM600SC | 6" "Zero-Zero" Storm Collar | \$40.00 | Υ |



| "Zero-Zero" Air | Baskets | | |
|---------------------|--|---------|---------|
| Allows fresh cool a | ir to facilitate draft around the pipe cooling entire system for added safety. | | |
| Item No. | Description | Retail | Stocked |
| RM00AB6 | 6" "Zero-Zero" Air Basket | \$67.00 | N |
| RM00AB7 | 7" "Zero-Zero" Air Basket | 67.00 | N |
| RM00AB8 | 8" "Zero-Zero" Air Basket | 67.00 | N |

Star Clamps

Provides additional insurance for supporting the liner in case of an overheating situation and centers the pipe inside the chimney.

| RM6ST | 6" Star Clamp | \$33.00 | N |
|----------------|--|----------|---|
| "Zero-Zero" In | sulation and Attachment Options | | |
| WC12258CW | Foil Faced Ceramic Wool | \$399.99 | Υ |
| | 2300° 2' x 25' roll, 1/2" thickness, priced per roll. See page 306 for more inform | nation | |
| RM00TB | Insulation Tie Band | 22.00 | Υ |
| | For securing ceramic wool around liner, 6 pc. | | |
| AT2150 | Aluminum Tape | 26.90 | Υ |
| | 2" x 150' roll, used to secure ceramic wool around liner. | | |
| | Mesh Sleeves Available - Contact Inside Sales (Mesh Sleeves are Non-Stock) | | |



Wood Liner & Components

M & G Dura-Vent

6" & 8" DuraLiner



DuraLiner ensures safe and efficient venting of heating appliances, while protecting the masonry chimney from the damaging effects of flue gas. It is the only factory-insulated product with zero/zero clearance for high heat wood-burning appliances. No need to uncoil flex, insulate a majority of the pipe, or protect the insulation when installing. A smooth inner means less creosote buildup.

| 6" & 8" DuraLir | ner k status, please visit orders.aes4home.com or o | all 800-68 | 2.9722 | | | | |
|-----------------|--|------------|---------|----------|-------|---------|----------|
| | | | 6" 8" | | | | |
| Item No. | Description | Pkg. | Weight | Retail | Pkg. | Weight | Retail |
| SD DLR12 | 12" Round Rigid Pipe | 1 | 4 lbs. | \$171.67 | 1 | 5 lbs. | \$286.35 |
| SD DLR24 | 24" Round Rigid Pipe | 1 | 6 lbs. | 240.27 | 1 | 8 lbs. | 284.73* |
| SD DLRE30SS | 30° Stainless Steel Elbow | 1 | 2 lbs. | 123.69 | 1 | 3 lbs. | 208.80* |
| SD DLR36 | 36" Round Rigid Pipe | 1 | 9 lbs. | 323.28 | 1 | 12 lbs. | 477.24* |
| SD DLRMTSC1 | Masonry Thimble w/Slip Connector | 1 | 4 lbs. | 281.28 | 1 | 4 lbs. | 421.93* |
| SD_DLRWPT | Wall Pass Through | 1 | 15 lbs. | 691.87* | 1 | 16 lbs. | 726.46* |
| SD DLRE45SS | 45° Stainless Steel Elbow | 1 | 2 lbs. | 123.69 | 1 | 3 lbs. | 387.77* |
| SD DLR48 | 48" Round Rigid Pipe | 1 | 12 lbs. | 400.41 | 1 | 16 lbs. | 488.24* |
| SD DLRAS | Adjustable Sleeve | 1 | 2 lbs. | 130.24* | 1 | 3 lbs. | 142.87* |
| SD DLRT | Round Tee w/Round Branch w/Cap | 1 | 5 lbs. | 462.58 | 1 | 6 lbs. | 930.64* |
| SD DLRSCH | Slip Connector and Hanger | 1 set | 3 lbs. | 134.99* | 1 set | 4 lbs. | 188.10* |
| SD DLRFCNR | Flat Stove Connector (round) | 4 | 6 lbs. | 117.62 | 4 | 7 lbs. | 124.49* |
| SD DLRCNR | 30° Stove Connector (round-round) | 4 | 9 lbs. | 258.54 | 4 | 10 lbs. | 279.35* |
| SD DLRKXC13 | Extend-a-Cap Kit (round 13" x 13") | 1 | 7 lbs. | 382.10 | 1 | 7 lbs. | 656.21* |
| SD DLRKXC18 | Extend-a-Cap Kit (round 13" x 18") | 1 | 7 lbs. | 423.42 | 1 | 7 lbs. | 473.53* |
| SD DLR12O | 12" Oval Rigid Pipe | 1 | 3 lbs. | 222.17 | 1 | 5 lbs. | 447.43* |
| SD_DLR24O | 24" Oval Rigid Pipe | 1 | 7 lbs. | 289.26 | 1 | 8 lbs. | 805.37* |
| SD_DLR36F | 36" Round-to-Round Flex Pipe | 1 | 13 lbs. | 303.49* | 1 | 13 lbs. | 394.54* |
| SD_DLR36OF | 36" Oval-to-Oval Flex Pipe | 1 | 13 lbs. | 409.27* | 1 | 15 lbs. | 1,043.98 |
| SD_DLR36O | 36" Oval Rigid Pipe | 1 | 10 lbs. | 382.64 | 1 | 12 lbs. | 984.34* |
| SD_DLR36ORF | 36" Oval-to-Round Flex Pipe | 1 | 5 lbs. | 303.49* | 1 | 16 lbs. | 745.70* |
| SD_DLR48O | 48" Oval Rigid Pipe | 1 | 13 lbs. | 465.43 | 1 | 16 lbs. | 568.51* |
| SD_DLR60F | 60" Round-to-Round Flex Pipe | 1 | 6 lbs. | 424.89 | 1 | 22 lbs. | 588.81* |
| SD_DLR60OF | 60" Oval-to-Oval Flex Pipe | 1 | 7 lbs. | 424.89 | 1 | 15 lbs. | 984.34 |
| SD_DLR60ORF | 60" Oval-to-Round Flex Pipe | 1 | 17 lbs. | 424.89 | 1 | 22 lbs. | 984.34* |
| SD_DLROTRB | Oval Tee w/Round Branch w/Cap | 1 | 2 lbs. | 337.00 | 1 | 4 lbs. | 668.15* |
| SD_DLRS | DuraLiner Spacer (oval) | 4 | 3 lbs. | 99.45* | 4 | 4 lbs. | 112.93* |
| SD_DLRFCNO | Flat Stove Connector (oval) | 4 | 7 lbs. | 333.72 | 4 | 6 lbs. | 303.92* |
| SD_DLRCNO | 30° Stove Connector (oval) | 4 | 10 lbs. | 249.33 | 4 | 10 lbs. | 507.07* |
| SD_DLRCNRO | 30° Stove Connector (round-oval) | 4 | 7 lbs. | 231.74 | 4 | 6 lbs. | 333.72* |
| SD6DLRKXC22 | Extend-a-Cap Kit (oval 10" x 22") | 1 | 6 lbs. | 420.78 | - | - | - |
| SD6DLRKXC20 | Extend-a-Cap Kit (oval 13" x 20") | 1 | 8 lbs. | 466.07 | - | - | - |
| SD8DLIK | Two-Ply Insulation Sleeve (60") | - | - | - | 1 | 12 | 218.86* |
| SD8DLRKXC22 | Extend-a-Cap Kit (oval 10" x 22") | - | - | - | 1 | 7 lbs. | 478.97* |
| SD8DLRKXC20 | Extend-a-Cap Kit (oval 13" x 20") | - | - | - | 1 | 8 lbs. | 665.46* |

Gas Venting

Section 400

| Page Number | Vendor | Product | Sold Regionally | Publish Date |
|----------------|------------------------------|--|--------------------|-----------------|
| 400-407 | M & G Dura-Vent | DirectVent Pro Pipe | | 01/25 |
| 408-409 | M & G Dura-Vent | Direct Vent Pro Concentric Flex Pipe | | 01/25 |
| 410-411 | M & G Dura-Vent | (CVS) Concentric Vent System Pipe (Power Vent) | | 01/25 |
| 412 | M & G Dura-Vent and Reliance | Flex Accessories | | 01/25 |
| 412 | Z-Flex | Aluminum Air Intake Ducting | | 02/24 |
| 412 | Z-Flex | Gas Venting, Kits and Accessories | | 02/24 |
| 413 | RH Peterson | Gas Shut-off Timer Valve | | 04/14 |
| 413 | Sturgis | Quick Disconnect | | 01/14 |
| 414 | Dante | Log Lighters & Valves | | 06/21 |
| 415 | Firegear | Whistle Free Flex Connectors & Valves | | 11/22 |
| 416-420 | Gastite and FlashShield | Flexible Gas Piping, Fittings & Accessories | | 08/22 |
| 421 | Condar | Air Supply Ventilator | | 08/24 |

PLEASE NOTE: Not all products are sold throughout all AES territories/regions. If "Sold Regionally" please contact AES Inside Sales for availability 800-682-9722

Or by visiting...



















For same day shipping, place order by: 1pm (CO), 2pm (CA, WA) and 11am (MN, TX). Give us a call at 1-800-682-9722 Associated Energy Systems - Serving you with distribution centers in: Kent, WA | West Sacramento, CA | Denver, CO | Dallas, TX | Rogers, MN

M & G DURA-VENT

DIRECTVENT PRO



Re-Designed, Re-Engineered

With so many innovations, DirectVent GS transformed to DirectVent Pro, offering stunning design, Engineered Excellence® and utilizing state-of-the art manufacturing.

Re-Designed Appearance...All black pipe lengths and elbows feature laser-welded seams for a sleek finish. Low profile locks and no hems or beads allow for a beautiful product that looks elegant in any interior.

Re-Engineered for Excellence...Tighter inner connections, no gaskets or sealants required*. All DirectVent Pro components are compatible with DirectVent GS stock, except for the new DirectVent Pro Pipe Extensions.
*Unless specified by the appliance manufacturer.



Engineered Excellence® with innovation and style...DirectVent Pro... specified exclusively by nearly every major stove and fireplace manufacturer in the U.S. and Canada.

- Unitized construction eliminates field assembly of inner and outer flues.
- Twist-lock connections provide quick, positive, fastener-free installation.
- Precision pipe and fittings have been engineered for optimum appliance performance. You can rely on DirectVent Pro to provide for safe, dependable performance from your direct vent stove or fireplace.
- Laboratory tested and listed with each appliance.
- Engineered to ensure optimum appliance performance in both vertical and horizontal vent configurations.
- Wind, rain and thermal performance tested for safe, dependable operation.
- To eliminate flame lift-off and burnouts, DirectVent Pro features precision fittings that are factory leak tested. In most cases, Dura-Vent twist-lock adapters are built-in by the appliance manufacturer to ensure a leak-proof connection between the vent and the appliance.

Designer Installations Made Easy

Simpson Dura-Vent offers the most complete product line in the industry to meet every installation need. Easy to install side-wall installations offer exciting new design options. From traditional through-the-roof installations, to fireplace inserts and wood stove conversions, DirectVent Pro has the technology and component parts to make every installation a success.

Applications

DirectVent Pro has been designed for use with direct vent stoves, heaters and fireplaces. DirectVent Pro, in combination with the gas appliance, has been tested and listed as a decorative gas appliance system, or as a direct vent heater system by a major testing agency such as U.L., AGA, CGA, Warnock Hersey or Omni.

Limited Lifetime warranty



400

M & G DURA-VENT

4" DIRECTVENT PRO - (4" I.D. - 6-5/8" O.D.)



| 4" Galvanized I | engths and Elbows | | | | |
|-----------------|---|------|---------|----------|---------|
| Item No. | Description | Pkg. | Wt./Cs. | Retail | Stocked |
| SD46DVA06 | 6" Galvanized Length | 6 | 7 lbs. | \$56.05 | Υ |
| SD46DVA09 | 9" Galvanized Length | 6 | 10 lbs. | 63.94 | Υ |
| SD46DVA12 | 12" Galvanized Length | 6 | 13 lbs. | 73.85 | Υ |
| SD46DVA18 | 18" Galvanized Length | 6 | 17 lbs. | 87.73 | Υ |
| SD46DVA24 | 24" Galvanized Length | 6 | 23 lbs. | 100.83 | Υ |
| SD46DVA36 | 36" Galvanized Length | 6 | 33 lbs. | 123.13 | Υ |
| SD46DVA48 | 48" Galvanized Length | 6 | 43 lbs. | 147.16 | Υ |
| SD46DVA60 | 60" Galvanized Length | 6 | 56 lbs. | 196.10 | Υ |
| SD46DVA08A | 8-1/2" Extension (3" - 7" Installed) | 6 | 8 lbs. | 54.88 | Υ |
| SD46DVA16A | 16" Extension (8" - 14 1/2" Installed) | 6 | 3 lbs. | 65.09 | Υ |
| SD46DVAE45 | Galvanized 45° Swivel Elbow | 6 | 9 lbs. | 99.58 | Υ |
| SD46DVAE90 | Galvanized 90° Swivel Elbow | 6 | 13 lbs. | 116.50 | Υ |
| 4" Black Length | ns and Elbows | | | | |
| SD46DVA06B | 6" Black Length | 1 | 2 lbs. | \$99.32 | Υ |
| SD46DVA09B | 9" Black Length | 1 | 2 lbs. | 98.28 | Υ |
| SD46DVA12B | 12" Black Length | 1 | 3 lbs. | 108.91 | Υ |
| SD46DVA18B | 18" Black Length | 1 | 3 lbs. | 122.81 | Υ |
| SD46DVA24B | 24" Black Length | 1 | 5 lbs. | 141.14 | Υ |
| SD46DVA36B | 36" Black Length | 1 | 6 lbs. | 172.36 | Υ |
| SD46DVA48B | 48" Black Length | 1 | 8 lbs. | 206.04 | Υ |
| SD46DVA60B | 60" Black Length | 1 | 8 lbs. | 274.56 | Υ |
| SD46DVA16AB | 16" Black Extension (8" - 14 1/2" Installed) | 1 | 3 lbs. | 95.98 | Υ |
| SD46DVAE45B | Black 45° Swivel Elbow | 1 | 2 lbs. | 130.30 | Υ |
| SD46DVAE90B | Black 90° Swivel Elbow | 1 | 3 lbs. | 152.20 | Y |
| SD46DVARD | Restrictor Disk | 3 | 1 lb. | 10.31 | Υ |
| 4" Supports an | d Firestops | | | | |
| SD46DVADC | Round Ceiling Support | 1 | 2 lbs. | \$128.46 | Υ |
| SD46DVACS | Cathedral Ceiling Support Box | 1 | 7 lbs. | 199.80 | Υ |
| SD46DVAWT | Wall Thimble | 6 | 20 lbs. | 100.83 | Υ |
| SD46DVAWTS | Slimline Wall Thimble for Sconce Terminations | 6 | 20 lbs. | 91.91 | Υ |
| SD46DVAWFS | Wall Firestop | 1 | 4 lbs. | 104.96 | Υ |
| SD46DVAWS | Wall Strap | 6 | 4 lbs. | 43.85 | Υ |
| SD46DVAFS | Ceiling Firestop | 6 | 6 lbs. | 24.30 | Υ |



Round Ceiling Support



Wall Thimble



Wall Strap



Catherdral Ceiling **Support Box**

M & G Dura-Vent

4" DirectVent Pro - (4" I.D. - 6-5/8" O.D.)



900

| 4" Caps and Fla | shings | | | | |
|-----------------|---|------|----------|----------|---------|
| Item No. | Description | Pkg. | Wt./Cs. | Retail | Stocked |
| SD46DVAVCH | High Wind Vertical Termination Cap | 1 | 2 lbs. | \$165.84 | Υ |
| SD46DVAVC | Low Profile Vertical Termination Cap | 1 | 2 lbs. | 196.47 | Υ |
| SD46DVAVCE | Extended Vertical Termination Cap | 1 | 4 lbs. | 356.77 | Υ |
| SD46DVAHRCS | Round Horizontal Termination Cap Square Base (Aluminum) | 1 | 5 lbs. | 238.40 | Υ |
| SD46DVAHSC | Sconce Horizontal Termination Cap (Aluminum) | 1 | 5 lbs. | 274.00 | Υ |
| SD46DVAHSCS | Sconce Horizontal Termination Cap (SS) | 1 | 5 lbs. | 878.79 | N |
| SD46DVAHSCC | Sconce Horizontal Termination Cap (Copper) | 1 | 5 lbs. | 1,045.85 | N |
| SD46DVAHC | Horizontal Square Termination Cap (Aluminum) | 1 | 5 lbs. | 411.41 | Υ |
| SD46DVAHCS | Horizontal Square Termination Cap (SS) | 1 | 5 lbs. | 911.02 | N |
| SD46DVAHCC | Horizontal Square Termination Cap (Copper) | 1 | 5 lbs. | 1,110.24 | N |
| SD46DVAWG | Horizontal Wind Guard | 1 | 3 lbs. | 271.76 | Υ |
| SD46DVASNK14 | Snorkel Termination Cap, 14" | 1 | 11 lbs. | 1,097.69 | Υ |
| SD46DVASNK36 | Snorkel Termination Cap, 36" | 1 | 17 lbs. | 1,256.01 | Υ |
| SD46DVAVSS | Vinyl Siding Standoff | 1 | 5 lbs. | 133.20 | Υ |
| SD46DVAF6DS | Aluminum Flashing 0/12 - 6/12 | 6 | 15 lbs. | 133.65 | Υ |
| SD46DVAF12DS | Aluminum Flashing 7/12 - 12/12 | 6 | 18 lbs. | 196.93 | Υ |
| SD46DVASC | Storm Collar | 6 | 3 lbs. | 20.59 | Υ |
| SD46DVAF6 | Adjustable Roof Flashing 0/12 - 6/12 | 6 | 15 lbs. | 70.84 | Υ |
| SD46DVAF12 | Steep Roof Flashing 7/12 -12/12 | 6 | 18 lbs. | 134.37 | Υ |
| SD46DVAFF | Flat Roof Flashing | 6 | 20 lbs. | 107.28 | Υ |
| SD46DVAES | Elbow Strap | 6 | 6 lbs. | 31.97 | Υ |
| SD46DVAIS | Attic Insulation Shield | 1 | 5 lbs. | 177.27 | Υ |
| SD46DVAVSK | Vinyl Siding Standoff Kit | 1 | 4.4 lbs. | 98.97 | Υ |
| SD46DVACFK | 4" x 6 5/8" Counter Flashing | 1 | - | 127.87 | Υ |



Snorkel Termination Cap



Vinyl Siding Standoff



Storm Collar



Adjustable Roof Flashing

Gas Venting

400

M & G Dura-Vent

5" DirectVent Pro - (5" I.D. - 8" O.D.)

| Dur | a | Vei | nt |
|-----------|----|-------|------|
| Member of | ಹಿ | M&G G | roup |

| 5" Galvanized Len | gths and Elbows | | | | |
|--------------------|--|------|---------|----------|---------|
| Item No. | Description | Pkg. | Wt./Cs. | Retail | Stocked |
| SD58DVA09 | 9" Galvanized Length | 4 | 8 lbs. | \$75.23 | Υ |
| SD58DVA12 | 12" Galvanized Length | 4 | 11 lbs. | 86.87 | Υ |
| SD58DVA18 | 18" Galvanized Length | 4 | 15 lbs. | 103.20 | Υ |
| SD58DVA24 | 24" Galvanized Length | 4 | 31 lbs. | 118.60 | Υ |
| SD58DVA36 | 36" Galvanized Length | 4 | 29 lbs. | 144.84 | Υ |
| SD58DVA48 | 48" Galvanized Length | 4 | 39 lbs. | 173.14 | Υ |
| SD58DVA60 | 60" Galvanized Length | 4 | 39 lbs. | 230.71 | Υ |
| SD58DVA08A | 8" Extension | 4 | 16 lbs. | 64.63 | Υ |
| SD58DVA16A | 16" Extension (8" - 14 1/2" Installed) | 4 | 11 lbs. | 81.36 | Υ |
| SD58DVAE45 | Galvanized 45° Swivel Elbow | 4 | 10 lbs. | 121.53 | Υ |
| SD58DVAE90 | Galvanized 90° Swivel Elbow | 4 | 12 lbs. | 141.75 | Υ |
| 5" Black Lengths a | and Elbows | | | | |
| SD58DVA06B | 6" Black Length | 1 | 2 lbs. | \$116.84 | Υ |
| SD58DVA09B | 9" Black Length | 1 | 3 lbs. | 178.97 | Υ |
| SD58DVA12B | 12" Black Length | 1 | 4 lbs. | 238.63 | Υ |
| SD58DVA18B | 18" Black Length | 1 | 5 lbs. | 144.47 | Υ |
| SD58DVA24B | 24" Black Length | 1 | 6 lbs. | 166.05 | Υ |
| SD58DVA36B | 36" Black Length | 1 | 9 lbs. | 202.79 | Υ |
| SD58DVA48B | 48" Black Length | 1 | 10 lbs. | 233.07 | Υ |
| SD58DVA60B | 60" Black Length | 1 | 10 lbs. | 322.99 | Υ |
| SD58DVA08AB | 8-1/2" Black Extension (3" - 7" Installed) | 1 | 4 lbs. | 99.26 | Υ |
| SD58DVA16AB | 16" Black Extension (8" - 14 1/2" Installed) | 1 | 4 lbs. | 119.99 | Υ |
| SD58DVAE45B | Black 45° Swivel Elbow | 4 | 3 lbs. | 179.26 | Υ |
| SD58DVAE90B | Black 90° Swivel Elbow | 4 | 4 lbs. | 209.07 | Υ |
| SD58DVARD | Restrictor Disk | 12 | 2 lbs. | 22.88 | Υ |
| 5" Supports and F | irestops | | | | |
| SD58DVADC | Round Ceiling Support | 1 | 2 lbs. | \$147.64 | Υ |
| SD58DVACS | Cathedral Ceiling Support Box | 1 | 7 lbs. | 249.75 | Υ |
| SD58DVAFS | Ceiling Firestop | 4 | 6 lbs. | 30.37 | Υ |
| SD58DVAWFS | Wall Firestop | 4 | 11 lbs. | 129.02 | Υ |
| SD58DVAWS | Wall Strap | 4 | 4 lbs. | 49.95 | Υ |
| SD58DVAES | Elbow Strap | 4 | 4 lbs. | 40.49 | Υ |
| SD58DVAWT | Wall Thimble | 4 | 15 lbs. | 136.90 | Υ |
| | | | | | |



Cathedral Ceiling Support Box



Ceiling Firestop



Wall Strap



Wall Thimble

M & G Dura-Vent

5" DirectVent Pro - (5" I.D. - 8" O.D.)



| 5" Caps and Flashi | ngs | | | | |
|--------------------|--|------|----------|----------|---------|
| Item No. | Description | Pkg. | Wt./Cs. | Retail | Stocked |
| SD58DVAVC | Low Profile Vertical Termination Cap | 1 | 3 lbs. | \$224.63 | Υ |
| SD58DVAVCH | High Wind Vertical Termination Cap | 1 | 3 lbs. | 196.98 | Υ |
| SD58DVAHC | Horizontal Square Termination Cap (Aluminum) | 1 | 6 lbs. | 467.78 | Υ |
| SD58DVAHCS | Horizontal Square Termination Cap (SS) | 1 | 5 lbs. | 1,134.45 | N |
| SD58DVAHCC | Horizontal Square Termination Cap (Copper) | 1 | 5 lbs. | 1,414.98 | N |
| SD58DVASNK14 | Snorkel Termination Cap, 14" | 1 | 14 lbs. | 1,207.47 | Υ |
| SD58DVASNK36 | Snorkel Termination Cap, 36" | 1 | 18 lbs. | 1,381.62 | Υ |
| SD58DVAF6DS | Aluminum Flashing 0/12 - 6/12 | 6 | 22 lbs. | 175.83 | Υ |
| SD58DVAF12DS | Aluminum Flashing 7/12 - 12/12 | 6 | 25 lbs. | 326.96 | Υ |
| SD58DVACFK | Counter Flashing | 1 | 5 lbs. | 185.35 | Υ |
| SD58DVASC | Storm Collar | 6 | 4 lbs. | 33.70 | Υ |
| SD58DVAF6 | Adjustable Flashing 0/12 - 6/12 | 6 | 22 lbs. | 130.78 | Υ |
| SD58DVAF12 | Steep Roof Flashing 7/12 - 12/12 | 6 | 25 lbs. | 231.90 | Υ |
| SD58DVAFF | Flat Roof Flashing | 4 | 18 lbs. | 144.50 | Υ |
| SD58DVAIS | Attic Insulation Shield | 1 | 9 lbs. | 221.57 | Υ |
| 5" Accessories | | | | | |
| SD58DVAX46 | 5/8" Reducer to 4x6 5/8 | 1 | 2.1 lbs. | \$130.69 | Υ |



Snorkel Termination Cap



Vinyl Siding Standoff



Storm Collar



Adjustable Roof Flashing

SD6DFA35K

SD3DFA25

SD3DFA35

SD3DFA50

SD4DFA25

SD4DFA35

SD4DFA50

SD5DFA25

SD5DFA35

SD3DFAFA

SD3DFAFC

SD3DFSFP

SD3DFSMS

SD3DFAT

SD3DFATP

SD3DFAVC

SD4DFAFA

SD4DFAFC

SD4DFSFP

SD4DFAT

SD4DFATP

SD4DFAVC

3" DuraFlex Accessories

4" DuraFlex Accessories

300

1

1

1

1

1

1

1

1

6

6

6

6

6

6

6

6

6

6

1

6

24 lbs.

7 lbs.

9 lbs.

12 lbs.

10 lbs.

12 lbs.

16 lbs.

9 lbs.

14 lbs.

4 lbs.

1 lbs.

3 lbs.

4 lbs.

3 lbs.

9 lbs.

5 lbs.

1 lbs.

4 lbs.

2 lbs.

6 lbs.

4 lbs.

677.11

\$233.89

295.44

449.35

295.44

415.50

594.01

369.31

523.20

\$32.41

27.26

54.66

18.22

49.25

101.52

\$46.74

29.21

71.58

280.42

52.31

113.85

245.62

Υ

Υ

Υ

Υ

Υ

Υ

Ν

Υ

Υ

Υ

Υ

Υ

Υ

Υ

Ν

Ν

Ν

Ν

Gas Venting

400

M & G Dura-Vent

DuraFlex Aluminum Liner Only

DuraFlex Aluminum Flex Liner

6" x 35' DuraFlex Liner Kit

Single wall .010" (2-ply of .005") aluminum, listed to UL1777.

3" x 25' DuraFlex Liner Only

3" x 35' DuraFlex Liner Only

3" x 50' DuraFlex Liner Only

4" x 25' DuraFlex Liner Only

4" x 35' DuraFlex Liner Only

4" x 50' DuraFlex Liner Only

5" x 25' DuraFlex Liner Only

5" x 35' DuraFlex Liner Only

3" Female Flex Adapter

4" Female Flex Adapter

4" Flex Connector

4" Flex Puller

4" Tee w/Cap

4" Top Plate

4" Cap

3" Flex Connector

3" Mortar Sleeve

3" Flex Puller

3" Top Plate

3" Tee

3" Cap

| Dur | a | Ve | n | t |
|-----------|----|-----|-----|----|
| Member of | ಹಿ | M&C | Gro | ир |

| DuraFlex Alı | ıminum Liner Kits | | | | |
|-----------------|--|----------------|-------------|---------------|---------|
| Single wall .01 | .0" (2-ply of .005") aluminum, listed to UL1777. Kit | includes: Flex | Length, 16" | ' x 16" Top F | late, |
| Cap and Mort | ar Sleeve | | | | |
| Item No. | Description | Pkg. | Wt./Cs. | Retail | Stocked |
| SD3DFA25K | 3" x 25' DuraFlex Liner Kit | 1 | 10 lbs. | \$378.56 | Υ |
| SD3DFA35K | 3" x 35' DuraFlex Liner Kit | 1 | 11 lbs. | 446.26 | Υ |
| SD4DFA25K | 4" x 25' DuraFlex Liner Kit | 1 | 12 lbs. | 403.16 | Υ |
| SD4DFA35K | 4" x 35' DuraFlex Liner Kit | 1 | 15 lbs. | 492.44 | Υ |
| SD5DFA25K | 5" x 25' DuraFlex Liner Kit | 1 | 16 lbs. | 477.04 | Υ |
| SD5DFA35K | 5" x 35' DuraFlex Liner Kit | 1 | 19 lbs. | 664.80 | N |
| SD6DFA25K | 6" x 25' DuraFlex Liner Kit | 1 | 22 lbs. | 523.20 | Υ |
| SD6DFA35K | 6" x 35' DuraFlex Liner Kit | 1 | 24 lbs. | 677.11 | N |



uraFlex Liner



Flex Connector





Flex Puller



Tee w/Cap



DuraFlex Liner Kit



Cap



Masonry Sleeve



Female Adapter

M & G Dura-Vent

DirectVent Pro

| Termination Kits | | | | | | | |
|---------------------|--|------|---------|----------|---------|--|--|
| 4" x 6-5/8", twist- | 4" x 6-5/8", twist-lock connection provides quick, positive, fastener-free installation. | | | | | | |
| Item No. | Description | Pkg. | Wt. | Retail | Stocked | | |
| SD46DVAKHA | Horizontal Termination Kit A | 1 | 16 lbs. | \$624.93 | Υ | | |
| | Includes: 90° Black Elbow (46DVAE90B), Wall Thimble Cover (46DVADC), 24" Length Black (46DVA24B) | | | | | | |
| & 8-1/2" Pipe Ext | ension Black (46DVA08AB). Cap Not Included. | | | | | | |
| SD46DVAKHC | Horizontal Termination Kit P | 1 | 14 lbs. | 738.36 | Υ | | |
| | | | | | | | |

Includes: 90° Black Elbow (46DVAE90B), Wall Thimble (46DVAWT), Wall Thimble Cover (46DVADC), 24" Length Black (46DVA24B) & 8-1/2" Pipe Extension Black (46DVA08AB). Cap and Adjuster Not Included.

| Chimney Liner Flex Extensions | | | | | | | |
|---|---------------|---|--------|----------|---|--|--|
| Flexible 2 ply .010" aluminum compressed lengths. 3" flex used with co-linear system. | | | | | | | |
| SD3DFA25 | 3" x 25' Flex | 1 | 7 lbs. | \$233.89 | Υ | | |
| SD3DFA35 | 3" x 35' Flex | 1 | 9 lbs. | 295.44 | Υ | | |

Chimney Liner Termination Kit

Chimney Liner Termination Kit connects co-linear flexible vent to co-axial termination. Kit includes termination connector and flashing. Direct Vent GS 4" x 6-5/8" termination caps, flex lengths and appliance connector are sold separately. Must be tested and listed for each appliance. Refer to your stove manufacturer's installation instructions for specifics.

| SD46DVAGK | Direct Vent Chimney Liner Termination Kit | 1 | 6 lbs. | \$344.78 | Υ |
|-----------|--|---|--------|----------|---|
| | Includes: Termination Connector, Flashing. | | | | |

Complete Co-Linear Kits

For use with inserts with 3" co-linear intake and exhaust ports. Kits include Intake and Exhaust runs, Flashing, Flex Connector and High-Wind or Prairie Cap.

| riasiling, riex conflector and riight-wind of France Cap. | | | | | |
|---|--|---|---------|----------|---|
| SD46DVACL33 | 3" x 35' Co-Linear Kit w/High Wind Cap | 1 | 22 lbs. | \$700.81 | Υ |
| SD46DVACL34 | 3" x 35' (Air Intake) and 4" x 25' (Exhaust) Co- Linear Kit w/High Wind Cap | 1 | 22 lbs. | 700.81 | Υ |
| SD46DVACL33P | 3" x 35' Co-Linear Kit w/Prairie Cap | 1 | 22 lbs. | 773.31 | Υ |
| SD46DVACL34P | 3" x 35' Intake, 4" x 35' Exhaust Co-Linear Kit w/Prairie Cap | 1 | 22 lbs. | 773.31 | Υ |

Co-Linear Flex Connectors

For use with a flex connector on inserts with 3" co-linear intake and exhaust ports.

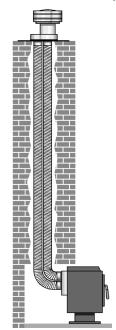
| SD46DVAADF | Co-linear Flex Connector | 2 | 1 lh | ¢75 55 | V |
|------------|-----------------------------|---|-------|---------|---|
| 3D40DVAADF | Co-illiear Flex Collifector | 4 | 1 lb. | \$75.55 | T |

Co-axial to Co-linear Appliance Connector

Co-Linear Adapter Connector for stoves with 4" x 6-5/8" co-axial outlets. Refer to appliance manufacturer's installation instructions. Uses 3" Flex.

| SD46DVAGCL | Standard Appliance Connector | 1 | 3 lbs. | \$319.50 | V |
|------------|---------------------------------------|---|--------|----------|---|
| 3D40DVAGCE | Standard Appliance Connector | 1 | 3 103. | \$319.50 | ' |
| SD46DVATCL | Travis Industries Appliance Connector | 1 | 3 lbs. | 319.50 | Υ |
| SD46DVAVCL | Vermont Castings Appliance Connector | 1 | 3 lbs. | 319.50 | Υ |
| SD46DVAADP | Appliance Adapter | 1 | 3 lbs. | 105.47 | Υ |







Chimney Liner Termination Kit



Co-Linear Kit w/High Wind Cap



Co-axial to Co-linear Appliance Connector



Flex

Gas Venting

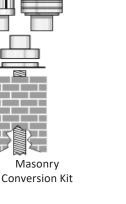
M & G Dura-Vent

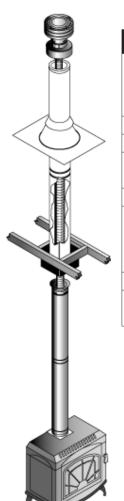
DirectVent Pro

| Masonry Chimney Conversion Kits | | | | | | | |
|---|--|---------------------------|------------|---------------|-------|--|--|
| , | Masonry Conversion Kit for $4" \times 6-5/8"$ ves to direct vent gas stoves. | Direct Vent gas | stoves. Ch | nange out exi | sting | | |
| Item No. | Description | otion Pkg. Wt. Retail Std | | | | | |
| SD46DVAKMC | Masonry Conversion Kit | 1 | 7 lbs. | \$514.16 | Υ | | |
| Kit includes: Cap Adapter, 18" x 18" flashing, round ceiling support/wall thimble cover and retro connector. Purchase 4" flex extension and termination cap separately. | | | | | | | |
| SD46DVAKCT Masonry Conversion Kit 1 3 lbs. 198.74 Y | | | | | | | |
| Kit includes: Cap Adapter and 18" x 18" flashing. | | | | | | | |









Class A Chimney Conversion Kits

Class A Chimney Conversion Kit for 4" x 6-5/8" Direct Vent gas stoves. Change out existing woodburning stoves to direct vent gas stoves though existing class A chimney system. Chimney Conversion Kits include cap adapter and a retro connector collar. Purchase 4" flex extension and termination cap separately.

| Item No. | Description | Pkg. | Wt. | Retail | Stocked |
|------------|------------------|------|--------|----------|---------|
| SD46DVAKCA | Conversion Kit A | 1 | 3 lbs. | \$426.70 | Υ |


Fits the following chimneys or others with a 6" I.D. and up to 8" O.D.: Metalbestos, Pro-Jet, Hart & Cooley, ICC, Security, Jackes-Evans.

| SD46DVAKCB | Conversion Kit B | 1 | 3 lbs. | 426.70 | Υ |
|------------|------------------|---|--------|--------|---|
|------------|------------------|---|--------|--------|---|

Fits the following chimneys or others with 6-8" I.D. and up to 10" O.D.: Simpson Dura-Vent (6" I.D.), Jackes-Evans (7" & 8"I.D.), Air-Jet (6" I.D.), Hart & Cooley (7" & 8" I.D.), ICC (7" & 8" I.D.), Metal-Fab (6" & 7" I.D.), Pro-Jet (7" & 8" I.D.), American Metal (6" & 7" I.D.), Security (8" I.D.), Metalbestos (7" & 8" I.D.).

| SD46DVAKCC | Conversion Kit C | 1 | 3 lbs. | 426.70 | Υ |
|------------|------------------|---|--------|--------|---|

Fits the following chimneys or others with 7-8" I.D. and up to 12" O.D.: Simpson Dura-Vent (7" & 8" I.D.). Air-Jet (8" I.D.), American Metals (8" I.D.), Metal-Fab (8" I.D.).



Gas Venting

M & G DURA-VENT

DIRECTVENT PRO CONCENTRIC FLEX



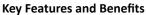


Versatility and Simplicity

Concentric Flex can be used as a cost-effective alternative to 45-degree elbows when offsetting around an obstacle such as a stud, joint or truss. It allows you to put the vent EXACTLY where you need it, and in a hurry. Using this approach can speed up installation time, save on parts, and help to minimize the number of joints between pipe sections.

We have all been there. The customer wants the fireplace positioned in such a way that the outlet always seems to line up with an obstacle – like a wall stud, electrical wiring, or vent stack for plumbing. No problem! DirectVent Pro Concentric Flex allows you to quickly adjust the positioning of the vent to hit the desired stud space in any up & out or cross-corner installation. The same is true for a joist or truss in vertical installations.

Single-offset? Double-offset? Simply adjust a length of DVP Concentric Flex to suit the application.



Fully compatible with DirectVent Pro. This gives you the best of both worlds - the robust, long-lasting, professional reputation of our rigid system combined with the infinite convenience of concentric flex when you need it, where you need it.



Twist-Lock Connection

Our concentric flex features the same twist-lock you already know. This makes assembly easy on fireplaces that are already equipped with a twist-lock outlet. No need for messy sealants or screws here. This also allows you to use concentric flex in combination with other DirectVent Pro parts you already have in the truck or on the shelf.

Factory-Installed Spacer

DVP Concentric Flex comes with a factory-installed spacer. This eliminates the fear associated with hot-spots and compromised clearances-to-combustibles. With field-assembled product, spacers can be overlooked or misplaced at the wrong intervals. Spacers can also slip out of place. Not only is our spacer firmly attached, it runs continuously through each length from one end to the other. This results in a consistent air gap between the inner flue and outer air intake.

Unique Overlapping Collar Design

Unlike systems offered by competitors, there is no need to improvise when attempting to attach flex on the downstream end of the vent. Simply twist-lock the pipe together as you normally would, then pull the outer flex up into place, and fasten the two overlapping collars together using supplied screws. Quick, simple, and easy with no compromises.

Three Convenient Lengths

DirectVent Pro Concentric Flex is available in 3-foot, 5-foot, and 10-foot lengths for use with DirectVent Pro 46DVA and 58DVA venting. Each length ships from the factory compressed within a compact box. The smaller packaging takes up less space on the shelf and in the truck during transport. At the jobsite, the inner and outer lengths are easily stretched independently to your exact requirements.

Construction

The inner and outer flex on DirectVent Pro Concentric Flex is made with two-ply aluminum. It is designed to withstand the high heat of exhaust emitted from any approved gas fireplace. The outer's role is to conduct combustion air and is robust enough to meet all impact and puncture test requirements.

Gas Venting

M & G DURA-VENT

DIRECTVENT PRO CONCENTRIC FLEX



| 4" Lengths | | | | | |
|--------------|-----------------------------------|------|---------|----------|---------|
| Item No. | Description | Pkg. | Wt./Cs. | Retail | Stocked |
| SD46DVA36FF | (4x6) 36" Concentric Flex Length | | 4 lbs. | \$264.64 | Υ |
| SD46DVA60FF | (4x6) 60" Concentric Flex Length | | 5 lbs. | 345.50 | Υ |
| SD46DVA120FF | (4x6) 120" Concentric Flex Length | | 12 lbs. | 602.80 | Υ |
| 5" Lengths | | | | | |
| SD58DVA36FF | (5x8) 36" Concentric Flex Length | | 5 lbs. | \$308.75 | Υ |
| SD58DVA60FF | (5x8) 60" Concentric Flex Length | | 9 lbs. | 411.67 | Υ |
| SD58DVA120FF | (5x8) 120" Concentric Flex Length | | 14 lbs. | 713.06 | Υ |

Gas Venting

M & G Dura-Vent

CVS - Concentric Vent System - Stainless Steel Liner



900

| CVS Lengths | | | | |
|----------------------|---|------|----------|---------|
| Item No. | Description | Pkg. | Retail | Stocked |
| SD35CVS06 | 3"x5" CVS 6" Pipe Length | 6 | \$59.59 | Υ |
| SD35CVS06 B | 3"x5" CVS 6" Pipe Length BLACK | 6 | 116.98 | N |
| SD35CVS12 | 3"x5" CVS 12" Pipe Length | 6 | 91.53 | Υ |
| SD35CVS12 B | 3"x5" CVS 12" Pipe Length BLACK | 6 | 116.99 | N |
| SD35CVS24 | 3"x5" CVS 24" Pipe Length | 6 | 101.08 | Υ |
| SD35CVS24 B | 3"x5" CVS 24" Pipe Length BLACK | 6 | 168.71 | N |
| SD35CVS36 | 3"x5" CVS 36" Pipe Length | 6 | 125.56 | Υ |
| SD35CVS36 B | 3"x5" CVS 36" Pipe Length BLACK | 6 | 194.15 | N |
| CVS Adjustable | Lengths | | | |
| SD35CVS12TA | 3"x5" CVS 12" Telescoping Adjustable Pipe Length | 6 | \$135.13 | Υ |
| SD35CVS18TA | 3"x5" CVS 18" Telescoping Adjustable Pipe Length | 6 | 265.91 | Υ |
| SD35CVS18TA B | 3"x5" CVS 18" Telescoping Adjustable Pipe Length BLACK | 6 | 296.70 | N |
| CVS Flashings | | | | |
| SD35CVSDSA | 3"x5" CVS Dead Soft Adjustable Flashing 0/12 - 6/12 Pitch | 1 | \$137.05 | Υ |
| SD35CVSF | 3"x5" CVS Adjustable Flashing 0/12 - 6/12 Pitch | 1 | 41.60 | Υ |
| CVS Elbows | | | | |
| SD35CVSE45 | 3"x5" CVS 45 Degree Elbow | 6 | \$127.68 | Υ |
| SD35CVSE45 B | 3"x5" CVS 45 Degree Elbow BLACK | 6 | 179.32 | N |
| SD35CVSE90 | 3"x5" CVS 90 Degree Elbow | 6 | 135.91 | Υ |
| SD35CVSE90 B | 3"x5" CVS 90 Degree Elbow BLACK | 6 | 192.07 | N |
| CVS Tees | | | | |
| SD35CVST | 3"x5" Tee w/Cleanout | - | \$286.47 | N |
| SD35CVST B | 3"x5" Tee w/Cleanout BLACK | - | 317.16 | N |
| CVS Caps | | | | |
| SD35CVSHCR | 3"x5" CVS Horizontal Cap | 1 | \$295.43 | Υ |
| SD35CVSVC | 3"x5" CVS Vertical Cap | 1 | 389.99 | Υ |
| More CVS on nex | t page | | | |



01/25

400

Gas Venting

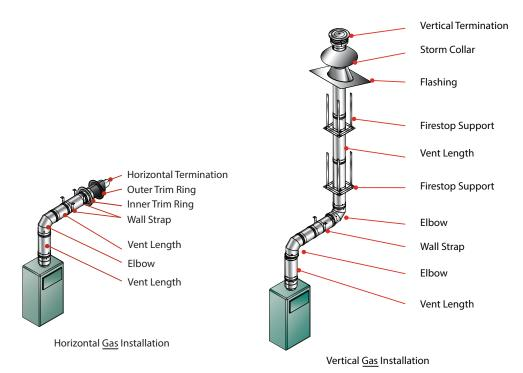
300

M & G Dura-Vent

CVS - Concentric Vent System - Stainless Steel Liner

| DuraVent |
|-----------------------|
| Member of 👶 M&G Group |

| CVS Accessories | s (Supports, Collars, Plates, etc.) | | | |
|-----------------------|---|------|----------|---------|
| Item No. | Description | Pkg. | Retail | Stocked |
| SD35CVSRS | 3"x5" CVS Roof Support | 1 | \$40.43 | N |
| SD35CVSIS | 3"x5" CVS Attic Insulation Shield | 1 | 199.73 | Υ |
| SD35CVSSC | 3"x5" CVS Storm Collar | 1 | 14.36 | Υ |
| SD35CVSTRO | 3"x5" CVS Exterior Trim Plate | 12 | 12.79 | Υ |
| SD35CVSTRI | 3"x5" CVS Interior Trim Plate | - | 11.77 | N |
| SD35CVSWP10 | 3"x5" CVS Wall Plate 10x10 | 12 | 32.45 | Υ |
| SD35CVSWS | 3"x5" CVS Wall Strap | 12 | 46.08 | Υ |
| SD35CVSWT | 3"x5" CVS Wall Thimble | 1 | 131.94 | Υ |
| SD35CVSWTP | 3"x5" CVS Wall Thimble (Includes Insulation Ring) | 1 | 155.51 | Υ |
| SD35CVSCD | 3"x5" CVS Universal Condensate Drain | - | 236.22 | N |
| SD35CVSCD B | 3"x5" CVS Universal Condensate Drain BLACK | - | 277.64 | N |
| SD35CVSTI | 3"x5" CVS Air Instake Manifold | - | 200.53 | N |
| SD35CVSTI B | 3"x5" CVS Air Instake Manifold BLACK | - | 225.08 | N |
| CVS Increaser/R | Reducer | | | |
| SD35CVSX3PVP | 3" Diameter Increaser 35CVS | 1 | \$135.05 | Υ |
| SD35CVSX3PVP B | 3" Diameter Increaser 35CVS BLACK | 1 | 161.65 | Υ |
| SD35CVSX46DVA | 3"X5" Diameter Increaser (to 4"X6" DVA) | - | 161.64 | Υ |
| SD35CVSX58DVA | 3"X5" Diameter Increaser (to 5"X8" DVA) | - | 174.57 | Υ |
| SD46DVAX35CVS | 4"X6" Diameter Decreaser (to 3"X5" CVS) | - | 158.41 | Υ |
| SD58DVAX35CVS | 5"X8" Diameter Decreaser (to 3"X5" CVS) | - | 174.57 | Υ |
| SD35CVST3 | 3"x5" CVS Increaser Tee w/Cleanout | - | 270.10 | N |
| SD35CVST3B | 3"x5" CVS Increaser Tee w/Cleanout BLACK | - | 296.70 | N |



Aluminum Flex Liner Accessories

| 3" Accessori | es | | |
|--------------|--|---------|---------|
| Item No. | Description | Retail | Stocked |
| SD3DFAFC | 3" Universal Adapter to Flex Connector | \$27.26 | Υ |
| | For connecting aluminum flex to B-vent | | |
| RM3NC | 3" Nose Cone | 47.00 | N |
| 4" Accessori | es | | |
| SD4DFAFC | 4 Universal Adapter to Flex Connector | \$29.21 | Υ |
| | For connecting aluminum flex to B-vent | | |



Aluminum Flex Air Ducting

| Aluminum Air | Intake Ducting | | |
|--------------|---|---------|---------|
| | nnection hose, providing combustion air for fireplaces and stoves inum .005 thickness. | 5. | |
| Item No. | Description | Retail | Stocked |
| ZFAF225 | (ZF1TLXXXX0225) 2" x 25' Aluminum Flex Duct | \$91.00 | Υ |
| ZFAF525 | (ZF2GAXXXX0525) 5" x 25' Aluminum Flex HVAC Duct | 203.00 | Υ |
| ZF2FAKXXX04 | 10' Fresh Ar Kit Includes Alum. Flex 10' Insulation Sleeve Exterior Intake Hood & 2 Clamps | 133.00 | Υ |



Aluminum Air Intake Ducting

Gas Venting, Kits and Accessories

| Gas Venting, Ki | ts and Accessories | | |
|-----------------|---|----------|---------|
| Item No. | Description | Retail | Stocked |
| ZF2DV4705 | DV Gas Kit - 4/7" x 5' Co-Axial - Flex Only | \$294.00 | Υ |
| ZF2DV4710 | DV Gas Kit - 4/7" x 10' Co-Axial - Flex Only | 437.00 | Υ |
| ZF2DV5805 | DV Gas Kit - 5/8" x 5' Co-Axial - Flex Only | 335.00 | Υ |
| ZF2DV5810 | DV Gas Kit - 5/8" x 10' Co-Axial - Flex Only | 497.00 | Υ |
| ZF2DVK40705HT | DV Gas Horizontal Square Term Kit - 4/7" x 5' - Includes Flex, Spacers, Supports and Screws | \$498.00 | Y |
| ZF2DVK40710HT | DV Gas Horizontal Square Term Kit - 4/7" x 10' - Includes Flex, Spacers, Supports and Screws | 699.00 | Υ |
| ZF2DVK50805HT | DV Gas Horizontal Square Term Kit - 5/8" x 5' - Includes Flex, Spacers, Supports and Screws | 698.00 | Υ |
| ZF2DVK50810HT | DV Gas Horizontal Square Term Kit - 5/8" x 10' - Includes Flex, Spacers, Supports and Screws | 766.00 | Υ |
| ZF2DVC47 | DV Gas 4/7" Coupler | 99.00 | Υ |
| ZF2DVC58 | DV Gas 5/8" Coupler | 106.00 | Υ |
| ZF2DVFS47 | DV Gas 7" Firestop | 54.00 | Υ |
| ZF2DVFS58 | DV Gas 8" Firestop | 56.00 | Υ |
| ZF2DVWT47 | DV Gas 4/7" Thimble | 83.00 | Υ |
| ZF2DVWT58 | DV Gas 5/8" Thimble | 88.00 | Υ |

300

Gas Venting

RH Peterson

Gas Timer Valve

| Automatic 3 Hour Timer Gas Safety Shut-Off Valve | | | | | | |
|--|---|---------|---------|--|--|--|
| RH Peterson Safety Timer offers additional safety by automatically shutting off the gas flow at pre-set times. | | | | | | |
| Features a flow | Features a flow capacity of 100,000 BTUs. Can be used for Natural Gas or Propane. | | | | | |
| Item No. | Description | Retail | Stocked | | | |
| RH3090 | F.M. Automatic Timer Safety Shut-Off Valve - 3 Hour | \$85.00 | Υ | | | |
| RH3092A | F.M. Automatic Timer Safety Shut-Off Valve - 1 Hour | 85.00 | Υ | | | |



Gas Timer Valve

Quick Disconnect

The improved M.B. Sturgis appliance connector meets or exceeds the temperature, pull, and crush requirements of the ANSI Z21.54 standard for portable appliance connectors. These connectors are commonly used with outdoor residential cooking equipment, outdoor commercial and non-commercial cooking equipment, heaters, generators, and many other applications. M.B. Sturgis can manufacture gas hose connectors from 3/8" ID to 2" ID.

Quick Disconnect


| Item No. | Description | Retail | Stocked |
|--------------|---|---------|---------|
| AES103186144 | Sturgis 12' NG/LP Hose With Quick Disconnect | \$59.00 | Υ |
| AES104007 | Sturgis 3/8" NG Quick Disconnect w/Ball Valve Assy (Shut-off Valve) | 46.90 | Υ |
| AES104116 | Sturgis LP Quick Disconnect 1/4" FPT (For Use w/5 Gal. LP Tank | 31.80 | N |
| AES104406P | *Sturgis Safe 375 Quick Disconnect Assembly for 103003144 - SPECIAL ORDER | 31.80 | N |



Dante

Log Lighters & Valves

| Log Lighters | | | | |
|-----------------|---|------|---------|---------|
| 30,000 BTU. 17" | Standard. 15 jet burner holes. Includes log lighter only. | | | |
| Item No. | Description | Pkg. | Retail | Stocked |
| CE611NG | Straight/Angled, Natural Gas, Carded | 12 | \$42.00 | Υ |
| CE611LP | Straight/Angled, LP Gas, Carded | 12 | 42.00 | Υ |



| Dante Gas Valve | es with Key | | | |
|------------------|--|-------------------|--------------|---------|
| This is the only | valve on the market machined out of solid brass stock. Soft so | eat globe type va | lve that eli | minates |
| porosity proble | ms found in sand casting valves. Certified by CSA Internationa | al. Withstands up | to 50 lbs. | of |
| pressure. Valve | comes with 1/4" key and floor plate. | | | |
| Item No. | Description | Pkg. | Retail | Stocked |
| CECP910BR | Straight, Polished Brass - Globe Valve | 36 | \$46.00 | Υ |
| CECP910CR | Straight, Polished Chrome - Globe Valve | 36 | 46.00 | Υ |
| CECP911BR | Angled, Polished Brass - Globe Valve | 36 | 46.00 | Υ |
| CECP911CR | Angled, Polished Chrome - Globe Valve | 36 | 46.00 | Υ |
| 3" Replacement | t Keys | | | |
| CENKY3CR | Polished Chrome 1/4" and 5/16", Universal Key | | 9.00 | Υ |
| CENKY3BR | Polished Brass 1/4" and 5/16", Universal Key | | 9.00 | Υ |
| 8" Replacemen | t Keys | | | |
| CENKY8CR | Polished Chrome 1/4" and 5/16", Universal Key | | 14.00 | Υ |
| CENKY8BR | Polished Brass 1/4" and 5/16", Universal Key | | 14.00 | Υ |
| 12" Replaceme | nt Keys | | | |
| CENKY12CRB | Polished Chrome 1/4" and 5/16", Universal Key | | 20.00 | Υ |
| CENKY12BRB | Polished Brass 1/4" and 5/16", Universal Key | | 20.00 | Υ |
| 18" Replaceme | nt Keys | | | |
| CENKY18CRB | Polished Chrome 1/4" and 5/16", Universal Key | | 27.00 | N |
| CENKY18BRB | Polished Brass 1/4" and 5/16", Universal Key | | 27.00 | N |
| 24" Replaceme | nt Keys | | | |
| CENKY24BRB | Polished Brass 1/4" and 5/16", Universal Key | | 37.00 | N |
| Accessories | | · | | |
| CEFPGVBR | Polished Brass Floor Plate | | 11.00 | N |
| CEFPGVCR | Polished Crome Floor Plate | | 11.00 | Υ |



Log Lighter



Log Lighter



1/4 Turn Ball Valves

Gas Venting

500

Firegear
Flex Connectors & Valves



| Firegear Whistle F | ree Black Coated Flex Connectors w/Fitting | | |
|---------------------|---|---------|---------|
| Item Number | Description | Retail | Stocked |
| FGT102213212 | 3/8" OD 3/8" MIP x 1/2" FIP x 12" - Black Coated | \$25.85 | LTSD |
| FGT102213218 | 3/8" OD 3/8" MIP x 1/2" FIP x 18" - Black Coated | 35.10 | LTSD |
| FGT102213224 | 3/8" OD 3/8" MIP x 1/2" FIP x 24" - Black Coated | 40.00 | LTSD |
| FGT102213230 | 3/8" OD 3/8" MIP x 1/2" FIP x 30" - Black Coated | 47.00 | LTSD |
| FGT102213236 | 3/8" OD 3/8" MIP x 1/2" FIP x 36" - Black Coated | 59.25 | LTSD |
| FGT202213212 | 1/2" OD 3/8" MIP x 1/2" FIP x 12" - Black Coated | 31.70 | LTSD |
| FGT202213218 | 1/2" OD 3/8" MIP x 1/2" FIP x 18" - Black Coated | 40.10 | LTSD |
| FGT202213224 | 1/2" OD 3/8" MIP x 1/2" FIP x 24" - Black Coated | 49.05 | LTSD |
| FGT202213230 | 1/2" OD 3/8" MIP x 1/2" FIP x 30" - Black Coated | 57.65 | LTSD |
| FGT202213236 | 1/2" OD 3/8" MIP x 1/2" FIP x 36" - Black Coated | 64.25 | LTSD |
| Firegear Whistle F | ree Stainless Steel Flex Connectors w/Fitting | | |
| The following conne | ctors will not ship until stock of it's discontinued counterpart above has been deplete | d. | |
| Item Number | Description | Retail | Stocked |
| FGT200989810 | 1/2" OD (3/8" ID) x 10", with 1/2" OD Flare Nuts | \$19.00 | TBD |
| FGT200989816 | 1/2" OD (3/8" ID) x 16", with 1/2" OD Flare Nuts | 29.00 | TBD |
| FGT200989822 | 1/2" OD (3/8" ID) x 22", with 1/2" OD Flare Nuts | 39.00 | TBD |
| FGT200989828 | 1/2" OD (3/8" ID) x 28", with 1/2" OD Flare Nuts | 49.00 | TBD |
| FGT200989834 | 1/2" OD (3/8" ID) x 34", with 1/2" OD Flare Nuts | 49.00 | TBD |
| FGT200989846 | 1/2" OD (3/8" ID) x 46", with 1/2" OD Flare Nuts | 59.00 | TBD |



GAS BTU RATING FOR FIREGEAR FLEX CONNECTORS

| Туре | 12" | 18" | 24" | 30" | 36" | 48" |
|---------|---------|--------|--------|--------|--------|-----|
| 3/8" OD | 48,000 | 43,600 | 40,000 | 36,400 | 33,400 | - |
| 1/2" OD | 102,000 | 93,100 | 85,000 | 77,100 | 60,500 | |

| Firegear Shut-Off Valves | | | | | |
|--------------------------|--|---------|---------|--|--|
| Item Number | Description | Retail | Stocked | | |
| FG01387 | 3/8" Flare x 1/2" FIP Brass Straight Valve 25/cs | \$19.50 | LTSD | | |
| FG01487 | 1/2" Flare x 1/2" FIP Gas Valve 25/cs | 20.70 | LTSD | | |
| FG01266 | Flare Ball Valve 3/8" OD Flare x 3/8" OD Flare | 16.00 | LTSD | | |
| FG01288 | Flare Ball Valve 1/2" OD Flare x 1/2" OD Flare | 17.50 | LTSD | | |
| Firegear Key Valves | Firegear Key Valves | | | | |
| FGKEYPC12 | 12" Polished Chrome Key for Key Valve | \$19.00 | N | | |
| FGKVPC12 | High Capacity Straight Key Valve with Polished Chrome Cover and 12" Key, 350,000 BTU @ 1/2 PSI | 89.00 | Υ | | |

Gas Venting

Gastite

Flexible Gas Piping



| -1 11 0 | 51.1 | | | |
|-------------------|--|----------------|--------------|---------|
| Flexible Gas | Piping | | | |
| | | | | |
| Item Code | Item Name | Ship Weight | Retail Price | Stocked |
| Mounting Kits (So | old Per Box) | | | |
| TFGLC1 | Gas Load Center Kit 14 1/2" x 24" x 3 1/2" | 12 lbs. | \$ 448.70 | N |
| TFMBRACE110 | Manifold Mounting Kit | 2 lbs. | \$ 33.12 | N |
| TFLBRACE120 | Termination Mounting Kit Fits 3/8", 1/2", 3/4", 1" CSST | 1 lbs. | \$ 9.25 | N |
| Mainfolds | | | | |
| | Shop assembled tee/close nipple manifolds are also approved for | system use. | | |
| TF3PORTMAN | Cast 3 Port w/PT Port - 3/4" F x 3@1/2" F x 1/2" F | 2 lbs. | \$ 75.95 | N |
| TF4PORTMAN10 | Cast 4 Port w/PT Port - 3/4" F x 4@1/2" F x 1/2" F | 2 lbs. | \$ 83.51 | N |
| TF5PORTMAN1 | Cast 5 Port w/PT Port - 3/4" F x 1@3/4" F x 4@1/2" F x 1" F | 2 lbs. | \$ 104.45 | N |
| Metal Tubing Stra | aps | | | |
| TFMSTRAPS8250 | Fits 1/2" Tubing, Sold per box | 5 lbs. | \$ 0.25 | N |
| TFMSTRAPS11150 | Fits 3/4" Tubing, Sold per box | 3 lbs. | \$ 0.29 | N |
| TFMSTRAPS16100 | Fits 1" Tubing, Sold per box | 4 lbs. | \$ 0.72 | N |
| TFMSTRAPS2050 | Fits 1-1/4" Tubing, Sold per box | 3 lbs. | \$ 1.12 | N |
| Striker Plates | | | | |
| | Helps protect tubing from accidental puncture by nails, e | ic. | | |
| TFM20525 | Full Striker Plate, 3" x 12" | 1 lbs. | \$ 10.32 | N |
| TFM20150 | Half Striker Plate, 3" x 7" | 1 lbs. | \$ 5.40 | Υ |
| TFM204100 | Quarter Striker Plate, 3" x 2" | 2 lbs. | \$ 2.24 | Y |
| TFM21010 | Striker Plate, 6" x 17" | 2 lbs. | \$ 42.34 | N |
| Steel Conduit | | | | |
| | Helps protect tubing from damage in potential puncture areas. Sold | in coils only. | | |
| TFFLOPPY12 | 3/4" fits 3/8" CSST | 8 lbs. | \$ 178.91 | N |
| TFFLOPPY16 | 1" fits 1/2" CSST | 13 lbs. | \$ 263.37 | N |
| TFFLOPPY20 | 1-1/4" fits 3/4" CSST | 11 lbs. | \$ 192.05 | N |
| TFFLOPPY24 | 1-1/2" fits 1" CSST | 13 lbs. | \$ 240.72 | N |
| TFSILTAPE | Self Bond Silicone Tape Roll, 1" x 0.015" | 1 lbs. | \$ 55.81 | N |

Gas Venting

Gastite

Flexible Gas Piping & Underground Gas Piping



| Flexible Gas Piping | | | | | | |
|--------------------------|--|-------------|--------------|---------|--|--|
| | | | | | | |
| Item Code | Item Name | Ship Weight | Retail Price | Stocked | | |
| Quick Connects | | | | | | |
| TFT103029 | Quick Connect Valve, 1/2" NPT | 1 lbs. | \$ 186.01 | Y | | |
| TFOUTFLEX38 | Outdoor Flex Connector, 3/8" NPT x 12' | 3 lbs. | TBD | N | | |
| Tooling | | | | | | |
| TFGTCUTTERSM2 | Tubing Cutter with Flat Rollers, 3/8" - 1" | 2 lbs. | \$ 176.25 | Y | | |
| TFGTBLADESM5 | Replacement Blade for GTCUTTERSM | 1 lbs. | \$ 50.81 | N | | |
| TFSTRP481124 | 1/2" - 3/4" Jacket Stripping Tool | 2 lbs. | \$ 47.17 | N | | |
| TFSTRP4162024 | 1" - 1 1/4" Jacket Stripping Tool | 3 lbs. | \$ 54.24 | N | | |
| Shut-Off Valves | | | | | | |
| TFT1001/2-20 | NPT 1/2" Ball Valve | 1 lbs. | \$ 55.51 | N | | |
| TFT1003/4-10 | 3/4" Ball Valve, Rated to 125 PSI | 1 lbs. | \$ 85.89 | N | | |
| Maxitrol Regulato | ors | | | | | |
| TFT325344 | 250 MBTU of NG (8" w.c. outlet), 1/2" NPT | 1 lbs. | \$ 103.54 | Y | | |
| TFT325544 | 600 MBTU of NG (8" w.c. outlet), 3/4" NPT | 2 lbs. | \$ 242.39 | Y | | |
| OARA Regulators | OARA Regulators | | | | | |
| TFREG11300 | 355 MBTU of LP (11" w.c. outlet), 1/2" NPT | 1 lbs. | \$ 103.54 | N | | |
| TFREG8600 | 550 MBTU of NG (8" w.c. outlet), 3/4" NPT | 2 lbs. | \$ 190.34 | N | | |

Gas Venting

Gastite

Underground Gas Piping & FlashShield Flexible Gas Piping





Underground Gas Piping

A complete "stab-on" polyethylene gas piping system for underground applications which eliminates corrosive threats associated with metallic piping. This system is designed, tested and certified for direct burial and has the lowest installation costs compared to other underground gas piping materials. No rigid pipe cutting, threading and welding.

No protective sleeve required. No heat welding typically associated with other PE piping systems.

Minimal tools required and assembles in minutes with permasert stab-on fittings and continuous lengths of flexible piping.

| Item Code | Item Name | Ship Weight | Retail Price | Stocked | | |
|------------------------|---------------------------------------|-------------|--------------|---------|--|--|
| Polyethylene Tuk | ping | | | | | |
| | Sold in 250' coils only | | | | | |
| TFPE8250 | PE Tubing, 1/2" CTS | 1 lbs. | \$ 275.00 | N | | |
| TFPE16250 | PE Tubing, 1" CTS | 1 lbs. | \$ 495.00 | Υ | | |
| Line Risers With | Permasert Coupling | | | | | |
| TFRISER818 | 1/2" CTS x 18" Vertical | 4 lbs. | \$ 126.48 | N | | |
| TFRISER830 | 1/2" CTS x 30" Vertical | 5 lbs. | \$ 168.55 | N | | |
| TFRISER1630 | 1" CTS x 30" Vertical | 8 lbs. | \$ 237.53 | Υ | | |
| TFRBRACE1 | Riser Bracket, All Sizes | 4 lbs. | \$ 99.77 | N | | |
| Mechanical Acce | ssories | | | | | |
| TFPECPL847.43 | (TFPECPL8) PE Coupling, 1/2" CTS | 1 lbs. | \$ 53.78 | N | | |
| TFPECPL16 | PE Coupling, 1" CTS | 1 lbs. | \$ 76.74 | Υ | | |
| TFPET8 | PE Tee Fitting, 1/2" CTS | 1 lbs. | \$ 189.25 | N | | |
| TFPET16 | PE Tee Fitting, 1" CTS | 1 lbs. | \$ 306.03 | N | | |
| Tools and Accessories | | | | | | |
| TFCHTOOL816 | Chamfering Tool, 1/2" CTS x 1" CTS | 1 lbs. | \$ 69.29 | N | | |
| TFPECUTTER | PE Tubing Cutter, 1/2", Up to 1 1/4" | 1 lbs. | \$ 73.82 | N | | |
| TFPEBLADE | Replacement PE Blade for TF-PE CUTTER | 1 lbs. | \$ 29.03 | N | | |
| TFMAGTAPE | Magnetic Tape, 2" x 1,000 ft. | 1 lbs. | \$ 161.66 | N | | |

Gas Venting

FlashShield by Gastite

FlashShield Flexible Gas Piping





FlashShield by Gastite - Flexible Gas Piping

FlashShield™ is CSA design certified to ANSI LC1-2005 for "Fuel Gas Piping Systems Using Corrugated Stainless Steel Tubing (CSST)." CSST supplies natural gas or liquefied petroleum gas (LP gas) to appliances. Simple hand tools such as tubing cutters, wrenches and utility knives are all that are needed to work with the FlashShield™ components. FlashShield™ is a reliable, cost-effective system that can be installed in all modes of construction: residential, commercial and industrial; new construction and retrofits.

*All FlashShield (FS) Fittings and Tees can be used with Yellow Gastite CSST.

| | | | - "- | a |
|-------------------|---|-------------|--------------|---------|
| Item Code | Item Name | Ship Weight | Retail Price | Stocked |
| FlashShield Corru | gated Stainless Steel Tubing (CSST) | | | |
| | Priced per foot. Minimum cut is 50' lengths. | | | |
| TFFSP850 | 1/2" FlashShield CSST - SOLD BY 50' INCREMENTS | 9 lbs. | \$ 508.00 | Y |
| TFFSP8125 | 1/2" FlashShield CSST - SOLD BY 125' INCREMENTS | 29 lbs. | \$ 1,202.50 | N |
| TFFSP8255 | 1/2" FlashShield CSST - SOLD BY 125' INCREMENTS | 23 lbs. | \$ 1,286.25 | N |
| TFFSP8250 | 1/2" FlashShield CSST - SOLD BY 250' INCREMENTS | 50 lbs. | \$ 2,405.00 | Y |
| TFFSP8500 | 1/2" FlashShield+ CSST - SOLD BY 500' INCREMENTS | 95 lbs. | \$ 4,810.00 | N |
| TFFSP1150 | 3/4" FlashShield CSST - SOLD BY 50' INCREMENTS | 11 lbs. | \$ 659.00 | N |
| TFFSP11255 | 3/4" FlashShield CSST - SOLD BY 125' INCREMENTS | 29 lbs. | \$ 1,671.25 | N |
| TFFSP11125 | 3/4" FlashShield CSST - SOLD BY 125' INCREMENTS | 34 lbs. | \$ 1,562.50 | N |
| TFFSP11250 | 3/4" FlashShield CSST - SOLD BY 250' INCREMENTS | 64 lbs. | \$ 3,125.00 | Υ |
| TFFSP11500 | 3/4" FlashShield CSST - SOLD BY 500' INCREMENTS | 117 lbs. | \$ 6,250.00 | N |
| TFFSP1650 | 1" FlashShield CSST - SOLD BY 50' INCREMENTS | 24 lbs. | \$ 951.50 | N |
| TFFSP1675 | 1" FlashShield CSST - SOLD BY 75' INCREMENTS | 31 lbs. | \$ 1,335.00 | N |
| TFFSP16150 | 1" FlashShield CSST - SOLD BY 150' INCREMENTS | 58 lbs. | \$ 2,670.00 | Υ |
| TFFSP16300 | 1" FlashShield CSST - SOLD BY 300' INCREMENTS | 104 lbs. | \$ 5,340.00 | N |
| TFFSP16500 | 1" FlashShield CSST - SOLD BY 500' INCREMENTS | 175 lbs. | \$ 8,900.00 | N |
| FlashShield XR3 S | elf-Flaring Straight Mechanical Fittings | | | |
| | Includes adapter, nut and bushing. | | | |
| TFXR3FTG824 | 1/2" Flashshield XR3 Straight - 1/2" NPT | 1 lbs. | \$ 35.73 | Υ |
| TFXR3FTG1124 | 3/4" Flashshield XR3 Straight - 3/4" NPT | 1 lbs. | \$ 49.15 | Υ |
| TFXR3FTG1612 | 1" Flashshield XR3 Straight - 1" NPT | 1 lbs. | \$ 75.95 | Υ |
| FlashShield XR3 T | ermination Fitting | | | |
| | Includes square-black flange adapter, nut and bushing. | | | |
| TFXR3TRM812 | 1/2" Flashshield XR3 Term. w/Square Flange -1/2" NPT | 1 lbs. | \$ 48.89 | Υ |
| TFXR3TRM1112 | 3/4" Flashshield XR3 Term. w/Square Flange -3/4" NPT | 1 lbs. | \$ 53.98 | Υ |
| TFXR3TRM166 | 1" Flashshield XR3 Term. w/Square Flange - 1"NPT | 1 lbs. | \$ 87.20 | N |
| FlashShield XR3 F | emale Fitting | | | |
| | Includes adapter, nut and bushing. | | | |
| TFXR3FTGFM824 | 1/2" FlashShield XR3 Straight Fitting - 1/2" Female NPT | 1 lbs. | \$ 35.73 | Υ |
| TFXR3FTGFM11824 | 3/4" FlashShield XR3 Straight Fitting - 1/2" Female NPT | 1 lbs. | \$ 52.55 | N |
| TFXR3FTGFM1124 | 3/4" FlashShield XR3 Straight Fitting - 3/4" Female NPT | 1 lbs. | \$ 49.15 | Y |
| FlashShield XR3 R | educe Fitting | | | |
| | Includes adapter, nut and bushing. | | | |
| TFXR3REDFTG118 | 3/4" FlashShield XR3 Reducing Fitting - 1/2" NPT | 1 lbs. | \$ 75.38 | N |
| TFXR3REDFTG1612 | 1" FlashShield XR3 Reducing Fitting - 3/4" NPT | 1 lbs. | \$ 112.54 | N |

Gas Venting

FlashShield by Gastite FlashShield Flexible Gas Piping





| FlashShield | by Gastite | | | |
|-------------------|---|----------------|-----------------|---------|
| FlashShield XR3 B | ronze Self-Flaring Termination Fittings | | | |
| | Includes rustproof, decorative cast bronze flange, adapter, flange nu | t and bushing. | | |
| Item Code | Item Name | Ship Weight | Retail Price | Stocked |
| TFXR3TRM8CB12 | 1/2" FlashShield XR3 Term. Bronze Flng 1/2" NPT | 1 lbs. | \$ 72.15 | Υ |
| TFXR3TRM11CB12 | 3/4" FlashShield XR3 Term. Bronze Flng 3/4" NPT | 1 lbs. | \$ 97.01 | Υ |
| TFXR3TRM16CB6 | 1" FlashShield XR3 Term. Bronze Flng 1" NPT | 1 lbs. | \$ 148.93 | N |
| FlashShield XR3 T | ermination Bracket Fittings | | | |
| | Includes bracket, bronze flange, adapter, nut and bushin | g. | | |
| TFXR3TRMBKT812 | 1/2" FlashShield XR3 Term. Bkt 1/2" NPT | 1 lbs. | \$ 48.89 | Υ |
| TFXR3TRMBKT1112 | 3/4" FlashShield XR3 Term. Bkt 3/4" NPT | 1 lbs. | \$ 53.98 | N |
| TFXR3TRMBKT166 | 1" FlashShield XR3 Term. Bkt 1" NPT | 1 lbs. | \$ 106.84 | N |
| FlashShield XR3 T | ermination Fittings with No Flange | | | |
| | Includes adapter, nut and bushing. | | | |
| TFXR3TRM8NF12 | 1/2" FlashShield XR3 Term. Fitting - 1/2" NPT | 1 lbs. | \$ 41.06 | Υ |
| TFXR3TRM11NF12 | 3/4" FlashShield XR3 Term. Fitting - 3/4" NPT | 1 lbs. | \$ 46.87 | N |
| TFXR3TRM16NF6 | 1" FlashShield XR3 Term. Fitting - 1" NPT | 1 lbs. | \$ 77.73 | N |
| FlashShield XR3 S | ize by Size Tee Fittings | | | |
| TFXR3T812 | FlashShield XR3 1/2" X 1/2" X 1/2" Tee | 1 lbs. | \$ 111.12 | N |
| TFXR3T1112 | FlashShield XR3 3/4" X 3/4" X 3/4" Tee | 1 lbs. | \$ 154.08 | Y |
| TFXR3T166 | FlashShield XR3 1" X 1" X 1" Tee | 1 lbs. | \$ 308.43 | N |
| TFXR3T11886 | FlashShield XR3 3/4" Run x 1/2" Run x 1/2" Tee | 1 lbs. | \$ 130.04 | Y |
| TFXR3T111186 | FlashShield XR3 3/4" Run x 3/4" Run x 1/2" Tee | 1 lbs. | \$ 152.67 | N |
| TFXR3T1611116 | FlashShield XR3 1" Run x 3/4" Run x 3/4" Tee | 1 lbs. | \$ 215.22 | N |
| TFXR3T161186 | FlashShield XR3 1" Run x 3/4" Run x 1/2" Tee | 1 lbs. | \$ 258.65 | N |
| TFXR3T1616116 | FlashShield XR3 1" Run x 1" Run x 3/4" Tee | 1 lbs. | \$ 258.25 | N |
| TFXR3T161686 | FlashShield XR3 1" Run x 1" Run x 1/2" Tee | 1 lbs. | \$ 235.11 | N |
| FlashShield XR3 F | lex to Flex Couplers | | | |
| TFXR3CPL812 | FlashShield XR3 1/2" Coupler | 6 lbs. | \$ 67.81 | N |
| TFXR3CPL1112 | FlashShield XR3 3/4" Coupler | 9 lbs. | \$ 108.45 | N |
| TFXR3CPL166 | FlashShield XR3 1" Coupler | 7 lbs. | \$ 144.26 | N |
| FlashShield XR3 S | | 7 1.231 | 4 211120 | |
| TFXR3APSTUB810 | FlashShield XR3 1/2" x 1-1/2" Stub x 1/2" NPT | 15 lbs. | \$ 75.99 | N |
| TFXR3LAPSTUB810 | FlashShield XR3 1/2" x 2-1/4" Stub x 1/2" NPT | 16 lbs. | \$ 77.82 | N |
| TFXR3APSTUB1110 | FlashShield XR3 3/4" x 1-1/2" Stub x 1/2" NPT | 19 lbs. | \$ 96.04 | N |
| TFXR3LAPSTB1111 | FlashShield XR3 3/4" x 2-1/4" Stub x 1/2" NPT | 22 lbs. | \$ 99.99 | N |
| TFXR3APSTUB1111 | FlashShield XR3 3/4" x 1-1/2" Stub x 3/4" NPT | 22 lbs. | \$ 98.50 | N |
| FlashShield XR3 C | | 22 103. | ў 30.30 | |
| TFXR3OUTLETBOX8 | FlashShield XR3 Recessed Gas Outlet Box Kit w/ 1/2" Fitting | 2 lbs. | \$ 107.25 | N |
| IFARSOUTLETBUA6 | (TFXR3OUTLETBOX11) FlashShield XR3 Recessed Gas Outlet Box Kit | 2 105. | \$ 107.25 | IN |
| TFXR3OUTBOX11 | w/ 3/4" Fitting | 2 lbs. | \$ 152.05 | N |
| | (TFXR3OUTLETBOXFR8) Recessed Firestop Gas Outlet Box Kit w/ 1/2" | | | |
| TFXR3OUTBOXFR8 | Fitting | 4 lbs. | \$ 225.41 | N |
| | (TFXR3OUTLETBOXFR11) Recessed Firestop Gas Outlet Box Kit w/ 3/4" | | | |
| TFXR3OUTBOXFR11 | Fitting | 4 lbs. | \$ 245.61 | N |
| FlashShield XR3 T | ools | | | |
| TFGTCUTTERSM | Cutter w/ Flat rollers – 3/8" – 1" FlashShield CSST (GTCUTTERSM2) | 2 lbs. | \$ 176.25 | Υ |
| TFGTCUTTERLG2 | Cutter w/ Flat rollers – Up to 2" FlashShield CSST | 2 lbs. | \$ 274.73 | N |
| TFSTRP481124 | 1/2" and 3/4" Gastite Stripper | 3 lbs | \$ 47.17 | N |
| TFSTRP4162024 | 1" and 1 1/4" Gastite Stripper | 3 lbs | \$ 54.24 | N |

100

600

Gas Venting

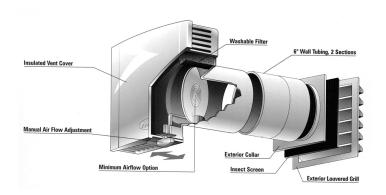
Condar

Air Supply Ventilator



Every home needs fresh air. Whether to provide make-up air for a stove or fireplace, helping to prevent negative pressure drafting problems, or to improve the quality of the indoor environment. Condar's Air Supply Ventilator is the smart way to provide your home with filtered, draft-free fresh air. Requires no electricity and only a 4" hole in the wall. Simple to use and install. Made of tough paintable ABS polymer plastic. Comes complete with two tubes, dust filter and hardware pack. Dimensions: Interior cover 6" x 6" x 2", Exterior grille 5.5" x 5.5". Tube dimensions - see pg. 806 description. Three-year limited warranty.

| Item No. | Size | Pkg. | Wt. | Retail | Stocked |
|----------|-----------------------|------|--------|----------|---------|
| CDASV90 | Air Supply Ventilator | 1 | 2 lbs. | \$129.99 | Υ |



For more information on additional Condar products, see Sections 600 & 800 of this catalog.

Section 500

| Page Number | Vendor | Product | Sold Regionally | Publish Date |
|----------------|-------------|--|--------------------|-----------------|
| 501-502 | RH Peterson | POP | | 03/25 |
| 503-508 | RH Peterson | "Easy Sheets" for Logs and Burners | | 03/25 |
| 509 | RH Peterson | Vented "How to Price Sheets" and New Products | | 03/25 |
| 510 | RH Peterson | Premier Series - G52 Burners & Logs | | 03/25 |
| 511 | RH Peterson | Premier Series - G31 Burners & Logs | | 03/25 |
| 512 | RH Peterson | Premier Series - Charred Cinder & Flame Enhancer Logs | | 03/25 |
| 513 | RH Peterson | Premier Series - Flame Enhancer Kit & Logs | | 03/25 |
| 514-517 | RH Peterson | Signature Series - G4 & G45 Burners & Logs | | 03/25 |
| 518-519 | RH Peterson | Signature Series - G45-2 See-Thru Burners & Logs | | 03/25 |
| 520-521 | RH Peterson | Signature Series - G46 Burners & Logs | | 03/25 |
| 522 | RH Peterson | Contemporary Series - P45 Burner Systems, Logs & Spheres | | 03/25 |
| 523-526 | RH Peterson | Contemporary Series - PB Pan Glass Burners & Accessories | | 03/25 |
| 527 | RH Peterson | Vent-Free "How to Price Sheets" and New Products | | 03/25 |
| 528 | RH Peterson | Vent-Free G19A, ODG15 & G8E Series Burners & Logs | | 03/25 |
| 529 | RH Peterson | Vent-Free G9 & G10 Burners & Logs | | 03/25 |
| 530 | RH Peterson | Vent-Free G18 & G23 Burners & Logs | | 03/25 |
| 531 | RH Peterson | Vent-Free G21 Burners & Glass Media | | 03/25 |
| 532-533 | RH Peterson | Vent-Free Accessories, Replacement Parts & Logs | | 03/25 |
| 535-536 | Hargrove | Vented Loose Logs (Fresh Cut, Charred & Radiant) | 1 | 01/25 |
| 536 | Hargrove | E-Burner Vented Kits | 1 | 01/25 |
| 537 | Hargrove | H-Burner Vented Kits | 1 | 01/25 |
| 537 | Hargrove | System 4 Burner Kits | 1 | 01/25 |
| 538 | Hargrove | Hidden Control Vented Burner Kits | 1 | 01/25 |
| 538 | Hargrove | Large Burner Kits | 1 | 01/25 |
| 538 | Hargrove | Large Vented Log Sets (Mountain Timber) | 1 | 01/25 |
| 538 | Hargrove | Kodiak Double Stack Logs | 1 | 01/25 |
| 539 | Hargrove | See Thru Vented Log Sets | 1 | 01/25 |
| 539 | Hargrove | See Thru Vented Burner Kits | 1 | 01/25 |

Continued on next page...

For same day shipping, place order by: 1pm (CO), 2pm (CA, WA) and 11am (MN, TX). Give us a call at 1-800-682-9722 Associated Energy Systems - Serving you with distribution centers in: Kent, WA | West Sacramento, CA | Denver, CO | Dallas, TX | Rogers, MN

Section 500

| Page Number | Vendor | Product | Sold Regionally | Publish Date |
|----------------|----------------|---|--------------------|-----------------|
| 539 | Hargrove | See Thru Shallow Vented Logs | 1 | 01/25 |
| 539 | Hargrove | See Thru Shallow Vented Burner Kits | 1 | 01/25 |
| 539 | Hargrove | See Thru System 4 Shallow Vented Burner Kits | 1 | 01/25 |
| 540 | Hargrove | Full Pan Vented Burner Kits | 1 | 01/25 |
| 540 | Hargrove | Full Pan Specialty Shapes | 1 | 01/25 |
| 540 | Hargrove | Burner Media Options | 1 | 01/25 |
| 541 | Hargrove | Outdoor Log Burner Kit and Firepit Logs | 1 | 01/25 |
| 542 | Hargrove | Olde World Basket | 1 | 01/25 |
| 542 | Hargrove | Pinnacle Logs and Burner Kits | 1 | 01/25 |
| 543 | Hargrove | Safety Pilot Controls, Pilot Kits and Parts | 1 | 01/25 |
| 544 | Hargrove | Gas Valves, Switching Accessories, Ignition Systems | 1 | 01/25 |
| 545 | Hargrove | Control System Concealer (CSC) | 1 | 01/25 |
| 546 | Hargrove | Refractory Panels, Individual Logs and Parts | 1 | 01/25 |
| 547 | Hargrove | Cimarron Timbers Vent Free Log Sets and Accessories | 1 | 01/25 |
| 548 | Hargrove | Birch Timbers Vent Free Log Sets and Accessories | 1 | 01/25 |
| 549 | Hargrove | Yukon Char Vent Free Log Sets and Accessories | 1 | 01/25 |
| 550 | Hargrove | Heritage Char Vent Free Log Sets and Accessories | 1 | 01/25 |
| 551 | Hargrove | Charleston Glow Vent Free Log Sets and Accessories | 1 | 01/25 |
| 552 | Hargrove | Element Series Vent Free Log Sets and Accessories | 1 | 01/25 |
| 553 | Hargrove | Weathered Oak Vent Free Log Sets and Accessories | 1 | 01/25 |
| 554 | Firegear | Media and Accessories | | 11/22 |
| 555 | Fireglass Plus | Glass, Media, Burners and Accessories | | 03/19 |

PLEASE NOTE: Not all products are sold throughout all AES territories/regions. If "**Sold Regionally**" please contact AES Inside Sales for availability 800-682-9722











For same day shipping, place order by: 1pm (CO), 2pm (CA, WA) and 11am (MN, TX). Give us a call at 1-800-682-9722

Associated Energy Systems - Serving you with distribution centers in: Kent, WA | West Sacramento, CA | Denver, CO | Dallas, TX | Rogers, MN

300

400

Gas Logs

RH PETERSON

REAL FYRE™ GAS LOGS



The RH Peterson Company provides the highest possible degree of durability which is why Associated Energy Systems has been offering Real Fyre™ products to its customers for over 20 years.

Real Fyre™ logs are formulated from kiln-fired ceramics, superior refractories and the best expanded shales and aggregates. Their durability has been proven for over 50 years of use in American homes. The high temperatures of a burning fireplace pose no challenge to the beauty, strength and durability of Real Fyre™ Gas Logs. They meet nationally recognized standards and earn approval of local and national building code authorities throughout America.

Real Fyre™ Gas Logs duplicate the detailed bark pattern and texture of real wood through a unique molding system. Knot holes, peeled bark, forked branches and other natural enhancements add realistic appearance. These logs are then colored by an exclusive immersion/filtration system. Many of the logs are then hand painted, detailed or accented to provide the most realistic looking logs available. Real Fyre™ logs are sized and matched to create a balanced natural wood stack that works with Real Fyre™ burner systems to provide an authentic wood fire appearance. Yet, there is more to Real Fyre™ Gas Logs than their beauty.

Because the logs are manufactured with non-conductive ceramic, they reflect more radiant heat off their surface. This helps the gas burner system burn more efficiently. The heat chamber, a development of the Peterson Company, consistently radiates more BTU's of heat into the room without the hot and cold zones normally created by the varying size of a wood fire. The heat chamber also adds to the warmth and Real Fyre™ Gas Logs promote cleaner burning.

Instant on/off finger tip control provides immediate flame at the simple turn of the valve. No more messy ashes to clean up, no storing of dirty firewood and no more dangerous flying sparks with Real Fyre™ Logs. Creosote build-up in the chimney, a common cause of fires, is also eliminated by the clean burning gas fuel.



Real Fyre™ Gas Logs feature a Lifetime Warranty. Vented Burner Assemblies feature a 5-year Warranty.

Showroom Display Materials

Showcase your Peterson Real Fyre™ Gas Logs and the important accessories with these attractive, 3-Tier Gas Log Displays. Made of sturdy steel construction, 66"H x 32"W x 17"D assembled. Log shelves support sets up to 24" wide, have a 1" lip to prevent sand, embers and lava granules from spilling on to your floor. The shelves are also just right for displaying a small amount of hearth accessory stock.

| Item No. | Item No. Description | | | | | |
|----------|--|---------------------|--|--|--|--|
| RHRFD08 | 3-Tier Log Display Rack | \$600.00 | | | | |
| RHRFDA | O8 Accessory Display Rack | 600.00 | | | | |
| RHSUBRI | F02 Vented Log Collection Retractable Banner | with Stand \$100.00 | | | | |



3 Tier Log Display Rack



Accessory Display Rack



Vented Logs Banner

realfyre PREMIUM GAS LOGS

Manufacturing the highest quality gas logs for 75 years







- · Handcrafted Logs
- · Unmatched Beauty
- · With a Flip of a Switch
- · Clean Burning
- Convenient
- · Warmth & Ambiance · Intricate Bark Detail
- · Naturally Detailed
- · Meticulously Crafted





Prealfyre G45 BURNER

Choose Your Burner - Choose Your Log Set

G45**

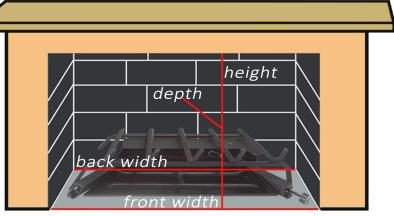
- G45 Burner System, No Safety Pilot Kit, No Remote, Natural Gas Only
- Sizes: 18"/20" 24"/30"

G45**17

- G45 Burner System with "17" Series Valve & Variable Remote
- Propane Option: G45**17P
- Sizes: 18"/20" 24"/30"

G45**02

- G45 Burner System with "02" Electronic Valve & On/Off Remote
- Propane Option: G45**02P
- Sizes: 18"/20" 24"/30"



For Proper Installation

Measure the dimensions of firebox.

Width - Bottom of Firebox, Front & Back

Depth - Front to Back

Height - Bottom to Top



The G45 and GX45 Burner Systems are ANSI Certified and accentuate the front flame and ember bed of the log set.

| | Minimum Fireplace Size | | | | BTU Rating | | |
|-----------|------------------------|-------|--------|--------|------------|----------|--|
| Model | Width* | | Donth | Height | Nat. Gas | I D Cos | |
| | Front | Rear+ | Depth# | neight | Nat. Gas | L.P. Gas | |
| G45-16/19 | 29" | 22" | 11" | 17" | 40K | 30K | |
| G45-18/30 | 30" | 24" | 13" | 17" | 40K | 45K | |
| G45-24 | 34" | 28" | 13" | 17" | 90K | 65K | |
| G45-30 | 40" | 34" | 16" | 17" | 95K | 75K | |
| G45-36 | 46" | 40" | 16" | 17" | 110K | 90K | |

- These required widths allow for centering of the unit.
 For O2 models, add 2" to both front and rear width.
- + Rear width is at corresponding depth.
- ‡ If an ash lip exist, the depth requirement begins inside of the lip.

| Premium Gas Logs | 18" | 24" 30" |
|--------------------------|-------------------|-------------------------------------|
| Split Oak Designer Plus | ^{\$} 443 | ^{\$} 521 ^{\$} 664 |
| American Oak | \$498 | \$575 \$730 |
| Charred Rugged Split Oak | ^{\$} 518 | \$589 \$763 |

| Burner Kit | 18/20" | 24" | 30" |
|------------|---------------------|---------------------|---------------------|
| G45** | ^{\$} 348 | \$377 | \$442 |
| G45**17 | \$1,062 | \$1,092 | ^{\$} 1,161 |
| G45**02 | ^{\$} 1,392 | ^{\$} 1,421 | ^{\$} 1,490 |

realfyre PREMIUM GAS LOGS

Manufacturing the highest quality gas logs for 75 years







- · Handcrafted Logs
- · Unmatched Beauty
- · With a Flip of a Switch
- · Clean Burning
- Convenient
- · Warmth & Ambiance · Intricate Bark Detail
- · Naturally Detailed
- · Meticulously Crafted



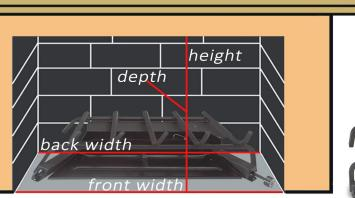
realfyre G46 BURNER

Choose Your Burner - Choose Your Log Set

- G46 Burner System with Safety Pilot Kit, No Remote
- Propane Option: G46**P
- Sizes: 18"/20" 24" 30"

- G46 Burner System with "17" Series Valve & Variable Remote
- Propane Option: G46**17P
- Sizes: 18"/20" 24" 30"

- G46 Burner System with "02" Electronic Valve & On/Off Remote
- Propane Option: G46**02P
- Sizes: 18"/20" 24" 30"



For Proper Installation

Measure the dimensions of firebox. Width - Bottom of Firebox, Front & Back **Depth** - Front to Back Height - Bottom to Top



This patented system features hidden installed controls. piezo ignition and lively flames and embers with less BTUs.

| | Ŋ | 1inimui | m Fireplace | Size | BTU Rating | | |
|-----------|--------|---------|-------------|----------|------------|----------|--|
| Model | Width* | | Destilet | Lleiglet | Not Coo | I D C | |
| | Front | Rear+ | Depth# | Height | Nat. Gas | L.P. Gas | |
| G46-18/20 | 26" | 20" | 15" | 17" | 40K | 40K | |
| G46-24 | 30" | 24" | 15" | 17" | 55K | 55K | |
| G46-30 | 36" | 28" | 15" | 17" | 65K | 65K | |

- These required widths allow for centering of the unit. For 02 models, add 2" to both front and rear width.
- Rear width is at corresponding depth.
- ‡ If an ash lip exist, the depth requirement begins inside of the lip.

| Premium Gas Logs | 18" | 24" | 30" |
|----------------------|-------------------|-------------------|-------------------|
| Split Oak | \$393 | \$459 | \$607 |
| Charred Oak | ^{\$} 452 | \$531 | \$709 |
| Charred American Oak | ^{\$} 560 | ^{\$} 639 | ^{\$} 833 |

| Burner Kit | 18/20" | 24" | 30" |
|------------|---------------------|---------------------|---------------------|
| G46** | ^{\$} 732 | ^{\$} 768 | ^{\$} 812 |
| G46**17 | \$1,098 | \$1,134 | \$1,177 |
| G46**02 | ^{\$} 1,398 | ^{\$} 1,434 | ^{\$} 1,477 |

realfyre PREMIUM GAS LOGS

Manufacturing the highest quality gas logs for 75 years









- · Handcrafted Logs
- · Unmatched Beauty
- Enticing Dancing Flames Warmth & Ambiance
- · Clean Burning
- Convenient
- · Naturally Detailed
- · Meticulously Crafted
- · Intricate Bark Detail

realfyre G52 BURNER

Choose Your Burner - Choose Your Log Set

 G52 Match Lit Burner with No Valve, Natural Gas Only

Sizes: 18"/20" - 24"/30"

 G52 Burner System with "17" Series Valve & Variable Remote

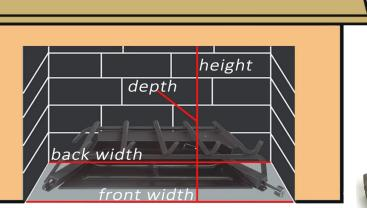
Propane Option: G52**17P

• Sizes: 18"/20" - 24"/30"

 G52 Burner System with "02" Electronic Valve & On/Off Remote

• Propane Option: G52**02P

• Sizes: 18"/20" - 24"/30"



For Proper Installation

Measure the dimensions of firebox. Width - Bottom of Firebox, Front & Back Depth - Front to Back Height - Bottom to Top



The burner system features an Exclusive stainless steel "booster grid" that acts as a catalyst to increase the intensity of the fire.

| | N | /linimu | m Fireplace | Size | BTU Rating | | | | |
|-------------------------|--------|---------|-------------|----------|-----------------|------------------|-----------------|------------------|--|
| Model | Width* | | | 11-1-1-1 | Nat. | Nat. Gas | | L.P. Gas | |
| iviede: | Front | Rear+ | Depth# | Height | High Setting | Low Setting ▲ | High Setting | Low Setting ▲ | |
| G52-18/20 (18" log set) | 26" | 20" | 15" | 17" | 46K | 33K | 36K | 27K | |
| G52-24/30 (24" log set) | 32" | 24" | 15" | 17" | 55K | 37K | 46K | 26K | |
| G52-24/30 (30" log set) | 34" | 28" | 15" | 17" | 55K | 37K | 46K | 26K | |

- These required widths allow for centering of the unit. For O2 models, add 2" to both front and rear width.
- Rear width is at corresponding depth.
- If an ash lip exist, the depth requirement begins inside of the lip.
- 2VT models only (not shown).

| Premium Gas Logs | 18" | 24" | 30" |
|-----------------------------|-------------------|-------------------|-------------------|
| Colonial Oak | ^{\$} 581 | ^{\$} 636 | ^{\$} 759 |
| Charred Evergreen Oak | \$606 | \$669 | \$779 |
| Charred Evergreen Split Oak | ^{\$} 633 | \$707 | ^{\$} 844 |
| Burnt Aspen | ^{\$} 647 | \$717 | ^{\$} 857 |

| Burner Kit | 18/20" | 24/30" |
|------------|---------------------|---------------------|
| G52** | ^{\$} 892 | ^{\$} 966 |
| G52**17 | ^{\$} 1,616 | ^{\$} 1,690 |
| G52**02 | \$1,914 | ^{\$} 1,988 |

500

To Use This Price Sheet:

100

1. Select Burner System

Index

- 2. Select Log Style Design or Contemporary Media (P45 & PB)
- 3. Select Log Size
- 4. Select Controls & Accessories

Purchase Info. Key

- For all model numbers: ** = Insert size
- Price: \$
- · Weight: #

New Products for 2025



Charred Cinder Collection (Pg. 5)

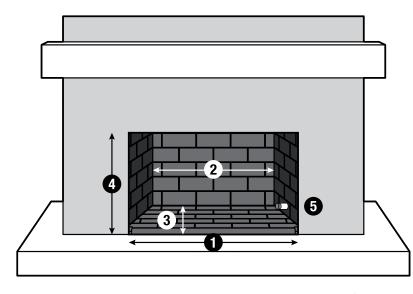
Headlining the Real Fyre Premier Series gas log sets, the new Charred Cinder **Collection** offers a dramatic fire presentation highlighting exposed embers, décor chunks and unique burnt detailing complemented with black embers. The model CNDO oak version leads the way with birch (CNDB) and split oak (CNDS) units following later this Spring. Available in three sizes (18,24,30), the Charred Cinder models are compatible with G4, G45 and G46 burners in natural gas and propane versions.



Flame Enhanced Logs (Pg. 5)

Building on the popularity of the optional Flame Enhancer Kit accessory that boosts flame and radiant heat, the new model **FE Flame Enhanced** Gas log sets include all the components for an enhanced set-up in one SKU. Multiple sizes available in five popular log styles (CHD, CHMJ, SDP, RDP, CHMBW), each set includes the Flame Enhancer Kit components (ceramic fiber-infused back log, aluminized steel panel and black embers) along with the regular logs for that size. These combinations offer more economical ways to provide flame enhanced performance in a new installation.

Measuring your fireplace for a Real Fyre Vented gas log set.



- Front width (in inches)
- Back width (in inches)
- **Depth** (in inches)
- Height (in inches)
- **Gas stub location**
 - . How far does the gas stub extend into the firebox?
 - . What is the distance from the gas stub to the firebox floor?

For special sizing requirements exclusive to each burner system, refer to its particular Owner's Manual.

Premier Series - G52 Radiant Fyre Burner System SAES Preal Type

G52 Radiant Fyre Burner System

- Featuring specially formulated, hand-crafted Charred Evergreen Oak, Charred Evergreen Split Oak, Colonial Oak, & Burnt Aspen logs.
- G52 Burner System Includes: Advanced Radiant Fyre Burner Exclusive radiant stainless steel booster grid Custom grate Platinum Embers Glowing Embers Sand (NG) or Vermiculite (LP) • Connector Kit & Damper Clamp
- Choice of pre-assembled Electronic Remote Control, Automatic Variable Control with Remote, pre-assembled Manual Pilot Kit, or Match-Lit System (Natural Gas only).

G52 Radiant Fyre Burner System



| DESCRIPTION | MODEL # | 18/20" | 24/30" |
|--|------------|---------------------|---------------------|
| Indoor Burner Systems | | | |
| G52 Burner, Match Lit without Valve (Natural Gas only) | G52-** | \$892 34# | \$966 38# |
| G52 Burner w/ Manual Valve and Standing Pilot * | G52-**-A | 1,252 37# | 1,327 41# |
| G52 Burner w/ Automatic Variable Valve and Remote * | G52-**-17 | 1,616 37# | 1,690 41# |
| G52 Burner w/ Electronic Valve and on/off Remote* | G52-**-02 | 1,914 38# | 1,988 42# |
| G52 Burner w/ Electronic Variable Valve and Remote * | G52-**-2VT | 1,939 38# | 2,014 42# |
| | | | |

Outdoor Burner Systems (Stainless Steel)

| G52 Outdoor Burner, Match Lit w/o Valve (Natural Gas only) | G52-**-SS | \$1,165 34# | \$1,272 38# |
|--|--------------|-----------------------|---------------------|
| G52 Outdoor Burner w/ Manual Valve and Standing Pilot* | G52-**-NA-SS | 1,551 37# | 1,685 41# |

^{*}Shipped for use with Natural Gas - Specify if for Propane Gas by adding a "P" to the model number (e.g. G52-24/30-17P).

G52 Compatible Fiber Enhanced Ceramic Gas Logs







Charred Evergreen Split Oak



Colonial Oak



Burnt Aspen

| GAS LOG STYLE | MODEL # | 18" | 24" | 30" |
|-----------------------------|---------|-------------------|-------------------|---------------------|
| Charred Evergreen Oak | ENO-** | \$606 36# | \$669 48# | \$799 58# |
| Charred Evergreen Split Oak | ENS-** | 633 36# | 707 48# | 844 58# |
| Colonial Oak | COLO-** | 581 36# | 636 48# | 759 58# |
| Burnt Aspen | BTA-** | 647 36# | 717 48# | 857 58# |

Premier Series - G31 3-Tiered Burner System AES reality



G31 3-Tiered Burner System

- Featuring specially designed, hand-crafted Mountain Crest Oak & Mountain Crest Split Oak logs. Plus, compatible with 7 additional logs from the Charred Series.
- G31 Burner System Includes: Advanced 3-tiered burner Porcelainized Reflective Front Panel Custom grate Bryte Coals Glowing Embers Sand (NG) or Vermiculite (LP) • Connector Kit & Damper Clamp
- Choice of pre-assembled Electronic Remote Control, Automatic Variable Control with Remote, pre-assembled Manual Pilot Kit, or Match-Lit System (Natural Gas only).

G31 3-Tiered Burner System



| DESCRIPTION | MODEL # | 18/20" | 24/30" | 33/39" |
|--|------------|---------------------|---------------------|--------------------|
| G31 Burner, Match Lit without Valve (Natural Gas only) | G31-** | \$1,259 38# | \$1,315 44# | \$1,487 48# |
| G31 Burner w/ Manual Valve and Standing Pilot* | G31-**-A | 1,613 40# | 1,669 46# | 1,840 50# |
| G31 Burner w/ Automatic Variable Valve and Remote * | G31-**-17 | 1,970 40# | 2,025 46# | 2,197 50# |
| G31 Burner w/ Electronic Valve and on/off Remote * | G31-**-02 | 2,261 42# | 2,317 48# | 2,489 52# |
| G31 Burner w/ Electronic Variable Valve and Remote * | G31-**-2VT | 2,284 42# | 2,339 48# | 2,511 52# |

^{*}Shipped for use with Natural Gas - Specify if for Propane Gas by adding a "P" to the model number (e.g. G31-24/30-02P).

G31 Compatible Gas Logs





Charred Mountain Birch



Mountain Crest Split Oak



Charred Royal English Oak





Charred Angel Oak





Charred Angel Split Oak

| Accepta | | | | |
|---------|------|-----|---|--|
| | | 1 | | |
| | 62-8 | 200 | | |
| | | | | |
| _ | | _ | - | |

Charred American Oak

| GAS LOG STYLE | MODEL # | 18/20" | 24" | 30" | 33" | 36" | 39" | 42" |
|---------------------------|-----------|---------------------|---------------------|----------------------|-------------------|----------------------|-------------------|---------------------|
| Mountain Crest Oak | MCO-** | \$473 44# | \$536 52# | \$623 56# | \$680 62# | | \$771 68# | |
| Mountain Crest Split Oak | MCS-** | 491 42# | 560 50# | 649 54# | 709 60# | | 801 66# | |
| Charred Oak | CHD-** | 452 46#/1 | 531 62#/1 | 709 78#/1 | | | | |
| Charred Split | CHS-** | 486 42#/1 | 561 54#/1 | 746 78#/1 | | 967 116#/2 | | |
| Charred American Oak | CHAO-** | 560 57#/1 | 639 63#/1 | 833 82#/2 | | | | |
| Charred Royal English Oak | CHB-** | 557 52#/1 | 666 83#/2 | 853 111#/2 | | 1,086 141#/3 | | 1,415 169#/3 |
| Observed Assert Osla | OTINIA 44 | 478 | 549 | 641 | | | | |

Premier Series - Gas Log Sets





🕮 Charred Cinder Collection

- Headlining the Real Fyre Premier Series gas log sets, the new Charred Cinder Collection offers a dramatic fire presentation highlighting exposed embers, décor chunks and unique burnt detailing complemented with black embers.
- Available in three sizes (18,24,30), the Charred Cinder models are compatible with G4, G45 and G46 burners in natural gas and propane versions.

Charred Cinder Gas Logs





Charred Cinder Split



Charred Cinder Birch

| GAS LOG STYLE | | MODEL # | 18/20" | 24" | 30" | |
|----------------------|--------------------------|---------|------------------|------------------|--------------------|--|
| Charred Cinder Oak | | CNDO-** | \$680 #/ | \$799 #/ | \$1,066 #/ | |
| Charred Cinder Split | Available Spring 2025 | CNDS-** | 748 #/ | 879 #/ | 1,486 #/ | |
| Charred Cinder Birch | Available Spring 2025 | CNDB-** | 756 #/ | 888 #/ | 1,502 #/ | |



Flame Enhanced Collection

- FE Flame Enhanced gas log sets include all the components for an enhanced set-up in one SKU (ceramic fiber-infused back log, aluminized steel panel and black embers) along with the regular logs for that size.
- Multiple sizes available in five popular log styles, the Flame Enhanced models are compatible with G4 and G45 burners in natural gas and propane versions.

Flame Enhanced Gas Logs



Charred Oak



Charred Majestic Oak



Charred Mountain Birch



Split Oak Designer Plus



Golden Oak Designer Plus

| GAS LOG STYLE | MODEL # | 18/20" | 20" | 24" | 30" | 36"* | |
|---------------------------------|-------------|---------------------|---------------------|---------------------|------------------------|---------------------|--|
| Charred Oak Enhanced | CHD-**-FE | \$580 46#/1 | | \$720 62#/1 | \$896 78#/1 | | |
| Charred Majestic Oak Enhanced * | CHMJ-**-FE | | | 912 94#/2 | 1,122 119#/2 | 1,324 156#/3 | |
| Charred Mountain Birch Enhanced | CHMBW-**-FE | 658 46#/1 | | 794 57#/1 | 963 67#/1 | | |
| Split Oak Designer Plus | SDP-**-FE | 573 46#/1 | 608 49#/1 | 712 67#/1 | 857 78#/1 | | |
| Golden Oak Designer Plus | RDP-**-FE | 506 41#/1 | 539 46#/1 | 654 61#/1 | 812 75#/1 | | |

^{*}Log set uses GX4 or GX45 Burner Kit with Heavy Duty Grate.

Gas Logs

400

Premier Series - Flame Enhancer Kit

AES PROMUNICATION

Flame Enhancer Kit (Compatible with G4 & G45 Burners)



Flame Enhancer Kit Compatible Gas Logs

| | | GAS LOG STYLE | MODEL # | 18/20" | 24" | 30" | 36"* |
|----------------------------|-------------------------------|------------------------------|----------|-----------------------|---------------------|----------------------|---------------------|
| | | Charred Oak | CHD-** | \$452 46#/1 | \$531 62#/1 | \$709 78#/1 | |
| Charred Oak | Burnt Rustic Oak | Burnt Rustic Oak | HCHR-** | 453 46#/1 | 531 62#/1 | 710 80#/1 | |
| | | Charred Split | CHS-** | 486 42#/1 | 561 54#/1 | 746 78#/1 | 967 116#/2 |
| Charred Split | Charred American Oak | Charred American Oak | CHAO-** | 560 57#/1 | 639 63#/1 | 833 82#/2 | |
| | | Charred Royal English Oak * | CHB-** | 557 52#/1 | 666 83#/2 | 853 111#/2 | 1,086 141#/3 |
| Charred Royal English Oak | Charred Majestic Oak | Charred Majestic Oak * | CHMJ-** | | 756 94#/2 | 975 119#/2 | 1,185 156#/3 |
| | | Charred Mountain Birch | CHMBW-** | 543 46#/1 | 618 60#/1 | 788 76#/1 | |
| Charred Mountain Birch | Rustic Oak Designer | Rustic Oak Designer | HRD-** | 361 41#/1 | 438 61#/1 | 581 91#/1 | 846 128#/2 |
| | | American Oak | A0-** | 498 49#/1 | 575 58#/1 | 730 77#/2 | |
| American Oak | Split Oak | Split Oak | S-** | 393 44#/1 | 459 65#/1 | 607 78#/1 | |
| | | Woodland Oak | W0-** | 360 45#/1 | 418 60#/1 | 542 86#/1 | |
| Woodland Oak | Mountain Birch | Mountain Birch | MBW-** | 478 45#/1 | 542 72#/1 | 656 85#/1 | |
| حكمك | 6613 | White Birch | W-** | 412 38#/1 | 460 60#/1 | 564 89#/1 | |
| White Birch | Royal English Oak Designer | Royal English Oak Designer * | BD-** | 505 49#/1 | 606 87#/2 | 763 126#/2 | 969 152#/3 |
| July 1 | | Golden Oak | R-** | 233 41#/1 | 260 58#/1 | 325 89#/1 | 506 120#/2 |
| Golden Oak | Rustic Oak | Rustic Oak | HR-** | 234 41#/1 | 261 58#/1 | 327 94#/1 | 508 128#/2 |
| | 4 | Post Oak | PO-** | 218 45#/1 | 248 60#/1 | 312 86#/1 | |
| Post Oak | Royal English Oak | Royal English Oak * | B-** | 316 49#/1 | 394 87#/2 | 487 126#/2 | 626 152#/3 |
| * Log set uses GYA or GYA5 | Rurner Kit with Heavy Duty Gr | ata | | | | | |

^{*}Log set uses GX4 or GX45 Burner Kit with Heavy Duty Grate.

2025

G4 & G45 Listed Burner Systems

- G4 & G45 Burner Systems are Listed up to 30" and include: Burner, Custom Grate, Glowing Embers, Sand (NG) or Vermiculite (LP), Burner Stabilizing Clips, Flex Connector Kit, & Damper Clamp.
- Shipped for use with Natural Gas. Specify if for Propane Gas by adding a "P" to the model number (e.g. G4-24P) or G45-24P), and add \$229 for required SPK-26.

G4 & G45 Listed Burner Systems



| DESCRIPTION | MODEL # | 12" | 16/19" | 18/20" | 24" | 30" | 36"* | 42"* | 48"* | 60"* |
|--|---------|------------------|---------------------|------------------|------------------|-------------------|----------------|-------------------|-------------------|-------------------|
| Glowing Ember Burner System | G4-** | \$271 23# | \$292 24# | \$300 25# | \$315 29# | \$370 35# | | | | |
| Triple T Burner System | G45-** | | 337 25# | 348 27# | 377 31# | 442 37# | 605 54# | 852 82# | 934 97# | 1,015 120# |
| Triple T Burner System with Heavy Duty Grate | GX45-** | | | 385 31# | 415 36# | 486 43# | | | | |

 $^{^{\}star}$ Burner includes Heavy Duty Grate (36" and larger).

G45 ANSI Certified Burner Systems

- G45 ANSI Certified Burner Systems include: ANSI Certified Burner with Pre-assembled Control Valve & Regulator, Custom Grate, Glowing Embers, Sand (NG) or Vermiculite (LP), Connector Kit, Log Locators, & Damper Clamp. Remote systems include basic Transmitter and Receiver.
- Choice of pre-assembled Electronic Remote Control, Automatic Variable Control with Remote, pre-assembled Manual Pilot Kit, or Match-Lit System (Natural Gas only).
- Shipped for use with Natural Gas. Specify if for Propane Gas by adding a "P" to the model number (e.g. G45-24-11P).

G45 Series ANSI Certified Triple T Burner Systems



Assembled G45 Outdoor Burner System with "02"

Electronic Safety Valve & Remote





| G45-24-02 | 1 | | G45-24-SS | | | The state of the s | G4 | 5-24-NA-SS | |
|--|--------------|------------------|------------------|------------------|---------------------|--|---------------------|-----------------------|---------------------|
| DESCRIPTION | MODEL # | 16" | 18/20" | 24" | 30" | 36"* | 42"* | 48"* | 60"* |
| Indoor Burner Systems | | | | | | | | | |
| Assembled G45 Burner System w/ Safety Valve | G45-**-A | \$697 26# | \$708 28# | \$737 32# | \$806 38# | \$970 58# | | | |
| Assembled G45 Burner System w/ "11" Series Safety Valve & ON/OFF Remote | G45-**-11 | 1,146 27# | 1,157 29# | 1,187 33# | 1,256 39# | 1,419 54# | | | |
| Assembled G45 Burner System w/ "15" Series Safety Valve & Variable Remote | G45-**-15 | 1,220 27# | 1,230 29# | 1,260 33# | 1,329 39# | 1,492 54# | | | |
| Assembled G45 Burner System w/ "17" Series Safety Valve & Variable Remote | G45-**-17 | 1,052 27# | 1,062 29# | 1,092 33# | 1,161 39# | 1,325 54# | | | |
| Assembled G45 Burner System w/ "02" Electronic Safety Valve & Remote | G45-**-02 | 1,381 28# | 1,392 31# | 1,421 35# | 1,490 41# | 1,654 56# | | | |
| Outdoor Burner Systems (with S.S. | Burner Pan |) | | | | | | | |
| Outdoor Triple T Burner System (Nat. Gas only) | G45-**-SS | \$433 25# | \$456 27# | \$489 31# | \$563 37# | \$732 56# | \$984 87# | \$1,073 97# | \$1,170 120# |
| Assembled G45 Outdoor Burner System with Safety Valve | G45-**-NA-SS | 821 26# | 844 28# | 877 32# | 950 38# | 1,120 58# | 1,372 89# | 1,461 99# | 1,558 122# |

1,515

1,548

1,491

G45-**-02-SS

1,628

1,805

Signature Series - G4 & G45 Compatible Gas Log Sets

300

real

2025

Charred Series Gas Log Sets

100









Charred Rugged Split Oak





Charred Northern



Charred Royal English Oak



Charred Majestic Oak



Charred Angel Oak



Charred Angel Split Oak



Charred Mountain Birch

| GAS LOG STYLE | MODEL # | 16" | 18/20" | 24" | 30" | 36" * | 42"* | 48"* | 60" * | 72" * |
|-----------------------------|-----------|--------------------|-----------------------|--------------------|-----------------------|----------------------|---------------------|---------------------|---------------------|---------------------|
| Charred Oak | CHD-** | \$401 28#/1 | \$452 46#/1 | \$531 62#/1 | \$709 78#/1 | | | | | |
| Burnt Rustic Oak | HCHR-** | 401 28#/1 | 453 46#/1 | 531 62#/1 | 710 80#/1 | | | | | |
| Charred Split | CHS-** | | 486 42#/1 | 561 54#/1 | 746 78#/1 | 967 116#/2 | | | | |
| Charred Rugged Split Oak | CHRRSO-** | | 518 46#/1 | 589 57#/1 | 763 67#/1 | | | | | |
| Charred American Oak | CHAO-** | | 560 57#/1 | 639 63#/1 | 833 82#/2 | | | | | |
| Charred Northern | CHN-** | | 464 48#/1 | 549 62#/1 | 726 76#/1 | | | | | |
| Charred Royal English Oak * | CHB-** | | 557 52#/1 | 666 83#/2 | 853 111#/2 | 1,086 141#/3 | 1,415 169#/3 | | | |
| Charred Majestic Oak * | CHMJ-** | | | 756 94#/2 | 975 119#/2 | 1,185 156#/3 | 1,483 172#/3 | 1,703 300#/1 | 2,037 340#/1 | 2,283 430#/1 |
| Charred Angel Oak | CHNA-** | | 478 44#/1 | 549 54#/1 | 641 64#/1 | | | | | |
| Charred Angel Split Oak | CHNS-** | | 506 42#/1 | 575 52#/1 | 676 62#/1 | | | | | |
| Charred Mountain Birch | CHMBW-** | | 543 46#/1 | 618 60#/1 | 788 76#/1 | 999 104#/2 | 1,313 131#/3 | | | |


^{*}Log set uses GX45 Burner Kit with Heavy Duty Grate.

Signature Series - G4 & G45 Compatible Gas Log Sets



2025

Designer Series Gas Log Sets



| GAS LOG STYLE | MODEL # | 12" | 16" | 18" | 20" | 24" | 30" | 36"* | 42"* | 48"* | 60"* |
|------------------------------|---------|--------------------|--------------------|---------------------|-----------------------|---------------------|---------------------|----------------------|-----------------------|-----------------------|-----------------------|
| Golden Oak Designer Plus | RDP-** | \$289 18#/1 | \$312 26#/1 | \$369 41#/1 | \$393 46#/1 | \$453 61#/1 | \$610 75#/1 | \$842 120#/2 | \$1,060 187#/3 | \$1,292 222#/3 | \$1,556 299#/3 |
| Rustic Oak Designer | HRD-** | | 313 26#/1 | 361 41#/1 | | 438 61#/1 | 581 91#/1 | 846 128#/2 | 1,064 187#/3 | | |
| American Oak | A0-** | | | 498 49#/1 | | 575 58#/1 | 730 77#/2 | | | | |
| Split Oak | S-** | | | 393 44#/1 | 417 48#/1 | 459 65#/1 | 607 78#/1 | | | | |
| Split Oak Designer Plus | SDP-** | | | 443 46#/1 | 480 49#/1 | 521 67#/1 | 664 78#/1 | 893 127#/2 | | | |
| Rugged Split Oak | RRS0-** | | | 480 48#/1 | | 547 61#/1 | 669 65#/1 | | | | |
| Woodland Oak | W0-** | | | 360 45#/1 | 372 46#/1 | 418 60#/1 | 542 86#/1 | | | | |
| Mountain Birch | MBW-** | | | 478 45#/1 | | 542 72#/1 | 656 85#/1 | 892 115#/2 | 1,140 175#/3 | | |
| White Birch | W-** | | | 412 38#/1 | | 460 60#/1 | 564 89#/1 | | | | |
| Royal English Oak Designer * | BD-** | | | 505 49#/1 | | 606 87#/2 | 763 126#/2 | 969 152#/3 | 1,214 184#/3 | | |
| Gnarled Split Oak | GSO-** | | | | | 728 60#/1 | 923 95#/2 | 1,142 130#/3 | | | |
| Chestnut Oak | CN-** | | | 508 43#/1 | | 610 66#/1 | 790 104#/2 | 999 152#/3 | | | |
| Rugged Forest Split | RFS-** | | | 503 48#/1 | | 579 68#/1 | 744 95#/2 | 946 146#/3 | | | |

^{*}Log set uses GX45 Burner Kit with Heavy Duty Grate.


Gas Logs

500

Signature Series - G4 & G45 Compatible Gas Log Sets



Classic Series Gas Log Sets



| GAS LOG STYLE | MODEL # | 12" | 16" | 18" | 20" | 24" | 30" | 36"* | 42"* |
|---------------------|---------|-----------------------|--------------------|---------------------|-----------------------|---------------------|------------------------|---------------------|----------------------|
| Golden Oak | R-** | \$196 18#/1 | \$210 26#/1 | \$233 41#/1 | \$244 45#/1 | \$260 58#/1 | \$ 325 89#/1 | \$506 120#/2 | \$753 187#/3 |
| Rustic Oak | HR-** | | 211 26#/1 | 234 41#/1 | | 261 58#/1 | 327 94#/1 | 508 128#/2 | 757 187#/3 |
| Rugged Oak | RR0-** | | | 291 48#/1 | | 349 61#/1 | 431 68#/1 | | |
| Post Oak | P0-** | | | 218 45#/1 | 231 46#/1 | 248 60#/1 | 312 86#/1 | | |
| Royal English Oak * | B-** | | | 316 49#/1 | | 394 87#/2 | 487 126#/2 | 626 152#/3 | 833 184#/3 |
| Coastal Driftwood | CDR-** | | | 264 44#/1 | | 296 56#/1 | 363 57#/1 | 516 81#/2 | |

^{*}Log set uses **GX4** or **GX45** Burner Kit with Heavy Duty Grate.

Gas Logs

Signature Series - G45-2 See-Thru Burner Systems



2025

900

G45-2 Listed See-Thru Burner Systems

- G45-2 See-Thru Burner Systems are Listed up to 30" and include: Burner, Custom Grate, Glowing Embers, Sand (NG) or Vermiculite (LP), Burner Stabilizing Clips, Flex Connector Kit, & Damper Clamp.
- Shipped for use with Natural Gas. Specify if for Propane Gas by adding a "P" to the model number (e.g. G45-2-24P), and add \$229 for required SPK-26.

G45-2 Listed Triple T See-Thru Burner Systems



| DESCRIPTION | MODEL # | 16" | 18/20" | 24" | 30" | 36"* | 42"* | 48"* | 60"* |
|--|-----------|---------------------|---------------------|------------------|------------------|------------------|--------------------|---------------------|---------------------|
| Triple T Burner System | G45-2-** | \$405 40# | \$420 43# | \$454 50# | \$528 61# | \$801 82# | \$1,069 90# | \$1,157 105# | \$1,296 140# |
| Triple T Burner System w/ Heavy Duty Grate | GX45-2-** | | 479 43# | 521 61# | 606 79# | | | | |

^{*}Burner includes Heavy Duty Grate (36" and larger).

G45-2 ANSI Certified See-Thru Burner Systems

- G45-2 ANSI Certified See-Thru Burner Systems include: ANSI Certified Burner with Pre-assembled Control Valve & Regulator, Custom Grate, Glowing Embers, Sand (NG) or Vermiculite (LP), Connector Kit, Log Locators, & Damper Clamp. Remote systems include basic Transmitter and Receiver.
- Shipped for use with Natural Gas. Specify if for Propane Gas by adding a "P" to the model number (e.g. G45-2-24-11P).

G45-2 ANSI Certified Triple T See-Thru Burner Systems





| DESCRIPTION | MODEL # | 16" | 18/20" | 24" | 30" | 36"* | 42"* | 48"* | 60"* |
|--|-----------------|------------------|-------------------|------------------|------------------|-----------------------|--------------------|---------------------|---------------------|
| Indoor Burner Systems (Assem | nbled with Valv | /e) | | | | | | | |
| Assembled G45 Burner with Safety Valve | G45-2-**-A | \$764 42# | \$782 45# | \$813 52# | \$890 63# | \$1,166 84# | | | |
| Assembled G45 Burner w/ "11" Series Valve & ON/OFF Remote | G45-2-**-11 | 1,216 42# | 1,234 45# | 1,265 52# | 1,342 63# | 1,618 84# | | | |
| Assembled G45 Burner w/ "15" Series Valve & Variable Remote | G45-2-**-15 | 1,291 42# | 1,308 45# | 1,339 52# | 1,416 63# | 1,692 84# | | | |
| Assembled G45 Burner w/ "17" Series Valve & Variable Remote | G45-2-**-17 | 1,123 42# | 1,140 45# | 1,171 52# | 1,248 63# | 1,524 84# | | | |
| Assembled G45 Burner w/ "02" Series Electronic Valve & Remote | G45-2-**-02 | 1,455 44# | 1,473 47# | 1,504 54# | 1,581 65# | 1,857 86# | | | |
| Outdoor Burner Systems (w/ S | tainless Steel | Burner | Pan) | | | | | | |
| G45 Outdoor System w/ Stainless Steel Burner Pan (Natural Gas only) | G45-2-**-SS | \$508 40# | \$ 545 45# | \$594 59# | \$677 75# | \$961 82# | \$1,238 90# | \$1,335 105# | \$1,494 140# |
| Assembled G45 Outdoor Burner w/ Safety Valve | G45-2-**-NA-SS | 901 42# | 938 45# | 987 52# | 1,070 63# | 1,354 84# | 1,631 92# | 1,728 107# | 1,888 142# |
| Assembled G45 Outdoor Burner w/ "02" Series Electronic Valve & Remote | G45-2-**-02-SS | 1,572 44# | 1,614 47# | 1,666 54# | 1,752 65# | 2,048 86# | | | |

^{*}Burner includes Heavy Duty Grate (36" and larger).

400

300

Gas Logs

Signature Series - See-Thru Gas Log Sets



G45-2 Compatible See-Thru Gas Log Sets

| DESCRIPTION | MODEL # | 16" | 18/20" | 20" | 24" | 30" | 36" | 42" | 48" | 60" |
|--|--------------|--------------------|-----------------------|-----------------------|-----------------------|-----------------------|-----------------------|-----------------------|-----------------------|-----------------------|
| Charred Series Se | e-Thru Gas | Log Se | ts | | | | | | | |
| Charred Oak | CHD-2-** | \$481 30#/1 | \$542 48#/1 | | \$632 62#/1 | \$819 84#/1 | | | | |
| Charred Rugged Split Oak | CHRRS0-2-** | | 602 48#/1 | | 711 59#/1 | 876 74#/1 | | | | |
| Charred American Oak | CHAO-2-** | | 654 62#/1 | | 759 77#/1 | 958 95#/2 | | | | |
| Charred Royal English Oak (uses GX45-2 w/ heavy duty grate) | CHB-2-** | | 675 52#/1 | | 780 83#/2 | 977 111#/2 | 1,202 141#/3 | 1,560 169#/3 | | |
| Designer Series S | ee-Thru Gas | Log Se | ets | | | | | | | |
| Golden Oak Designer Plus | RDP-2-** | \$353 24#/1 | \$418 46#/1 | \$ 446 49#/1 | \$545 71#/1 | \$ 706 86#/1 | \$1,008 137#/3 | \$1,094 194#/3 | \$1,377 229#/3 | \$1,610 305#/3 |
| American Oak | A0-2-** | | 561 55#/1 | | 654 62#/1 | 831 85#/2 | | | | |
| Split Oak Designer Plus | SDP-2-** | | 516 46#/1 | 549 49#/1 | 607 70#/1 | 783 83#/1 | 1,054 129#/3 | | | |
| Rugged Split Oak | RRS0-2-** | | 547 53#/1 | | 625 67#/1 | 759 76#/1 | | | | |
| Mountain Birch | MBW-2-** | | 555 53#/1 | | 607 80#/1 | 738 91#/1 | | | | |
| Classic Series See | e-Thru Gas L | og Set | S | | | | | | | |
| Golden Oak | R-2-** | \$245 27#/1 | \$268 46#/1 | \$284 48#/1 | \$302 68#/1 | \$381 97#/1 | \$600 137#/3 | \$859 194#/3 | | |
| Coastal Driftwood | CDR-2-** | | 313 46#/1 | | 343 65#/1 | 431 75#/1 | 642 100#/3 | | | |

500

Signature Series - G46 Burner System



G46 Burner System


- G46 ANSI Certified Burner Systems include: ANSI Certified Burner with Pre-assembled Control Valve & Regulator, Piezo Igniter, Custom Grate, Glowing Embers, Sand (NG) or Vermiculite (LP), Connector Kit, Log Locators, & Damper Clamp. Remote systems include basic Transmitter and Receiver.
- Choice of pre-assembled Electronic Remote Control, Automatic Variable Control with Remote, pre-assembled Manual Pilot Kit, or Match-Lit System (Natural Gas only).
- Shipped for use with Natural Gas. Specify if for Propane Gas by adding a "P" to the model number (e.g. G46-24-11P).

G46 Series ANSI Certified Burner Systems



| DESCRIPTION | MODEL # | 18/20" | 24" | 30" |
|---|-----------|------------------|------------------|------------------|
| | | | | |
| G46 Burner System with Safety Pilot Kit | G46-** | \$732 20# | \$768 23# | \$812 28# |
| G46 Burner System w/ "11" Series Valve & ON/OFF Remote | G46-**-11 | 1,196 21# | 1,232 24# | 1,275 28# |
| G46 Burner System w/ "15" Series Valve & Variable Remote | G46-**-15 | 1,270 21# | 1,306 24# | 1,349 28# |
| G46 Burner System w/ "17" Series Valve & Variable Remote | G46-**-17 | 1,098 21# | 1,134 24# | 1,177 28# |
| G46 Burner System w/ "02" Electronic Valve & Remote | G46-**-02 | 1,398 21# | 1,434 24# | 1,477 28# |

G46 Compatible Log Sets - Charred Series













Charred Angel Oak

Charred Angel Split Oak

Charred Mountain Birch


| GAS LOG STYLE | MODEL # | 18/20" | 24" | 30" |
|--------------------------|-----------|-----------------------|---------------------|-----------------------|
| Charred Oak | CHD-** | \$452 46#/1 | \$531 62#/1 | \$709 78#/1 |
| Burnt Rustic Oak | HCHR-** | 453 46#/1 | 531 62#/1 | 710 80#/1 |
| Charred Split | CHS-** | 486 42#/1 | 561 54#/1 | 746 78#/1 |
| Charred Rugged Split Oak | CHRRSO-** | 518 46#/1 | 589 57#/1 | 763 67#/1 |
| Charred American Oak | CHAO-** | 560 57#/1 | 639 63#/1 | 833 82#/2 |
| Charred Northern | CHN-** | 464 48#/1 | 549 62#/1 | 726 76#/1 |
| Charred Angel Oak | CHNA-** | 478 44#/1 | 549 54#/1 | 641 64#/1 |
| Charred Angel Split Oak | CHNS-** | 506 42#/1 | 575 52#/1 | 676 62#/1 |
| Charred Mountain Birch | CHMBW-** | 543 46#/1 | 618 60#/1 | 788 76#/1 |

Signature Series - G46 Burner System



G46 Compatible Log Sets - Designer Series

Index



| | | | | • | |
|--------------------------|---------|-----------------------|-----------------------|---------------------|--|
| GAS LOG STYLE | MODEL # | 18" | 24" | 30" | |
| Golden Oak Designer Plus | RDP-** | \$369 41#/1 | \$453 61#/1 | \$610 75#/1 | |
| Rustic Oak Designer | HRD-** | 361 41#/1 | 438 61#/1 | 581 91#/1 | |
| American Oak | A0-** | 498 49#/1 | 575 58#/1 | 730 77#/2 | |
| Split Oak | S-** | 393 44#/1 | 459 65#/1 | 607 78#/1 | |
| Split Oak Designer Plus | SDP-** | 443 46#/1 | 521 67#/1 | 664 78#/1 | |
| Rugged Split Oak | RRS0-** | 480 48#/1 | 547 61#/1 | 669 65#/1 | |
| Woodland Oak | W0-** | 360 45#/1 | 418 60#/1 | 542 86#/1 | |
| Mountain Birch | MBW-** | 478 45#/1 | 542 72#/1 | 656 85#/1 | |
| White Birch | W-** | 412 38#/1 | 460 60#/1 | 564 89#/1 | |
| Gnarled Split Oak | GSO-** | | 728 60#/1 | 923 95#/2 | |
| Chestnut Oak | CN-** | 508 43#/1 | 610 66#/1 | 790 104#/2 | |
| Rugged Forest Split | RFS-** | 503 48#/1 | 579 68#/1 | 744 95#/2 | |

G46 Compatible Log Sets - Classic Series



| GAS LOG STYLE | MODEL # | 18" | 24" | 30" | |
|---------------|---------|-----------------------|---------------------|-----------------------|--|
| Golden Oak | R-** | \$233 41#/1 | \$260 58#/1 | \$325 89#/1 | |
| Rustic Oak | HR-** | 234 41#/1 | 261 58#/1 | 327 94#/1 | |
| Rugged Oak | RRO-** | 291 48#/1 | 349 61#/1 | 431 68#/1 | |
| Post Oak | PO-** | 218 45#/1 | 248 60#/1 | 312 86#/1 | |

Contemporary Series - P45 Pan Burner System SAES PCA TYPE 2025

P45 Pan Burner System

- P45 Series Burner Systems Include: Certified Pan Burner with Pre-assembled Control Valve & Regulator, Burner Legs, Vermiculite, Connector Kit and Damper Clamp.
- Shipped for use with Natural Gas Specify if for Propane Gas by adding a "P" to the model number (e.g. P45-24-17P).
- For Glass Media Options see page 16.

P45 ANSI Certified Pan Burners



| DESCRIPTION | MODEL # | 18" | 24" | 30" |
|---|-----------|------------------|------------------|---------------------|
| P45 Pan Burner Match Lit (Natural Gas Only) | P45-** | \$342 23# | \$368 26# | \$413 31# |
| P45 Pan Burner w/ Manual Valve and Standing Pilot | P45-**-A | 655 25# | 681 28# | 726 33# |
| P45 Pan Burner w/ Automatic Variable Valve & Remote | P45-**-17 | 1,006 | 1,032 | 1,077 |

P45 Compatible Logs and Fyre Spheres



| ia i jio opiioioo | | | | |
|--|-----------|--------------------------|---------------------------|---------------------------|
| DESCRIPTION | MODEL # | 18" | 24" | 30" |
| Log Sets | | | | |
| Shoreline Designer Oak | SO-** | \$385 10 pcs. | \$436 12 pcs. | \$560 15 pcs. |
| Shoreline Driftwood | SDW-** | 273 9 pcs. | 308 11 pcs. | 387 13 pcs. |
| Fyre Sphere Sets | | | | |
| 4" Epic Black Fyre Spheres | FS4-**-EB | \$286 19 pcs. | 360 24 pcs. | \$510 34 pcs. |
| 4" Graystone Fyre Spheres | FS4-**-GS | 257 19 pcs. | 324 24 pcs. | 461 34 pcs. |
| 4" Carrera Marble Fyre Spheres | FS4-**-CM | | 502 24 pcs. | |
| 5" Epic Black Fyre Spheres | FS5-**-EB | 316 14 pcs. | 428 19 pcs. | 540 24 pcs. |
| 5" Graystone Fyre Spheres | FS5-**-GS | 285 14 pcs. | 385 19 pcs. | 488 24 pcs. |
| Mixed Select Fyre Sphere Sets * | | | | |
| Epic Black Mixed Select Fyre Spheres Set | FSM-**-EB | \$227 (4) 4-Packs | \$ 322 (6) 4-Packs | \$ 493 (8) 4-Packs |
| Graystone Mixed Select Fyre Spheres Set | FSM-**-GS | 208 (4) 4-Packs | 296 (6) 4-Packs | 450 (8) 4-Packs |

| * 18" Sets Includes: | | | |
|---------------------------|---------------------------|--|--|
| • (1) 4-Pk. of 2" Spheres | • (1) 4-Pk. of 4" Spheres | | |
| • (1) 4-Pk. of 3" Spheres | • (1) 4-Pk. of 5" Spheres | | |

| * 24" Sets Includes: | | | | |
|---------------------------|---------------------------|--|--|--|
| • (2) 4-Pk. of 2" Spheres | • (2) 4-Pk. of 4" Spheres | | | |
| • (1) 4-Pk. of 3" Spheres | • (1) 4-Pk. of 5" Spheres | | | |

| * 30" Sets Includes: | | | | |
|---|---------------------------|--|--|--|
| • (3) 4-Pk. of 2" Spheres • (1) 4-Pk. of 3" Spheres • (2) 4-Pk. of 4" Spheres | • (1) 4-Pk. of 6" Spheres | | | |

Contemporary Series - Pan Burner, Glass & Spheres Pealing

PB Series Pan Burner System

100



- PB Series Glass Burner Systems Include: Pan Burner Assembly, Connector Kit, Sand (NG) or Vermiculite (LP), and Damper Clamp.
- Shipped for use with Natural Gas - Specify if for Propane Gas by adding a "P" to the model number (e.g. PB-24P), and add \$229 for required SPK-26.
- Log Kit = For using logs on PB burners, includes log rests and legs. Part #: PB-LEG-KIT; Price: \$136.

| DESCRIPTION | MODEL # | 16" | 18" | 20" | 24" | 30" | 36" | 42" |
|-------------------------|----------|------------------|------------------|------------------|---------------------|---------------------|---------------------|---------------------|
| PB Series Listed F | lame Pan | Burne | r Syste | ems | | | | |
| Glass Pan Burner System | PB-** | \$272 20# | \$283 22# | \$288 24# | \$293 28# | \$344 35# | \$492 40# | \$717 45# |

PB Series ANSI Certified Flame Pan Glass Burner System

| I D Selles Alisi Gel | unicu i ia | IIIC I | ali ulass | Duili | cı əyət | CIII | |
|---|------------|--------|------------------|-------|---------------------|------------------|------|
| Assembled with Safety Valve | PB-**-A | | \$636 25# | | \$650 31# | \$700 38# | |
| Assembled with "11" Series Valve & ON/OFF Remote | PB-**-11 | | 1,080 29# | | 1,093 34# | 1,143 41# | |
| Assembled with "15" Series Valve & Variable Remote | PB-**-15 | | 1,154 29# | | 1,167 34# | 1,217 41# | |
| Assembled with "17" Series Valve & Variable Remote | PB-**-17 | | 988 27# | | 1,002 32# | 1,052 39# | |
| Assembled with "02" Series Electronic Valve & Remote | PB-**-02 | | 1,311 29# | | 1,324 34# | 1,374 41# | |

*PLEASE NOTE: AES STOCKS 10LB ONLY


| Fyre Glass | COLORS | 10 lb. Package \$104 | 40 lb. Bucket \$418 |
|------------|----------------|--------------------------------|-------------------------------|
| _ | Azuria | GL-10-F | GL-40-F |
| | Black | GL-10-B | GL-40-B |
| | Bronze | GL-10-Z | GL-40-Z |
| | Caribbean Blue | GL-10-N | GL-40-N |
| | Clear | GL-10-C | GL-40-C |
| | Emerald | GL-10-E | GL-40-E |
| | Star Fyre | GL-10-W | GL-40-W |

| Fyre Gems | COLORS | 10 lb. Package \$88 | 40 lb. Bucket \$346 |
|------------------|-------------|-------------------------------|-------------------------------|
| | Black Pearl | GLG-10-J | GLG-40-J |
| | Blue Topaz | GLG-10-T | GLG-40-T |
| | Champagne | GLG-10-D | GLG-40-D |
| | Deep Amber | GLG-10-A | GLG-40-A |
| | Emerald | GLG-10-E | GLG-40-E |
| | Glacier | GLG-10-C | GLG-40-C |
| | Sapphire | GLG-10-S | GLG-40-S |
| | Ruby | GLG-10-RY | GLG-40-RY |

*PLEASE NOTE: AES STOCKS 10LB ONLY

| | - | | |
|-------------------|----------------------|--------------------------------|--------------------------------|
| Reflective | COLORS | 10 lb. Package \$115 | 40 lb. Bucket \$ 456 |
| Fyre Glass | Azuria Reflective | GL-10-FR | GL-40-FR |
| i yio diass | Black Reflective | GL-10-BR | GL-40-BR |
| | Bronze Reflective | GL-10-ZR | GL-40-ZR |
| | Caribbean Blue Refl. | GL-10-NR | GL-40-NR |
| | Copper Reflective | GL-10-QR | GL-40-QR |
| | Emerald Reflective | GL-10-ER | GL-40-ER |
| | Gold Reflective | GL-10-HR | GL-40-HR |
| | Champagne Reflective | GL-10-CR | GL-40-CR |

| Diamond | COLORS | 10 lb. Package \$100 | 40 lb. Bucket \$ 402 |
|----------|--------------|--------------------------------|--------------------------------|
| Nuggets | Clear | GLD-10-C | GLD-40-C |
| itaggoto | Steel Blue | GLD-10-SB | GLD-40-SB |
| | Rosé | GLD-10-R | GLD-40-R |
| | Emerald | GLD-10-E | GLD-40-E |
| | Pacific Blue | GLD-10-PB | GLD-40-PB |
| | Deep Black | GLD-10-DB | GLD-40-DB |



| DESCRIPTION | COLOR | MODEL # | PRICE |
|-------------------------------------|----------------|----------|-------|
| 2" Fyre Spheres (4 in a box) | Epic Black | FS2-4-EB | \$41 |
| 2 Fyre Sprieres (4 in a box) | Graystone | FS2-4-GS | 38 |
| 2ll Furo Coborgo (4) | Epic Black | FS3-4-EB | 51 |
| 3" Fyre Spheres (4 in a box) | Graystone | FS3-4-GS | 47 |
| | Epic Black | FS4-4-EB | 59 |
| 4" Fyre Spheres (4 in a box) | Graystone | FS4-4-GS | 54 |
| | Carrera Marble | FS4-4-CM | 84 |
| Ell Furo Coborgo (4: - 4 -) | Epic Black | FS5-4-EB | 89 |
| 5" Fyre Spheres (4 in a box) | Graystone | FS5-4-GS | 81 |
| CII Fura Cabaraa (4: - 1 - 1 | Epic Black | FS6-4-EB | 138 |
| 6" Fyre Spheres (4 in a box) | Graystone | FS6-4-GS | 124 |

Safety Control Valves



ON/OFF Bluetooth Control System



| DESCRIPTIO | N | | | MODEL # | | | PRICE |
|---|------------------------|-------------------|-------------|---------|----------|-----|---------------|
| ON/OFF Bluetooth Control w/ Golden Oak Cover RF-BTSR1-G | | | | | \$240 | | |
| ON/OFF Bluetooth Control w/ White Birch Cover RF-BTSR1- | | | В | 246 | | | |
| Burner System Compatibility Control Valve Compatibility | | | | | | | |
| Burner Syst | em Compa | tibility | Control Val | ve Com | patibili | ty | |
| BURNER KITS | em Compa -02 Series | -11 Series | VALVES | -01 | -02 | -10 | -11 Carias |
| | | | VALVES | | | _ | -11 Series |
| BURNER KITS | | | | -01 | -02 | -10 | |

Safety Control Valve Systems

| DESCRIPTION | MODEL # | PRICE |
|--|---------------------------------|-------|
| | | |
| Low Profile, Safety Pilot Kit w/ removable knob handle | SPK-26 * | \$222 |
| High Capacity, Automatic Pilot Kit w/ basic transmitter & receiver | APK-10 * | 907 |
| Automatic Pilot Kit w/ basic transmitter & receiver | APK-11 * | 656 |
| Variable, Automatic Pilot Kit w/ basic transmitter & receiver | APK-15 or APK-15P # | 727 |
| Low Profile, Variable, Automatic Pilot Kit w/ basic transmitter & receiver | APK-17 * | 574 |
| Electronic Pilot Kit w/ On/Off basic transmitter & receiver | EPK-2 or EPK-2P # | 844 |
| 110V Powered Electronic, non-standing pilot system designed to be installed outside the firebox | EPK-2M-AD or EPK-2M-AD/LP # | 809 |
| 110V Powered Electronic, non-standing pilot system w/ variable flame height control | EPK-2V-TR or EPK-2VP-TR # | 1,051 |
| High Capacity, 110V Powered Electronic, non-standing pilot system w/ variable flame height control | EPK-3V-TR or EPK-3VP-TR # | 1,196 |
| Manual On/Off Valve w/ knob handle | AV-17 | 82 |
| Case of 12 - Manual On/Off Valves w/ knob handle | AV-17-12 | 972 |
| Manual On/Off Valve w/ extension handle | AV-18 | 85 |
| Case of 12 - Manual On/Off Valves w/ extension handle | AV-18-12 | 1,008 |
| Straight Line Gas Valve with Key | AV-30 | 72 |

G52 PB

Remote Compatible Options & Accessories



| DESCRIPTION | MODEL # | PRICE |
|--|---------|-------|
| Basic ON/OFF Receiver/Transmitter Set | RR-1A | \$124 |
| Deluxe ON/OFF Receiver/Transmitter Set | RR-2A | 181 |
| Basic Variable Receiver/Transmitter Set ("15" & "17" Models Only) | VR-1A | 150 |
| Deluxe Variable Receiver/Transmitter Set ("15" & "17" Models Only) | VR-2A | 206 |
| Wall Switch, Cover and Wiring | WS-1 | 72 |
| Wall Timer, Cover and Wiring | WS-2 | 176 |
| Wall Switch, Cover and Wiring ("15" & "17" Models Only) | WS-3 | 88 |

G4 & G45 Burner Size Compatibility for Safety Valves

| VALVE MODEL | GAS Type | MAX BTU † | G4 & G45 STANDARD | G45-2 See-Thru |
|--------------|-------------|-----------|----------------------|-------------------|
| SPK-26 | | | | |
| 3PK-20 | N.G. | 100,000 | 12" - 36" | 16" - 30" |
| SPK-26P | L.P. | 200,000 | 12" - 60" | 16" - 60" |
| APK-10 | N.G. | 230,000 | 12" - 60" | 16" - 60" |
| APK-10P | L.P. | 372,000 | 12" - 60" | 16" - 60" |
| APK-11 | N.G. | 70,000 | 12" - 30" | 16" - 18" |
| APK-11P | L.P. | 110,000 | 12" - 42" | 16" - 30" |
| APK-15 | N.G. | 85,000 | 12" - 30" | 16" - 18" |
| APK-15P | L.P. | 135,000 | 12" - 42" | 16" - 36" |
| APK-17 | N.G. | 100,000 | 12" - 42" | 16" - 30" |
| APK-17P | L.P. | 200,000 | 12" - 60" | 16" - 60" |
| EPK-2 | N.G. | 120,000 | 12" - 42" | 16" - 30" |
| EPK-2P | L.P. | 190,000 | 12" - 60" | 16" - 60" |
| EPK-2M-AD | N.G. | 120,000 | 12" - 30" | 16" - 18" |
| EPK-2M-AD/LP | L.P. | 190,000 | 12" - 42" | 16" - 30" |
| EPK-2V-TR | N.G. | 120,000 | 12" - 42" | 16" - 30" |
| EPK-2VP-TR | L.P. | 180,000 | 12" - 60" | 16" - 60" |
| EPK-3V-TR | N.G. | 200,000 | 12" - 60" | 16" - 60" |
| EPK-3VP-TR | L.P. | 320,000 | 12" - 60" | 16" - 60" |

[†] Using Real Fyre Burner Systems

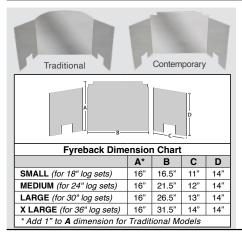
^{* =} Field convertible Propane Orifice Included. Specify if for Propane by adding a "P" to the model number (e.g. APK-17P).

^{‡ =} Not Field Convertible. Kit Must be ordered for specific gas (e.g. APK-15 for Natural Gas or APK-15P for Propane).

Accessories



Three-Panel Fyrebacks



| DESCRIPTION | SIZE | Traditional # | Contemporary # | WT. | PRICE |
|-----------------------------|------|---------------|----------------|--------|-------|
| | S | FBS-18 | FBC-18 | 10 lb. | \$131 |
| Out of Obstales a Freehoods | М | FBS-24 | FBC-24 | 12 | 149 |
| Satin Stainless Fyreback | L | FBS-30 | FBC-30 | 14 | 165 |
| | XL | FBS-36 | FBC-36 | 17 | 183 |
| | S | FBSP-18 | FBCP-18 | 10 | 200 |
| Polished Stainless Steel | M | FBSP-24 | FBCP-24 | 12 | 210 |
| Fyreback | L | FBSP-30 | FBCP-30 | 14 | 224 |
| | XL | FBSP-36 | FBCP-36 | 17 | 278 |
| | S | FBSB-18 | FBCB-18 | 10 | 202 |
| Black Porcelain Fyreback | M | FBSB-24 | FBCB-24 | 12 | 218 |
| DIAGN FOIGEIGHT FYIEDACK | L | FBSB-30 | FBCB-30 | 14 | 242 |
| | XL | FBSB-36 | FBCB-36 | 17 | 282 |

Decor Packs, Refresh Kit, & Burner Affix Kit



| DESCRIPTION | INCLUDES | MODEL # | WT. | PRICE |
|--------------------------------|--|-----------------|--------|-------|
| Decor Pack (Case of 6) | 4 small size Wood Chips and 3 small size Pine Cones (vacuum packed) | DP-2-6 | 18 lb. | \$458 |
| Ember Enhancing Decor Pack | Bryte Coals, Lava Coals, 2 Pine Cones, and 2 Wood Chips | DP-5 | 10 | 116 |
| Ember Enhancing Decor Pack | Bryte Coals, Lava Coals, 2 Pine Cones, 2 Wood Chips, and 2 Acorns | DP-7 | 12 | 125 |
| Holiday Decor Pack (Case of 6) | 2 Acorns, 2 Pine Cones, and 4 Wood Chips (vacuum packed) | HDK-1-6 | 18 | 672 |
| Refresh Kit | Ember Glow, Sand (NG) or Vermiculite (LP), Bryte Coals, Lava Granules, and Acorns | RK-1 / RK-1P | 26 | 139 |
| Burner Affix Kit | Mounting Bracket, Screw, and Silicone | AFK-1 | 1 | 39 |

Decorative Branches & Bonus Logs



| DESCRIPTION | | MODEL # | WT. | PRICE |
|--|-----------|----------|-------|-------|
| 9" Oak Branches (2 in a box) | | BR-2 | 3 lb. | \$53 |
| 17" Oak Branch | | BR-17 | 6 | 64 |
| Charred Branches (4 vacuum packed) | | BDC-4 | 11 | 60 |
| Charred Accessory Kit (4 pcs. vacuum packed) | Single | CHA-1 | 2 | 82 |
| Gharred Accessory Kit (4 pcs. vacuum packeu) | Case of 6 | CHA-1-6 | 12 | 484 |
| Special Designer Bonus Logs (2 in a box) | | SD-BONUS | 13 | 111 |
| Special Split Logs (2 in a box) | | SS-BONUS | 8 | 122 |
| Special Birch Bonus Logs (2 in a box) | | SB-BONUS | 12 | 124 |
| Charred Series Chunk | | CHC-01 | 2 | 34 |
| Wood Chip Ring (vacuum packed) | | WCRD-1 | 3 | 47 |

River Rocks & Wood Chunks



| DESCRIPTION | COLOR | MODEL # | PRICE |
|--|------------|---------|-------|
| Designer River Rock Fyre Stones (set of 20 assorted sizes) | Assorted | STN-20 | \$339 |
| | Assorted | STN-10 | |
| River Rock Fyre Stones (set of 10 assorted sizes) | lvory | STN-10I | 145 |
| Tilver flock i yre otofico (set ur to assorted sizes) | Slate | STN-10S | 173 |
| | Terracotta | STN-10T | |
| Designer Wood Chunks (set of 36 assorted sizes) | | WCD-36 | 317 |

Accessories



Pine Cones, Wood Chips, & Acorns



| DESCRIPTION | | MODEL # | WT. | PRICE |
|---|-----------|---------|--------|-------|
| 4 Designer Pine Cones (assorted sizes, vacuum packed) | Case of 6 | PC-4-6 | 22 lb. | \$338 |
| 6 Wood Chips (vacuum packed) | Case of 6 | WC-6-6 | 22 | 405 |
| 6 Charred Wood Chips (vacuum packed) | Case of 6 | WCH-6-6 | 22 | 444 |
| 6 Acorns (vacuum packed) | Case of 6 | AC-6-6 | 15 | 287 |

Gas Log Burner Kit Accessories



| DESCRIPTION | | MODEL # | WT. | PRICE |
|-------------------------------------|------------|----------|---------|-------------|
| | 0: 1 | F11 4 | • | * 00 |
| Ember Glow | Single | EM-1 | 6 oz. | \$30 |
| | Case of 12 | EM1-12 | 5 lb. | 348 |
| Super Embers (includes Bryte Coals) | | EM-1S | 7 oz. | 57 |
| Bryte Coals | | EM-11 | 2 oz. | 35 |
| DI 15 1 | Single | EB-1 | 6 oz. | 37 |
| Black Embers | Case of 12 | EB-12 | 5 lb. | 431 |
| Colort White Count (40 !! . ! .) | Single | CS-10 | 10 lb. | 30 |
| Select White Sand (10 lb. bag) | Case of 6 | CS-10-6 | 66 lb. | 174 |
| Varraia dita Cranda | Single | LF-15 | 1.5 lb. | 34 |
| Vermiculite Granules | Case of 12 | LF-15-12 | 18 lb. | 398 |
| Lava Euro Cranulas (5 lb bar) | Single | LF-5 | 5 lb. | 26 |
| Lava-Fyre Granules (5 lb. bag) | Case of 12 | LF-5-12 | 68 lb. | 296 |
| Love Fire Cropules (40 lb box) | Single | LF-10 | 10 lb. | 41 |
| Lava-Fyre Granules (10 lb. bag) | Case of 6 | LF-10-6 | 63 lb. | 239 |
| Love Fire Cools (40 lb bar) | Single | LFC-10 | 10 lb. | 48 |
| Lava-Fyre Coals (10 lb. bag) | Case of 6 | LFC-10-6 | 66 lb. | 280 |
| Assorted Lava Stones (15 lb. box) | | LVS-15 | 15 lb. | 70 |
| Assorted Lava Stones (35 lb. box) | | LVS-35 | 35 lb. | 113 |

Additional Accessories



| DESCRIPTION | | MODEL # | WT. | PRICE |
|---|----------------------------------|----------------------------------|----------------------------|-------------------|
| Charred Birch Decorative Cover (vacuum packed) | Single | WCBC-1 | 2 lb. | \$64 |
| | Case of 6 | WCBC-1-6 | 12 lb. | 373 |
| Charred Birch Decorative Wood Chunk | Single | WCAB-1 | 2 lb. | 64 |
| | Case of 6 | WCAB-1-6 | 12 lb. | 375 |
| Wood Chunk Decorative Cover (vacuum packed) | Single | WCDC-1 | 2 lb. | 54 |
| | Case of 6 | WCDC-1-6 | 12 lb. | 314 |
| Pine Cone Decorative Cover (vacuum packed) | Single | PCDC-1 | 2 lb. | 58 |
| | Case of 6 | PCDC-1-6 | 12 lb. | 339 |
| Valve Cover, Designer (vacuum packed) | | WCEC-1 | 7 lb. | 70 |
| Valve Cover, Charred (vacuum packed) | | CHEC-1 | 7 lb. | 69 |
| Stainless Steel Grate (recommended for Outdoor Fireplaces) | 18" size 24" size 30" size | SD-18-SS SD-24-SS SD-30-SS | 11 lb. 12 lb. 15 lb. | 259 410 488 |
| Rigid Gas Log Lighter (for Natural Gas Only) | Single | LG-1 | 2 lb. | 60 |
| | Case of 12 | LG-1-12 | 19 lb. | 707 |
| 14" Cast Iron Gas Log Lighter (for Natural Gas Only, |) | LC-1 | 5 lb. | 97 |
| Cast Iron Fender (for All Gas Log Sets) | 18" size | FF-04-18 | 8 lb. | 74 |
| | 24" size | FF-04-24 | 10 lb. | 86 |
| | 30" size | FF-04-30 | 12 lb. | 103 |

To Use This Price Sheet:

1. Select Burner System


Index

- 2. Select Log Style Design or Contemporary Media (G21 & G23)
- 3. Select Log Size
- 4. Select Controls & Accessories

Purchase Info. Key

- For all model numbers: ** = Insert size
- Price: \$
- Weight: #

New Products for 2025




G23 Fyre Spheres Burner System (Pg. 3)

Designed to showcase the modern look of Fyre Spheres in a vent-free setting, the new G23 burner system comes in popular 18" and 24" sizes with a choice of ODS equipped and ANSI certified millivolt or electronic remote control.

The 4" diameter model US4 Carrera Marble, Epic Black and Graystone spheres are designed specially for pinned placement on the burner pan. Choose natural gas or propane models.

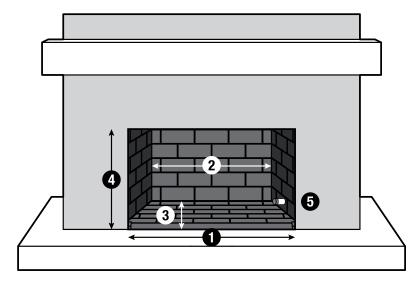




ODG15 Outdoor Only Burner System (Pg. 5)

The new ODG15 is the first Real Fyre ventless burner system designed for outdoor installation only. Certified to the ANSI Z21.97/CSA 2.41 outdoor decorative gas appliance standard, the ODG15 is offered in 24/30" size with remote operated electronic controls (-02 or -2VT) and your choice of Foothill Oak or Foothill Split Oak log sets. The burner pan is constructed of stainless steel and comes in either natural gas or propane versions.

Measuring your fireplace for a Real Fyre Vent-Free gas log set.



- Front width (in inches)
- 2 Back width (in inches)
- 3 Depth (in inches)
- 4 Height (in inches)
- **5** Gas stub location
 - How far does the gas stub extend into the firebox?
 - What is the distance from the gas stub to the firebox floor?

For special sizing requirements exclusive to each burner system, refer to its particular Owner's Manual.

Gas Logs

Vent-Free Burner Systems - G19A, ODG15 & G8E Series **▶real**



G19A Series Burner Systems

- G19A Series Vent-Free Gas Logs sets are ANSI Certified and include: Uniquely Designed Vent-Free Gas Logs Certified Vent Free Burner with pre-assembled Remote Control Valve & ODS Safety System • Custom Grate • Connector Kit • Glowing Embers • Lava Granules. *Remote Systems include basic Transmitter and Receiver.
- Shipped for use w/ Natural Gas specify if for Propane Gas by adding a "P" to the model number (e.g. G19A-24/30-15P).

G19A Burner System



| DESCRIPTION / WT. | CONTROL | MODEL # | 18"/20" | 24"/30" |
|--|--------------------|-------------|---------|---------|
| G19A Burner System | Variable Remote* | G19A-**-15 | \$1,539 | \$1,619 |
| Weight: 18"/20" - 30# Weight: 24"/30" - 36# | Electronic Remote* | G19A-**-01V | 1,872 | 1,952 |

ODG15 Series Outdoor Burner Systems

- ODG15 Series Gas Logs are certified as Outdoor Decorative Gas Appliances for outdoor use only and include: Uniquely Designed Vent-Free Gas Logs Stainless steel burner with pre-assembled electronic remote valve • Custom grate • Connector kit • Lava Stones. *Remote Systems include basic Transmitter and Receiver.
- Shipped for use w/ Natural Gas specify if for Propane Gas by adding a "P" to the model number (e.g. ODG15-24/30-02P)

👺 ODG15 Burner System



| DESCRIPTION / WT. | CONTROL | MODEL # | 24"/30" |
|-----------------------------|------------------|--------------|---------|
| ODG15 Outdoor Burner System | ON/OFF Remote* | ODG15-**-02 | \$2,513 |
| | Variable Remote* | ODG15-**-2VT | 2,538 |

G19A & ODG15 Compatible Gas Log Sets





| DESCRIPTION | FIREPLACE | MODEL # | 18" | 24" | 30" |
|--------------------|-------------|---------|---------------------|------------------|------------------|
| Foothill Oak | Single View | FT0-** | \$418 33# | \$471 50# | \$568 60# |
| Foothill Split Oak | Single View | FTS0-** | 455 33# | 516 50# | 618 54# |

G8E Series Burner System

- G8E Series Gas Log Sets are ANSI Certified and Include: Vent Free Gas Logs Decorative Front Panel Certified Vent Free Burner with pre-assembled Control Valve and ODS Safety System • Custom Grate • Connector Kit. *Remote Systems include basic Transmitter and Receiver.
- Shipped for use w/ Natural Gas specify if for Propane Gas by adding a "P" to the model number (e.g. G8E-16/20/24P).

G8E Burners



| DESCRIPTION / WT. | CONTROL | MODEL # | 16"/20"/24" |
|--|--|----------------------------------|---------------------|
| G8E Burner (20,000 BTU's) Weight: 12# | Manual ON/OFF Remote* Variable Remote* | G8E-** G8E-**-12 G8E-**-15 | \$516 894 979 |
| G8E Burner (9,500 BTU's) Weight: 12# | Manual ON/OFF Remote* | G8E-**-R G8E-**-R-12 | 516 894 |

G8E Compatible Gas Log Sets



| DESCRIPTION | FIREPLACE | MODEL # | 16" | 20" | 24" |
|------------------|-------------|----------|---------------------|---------------------|---------------------|
| Valley Oak | Single View | V08E-** | \$304 25# | \$345 29# | \$384 35# |
| Split Valley Oak | Single View | SV08E-** | 326 27# | 367 33# | 406 36# |

Gas Logs

Vent-Free Burner Systems - G9 & G10 Series @AES ▶ real

G9 Series Burner System

100


- G9 Series Vent Free Gas Log Sets are ANSI Certified and Include: Vent Free Gas Logs Certified Vent Free Burner with pre-assembled Control Valve and ODS Safety System • Custom Grate • Connector Kit • Glowing Embers • Bryte Coals • Lava-Fyre Granules. *Remote Systems include basic Transmitter and Receiver.
- Shipped for use w/ Natural Gas specify if for Propane Gas by adding a "P" to the model number (e.g. G9-20/24/30P)

G9 Burners



| DESCRIPTION / WT. | CONTROL | MODEL # | 20"/24"/30" |
|--|--|-------------------------------|-------------------------|
| G9 Burner System Weight: 22-23# | Manual ON/OFF Remote* Variable Remote* | G9-** G9-**-12 G9-**-15 | \$720 1,104 1,223 |
| G9 See-thru Burner System Weight: 36# | ON/OFF Remote* | G9-2-**-12 | 1,457 |

G9 Compatible Gas Log Sets



Meadow Oak

| DESCRIPTION | FIREPLACE | MODEL # | 20" | 24" | 30" |
|---------------------|-------------|----------|---------------------|---------------------|-------------------|
| Golden Oak Designer | Single View | RD9-** | \$306 32# | \$332 35# | \$417 49# |
| | See Thru | RD9-2-** | | 441 50# | |
| | Single View | S9-** | 330 31# | 360 34# | 450 48# |
| Split Oak | See Thru | S9-2-** | | 491 50# | |
| Meadow Oak | Single View | M9-** | 317 56# | 343 61# | 428 68# |
| | See Thru | M9-2-** | | 457 61# | |

G10 Series Burner System (Featuring the Vent-Free I-2000 Plus Burner System)

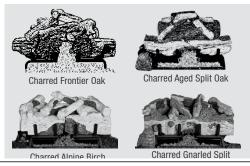
- G10 Series Vent Free Gas Log Sets are ANSI Certified and Include: Vent Free Gas Logs Certified Vent Free Burner with pre-assembled Control Valve and ODS Safety System • Custom Grate • Connector Kit • Glowing Embers • Bryte Coals • Lava-Fyre Granules. *Remote Systems include basic Transmitter and Receiver.
- Shipped for use w/ Natural Gas specify if for Propane Gas by adding a "P" to the model number (e.g. G10-24/30P).

G10 Burners



| DESCRIPTION / WT. | CONTROL | MODEL # | 16"/18" | 24"/30" |
|-------------------------------------|--------------------|---------------|---------|---------|
| G10 Burner System | Manual | G10-** | \$903 | \$1,009 |
| Weight: 16"/18" - 22-25# | Variable Remote* | G10-**-15 | 1,386 | 1,492 |
| Weight: 24"/30" - 26-30# | Electronic Remote* | G10-**-01V | 1,761 | 1,867 |
| G10 Burner System (Stainless Steel) | Manual | G10-**-SS | 1,570 | 1,685 |
| Weight: 16"/18" - 22-25# | Variable Remote* | G10-**-15-SS | 2,062 | 2,175 |
| Weight: 24"/30" - 26-30# | Electronic Remote* | G10-**-01V-SS | 2,463 | 2,580 |

G10 Compatible Gas Log Sets



| DESCRIPTION | FIREPLACE | MODEL # | 16/18 ^{II} | 24" | 30" |
|-----------------------|-------------|---------|---------------------|---------------------|-------------------|
| Charred Frontier Oak | Single View | CHFR-** | \$382 35# | \$436 41# | \$542 48# |
| Charred Aged Split | Single View | CHAS-** | 419 35# | 482 41# | 592 48# |
| Charred Alpine Birch | Single View | CHAB-** | 490 35# | 552 41# | 656 48# |
| Charred Gnarled Split | Single View | CHGS-** | 506 35# | 575 41# | 683 48# |
| Gnarled Oak | Single View | GNO-** | 473 35# | 533 41# | 632 48# |

Gas Logs

Vent-Free Burner Systems - G18 & G23 Series @AES PCO TYPE 2

2025

G18 Series Burner System

- G18 Series Vent Free Gas Logs sets are ANSI certified and include: Vent Free Gas Logs Certified Vent Free Burner with pre-assembled Control Valve and ODS Safety System Custom Grate Connector Kit Glowing Embers Bryte Coals Lava-Fyre Granules Wood Chunks. *Remote Systems include basic Transmitter and Receiver.
- Shipped for use w/ Natural Gas specify if for Propane Gas by adding a "P" to the model number (e.g. G18-24/30P).

G18 Burners



| DESCRIPTION / WT. | CONTROL | MODEL # | 16"/18" | 24"/30" |
|--|--|------------------------------------|---------------------------|---------------------------|
| G18 Burner System Weight: 26-30# | Manual Variable Remote* Electronic Remote* | G18-** G18- **-15 G18-**-01V | \$1,025 1,526 1,862 | \$1,148 1,650 1,986 |
| G18 See-thru Burner System Weight: 35-40# | Variable Remote* | G18-2-**-15 | 1,838 | 1,961 |

G18 Compatible Gas Log Sets



| DESCRIPTION | FIREPLACE | MODEL # | 16/18" | 24" | 30 ¹¹ |
|----------------------|-------------|----------|---------------------|---------------------|---------------------|
| Evening Fyre Charred | Single View | ECV-** | \$457 33# | \$522 38# | \$623 44# |
| | See-Thru | ECV-2-** | 580 45# | 644 52# | |
| Evening Fyre | Single View | EFV-** | 407 35# | 463 41# | 561 48# |
| | See-Thru | EFV-2-** | 522 50# | 589 55# | |
| Evening Fyre Split | Single View | ESV-** | 447 35# | 510 41# | 605 48# |
| | See-Thru | ESV-2-** | 565 50# | 632 55# | |

G23 Series Burner System

- G23 Series Vent Free Spheres Burners are ANSI certified and include: Fyre Spheres Certified Vent Free Burner with pre-assembled Control Valve and ODS Safety System Removable Front Panel Connector Kit. *Remote Systems include basic Transmitter and Receiver.
- Shipped for use w/ Natural Gas specify if for Propane Gas by adding a "P" to the model number (e.g. G23-24-12P).

NEW

G23 Series Burner



| DESCRIPTION / WT. | CONTROL | MODEL # | 18" | 24" |
|--------------------------------|--------------------|------------|---------|---------|
| COO Firm Cohaves Director | ON/OFF Remote* | G23-**-12 | \$1,396 | \$1,516 |
| G23 Fyre Spheres Burner System | Electronic Remote* | G23-**-01V | 1,875 | 1,995 |

NEW

Fyre Spheres



| DESCRIPTION / WT. | FIREPLACE | MODEL # | 18" | 24" |
|--------------------------------|-------------|-----------|-------------------------|-----------------------|
| 4" Carrera Marble Fyre Spheres | Single View | US4-**-CM | \$384 16 pcs. | \$528 22 pcs. |
| 4" Epic Black Fyre Spheres | Single View | US4-**-EB | 241 16 pcs. | 330 22 pcs. |
| 4" Gray Stone Fyre Spheres | Single View | US4-**-GS | 216 16 pcs. | 298 22 pcs. |

100

600

700

Gas Logs

500

Vent-Free Burner Systems - G21 Series **(AES) ▶ real**

G21 Series Burner System

- G21 Series Vent-Free Glass sets are ANSI certified and include: Stainless Steel Certified Vent-Free Burner with pre-assembled Remote Control Valve and ODS Safety System • Polished Reflective Panel • See-Thru includes Glass Front Panels. *Remote Systems include basic Transmitter and Receiver.
- Shipped for use w/ Natural Gas specify if for Propane Gas by adding a "P" to the model number (e.g. G21-GL-24-12P).
- Amount of glass required is 7½ lbs for 18", 10 lbs for 24", and 15 lbs for 30" // 10 lbs for 18" See-Thru and 12½ lbs for 24" See-Thru.

G21 Glass Burner with On/Off Remote



| DESCRIPTION | TRIM | MODEL # | 18" | 24" | 30" |
|---|-----------------------------|----------------|---------|---------|---------|
| G21 Glass Burner Weight: 20-30# | Polished Stainless Steel | G21-GL-**-12 | \$1,530 | \$1,650 | \$1,720 |
| G21 See-Thru Glass Burner Weight: 25-35# | Polished Stainless Steel | G21-GL-2-**-12 | 1,793 | 1,922 | |

Fyre Glass

*PLEASE NOTE: AES STOCKS 10LB ONLY

| | COLORS | 10 lb. Package \$104 | 40 lb. Bucket \$418 |
|--------|----------------|--------------------------------|-------------------------------|
| | Azuria | GL-10-F | GL-40-F |
| APPRA. | Black | GL-10-B | GL-40-B |
| | Bronze | GL-10-Z | GL-40-Z |
| | Caribbean Blue | GL-10-N | GL-40-N |
| | Clear | GL-10-C | GL-40-C |
| | Emerald | GL-10-E | GL-40-E |
| | Star Fyre | GL-10-W | GL-40-W |

Reflective Fyre Glass

| | COLORS | 10 lb. Package \$115 | 40 lb. Bucket \$ 456 |
|----------|---------------------------|--------------------------------|--------------------------------|
| | Azuria Reflective | GL-10-FR | GL-40-FR |
| ACCOUNT. | Black Reflective | GL-10-BR | GL-40-BR |
| | Bronze Reflective | GL-10-ZR | GL-40-ZR |
| | Caribbean Blue Reflective | GL-10-NR | GL-40-NR |
| | Copper Reflective | GL-10-QR | GL-40-QR |
| | Emerald Reflective | GL-10-ER | GL-40-ER |
| | Gold Reflective | GL-10-HR | GL-40-HR |
| | Champagne Reflective | GL-10-CR | GL-40-CR |

Fyre Gems

| | COLORS | 10 lb. Package \$88 | 40 lb. Bucket \$ 346 |
|------|-------------|-------------------------------|--------------------------------|
| | Black Pearl | GLG-10-J | GLG-40-J |
| | Blue Topaz | GLG-10-T | GLG-40-T |
| | Champagne | GLG-10-D | GLG-40-D |
| 0000 | Deep Amber | GLG-10-A | GLG-40-A |
| | Emerald | GLG-10-E | GLG-40-E |
| | Glacier | GLG-10-C | GLG-40-C |
| | Sapphire | GLG-10-S | GLG-40-S |
| | Ruby | GLG-10-RY | GLG-40-RY |

Accessories



Vent Free Valve & Control Body Options

| DESCRIPTION | MODEL | PRICE |
|--|--------|-------|
| Valve for G8E Manual - (N.G or L.P.) | SV-18 | \$148 |
| Valve for G9, G10 & G18 Manual - (N.G.) | SV-26 | 120 |
| Valve for G9, G10 & G18 Manual - (L.P.) | SV-27 | 120 |
| Control Body for G10-15 & G18-15 - (N.G.) | SV-24 | 385 |
| Control Body for G10-15P & G18-15P - (L.P.) | SV-25 | 385 |
| Control Body for Remote Style (-12) G8E & G9 - (N.G.) | SV-8 | 311 |
| Control Body for Remote Style (-12P) G8E & G9 - (L.P.) | SV-8P | 311 |
| Control Body for Remote Style (-12) G21 - (N.G.) | SV-43 | 311 |
| Control Body for Remote Style (-12P) G21 - (L.P.) | SV-43P | 311 |
| Control Body for Variable Remote Style (01V) G10 & G18 - (N.G.) | SV-42 | 444 |
| Control Body for Variable Remote Style (01VP) G10 & G18 - (L.P.) | SV-41 | 444 |
| Control Body for G19A-15 - (N.G.) | SV-51 | 385 |
| Control Body for G19A-15P - (L.P.) | SV-51P | 385 |
| Control Body for G19A-01V - (N.G.) | SV-46 | 473 |
| Control Body for G19A-01VP - (L.P.) | SV-46P | 473 |

Remote Compatible Options

| DESCRIPTION | MODEL | PRICE |
|---|------------|-------|
| Basic ON/OFF Receiver/Transmitter Set | RR-1A | \$124 |
| Deluxe ON/OFF Receiver/Transmitter Set | RR-2A | 181 |
| Basic Variable Receiver/Transmitter Set for ("15" Product Only) | VR-1A | 150 |
| Deluxe Variable Receiver/Transmitter Set for ("15" Product Only) | VR-2A | 206 |
| Wood Chunk Decorative Cover (Vacuum packed) | WCDC-1 | 54 |
| Pine Cone Decorative Cover (Vacuum packed) | PCDC-1 | 58 |
| Charred Birch Decorative Cover (Vacuum packed) | WCBC-1 | 64 |
| Charred Birch Decorative Wood Chunk | WCAB-1 | 64 |
| ON/OFF Bluetooth Control w/ Golden Oak Cover ("12" Product Only) | RF-BTSR1-G | 240 |
| ON/OFF Bluetooth Control w/ White Birch Cover ("12" Product Only) | RF-BTSR1-B | 246 |
| Thermostat Control ("12" Product Only) | TS-12 | 86 |
| Wall Switch, Cover and Wiring ("12" Product Only) | WS-1 | 72 |
| Wall Timer, Cover and Wiring ("12" Product Only) | WS-2 | 176 |
| Wall Switch, Cover and Wiring ("15" Product Only) | WS-3 | 88 |
| Wall Switch ("01V" Product Only) | WS-6 | 149 |
| Power Supply ("01V" Product Only) | TR-03 | 138 |

Accessories

| DESCRIPTION | MODEL | PRICE |
|---|---------|-------|
| Valley Oak Wood Chips (4) and Pine Cones (3) (vacuum packed, case of 6) | DP-2-6 | \$458 |
| 4 Designer Pine Cones (assorted sizes, vacuum packed, case of 6) | PC-4-6 | 338 |
| 6 Wood Chips (vacuum packed, case of 6) | WC-6-6 | 405 |
| 6 Charred Wood Chips (vacuum packed, case of 6) | WCH-6-6 | 444 |
| 6 Acorns (vacuum packed, case of 6) | AC-6-6 | 287 |
| Lava Fyre Coals - Wt. 6# | LFC-6 | 33 |
| Lava Fyre Granules - Wt. 5# | LF-5 | 26 |
| Refresh Kit (Incl.: 5# lava granules, Ember Glow, Bryte Coals & 6 Acoms) | VFRK-1 | 88 |
| Replacement Embers (G9) | EM-9 | 21 |
| Replacement Embers (G10, G18, & G19A) | EM-10 | 24 |

Oxygen Depletion Sensors

| DESCRIPTION | MODEL | PRICE |
|------------------------------|----------|-------|
| Natural Gas | ODS-0001 | \$71 |
| Propane Gas | ODS-0002 | 71 |
| Natural Gas with "12" Valve | ODS-0003 | 138 |
| Propane Gas with "12" Valve | ODS-0004 | 138 |
| Natural Gas with "O1V" Valve | ODS-0005 | 72 |
| Propane Gas with "O1V" Valve | ODS-0006 | 72 |

LOGS STYLE (Top & Bottom) No. 8tl 8ty 10tl 11tr 12br 16bf 20bf 24bf

500

Gas Logs

Replacement Logs

100

Individual Replacement Logs - To Order: Specify Log Style and then Size (i.e. CHFRL-20BR)

| G9 Golden Oak Designer RDL9 \$45 46 46 48 48 48 52 52 90 136 136 149 149 | Series | Valley Oak | VOL8E | \$47 | 47 | 49 | 56 | 90 | 103 | 150 | 199 | | | | | | | |
|--|--------|---------------------------|-------|-------|------|--------|-----|------|------|------|-----|------|------|------|------|------|--------|------|
| G9 Golden Oak Designer RDL9 \$45 46 46 48 48 48 52 52 90 136 136 149 149 | | | | | | | | | | | | | | | | | | |
| Series Series Color of the Colo | | LOGS STYLE (Top & Bottom) | No. | 8tr-2 | 8t-2 | 10ty-2 | 9ty | 10tc | 10tr | 10ty | 11t | 11tl | 17br | 20bf | 20br | 24bf | 24bf-2 | 30bf |
| | | Golden Oak Designer | RDL9 | \$45 | 46 | 46 | 48 | 48 | 48 | 52 | | 52 | 90 | 136 | 136 | 149 | 149 | 194 |
| Spirit Odk SLS S47 45 45 52 52 52 50 52 50 55 145 145 152 152 | Series | Split Oak | SL9 | \$47 | 49 | 49 | 52 | 52 | 52 | 58 | 52 | 58 | 99 | 143 | 143 | 152 | 152 | 201 |

| | LOGS STYLE (Top) | No. | 6tc | 7t | 8t | 9t | 9tr | 10t | 10tl | 10tr | 11t | 11tl | 11tr | 12tr | 12tl | 13t | 14tr | 15tl |
|--------------------------|---|-------|----------------|------------|------|------------|------|------------|------------|------------|-----|------|------|------|------|-----|------|------|
| G10 | Charred Frontier Oak | CHFRL | \$45 | 47 | | - | 49 | 52 | - | | | 54 | | 65 | 65 | | 79 | 79 |
| Series Top Logs | Charred Aged Split | CHASL | \$48 | 50 | | 54 | 54 | 58 | | 58 | | 59 | | 69 | 69 | | 84 | 84 |
| . • | Charred Alpine Birch | CHABL | | | \$61 | 63 | | 1 | 77 | 77 | 66 | 72 | 72 | ı | | 79 | | |
| 010 | LOGS STYLE (Bottom) | No. | 15br | 16/18bf | 19br | 20br | 21br | 24bf | 24br | 30bf | | | | | | | | |
| G10 | 01 15 11 0 1 | | | | | | | | | | | | | | | | | |
| Carias | Charred Frontier Oak | CHFRL | \$104 | 136 | | 150 | | 161 | 161 | 200 | | | | | | | | |
| Series Bottom Logs | Charred Frontier Uak Charred Aged Split | CHFRL | \$104 \$110 | 136 143 | | 150 159 | | 161 166 | 161 166 | 200 203 | | | | | | | | |

| | LOGS STYLE (Top) | No. | 8t | 9t | 10t | 11tr | 12t | 12tl | 12ty | 13t | 13ty | 17ty | -2-11ty | -2-9t | -2-10t | -2-12t |
|--------------------|----------------------|------|-------|------|------|------|------|------|---------|--------|--------|------|---------|-------|--------|--------|
| G18 | Evening Fyre Charred | ECVL | | \$64 | 65 | 69 | 79 | 79 | | 81 | 81 | 115 | 81 | 66 | 69 | 84 |
| Series Top Logs | Evening Fyre | EFVL | | \$63 | 63 | 63 | 68 | 68 | | 75 | 75 | 106 | 69 | 69 | 63 | 72 |
| | Evening Fyre Split | ESVL | \$61 | 63 | 64 | 68 | 75 | | 79 | | | 110 | 79 | 64 | 67 | 80 |
| 010 | LOGS STYLE (Bottom) | No. | 15br | 18bf | 20br | 24bf | 24br | 30bf | -2-18B1 | -2-18E | 2 -2-2 | 4BF | | | | |
| G18 Series | Evening Fyre Charred | ECVL | \$121 | 151 | 162 | 176 | 176 | 239 | 151 | 151 | 17 | 76 | | | | |
| Bottom | Evening Fyre | EFVL | \$110 | 143 | 151 | 163 | 163 | 230 | 143 | 143 | 16 | 63 | | | | |
| Logs | Evening Fyre Split | ESVL | \$117 | 149 | 159 | 170 | 170 | 232 | 149 | 149 | 17 | 70 | | | | |

| | LOGS STYLE (Top & Bottom) | No. | 7t | 8t | 9t | 10t | 10tl | 10tr | 11t | 12t | 12tc | 13t | 13tr | 14t | 15t | 17br | 18bf | 22br | 23br | 24bf | 30bf |
|----------------|---------------------------|-------|------|------|----|-----|------|------|-----|-----|------|-----|------|-----|-----|------|------|------|------|------|------|
| G19A Series | Foothill Oak | FTOL | | \$63 | 65 | 66 | 66 | | 67 | 68 | | 78 | | | 97 | 119 | 175 | 159 | 168 | 183 | 257 |
| 361162 | Foothill Split Oak | FTSOL | \$56 | 63 | 65 | 66 | - | 66 | | 70 | 81 | 78 | 78 | 92 | ı | 119 | 175 | 159 | - | 183 | 257 |

Vent-Free Burner Systems BTU Ratings * (BTU x 1000)

| BURNER SYSTEM | 16/ | 18" | 18 | B" | 18/ | 20 " | 24 | 4" | 24/ | 30" | 30" | | 16/20/24" | | 20/2 | 4/30" |
|-----------------------|-----|-----|----|----|-----|-------------|----|----|-----|-----|-----|----|-----------|----|------|-------|
| DOMELII STSTEM | NG | LP | NG | LP | NG | LP | NG | LP | NG | LP | NG | LP | NG | LP | NG | LP |
| G8E Series | | | | | | | | | | | | | 20 | 20 | | |
| G9 Series | | | | | | | | | | | | | | | 36 | 36 |
| G9 Series (See-Thru) | | | | | | | 39 | 39 | | | | | | | | |
| G10 Series | 35 | 32 | | | | | | | 37 | 37 | | | | | | |
| G18 Series | 30 | 30 | | | | | | | 38 | 38 | | | | | | |
| G18 Series (See-Thru) | 39 | 39 | | | | | 40 | 40 | | | | | | | | |
| G19A Series | | | | | 34 | 30 | | | 40 | 36 | | | | | | |
| ODG15 Series | | | | | | | | | 55 | 45 | | | | | | |
| G21 Series | | | 30 | 27 | | | 35 | 30 | | | 40 | 35 | | | | |
| G21 Series (See-Thru) | | | 37 | 35 | | | 40 | 40 | | | | | | | | |
| G23 Series | | | 28 | 28 | | | 37 | 37 | | | | | | | | |

^{*}BTU Ratings when burners are on **High Setting** (when applicable).

Hargrove Gas Logs (Vented)

Single Sided Loose Logs - Fresh Cut and Charred



| Single Side V | ented Loose Logs - Fresh Cut Series | | | |
|--------------------|---|-------------|--------------|---------|
| | When ordering a full log set, choose a log set below and match it w/accessory k | it | | |
| | | | | |
| Item Code | Item Name | Ship Weight | Retail Price | Stocked |
| Fresh Cut Series - | Classic Oak | | | |
| HGCLS1504AA | Classic Oak 4 Piece Loose Log Set, 15" | 16 lbs. | \$ 120.0 | 0 N |
| HGCLS1805AA | Classic Oak 5 Piece Loose Log Set, 18" | 32 lbs. | \$ 213.0 | 0 N |
| HGCLS2105AA | Classic Oak 5 Piece Loose Log Set, 21" | 41 lbs. | \$ 244.0 | 0 Y |
| HGCLS2406AA | Classic Oak 6 Piece Loose Log Set, 24" | 44 lbs. | \$ 268.0 | 0 Y |
| HGCLS3007AA | Classic Oak 7 Piece Loose Log Set, 30" | 58 lbs. | \$ 369.0 | 0 Y |
| Fresh Cut Series - | Grand Oak | | | |
| HGGOS1805AA | Grand Oak 5 Piece Loose Log Set, 18" | 68 lbs. | \$ 291.0 | 0 Y |
| HGGOS2105AA | Grand Oak 5 Piece Loose Log Set, 21" | 46 lbs. | \$ 342.0 | 0 Y |
| HGGOS2406AA | Grand Oak 6 Piece Loose Log Set, 24" | 68 lbs. | \$ 447.0 | 0 Y |
| HGGOS3007AA | Grand Oak 7 Piece Loose Log Set, 30" | 93 lbs. | \$ 577.0 | 0 Y |
| Fresh Cut Series - | Hargrove Select | | | |
| HGHSS1807AA | Hargrove Select 7 Piece Loose Log Set, 18" | 41 lbs. | \$ 332.0 | 0 Y |
| HGHSS2409AA | Hargrove Select 9 Piece Loose Log Set, 24" | 69 lbs. | \$ 577.0 | 0 Y |
| HGHSS3010AA | Hargrove Select 10 Piece Loose Log Set, 30" | 94 lbs. | \$ 712.0 | 0 Y |
| HGHSS4813AA | Hargrove Select 13 Piece Loose Log Set, 48" | 165 lbs. | \$ 1,234.0 | 0 Y |
| Fresh Cut Series - | Mountain Timber | | | |
| HGMTS2406AA | Mountain Timber 6 Piece Loose Log Set, 24" | 74 lbs. | \$ 848.0 | 0 Y |
| Fresh Cut Series - | Western Pine | | | |
| HGWPS2106AA | Western Pine Loose Log Set, 21" | 38 lbs. | \$ 388.0 | 0 N |









Classic Oak

Hargrove Select

Mountain Timber

Western Pine

| Single Side | Vented Loose Logs - Charred Series | | | | |
|-------------------------|---|-------------|------|-----------|---------|
| 9 | When ordering a full log set, choose a log set below and match it w/accessory k | it | | | |
| | , | | | | |
| Item Code | Item Name | Ship Weight | Reta | ail Price | Stocked |
| Charred Series - | Blazing Pecan | | | | |
| HGBPS2104AA | Blazing Pecan Loose Log Set, 21" | 44 lbs. | \$ | 479.00 | N |
| Charred Series - | Inferno | | | | |
| HGISS1805AA | Inferno Series Loose Log Set, 18" | 23 lbs. | \$ | 294.00 | Υ |
| HGISS2106AA | Inferno Series 6 Piece Loose Log Set, 21" | 29 lbs. | \$ | 353.00 | Y |
| Charred Series - | Magnificent Inferno | | | | |
| HGMIS2106AA | Magnificent Inferno 6 Piece Loose Log Set, 21" | 41 lbs. | \$ | 450.00 | Υ |
| HGMIS2407AA | Magnificent Inferno 7 Piece Loose Log Set, 24" | 50 lbs. | \$ | 555.00 | Υ |
| HGMIS3008AA | Magnificent Inferno 8 Piece Loose Log Set, 30" | 62 lbs. | \$ | 694.00 | Υ |
| Charred Series - | Supreme Ponderosa | | | | |
| HGSPS3008AA | Supreme Ponderosa Loose Log Set, 30" | 111 lbs. | \$ | 934.00 | Υ |
| HGSPS4812AA | Supreme Ponderosa 12 Piece Loose Log Set, 48" | 176 lbs. | \$ | 1,596.00 | Υ |
| Charred Series - | Twilight Inferno | | | | |
| HGTIS2106AA | Twilight Inferno 6 Piece Loose Log Set, 21" | 37 lbs. | \$ | 489.00 | Υ |
| HGTIS2407AA | Twilight Inferno 7 Piece Loose Log Set, 24" | 51 lbs. | \$ | 595.00 | Υ |
| HGTIS3008AA | Twilight Inferno 8 Piece Loose Log Set, 30" | 59 lbs. | \$ | 732.00 | N |
| HGTIS3610AA | Twilight Inferno 10 Piece Loose Log Set, 36" | 76 lbs. | \$ | 864.00 | Υ |

Hargrove Gas Logs (Vented) Single Sided Loose Logs Radiant and E-Burner Kits



| Single Side | Vented Loose Logs - Radiant Series | | | |
|------------------|--|-------------|--------------|---------|
| | | | | |
| Item Code | Item Name | Ship Weight | Retail Price | Stocked |
| Radiant Series - | - Aspen Timbers | | | |
| HGATS2113RG | Aspen Timbers 13 Piece Loose Log Set, 21" | 12 lbs. | \$ 858.00 | Υ |
| HGATS2414RG | Aspen Timbers 14 Piece Loose Log Set, 24" | 15 lbs. | \$ 967.00 | Υ |
| HGATS3015RG | Aspen Timbers 15 Piece Loose Log Set, 30" | 21 lbs. | \$ 1,077.00 | Υ |
| HGATS3616RG | Aspen Timbers 16 Piece Loose Log Set, 36" | 22 lbs. | \$ 1,136.00 | Υ |
| Radiant Series - | - Canyon Timbers | | | |
| HGCYS2113RG | Canyon Timbers Loose Log Set, 21" | 12 lbs. | \$ 709.00 | Υ |
| HGCYS2416RG | Canyon Timbers Loose Log Set, 24" | 15 lbs. | \$ 820.00 | Υ |
| HGCYS3017RG | Canyon Timbers Loose Log Set, 30" | 20 lbs. | \$ 933.00 | Υ |
| HGCYS3619RG | Canyon Timbers Loose Log Set, 36" | 61 lbs. | \$ 974.00 | Υ |
| Radiant Series - | - Cross Timbers | | | |
| HGCTS2108RG | Cross Timbers 8 Piece Loose Log Set, 21" | 12 lbs. | \$ 622.00 | Y |
| HGCTS2409RG | Cross Timbers 9 Piece Loose Log Set, 24" | 15 lbs. | \$ 728.00 | Υ |
| HGCTS3010RG | Cross Timbers 10 Piece Loose Log Set, 30" | 20 lbs. | \$ 841.00 | Υ |
| HGCTS3611RG | Cross Timbers 11 Piece Loose Log Set, 36" | 21 lbs. | \$ 914.00 | Υ |
| Radiant Series - | - Rustic Timbers | | | |
| HGRTS2110RG | Rustic Timbers 10 Piece Loose Log Set, 21" | 11 lbs. | \$ 674.00 | Υ |
| HGRTS2411RG | Rustic Timbers Loose Log Set, 24" | 14 lbs. | \$ 764.00 | Υ |
| HGRTS3012RG | Rustic Timbers 12 Piece Loose Log Set, 30" | 16 lbs. | \$ 875.00 | Υ |
| HGRTS3614RG | Rustic Timbers 14 Piece Loose Log Set, 36" | 18 lbs. | \$ 930.00 | Υ |
| Radiant Series - | - Woodland Timbers | | | |
| HGWTS2116RG | Woodland Timbers 16 Piece Loose Log Set, 21" | 12 lbs. | \$ 720.00 | Υ |
| HGWTS2418RG | Woodland Timbers 18 Piece Loose Log Set, 24" | 15 lbs. | \$ 834.00 | Υ |
| HGWTS3020RG | Woodland Timbers 20 Piece Loose Log Set, 30" | 20 lbs. | \$ 944.00 | Υ |
| HGWTS3622RG | Woodland Timbers 22 Piece Loose Log Set, 36" | 21 lbs. | \$ 991.00 | Υ |









Aspen Timbers

Cross Timbers

Rustic Timbers

E Burner

| E-Burner Ver | nted Kits | | | |
|---------------------|---|-------------------|--------------|-----------|
| Minimu | m 14" depth required, includes burner, grate, sand or vermiculite, embers, volcanic cinder, fitting | s and a black fle | ex connector | |
| | | | | |
| Item Code | Item Name | Ship Weight | Retail Pric | e Stocked |
| No Safety Pilot - N | latch Light | | | |
| HG18RNEB0A5 | 18" - 21" E-Burner Vented Kit, NG | 32 lbs. | \$ 305. | 00 Y |
| HG24RNEB0A5 | 24" E-Burner Vented Kit, NG | 39 lbs. | \$ 337. | 00 Y |
| HG30RNEB0A5 | 28" - 30" E-Burner Vented Kit, NG | 40 lbs. | \$ 387. | 00 Y |
| HG36RNEB0A5 | 36" E-Burner Vented Kit, NG | 53 lbs. | \$ 495. | 00 Y |
| Factory Installed L | atchtap w/On/Off Remote | | | |
| HG18RNEB1H5 | 18" - 21" E-Burner Vented Kit, NG | 32 lbs. | \$ 946. | 00 Y |
| HG24RNEB1H5 | 24" E-Burner Vented Kit, NG | 39 lbs. | \$ 978. | 00 Y |

600

Hargrove Gas Logs (Vented)

100

H-Burner and System 4 Kits



| H-Burner Ve | nted Kits | | | | |
|---------------------|--|-------------------|--------|------------|----------|
| Minimu | um 14" depth required, includes burner, grate, sand or vermiculite, embers, volcanic cinder, fitting | s and a black fle | ex cor | nector | |
| | D. M. | | | | Charlead |
| Item Code | Item Name | Ship Weight | ке | tail Price | Stocked |
| No Safety Pilot - N | | | | | |
| HG18RNHB0A5 | 18" - 21" H-Burner Vented Kit, NG | 29 lbs. | \$ | 370.00 | Υ |
| HG24RNHB0A5 | 24" H-Burner Vented Kit, NG | 32 lbs. | \$ | 400.00 | Υ |
| HG30RNHB0A5 | 28-30" H-Burner Vented Kit, NG | 39 lbs. | \$ | 451.00 | Υ |
| HG36RNHB0A5 | 36" H-Burner Vented Kit, NG | 53 lbs. | \$ | 561.00 | Υ |
| Factory Installed | Safety Pilot | | | | |
| HG24RNHB1B5 | 24" H-Burner Vented Kit, NG | 32 lbs. | \$ | 647.00 | Υ |
| Factory Installed I | Latchtap Pilot w/Remote Control | | | | |
| HG18RNHB1H5 | 18" - 21" H-Burner Vented Kit, NG | 29 lbs. | \$ | 1,011.00 | Υ |
| HG24RNHB1H5 | 24" H-Burner Vented Kit, NG | 32 lbs. | \$ | 1,041.00 | Υ |
| HG24RPHB1K5 | 24" H-Burner Accessory Kit, Variable Flame, LP | 39 lbs. | \$ | 1,051.07 | Υ |
| Factory Installed I | Pilot w/Variable Remote | | | | |
| HG18RNHB1F5 | 18" - 21" H-Burner Vented Kit, NG | 33 lbs. | \$ | 1,109.00 | N |
| Factory Installed | Variable Flame w/Remote Control | | | | |
| HG24RNHB1F5 | 24" H-Burner Vented Kit, NG | 32 lbs. | \$ | 1,139.00 | Υ |
| Factory Installed I | Millivolt Pilot w/Wall Switch | | | | |
| HG24RNHB2A5 | 24" H-Burner Vented Kit, NG | 32 lbs. | \$ | 1,010.00 | N |







System 4 Burner

| Standard Sy | stem 4 Burner Kits | | | | |
|--------------------------|-----------------------------------|-------------|----|-------------|---------|
| | Specialized for LP | gas | | | |
| | | | | | |
| Item Code | Item Name | Ship Weight | R | etail Price | Stocked |
| Factory Installed | Safety Pilot | | | | |
| HG18CPSF1B5CMT | 18" - 21" System 4 Burner Kit, LP | 29 lbs. | \$ | 797.00 | Υ |
| HG24CPSF1B5CMT | 24" System 4 Burner Kit, LP | 32 lbs. | \$ | 834.00 | Υ |
| HG30CPSF1B5CMT | 28" - 30" System 4 Burner Kit, LP | 36 lbs. | \$ | 871.00 | Υ |
| Factory Installed | Pilot w/Variable Remote | | | | |
| HG30CPSF1F5CMT | 30" LP Cool Mount Accessory Kit | 36 lbs. | \$ | 1,363.00 | Υ |
| Factory Installed | Latchtap w/On/Off Remote | | | | |
| HG18CPSF1H5CMT | 18" - 21" System 4 Burner Kit, LP | 29 lbs. | \$ | 1,191.00 | Υ |
| HG24CPSF1H5CMT | 24" System 4 Burner Kit, LP | 32 lbs. | \$ | 1,228.00 | Υ |
| HG30CPSF1H5CMT | 28-30" System 4 Burner Kit. LP | 36 lbs. | Ś | 1.265.00 | Υ |

Hargrove Gas Logs (Vented)

Single Sided and Large Burner Kits, Large Log Sets



900

| Single Side \ | /ented Burner - Hidden Control Kits | | | | | | | | | | |
|-------------------|---|-------------|--------------|---------|--|--|--|--|--|--|--|
| | Includes HC burner, grate, sand or vermiculite, embers, volcanic cinder, fittings, black flex connector | | | | | | | | | | |
| | | | | | | | | | | | |
| Item Code | Item Name | Ship Weight | Retail Price | Stocked | | | | | | | |
| Factory Installed | Safety Pilot | | | | | | | | | | |
| HG18CNHC1T5 | 18-21" Single Side Vented Burner, NG | 29 lbs. | \$ 738.00 | N | | | | | | | |
| HG24CNHC1T5 | 24" Single Side Vented Burner, NG | 32 lbs. | \$ 770.00 | N | | | | | | | |
| HG30CNHC1T5 | 28-30" Single Side Vented Burner, NG | 39 lbs. | \$ 821.00 | N | | | | | | | |
| HG36CNHC1T5 | 36" Single Side Vented Burner, NG | 53 lbs. | \$ 942.00 | N | | | | | | | |

| Single Side | Large Burner Kits | | | |
|-----------------------|--|-------------|--------------|---------|
| | Burner pan, custom grate, sand, embers, volcanic cinder, fittings, flex connector, N | G only | | |
| Item Code | Item Name | Ship Weight | Retail Price | Stocked |
| Mountain Timbe | er - No Safety Pilot - Match Light | | | |
| HG36SNES0A3 | 36" NG Mountain Timber Large Burner Kit | 79 lbs. | \$ 1,168.00 | Y |
| Summit Oak - No | o Safety Pilot - Match Light | | | |
| HG42SNBB0A3 | 42" NG Summit Oak Large Burner Kit | 75 lbs. | \$ 1,112.00 | Y |
| Summit Oak - Fa | ctory Installed Hi-Capacity Millivolt w/Wall Switch | | | |
| HG42SPBB2B3 | 42" LP Summit Oak Large Burner Accessory Kit | 78 lbs. | \$ 1,994.00 | N |

| Single Side L | arge Vented Log Sets - Mountain Timber | | | |
|--------------------|--|-------------|--------------|---------|
| | When ordering a full set, choose a log kit and match it w/large burner kit | | | |
| | | | | |
| Item Code | Item Name | Ship Weight | Retail Price | Stocked |
| Large Log Sets - N | ountain Timber | | | |
| HGMTS3608AA | Mountain Timber Large Log Set, 36" | 124 lbs. | \$ 1,510.00 | N |



Mountain Timber



Kodiak Char (Double Stack)



Double Stack Burner

| Kodiak Dou | ble Stack Logs | | | |
|-------------------------|---|-------------|--------------|---------|
| | Choose a double stack logset and match w/double stack accessory kit | | | |
| | | | | |
| Item Code | Item Name | Ship Weight | Retail Price | Stocked |
| Kodiak Char Log | s - Double Stack | | | |
| HGKCS2409DS | Kodiak Char Double Stack Loose Log Set, 24" | 92 lbs. | \$ 825.00 | Υ |
| HGKCS3611DS | Kodiak Char Double Stack 11 Piece Loose Log Set, 36" | 162 lbs. | \$ 1,374.00 | Υ |
| Double Stack Kit | No Safety Pilot - Match Light | | | |
| HG36SNDS0A8 | 36" NG Double Stack Burner Accessory Kit | 67 lbs. | \$ 903.00 | Υ |

400

Gas Logs

Hargrove Gas Logs (Vented)

See Thru Log Sets and Burner Kits

100



| See Thru Vented Log Sets | | | | | |
|--------------------------|--|-----------------|-------|-------------|---------|
| Field conv | ertible to LP requires 2 pilot controls and 2 CPE-PCK or RS-PCK (one for each burner pan), sets need | 22" depth, mato | ch w/ | accessory k | it |
| | | | | | |
| Item Code | Item Name | Ship Weight | Re | etail Price | Stocked |
| Classic Oak | | | | | |
| HGCLS2106ST | Classic Oak See Thru 6 Piece Log Set, 21" | 58 lbs. | \$ | 338.00 | N |
| Cross Timbers | | | | | |
| HGCTS2416ST | Cross Timbers See Thru Log Set, 24" | 24 lbs. | \$ | 1,141.00 | N |
| Rustic Timbers | | | | | |
| HGRTS2418ST | Rustic Timbers See Thru Log Set, 24" | 20 lbs. | \$ | 1,118.00 | N |
| Woodland Timb | ers | | | | |
| HGWTS3029ST | Woodland Timbers See Thru Log Set, 30" | 23 lbs. | \$ | 1,327.00 | N |

| See Thru Vented Burner Kits | | | | | |
|--|------------------------------------|-------------|--------------|---------|--|
| Includes burner, grate, sand or vermiculite, embers, volcanic cinder, fittings and connector | | | | | |
| | | | | | |
| Item Code | Item Name | Ship Weight | Retail Price | Stocked | |
| No Safety Pilot - | Match Light | | | | |
| HG24RNST0A5 | 24" See Thru Vented Burner Kit, NG | 54 lbs. | \$ 540.00 | Υ | |

| See Thru Vented Logs - Shallow | | | | | | |
|---|---|--|-------------|----|------------|---------|
| Field convertible to LP requires 2 pilot controls and 2 CPE-PCK or RS-PCK (one for each burner pan), sets need 22" depth, match w/accessory kit | | | | | | |
| | | | | | | |
| Item Code | Item Name | | Ship Weight | Re | tail Price | Stocked |
| Classic Oak | | | | | | |
| HGCLS2406SS | Classic Oak See Thru Shallow 6 Piece Log Set, 24" | | 56 lbs. | \$ | 314.00 | Y |
| Grand Oak | | | | | | |
| HGGOS2105SS | Grand Oak See Thru Shallow Log Set, 21" | | 54 lbs. | \$ | 404.00 | N |
| Inferno Series | | | | | | |
| HGISS2109SS | Inferno Series See Thru Shallow 9 Piece Log Set, 21" | | 39 lbs. | \$ | 520.00 | Υ |
| HGISS2409SS | Inferno Series See Thru Shallow 9 Piecee Log Set, 24" | | 53 lbs. | \$ | 728.00 | Υ |
| Woodland Timb | pers Series | | | | | |
| HGWTS2118SS | Woodland Timbers See Thru Shallow Log Set, 21" | | 11 lbs. | \$ | 831.00 | N |

| See Thru \ | ented Burner Kits - Shallow | | | |
|--|--|---------------|---------------|---------|
| | Includes stainless steel burner, grate, sand or vermiculite, embers, volcanic cinder, fittings a | ind connector | | |
| | | | | |
| Item Code | Item Name | Ship Weight | Retail Price | Stocked |
| iteiii eoae | item value | Silip Weight | itetali Frice | Stocked |
| The state of the s | ed Latchtap w/On/Off Remote | Ship Weight | Retail Frice | Stocked |

| See Thru Vented Burner Kits - System 4 - Shallow | | | | | |
|--|--|-------------|--------------|---------|--|
| Includes stainless steel burner, grate, sand or vermiculite, embers, volcanic cinder, fittings and connector | | | | | |
| | | | | | |
| Item Code | Item Name | Ship Weight | Retail Price | Stocked | |
| No Safety Pilot - N | Natch Light | | | | |
| HG18SNSS0A1 | 18" System 4 See Thru Shallow Accessory Kit, NG | 43 lbs. | \$ 428.34 | Υ | |
| Factory Installed S | Safety Pilot | | | | |
| HG18SPSS1B1SFCM | (HG18SPSS1B1SFCMT) 18" System 4 See Thru Shallow Accessory Kit, LP | 40 lbs. | \$ 1,165.00 | N | |
| HG30SPSS1B1SFCM | (HG30SPSS1B1SFCMT) 30" System 4 See Thru Shallow Accessory Kit, LP | 50 lbs. | \$ 1,276.00 | Υ | |

Hargrove Gas Logs (Vented) Full Pan Burner Kits, Specialty Shapes and Media Options



900

| Full Pan Ven | ted Burner Kits | | | |
|---------------------|--|-------------|--------------|---------|
| Item Code | Item Name | Ship Weight | Retail Price | Stocked |
| No Safety Pilot Lig | | Sinp Weight | Netuii 1 Hee | 0.00.00 |
| HG18SNFP0A0 | 18" - 21" Full Pan Vented Burner Kit, NG | 35 lbs. | \$ 298.00 | N |
| HG30SNFP0A0 | 28" - 30" Full Pan Vented Burner Kit, NG | 52 lbs. | \$ 380.00 | N |
| Factory Installed \ | /ariable Flame w/Remote Control | | | |
| HG24SNFP1F0 | Full Pan Vented Burner Kit, NG | 45 lbs. | \$ 1,082.00 | N |



Full Pan Burner



Specialty Shapes (Balls)

| Full Pan Spe | cialty Shapes | | | |
|--------------------------|---|-------------|--------------|---------|
| | For use in standard, see thru, three sided or corner fireplaces | | | |
| | | | | |
| Item Code | Item Name | Ship Weight | Retail Price | Stocked |
| Colonial Cannon E | Balls - Sets | | | |
| HGFCBS2432FPBG | 4" Diameter Ball Set - Beige | 18 lbs. | \$ 460.00 | N |
| HGFCBS3038FPBL | 4" Diameter Ball Set - Black | 20 lbs. | \$ 550.00 | N |
| Colonial Cannon E | Balls - Individual Shapes | | | |
| HG7004BG | 4" Diameter Ball - Beige | 2 lbs. | \$ 21.00 | N |
| HG7004BL | 4" Diameter Ball - Black | 2 lbs. | \$ 19.00 | Y |
| HG7004BR | 4" Diameter Ball - Brown | 2 lbs. | \$ 21.00 | N |

| Burner Media Options | | | | | | |
|-------------------------|--|-------------|--------------|---------|--|--|
| | | | | | | |
| Item Code | Item Name | Ship Weight | Retail Price | Stocked | | |
| Fireglass | | | | | | |
| HGBKN10FG | (HGQMBR1010) Non-Reflective Midnight Black 1/4" Fireglass (10 lb. bag) | 10 lbs. | \$ 88.50 | N | | |
| HGBLN10FG | (HGQPR10) Non-Reflective Blue Lagoon 1/4" Fireglass (10 lb. bag) | 10 lbs. | \$ 88.50 | N | | |
| Volcanic Firepit | Cinder | | | | | |
| HGVCFPL | 1" to 3" Volcanic Cinder - 5 Gal. Bucket - 1 Cubic Ft. | 30 lbs. | \$ 92.00 | Υ | | |
| Glass "H" Tube | Burners | | | | | |
| HG18SNHT0A0 | 18" H-Tube Accessory kit - Matchlight | 22 lbs. | \$ 292.00 | Υ | | |
| "H" tube burners in | clude sand, cinder, black non-whistling flex connectors and fittings, NG only. | | | | | |

Hargrove Gas Logs (Vented/Vent-Free)

Outdoor Burners and Logs

01/25



| Outdoor Log | g Burner Kit | | | |
|---------------------|--|-------------|--------------|---------|
| | Includes burner, pan, grate, large and small cinder, fittings and flex connector | | | |
| | | | | |
| Item Code | Item Name | Ship Weight | Retail Price | Stocked |
| Stainless Steel - N | Matchlight - NG | | | |
| HG30SNSK0A5 | 30" Outdoor Log Burner Kit, NG | 60 lbs. | \$ 1,039.00 | N |



Wilderness Split Outdoor



Stainless Outdoor Log Burner Kit

| Outdoor Fir | epit Logs | | | |
|------------------|--|-------------|--------------|---------|
| Item Code | Item Name | Ship Weight | Retail Price | Stocked |
| Wilderness Split | Log Sets | | | |
| HGWSS2004FL | Wilderness Split 4 Piece Firepit Log Set, 20" | 30 lbs. | \$ 370.00 | Υ |
| HGWSS3007FL | Wilderness Split 7 Piece Firepit Log Set, 30" | 84 lbs. | \$ 955.00 | Y |
| Wilderness Char | Log Sets | | | |
| HGWCS3010FL | Wilderness Split 10 Piece Firepit Log Set, 30" | 67 lbs. | \$ 870.00 | Υ |
| HGWCS5019FL | Wilderness Split 15 Piece Firepit Log Set, 50" | 140 lbs. | \$ 1,678.00 | N |

Hargrove Gas Logs (Vented)
Olde World Basket, Pinnacle Logs (Rumford) and Burner Kits



| Olde World Basket | | | | | | | | |
|-------------------|--|--------------------|------|------------|---------|--|--|--|
| May be o | ordered w/refractory logs or ceramic fiber coals, min 10" depth. Includes volcanic cinder, vermiculite | e, fittings, black | flex | connector | | | | |
| Item Code | Item Name | Ship Weight | Re | tail Price | Stocked | | | |
| HGOBLO19N1T | Olde World Basket - Full Set w/Logs - NG | 64 lbs. | \$ | 1,150.00 | N | | | |
| HGOBCO19N1T | Olde World Basket - Full Set w/Coals - NG | 54 lbs. | \$ | 1,150.00 | N | | | |
| HGOBLO19P1T | Olde World Basket - Full Set w/Logs - LP | 64 lbs. | \$ | 1,150.00 | N | | | |
| Safety Pilot Remo | Safety Pilot Remote Kits | | | | | | | |
| HGAFSCK | Variable Flame Height w/RC-S6V-ST Remote Control Included | 1 lbs. | \$ | 372.00 | Υ | | | |
| Kiva Gas Log Set | | | | | | | | |
| HGKIS1005AA | Kiva Logs Only | 17 lbs. | \$ | 227.00 | Υ | | | |



Olde World Basket



Pinnacle Short Stack (Seirra)



Pinnacle Mid Stack (Everest)

| Pinnacle Lo | ogs | | | |
|-------------------|--------------------------------|-------------|--------------|---------|
| Item Code | Item Name | Ship Weight | Retail Price | Stocked |
| Pinacle Logs - Sh | nort Stack | | | |
| HGSRS1204PL | 12" Pinnacle Logs, Short Stack | 6 lbs. | \$ 239.00 | N |
| Pinacle Logs - M | lid Stack | | | |
| HGEVS3008PL | 30" Pinnacle Logs, Mid Stack | 10 lbs. | \$ 565.00 | N |

| Pinnacle Bu | rner Kits | | | |
|--------------------------|--------------------------|-------------|--------------|---------|
| | | | | |
| Item Code | Item Name | Ship Weight | Retail Price | Stocked |
| Factory Installed | Safety Pilot | | | |
| HG12CNRM1T5 | 12" Pinnacle Burner Kits | 20 lbs. | \$ 678.00 | N |
| Electronic Ignition | n , | | | |
| HG30CNRM3F5 | 30" Pinnacle Burner Kits | 35 lbs. | \$ 1,542.00 | N |

Hargrove Gas Logs (Vented)

100

Pilot Controls, Kits and Parts



| Standard S | afety Pilot Controls | | | |
|------------------|---|-------------|--------------|---------|
| | | | | |
| Item Code | Item Name | Ship Weight | Retail Price | Stocked |
| Valve Heat Shie | elds | | | |
| HGHSCPCCL | Concrete, Universal Heat Shield for Standard, Latchtap, and Variable Flame Valves | 1 lbs. | \$ 29.0 |) Y |
| HGHSSWU445 | Metal, Universal Heat Shield for Standard, Latchtap and Variable Flame Valve | 1 lbs. | \$ 29.0 |) Y |
| Valve Heat Shie | elds | | | |
| HGCPEPO | Manual Safety Pilot Control - Parts Only | 4 lbs. | \$ 214.0 |) Y |
| Latchtap Kits | | | | |
| HGLCKRC | Latchtap Block Kit (ON/OFF) for CPE-PO w/RC-S6V-LT Remote Control Included | 1 lbs. | \$ 397.0 |) Y |
| HGLCKBC | Latch-Tap Block Kit (ON/OFF) for CPE-PO with BPBCS Bark Chip Switch Included | 1 lbs. | \$ 421.0 |) N |
| HGLCKWS | Latchtap Block Kit (ON/OFF) for CPE-PO w/WGWS Wall Switch Included | 1 lbs. | \$ 356.0 |) N |
| HGLCKWWS | Latch-Tap Block Kit (ON/OFF) for CPE-PO with WS-S6V-LT Wall Switch Included | 1 lbs. | \$ 439.0 |) N |
| Safety Pilot Kit | Parts | | | |
| HGCPCC | Manual Safety Pilot Control - Valve only | 1 lbs. | \$ 122.0 |) Y |
| HGSPCEH | Safety Pilot Control - Extension Handle | 1 lbs. | \$ 14.0 |) Y |
| HGSPCK | Safety Pilot Control - Knob Only | 1 lbs. | \$ 11.0 |) N |
| HGCLCBLOCK | Latchtap Block | 1 lbs. | \$ 219.0 |) Y |
| Variable Flame | Safety Pilot Kits | | | |
| HGMHEPORC | Variable Flame Height Valve Kit, includes RC-S6V-MX remote, valve and pilot | 5 lbs | \$ 706.0 |) Y |
| HGMHEPOBC | Variable Flame Height Valve Kit, includes BPBCS Bark Chip Switch, valve and pilot | 5 lbs | \$ 667.0 |) N |
| HGMHEPOWS | Variable Flame Height Valve Kit, includes WS-S6V-WIRED Wall Switch, valve and pilot | 5 lbs | \$ 599.0 |) N |
| HGMHCC | Variable Safety Pilot Control - Valve only | 1 lbs. | \$ 448.0 |) N |
| HGSVO | Gearbox/Motor Remote | 1 lbs. | \$ 135.0 |) N |

| Standard Co | ol Mount Safety Pilot Kits | | | | |
|-------------------|---|-------------|------|----------|---------|
| Item Code | Item Name | Ship Weight | Reta | il Price | Stocked |
| Cool Mount Safety | / Pilot Kits | | | | |
| HGCPCMTPO | Cool Mount Safety Pilot Control | 5 lbs. | \$ | 214.00 | N |
| HGLTCMTPORC | Cool Mount Safety Pilot with Latchtap (on/off) and Remote Control | 6 lbs. | \$ | 608.00 | Υ |
| HGMHCMTPORC | Cool Mount Safety Pilot with Variable Flame Height and Skytech Remote Control | 6 lbs. | \$ | 706.00 | Υ |
| HGMHCMTPORCA | Cool Mount Safety Pilot with Variable Flame Height and Acumen Remote Control | 6 lbs. | \$ | 706.00 | N |
| HGRMCMTPO18 | Cool Mount Safety Pilot w/ Millivolt Valve and Wall Switch | 6 lbs. | \$ | 577.00 | N |
| HGRMBCMTPO18 | High Capacity Cool Mount Safety Pilot w/ Millivolt Valve and Wall Switch | 7 lbs. | \$ | 816.00 | N |

| Pilots Assembly Parts | | | | | | | |
|-----------------------|--|-------------|--------------|---------|--|--|--|
| Item Code | Item Name | Ship Weight | Retail Price | Stocked | | | |
| HGRST18 | 18" Thermocouple - Use w/CPE or SKS | 1 lbs. | \$ 21.00 | Υ | | | |
| HGRSTPB18 | 18" Thermocouple & Pilot Burner Assembly - Use w/CPE or SKS (SPECIFY NG OR LP) | 1 lbs. | \$ 34.00 | Υ | | | |
| HGRSTPB36 | 36" Thermocouple & Pilot Burner Assembly - Use w/CPE or SKS (SPECIFY NG OR LP) | 1 lbs. | \$ 46.00 | Υ | | | |

Gas Logs





| 750 Millivolt Combination Gas Valves | | | | | | |
|--------------------------------------|--|-------------|--------|--------|---------|--|
| | | | | | | |
| Item Code | Item Name | Ship Weight | Retail | Price | Stocked | |
| Millivolt Safety | Pilot Control | | | | | |
| HGRMEPO | Millivolt Safety Pilot Control - Parts Only (w/48" pilot leads) | 5 lbs. | \$ | 577.00 | Υ | |
| High Capacity N | Aillivolt Safety Pilot Kit | | | | | |
| HGRMBEPO | High Capacity (150,000 BTU) Millivolt Pilot Control - Parts Only (w/48" pilot leads) | 5 lbs. | \$ | 816.00 | Υ | |
| Millivolt Valves | and Pilot Assembly Parts | | | | | |
| HGRSMVNGC | Millivolt Safety Pilot Control - Valve Only | 2 lbs. | \$ | 409.00 | N | |
| HGRSBMVC | High Capacity (150,000 BTU) Millivolt Pilot Control - Valve Only | 2 lbs. | \$ | 648.00 | Υ | |
| HGRSTP48 | 48" Thermopile for MV System | 1 lbs. | \$ | 81.00 | Υ | |
| HGRSTPGNG18 | 18" Thermopile & Pilot Burner for MV System NG | 1 lbs. | \$ | 128.00 | Υ | |
| HGRSTPGLP18 | 18" Thermopile & Pilot Burner for MV System LP | 1 lbs. | \$ | 128.00 | Υ | |
| HGRSTPGNG48 | 48" Thermopile & Pilot Burner for MV System NG | 1 lbs. | \$ | 139.00 | Υ | |
| HGRSTPGLP48 | 48" Thermopile & Pilot Burner for MV System LP | 1 lbs. | \$ | 139.00 | N | |

| Remote Controls and Switching Accessories | | | | | | | | |
|---|--|-------------|--------------|---------|--|--|--|--|
| Item Code | Item Name | Ship Weight | Retail Price | Stocked | | | | |
| Remote Control R | eceiver Heat Shield | | | | | | | |
| HGFRCHSCL | Remote Control Receiver Heat Shield - Fiber Cover and Base | 1 lbs. | \$ 57.00 | Y | | | | |

| Electronic Ignition (On/Off) Systems (Vented Sets) | | | | | | | |
|--|---|-------------|--------------|---------|--|--|--|
| Item Code | Item Name | Ship Weight | Retail Price | Stocked | | | |
| Electronic Ignition | Pilot Kit | | | | | | |
| HGDEIPO | Electronic Ignition Safety Pilot Control - Parts Only | 6 lbs. | \$ 626.00 | Υ | | | |

| LP Conversio | n Kits for DEI-PO Electronic Ignition Pilot Controls | | | | | | | |
|------------------------|--|-------------|--------------|---------|--|--|--|--|
| Item Code | Item Name | Ship Weight | Retail Price | Stocked | | | | |
| vermiculite, air mixer | vermiculite, air mixer and pilot orifice included. | | | | | | | |
| HGDXPCK30 | For 30"to 36" Sets (#42 orifice on Air Mixer) | 4 lbs. | \$ 106.00 | Υ | | | | |

| Electronic Ignition (Variable Flame Systems (Vented Sets) | | | | | | |
|---|---------------------|-------------|--------------|---------|--|--|
| Item Code | Item Name | Ship Weight | Retail Price | Stocked | | |
| Parts | | | | | | |
| HGAFPM | Hi/Low Power Module | 1 lbs. | \$ 76.00 | N | | |

Hargrove Gas Logs (Vented)

100

Control System Concealer (CSC)



| Control Svs | stem Concealer (CSC) | | | |
|--------------------|--|------------------------|------------------|---------|
| | Electronic Ignition with Remote Control ~ The Control System Concealer (CSC) is a false floor tha | t hides a variable fla | ıme electronic i | gnition |
| system underne | eath $^{\sim}$ It stands 2.5" tall and can be ordered as a parts-only kit and paired with a match light (see | "Pilot Kits with Floo | r") set or order | ed as a |
| | complete kit (see "Full Burner Kits") in NG or LP | | | |
| | | | | |
| Item Code | Item Name | Ship Weight | Retail Price | Stocked |
| Pilot Kits with F | loor (Variable Flame Remote, NG) | | | |
| HG18NMXRC | 30"(Front) x 17" (Back) x 12.5" (Depth) - MUST ADD MATCH LIGHT ACCESSORY KIT - NG | - | \$ 1,105.00 | N |
| HG24NMXRC | 36"(Front) x 23" (Back) x 12.5" (Depth) - MUST ADD MATCH LIGHT ACCESSORY KIT - NG | - | \$ 1,133.00 | Υ |
| HG30NMXRC | 42"(Front) x 29" (Back) x 12.5" (Depth) - MUST ADD MATCH LIGHT ACCESSORY KIT - NG | - | \$ 1,161.00 | N |
| HG36NMXRC | 48"(Front) x 35" (Back) x 12.5" (Depth) - MUST ADD MATCH LIGHT ACCESSORY KIT - NG | - | \$ 1,191.00 | N |
| with Bluetooth Smo | art Receiver - Add "BT" to end of SKU and \$260 Up Charge | | | |
| | with Floor - "Ember Burner" (Variable Flame Remote, NG) | | | |
| HG18CNEB3X5 | Ember Burner - 30"(Front) x 17" (Back) x 12.5" (Depth) - NG | - | \$ 1,424.00 | Υ |
| HG24CNEB3X5 | Ember Burner - 36"(Front) x 23" (Back) x 12.5" (Depth) - NG | - | \$ 1.484.00 | N |
| HG30CNEB3X5 | Ember Burner - 42"(Front) x 29" (Back) x 12.5" (Depth) - NG | - | \$ 1,562.00 | N |
| HG36CNEB3X5 | Ember Burner - 48"(Front) x 35" (Back) x 12.5" (Depth) - NG | - | \$ 1,700.00 | Υ |
| with Bluetooth Smo | art Receiver - Add "BT" to end of SKU and \$260 Up Charge | | | - |
| | with Floor - "Ember Burner" (Variable Flame Remote, LP) | | | |
| HG18CPEB3X5 | Ember Burner - 30"(Front) x 17" (Back) x 12.5" (Depth) - LP | _ | \$ 1,457.00 | N |
| HG24CPEB3X5 | Ember Burner - 36"(Front) x 23" (Back) x 12.5" (Depth) - LP | - | \$ 1,517.00 | Y |
| HG30CPEB3X5 | Ember Burner - 42"(Front) x 29" (Back) x 12.5" (Depth) - LP | - | \$ 1,595.00 | Y |
| HG36CPEB3X5 | Ember Burner - 48"(Front) x 35" (Back) x 12.5" (Depth) - LP | - | \$ 1,733.00 | Υ |
| with Bluetooth Smi | art Receiver - Add "BT" to end of SKU and \$260 Up Charge | | | |
| | with Floor - "H Burner" (Variable Flame Remote, NG) | | | |
| HG18CNHB3X5 | H Burner - 30"(Front) x 17" (Back) x 12.5" (Depth) - NG | _ | \$ 1,489.00 | N |
| HG24CNHB3X5 | H Burner - 36"(Front) x 23" (Back) x 12.5" (Depth) - NG | - | \$ 1,547.00 | Υ |
| HG30CNHB3X5 | H Burner - 42"(Front) x 29" (Back) x 12.5" (Depth) - NG | - | \$ 1,626.00 | Y |
| HG36CNHB3X5 | H Burner - 48"(Front) x 35" (Back) x 12.5" (Depth) - NG | - | \$ 1,766.00 | N |
| with Bluetooth Sm | art Receiver - Add "BT" to end of SKU and \$260 Up Charge | | | |
| | with Floor - "H Burner" (Variable Flame Remote, LP) | | | |
| HG18CPHB3X5 | H Burner - 30"(Front) x 17" (Back) x 12.5" (Depth) - LP | - | \$ 1,503.00 | N |
| HG24CPHB3X5 | H Burner - 36"(Front) x 23" (Back) x 12.5" (Depth) - LP | - | \$ 1,561.00 | N |
| HG30CPHB3X5 | H Burner - 42"(Front) x 29" (Back) x 12.5" (Depth) - LP | - | \$ 1,640.00 | N |
| HG36CPHB3X5 | H Burner - 48"(Front) x 35" (Back) x 12.5" (Depth) - LP | | \$ 1,780.00 | N |
| | art Receiver - Add "BT" to end of SKU and \$260 Up Charge | | 7 1,700.00 | 14 |
| | with Floor - "4 Floor" (Variable Flame Remote, LP) | | | |
| HG18CPSF3X5 | 4 Floor - 30"(Front) x 17" (Back) x 12.5" (Depth) - LP | - | \$ 1,688.00 | N |
| HG24CPSF3X5 | 4 Floor - 36"(Front) x 23" (Back) x 12.5" (Depth) - LP | | \$ 1,753.00 | Y |
| HG30CPSF3X5 | 4 Floor - 42"(Front) x 29" (Back) x 12.5" (Depth) - LP | - | \$ 1,733.00 | N |
| HG36CPSF3X5 | 4 Floor - 48"(Front) x 35" (Back) x 12.5" (Depth) - LP | | \$ 2,354.00 | N |
| | art Receiver - Add "BT" to end of SKU and \$260 Up Charge | | - 2,334.00 | 14 |
| | its (for use with "Ember Burner" Control System Concealer) | | | |
| | ed Ember Burner from NG to LP Operation - Includes Vermiculite, Air Mixer and Pilot Orifice | | | |
| HGMEIPCK18 | for 15" - 27" Sets (#48 Orifice on Air Mixer) | - | \$ 94.00 | N |
| HGMEIPCK30 | for 30" - 36" Sets (#38 Orifice on Air Mixer) | - | \$ 94.00 | N |
| | , , , | | | |



Control System Concealer (Logs Not Included)

Hargrove Gas Logs (Vented) Replacement (Refractory, Individual Logs and Parts)



| Replacement Refractory Panels | | | | | | | |
|-------------------------------|--|-------------|--------------|---------|--|--|--|
| | | | | | | | |
| Item Code | Item Name | Ship Weight | Retail Price | Stocked | | | |
| HGU2428 | Universal Refractory Panel 24" x 28" - 1" Thick - In Qty's of 1-29 | 35 lbs. | \$ 206.13 | Υ | | | |
| HGU2440 | Universal Refractory Panel 24" x 40" - 1" Thick - In Qty's of 1-29 | 55 lbs. | \$ 230.04 | Υ | | | |

| Individual I | Logs | | | | |
|------------------|-----------|-------------|-----------|------|---------|
| | | | | | |
| Item Code | Item Name | Ship Weight | Retail Pr | ice | Stocked |
| Cross Timbers | | | | | |
| HGF2522GO | 21" | 3 lbs. | \$ 14 | 1.00 | Υ |
| Blazing Pecan | | | | | |
| HG2511GO | 14" | 5 lbs. | \$ 7 | 5.00 | N |
| Grand Oak | | | | | |
| HG0118GO | 18" | 12 lbs. | \$ 10 | 3.00 | Υ |
| HG0119GO | 18" | 15 lbs. | \$ 10 | 7.00 | Υ |
| HG0124GO | 24" | 25 lbs. | \$ 20 | 0.00 | Υ |
| HG0128GO | 28" | 22 lbs. | \$ 18 | 0.00 | Υ |
| Western Pine | | | | | |
| HG1524GO | 24" | 20 lbs. | \$ 21 | 4.00 | N |

| Parts | | | | | |
|------------------------|---|-------------|------|----------|---------|
| | | | | | |
| Item Code | Item Name | Ship Weight | Reta | il Price | Stocked |
| Ember Enhancing | System | | | | |
| HGEM | Ember Wool - Vermiculite and Rock Wool, EM | 1 lbs. | \$ | 25.84 | Υ |
| Pedestal Grate Fa | cing | | | | |
| HGPGF18 | Cast iron facing for 18"-21" vented sets - 18"-21" vent free sets | 5 lbs. | \$ | 62.00 | Y |
| Bark, Chip, Twig a | nd Pine Kits | | | | |
| HGCK6 | 4 - Bark Chips, 1 = Pine Cone #1203, 1 = Twig #0605GO | 9 lbs. | \$ | 84.00 | Υ |
| HGCCKGO | 4 - Decorative Charred Chips for Ember Bed | 2 lbs. | \$ | 64.00 | Υ |
| HGDPCK2 | 2 - Decorative Pine Cones - #1201, #1203 | 3 lbs. | \$ | 41.00 | Υ |
| Pine Cones and Ad | corns | | | | |
| HG1201BX | Small | 1 lbs. | \$ | 25.00 | Y |
| HG1202BX | Small | 1 lbs. | \$ | 25.00 | Υ |
| HG1203BX | Small | 1 lbs. | \$ | 25.00 | Υ |
| HG1204BX | Small | 1 lbs. | \$ | 25.00 | Υ |
| HG1205BX | Medium | 2 lbs. | \$ | 28.00 | Υ |
| HGAR3CL | Cluster of 3 Acorns | 1 lbs. | \$ | 12.00 | Υ |
| Burner Pan Med | dia | | | | |
| HGRW | Glowing Embers | 1 lbs. | \$ | 35.00 | Υ |
| HGPB5 | Platinum Bright Embers - 5 Gram Bag | 1 lbs. | \$ | 68.00 | Υ |
| HGVM | Vermiculite - 1 lb. Bag | 1 lbs. | \$ | 33.00 | Y |
| Manual Valves | | | | | |
| HGJCAPO | Gas Valve w/Knob - Rated 300 F | 2 lbs. | \$ | 76.00 | Υ |
| Misc. Parts | | | | | |
| HGLOGBURNDISPLA | (HGBURNINGDISPLAY) BURNING DISPLAY, LOG BURN DISPLAY | 100 lbs. | \$ | 365.56 | Y |
| HGDS | Damper Stop | 1 lbs. | \$ | 5.00 | Y |
| HGFCNW18 | Stainless Non-Harmonic Flex Conn 3/8" OD X 18", Vented Sets | 1 lbs. | \$ | 28.00 | Υ |

Hargrove Gas Logs (Vent-Free)

Cimarron Timbers Logs and Switching Accessories



| Cimarron T | imbers Vent-Free | | | |
|-------------------|---|-------------|--------------|---------|
| | | | | |
| Item Code | Item Name | Ship Weight | Retail Price | Stocked |
| Millivolt Valve - | NG | | | |
| HGRGCI24N2C | 24" Cimarron Timbers with Millivolt Valve; Remote Ready, NG NEW | 62 lbs. | \$ 1,583.00 | TBD |
| HGRGCI30N2C | 30" Cimarron Timbers with Millivolt Valve; Remote Ready, NG NEW | 75 lbs. | \$ 1,654.00 | TBD |
| Millivolt Valve - | LP | | | |
| HGRGCI24P2C | 24" Cimarron Timbers with Millivolt Valve; Remote Ready, LP NEW | 62 lbs. | \$ 1,583.00 | TBD |
| HGRGCI30P2C | 30" Cimarron Timbers with Millivolt Valve; Remote Ready, LP NEW | 75 lbs. | \$ 1,654.00 | TBD |
| Variable Flame | Valve - NG | | | |
| HGRGCI24N1E | 24" Cimarron Timbers with Variable Flame Valve; Remote Ready, NG NEW | 62 lbs. | \$ 1,666.00 | TBD |
| HGRGCI30N1E | 30" Cimarron Timbers with Variable Flame Valve; Remote Ready, NG NEW | 75 lbs. | \$ 1,737.00 | TBD |
| Variable Flame | Valve - LP | | | |
| HGRGCI24P1E | 24" Cimarron Timbers with Variable Flame Valve; Remote Ready, LP NEW | 62 lbs. | \$ 1,666.00 | TBD |
| HGRGCI30P1E | 30" Cimarron Timbers with Variable Flame Valve; Remote Ready, LP NEW | 75 lbs. | \$ 1,737.00 | TBD |
| Electronic Igniti | on Valve - NG | | | |
| HGRGCI24N3E | 24" Cimarron Timbers with Electronic Ignition Valve; Includes Variable Remote, NG NEW | 62 lbs. | \$ 2,142.00 | TBD |
| HGRGCI30N3E | 30" Cimarron Timbers with Electronic Ignition Valve; Includes Variable Remote, NG NEW | 75 lbs. | \$ 2,213.00 | TBD |
| Electronic Igniti | on Valve - LP | | | |
| HGRGCI24P3E | 24" Cimarron Timbers with Electronic Ignition Valve; Includes Variable Remote, LP NEW | 62 lbs. | \$ 2,142.00 | TBD |
| HGRGCI30P3E | 30" Cimarron Timbers with Electronic Ignition Valve; Includes Variable Remote, LP NEW | 75 lbs. | \$ 2,213.00 | TBD |



Cimarron TImbers

| tem Code | Item Name | Ship Weight | Reta | ail Price | Stocked |
|-------------------|---|-------------|------|-----------|---------|
| Millivolt (Vent-F | ree) Remote Control & Switching Accessories | | | | |
| HGRCS12VMV | Kit Includes 12 VDC Remote/Receiver - Remote Features: On/Off Function | 1 lbs. | \$ | 124.00 | Υ |
| HGRCI12VBT | Kit Includes 12VDC Remote/Receiver & Bluetooth Smart Phone Capability NEW | 1 lbs. | \$ | 270.00 | TBD |
| HGBTIBUG | Includes Bluetooth Module Control for Smart Phone Capability NEW | 1 lbs. | \$ | 190.00 | TBD |
| HGRCS12VMVT | Thermostatic On/Off Function | 1 lbs. | \$ | 203.00 | N |
| HGRC5301P | Thermostatic, Programmable, Full LCD Touchscreen Display | 1 lbs. | \$ | 345.00 | N |
| HGRCA110VA | Requires 110 Volt A/C Electricity - Remote Features: On/Off Function, Child-Proof Switch | 1 lbs. | \$ | 211.00 | N |
| HGTST | Wall Mount Thermostat Control | 1 lbs. | Ś | 59.00 | N |
| 10131 | (not recommended for vented sets) | 1 105. | ۲ | 33.00 | IN |
| HGBCS | Bark Chip Switch, On/Off Function | 1 lbs. | \$ | 29.00 | Υ |
| HGPCS | 2 Piece Pine Cone Switch, On/Off Function | 2 lbs. | \$ | 35.00 | N |
| HGWS | Wall Switch, On/Off Function | 1 lbs. | \$ | 29.00 | N |
| Variable Flame | Vent-Free) Remote Control & Switching Accessories | | | | |
| HGRCS6VMX | DC Powered Remote/Receiver for Variable Flame System Valves | 1 lbs. | \$ | 204.00 | Υ |
| LCDCCC / AVT | DC Powered Remote/Receiver for Variable Flame Valves, w/Thermostat | 4 11 | , | 274.00 | |
| HGRCS6VMXT | (Not Recommended for Vented Sets) | 1 lbs. | \$ | 271.00 | N |
| ICDCD200 | Remote/Receiver for Variable Flame Systems, Full LCD Display, Thermostatic and Child Safety | 4.11 | | 245.00 | |
| HGRCR300 | Lock | 1 lbs. | \$ | 345.00 | N |
| lectronic Igniti | on (Vent-Free) Remote Control & Switching Accessories | | | | |
| HGBTMEIIMOD | Includes Bluetooth Module Control for Smart Phone Capability NEW | 1 lbs. | Ś | 316.00 | TBD |

Hargrove Gas Logs (Vent-Free) Birch Timbers Logs and Switching Accessories



| Birch Timber | s Vent-Free | | | | |
|----------------------------|--|-------------|-----|-----------|---------|
| | | | | | |
| Item Code | Item Name | Ship Weight | Ret | ail Price | Stocked |
| Millivolt Valve - N | G | | | | |
| HGRGBI24N2C | 24" Birch Timbers with Millivolt Valve; Remote <i>Ready,</i> NG NEW | 62 lbs. | \$ | 1,653.00 | TBD |
| HGRGBI30N2C | 30" Birch Timbers with Millivolt Valve; Remote <i>Ready,</i> NG NEW | 75 lbs. | \$ | 1,735.00 | TBD |
| Millivolt Valve - LP | | | | | |
| HGRGBI24P2C | 24" Birch Timbers with Millivolt Valve; Remote <i>Ready,</i> LP NEW | 62 lbs. | \$ | 1,653.00 | TBD |
| HGRGBI30P2C | 30" Birch Timbers with Millivolt Valve; Remote <i>Ready,</i> LP NEW | 75 lbs. | \$ | 1,735.00 | TBD |
| Variable Flame Va | lve - NG | | | | |
| HGRGBI24N1E | 24" Birch Timbers with Variable Flame Valve; Remote <i>Ready,</i> NG NEW | 62 lbs. | \$ | 1,736.00 | TBD |
| HGRGBI30N1E | 30" Birch Timbers with Variable Flame Valve; Remote Ready, NG NEW | 75 lbs. | \$ | 1,818.00 | TBD |
| Variable Flame Va | lve - LP | | | | |
| HGRGBI24P1E | 24" Birch Timbers with Variable Flame Valve; Remote Ready, LP NEW | 62 lbs. | \$ | 1,736.00 | TBD |
| HGRGBI30P1E | 30" Birch Timbers with Variable Flame Valve; Remote Ready, LP NEW | 75 lbs. | \$ | 1,818.00 | TBD |
| Electronic Ignition | Valve - NG | | | | |
| HGRGBI24N3E | 24" Birch Timbers with Electronic Ignition Valve; Includes Variable Remote, NG NEW | 62 lbs. | \$ | 2,213.00 | TBD |
| HGRGBI30N3E | 30" Birch Timbers with Electronic Ignition Valve; Includes Variable Remote, NG NEW | 75 lbs. | \$ | 2,294.00 | TBD |
| Electronic Ignition | Valve - LP | | | | |
| HGRGBI24P3E | 24" Birch Timbers with Electronic Ignition Valve; Includes Variable Remote, LP NEW | 62 lbs. | \$ | 2,313.00 | TBD |
| HGRGBI30P3E | 30" Birch Timbers with Electronic Ignition Valve; Includes Variable Remote, LP NEW | 75 lbs. | \$ | 2,294.00 | TBD |



Birch TImbers

| | ers Switching Accessories | | | | |
|---------------------|---|-------------|------|-----------|---------|
| Item Code | Item Name | Ship Weight | Reta | ail Price | Stocked |
| Millivolt (Vent-F | ree) Remote Control & Switching Accessories | | | | |
| HGRCS12VMV | Kit Includes 12 VDC Remote/Receiver - Remote Features: On/Off Function | 1 lbs. | \$ | 124.00 | Y |
| HGRCI12VBT | Kit Includes 12VDC Remote/Receiver & Bluetooth Smart Phone Capability NEW | 1 lbs. | \$ | 270.00 | TBD |
| HGBTIBUG | Includes Bluetooth Module Control for Smart Phone Capability NEW | 1 lbs. | \$ | 190.00 | TBD |
| HGRCS12VMVT | Thermostatic On/Off Function | 1 lbs. | \$ | 203.00 | N |
| HGRC5301P | Thermostatic, Programmable, Full LCD Touchscreen Display | 1 lbs. | \$ | 345.00 | N |
| HGRCA110VA | Requires 110 Volt A/C Electricity - Remote Features: On/Off Function, Child-Proof Switch | 1 lbs. | \$ | 211.00 | N |
| HGTST | Wall Mount Thermostat Control | 1 lbs. | \$ | 59.00 | N |
| потот | (not recommended for vented sets) | 1 105. | ۶ | 39.00 | IN |
| HGBCS | Bark Chip Switch, On/Off Function | 1 lbs. | \$ | 29.00 | Υ |
| HGPCS | 2 Piece Pine Cone Switch, On/Off Function | 2 lbs. | \$ | 35.00 | N |
| HGWS | Wall Switch, On/Off Function | 1 lbs. | \$ | 29.00 | N |
| Variable Flame | (Vent-Free) Remote Control & Switching Accessories | | | | |
| HGRCS6VMX | DC Powered Remote/Receiver for Variable Flame System Valves | 1 lbs. | \$ | 204.00 | Υ |
| HGRCS6VMXT | DC Powered Remote/Receiver for Variable Flame Valves, w/Thermostat | 1 lbs. | ć | 271.00 | N |
| HGKCSDVIVIXI | (Not Recommended for Vented Sets) | I IDS. | \$ | 2/1.00 | IN |
| LICDCD200 | Remote/Receiver for Variable Flame Systems, Full LCD Display, Thermostatic and Child Safety | 4 11 | ċ | 245.00 | N. |
| HGRCR300 | Lock | 1 lbs. | \$ | 345.00 | N |
| Electronic Ignition | on (Vent-Free) Remote Control & Switching Accessories | | | | |
| HGBTMEIIMOD | Includes Bluetooth Module Control for Smart Phone Capability NEW | 1 lbs. | Ś | 316.00 | TBD |

Hargrove Gas Logs (Vent-Free)

Yukon Char Logs and Switching Accessories



| Yukon Char | Vent-Free | | | | |
|-------------------|---|-------------|----|-------------|---------|
| | | | | | |
| Item Code | Item Name | Ship Weight | Re | etail Price | Stocked |
| Manual Valve - N | IG | | | | |
| HGETYC18N1G | 18" Yukon Char w/Manual Valve, NG | 50 lbs. | \$ | 1,069.00 | N |
| HGETYC24N1G | 24" Yukon Char w/Manual Valve, NG | 62 lbs. | \$ | 1,099.00 | N |
| HGETYC30N1G | 30" Yukon Char w/Manual Valve, NG | 75 lbs. | \$ | 1,132.00 | N |
| Millivolt Valve - | NG | | | | |
| HGETYC18N2C | 18" Yukon Char w/Millivolt Valve, Remote Ready, NG | 50 lbs. | \$ | 1,363.00 | Υ |
| HGETYC24N2C | 24" Yukon Char w/Millivolt Valve, Remote Ready, NG | 62 lbs. | \$ | 1,395.00 | Υ |
| HGETYC30N2C | 30" Yukon Char w/Millivolt Valve, Remote Ready, NG | 75 lbs. | \$ | 1,426.00 | Υ |
| Variable Flame V | 'alve - NG | | | | |
| HGETYC18N1E | 18" Yukon Char w/Variable Flame Valve, Remote Ready, NG | 50 lbs. | \$ | 1,480.00 | N |
| HGETYC24N1E | 24" Yukon Char w/Variable Flame Valve, Remote Ready, NG | 62 lbs. | \$ | 1,509.00 | Υ |
| HGETYC30N1E | 30" Yukon Char w/Variable Flame Valve, Remote Ready, NG | 75 lbs. | \$ | 1,541.00 | N |
| Manual Valve - L | P | | | | |
| HGETYC18P1G | 18" Yukon Char w/Manual Valve, LP | 50 lbs. | \$ | 1,069.00 | N |
| HGETYC24P1G | 24" Yukon Char w/Manual Valve, LP | 62 lbs. | \$ | 1,099.00 | N |
| HGETYC30P1G | 30" Yukon Char w/Manual Valve, LP | 75 lbs. | \$ | 1,132.00 | N |
| Millivolt Valve - | LP | | | | |
| HGETYC18P2C | 18" Yukon Char w/Millivolt Valve, Remote Ready, NG | 50 lbs. | \$ | 1,363.00 | Υ |
| HGETYC24P2C | 24" Yukon Char w/Millivolt Valve, Remote Ready, NG | 62 lbs. | \$ | 1,395.00 | Υ |
| HGETYC30P2C | 30" Yukon Char w/Millivolt Valve, Remote Ready, NG | 75 lbs. | \$ | 1,426.00 | Υ |
| Variable Flame V | alve - LP | | | | |
| HGETYC18P1E | 18" Yukon Char w/Variable Flame Valve, Remote Ready, LP | 50 lbs. | \$ | 1,480.00 | N |
| HGETYC24P1E | 24" Yukon Char w/Variable Flame Valve, Remote Ready, LP | 62 lbs. | \$ | 1,509.00 | Υ |
| HGETYC30P1E | 30" Yukon Char w/Variable Flame Valve, Remote Ready, LP | 75 lbs. | \$ | 1,541.00 | N |



Yukon Char

| Yukon Chai | r Switching Accessories | | | |
|---------------------|--|-------------|--------------|---------|
| | | | | |
| Item Code | Item Name | Ship Weight | Retail Price | Stocked |
| Millivolt (Vent-F | ree) Remote Control & Switching Accessories | | | |
| HGRCS12VMV | Kit Includes 12 VDC Remote/Receiver - Remote Features: On/Off Function | 1 lbs. | \$ 124.00 | Υ |
| HGRCI12VBT | Kit Includes 12VDC Remote/Receiver & Bluetooth Smart Phone Capability NEW | 1 lbs. | \$ 270.00 | TBD |
| HGBTIBUG | Includes Bluetooth Module Control for Smart Phone Capability NEW | 1 lbs. | \$ 190.00 | TBD |
| HGRCS12VMVT | Thermostatic On/Off Function | 1 lbs. | \$ 203.00 | N |
| HGRC5301P | Thermostatic, Programmable, Full LCD Touchscreen Display | 1 lbs. | \$ 345.00 | N |
| HGRCA110VA | Requires 110 Volt A/C Electricity - Remote Features: On/Off Function, Child-Proof Switch | 1 lbs. | \$ 211.00 | N |
| HGTST | Wall Mount Thermostat Control | 1 lbs. | \$ 59.00 | N |
| HGBCS | Bark Chip Switch, On/Off Function | 1 lbs. | \$ 29.00 | Υ |
| HGPCS | 2 Piece Pine Cone Switch, On/Off Function | 2 lbs. | \$ 35.00 | N |
| HGWS | Wall Switch, On/Off Function | 1 lbs. | \$ 29.00 | N |
| Variable Flame | (Vent-Free) Remote Control & Switching Accessories | | | |
| HGRCS6VMX | DC Powered Remote/Receiver for Variable Flame System Valves | 1 lbs. | \$ 204.00 | Υ |
| HGRCS6VMXT | DC Powered Remote/Receiver for Variable Flame Valves, w/Thermostat (Not Recommended for Vented Sets) | 1 lbs. | \$ 271.00 | N |
| HGRCR300 | Remote/Receiver for Variable Flame Systems, Full LCD Display, Thermostatic and Child Safety Lock | 1 lbs. | \$ 345.00 | N |
| Electronic Ignition | on (Vent-Free) Remote Control & Switching Accessories | | | |
| HGBTMEIIMOD | Includes Bluetooth Module Control for Smart Phone Capability NEW | 1 lbs. | \$ 316.00 | TBD |

Hargrove Gas Logs (Vent-Free) Heritage Char Logs and Switching Accessories



| Heritage Cha | r Vent-Free | | | | |
|---------------------|--|-------------|----|------------|---------|
| | | | | | |
| Item Code | Item Name | Ship Weight | Re | tail Price | Stocked |
| Manual Valve - NO | | | | | |
| HGETHC18N1G | 18" Heritage Char w/Manual Valve, NG | 50 lbs. | \$ | 1,049.00 | N |
| HGETHC24N1G | 24" Heritage Char w/Manual Valve, NG | 62 lbs. | \$ | 1,077.00 | N |
| HGETHC30N1G | 30" Heritage Char w/Manual Valve, NG | 75 lbs. | \$ | 1,109.00 | N |
| Millivolt Valve - N | G | | | | |
| HGETHC18N2C | 18" Heritage Char w/Millivolt Valve, Remote Ready, NG | 50 lbs. | \$ | 1,337.00 | N |
| HGETHC24N2C | 24" Heritage Char w/Millivolt Valve, Remote Ready, NG | 62 lbs. | \$ | 1,366.00 | N |
| HGETHC30N2C | 30" Heritage Char w/Millivolt Valve, Remote Ready, NG | 75 lbs. | \$ | 1,398.00 | N |
| Variable Flame Va | lve - NG | | | | |
| HGETHC18N1E | 18" Heritage Char w/Variable Flame Valve, Remote Ready, NG | 50 lbs. | \$ | 1,453.00 | N |
| HGETHC24N1E | 24" Heritage Char w/Variable Flame Valve, Remote Ready, NG | 62 lbs. | \$ | 1,480.00 | N |
| HGETHC30N1E | 30" Heritage Char w/Variable Flame Valve, Remote Ready, NG | 75 lbs. | \$ | 1,509.00 | N |
| Manual Valve - LP | | | | | |
| HGETHC18P1G | 18" Heritage Char w/Manual Valve, LP | 50 lbs. | \$ | 1,049.00 | N |
| Manual Valve - LP | | | | | |
| HGETHC24P1G | 24" Heritage Char w/Manual Valve, LP | 62 lbs. | \$ | 1,077.00 | N |
| HGETHC30P1G | 30" Heritage Char w/Manual Valve, LP | 75 lbs. | \$ | 1,109.00 | N |
| Millivolt Valve - N | G | | | | |
| HGETHC18P2C | 18" Heritage Char w/Millivolt Valve, Remote Ready, NG | 50 lbs. | \$ | 1,337.00 | N |
| HGETHC24P2C | 24" Heritage Char w/Millivolt Valve, Remote Ready, NG | 62 lbs. | \$ | 1,366.00 | N |
| HGETHC30P2C | 30" Heritage Char w/Millivolt Valve, Remote Ready, NG | 75 lbs. | \$ | 1,398.00 | N |
| Variable Flame Va | lve - LP | | | | |
| HGETHC18P1E | 18" Heritage Char w/Variable Flame Valve, Remote Ready, LP | 50 lbs. | \$ | 1,453.00 | N |
| HGETHC24P1E | 24" Heritage Char w/Variable Flame Valve, Remote Ready, LP | 62 lbs. | \$ | 1,480.00 | N |
| HGETHC30P1E | 30" Heritage Char w/Variable Flame Valve, Remote Ready, LP | 75 lbs. | \$ | 1,509.00 | N |



Heritage Char

| Heritage Ch | nar Switching Accessories | | | |
|---------------------|--|-------------|--------------|---------|
| | | | | |
| Item Code | Item Name | Ship Weight | Retail Price | Stocked |
| Millivolt (Vent-F | ree) Remote Control & Switching Accessories | | | |
| HGRCS12VMV | Kit Includes 12 VDC Remote/Receiver - Remote Features: On/Off Function | 1 lbs. | \$ 124.00 | Y |
| HGRCI12VBT | Kit Includes 12VDC Remote/Receiver & Bluetooth Smart Phone Capability NEW | 1 lbs. | \$ 270.00 | TBD |
| HGBTIBUG | Includes Bluetooth Module Control for Smart Phone Capability NEW | 1 lbs. | \$ 190.00 | TBD |
| HGRCS12VMVT | Thermostatic On/Off Function | 1 lbs. | \$ 203.00 | N |
| HGRC5301P | Thermostatic, Programmable, Full LCD Touchscreen Display | 1 lbs. | \$ 345.00 | N |
| HGRCA110VA | Requires 110 Volt A/C Electricity - Remote Features: On/Off Function, Child-Proof Switch | 1 lbs. | \$ 211.00 | N |
| HGTST | Wall Mount Thermostat Control (Not Recommended for Vented Sets) | 1 lbs. | \$ 59.00 | N |
| HGBCS | Bark Chip Switch, On/Off Function | 1 lbs. | \$ 29.00 | Υ |
| HGPCS | 2 Piece Pine Cone switch, On/Off Function | 2 lbs. | \$ 35.00 | N |
| HGWS | Wall Switch, On/Off Function | 1 lbs. | \$ 29.00 | N |
| Variable Flame (| Vent-Free) Remote Control & Switching Accessories | | | |
| HGRCS6VMX | DC Powered Remote/Receiver for Variable Flame System Valves | 1 lbs. | \$ 204.00 | Y |
| HGRCS6VMXT | DC Powered Remote/Receiver for Variable Flame Valves, w/Thermostat (Not Recommended for Vented Sets) | 1 lbs. | \$ 271.00 | N |
| HGRCR300 | Remote/Receiver for Variable Flame Systems, Full LCD Display, Thermostatic and Child Safety Lock | 1 lbs. | \$ 345.00 | N |
| Electronic Ignition | on (Vent-Free) Remote Control & Switching Accessories | | | |
| HGBTMEIIMOD | Includes Bluetooth Module Control for Smart Phone Capability NEW | 1 lbs. | \$ 316.00 | TBD |

Hargrove Gas Logs (Vent-Free)

Charleston Glow Logs and Switching Accessories



| Charleston | Glow Vent Free | | | |
|-------------------|--|-------------|--------------|--------|
| | | | | |
| Item Code | Item Name | Ship Weight | Retail Price | Stocke |
| Manual Valve - | NG | | | |
| HGEFCG22N1G | 22" Charleston Glow w/Manual Valve, NG | 25 lbs. | \$ 999.00 | N |
| HGEFCG26N1G | 26" Charleston Glow w/Manual Valve, NG | 30 lbs. | \$ 1,028.00 | N |
| Millivolt Valve - | NG | | | |
| HGEFCG22N2C | 22" Charleston Glow w/Millivolt Valve, Remote Ready, NG | 25 lbs. | \$ 1,292.00 | Υ |
| HGEFCG26N2C | 26" Charleston Glow w/Millivolt Valve, Remote Ready, NG | 30 lbs. | \$ 1,320.00 | Υ |
| Variable Flame | Valve - NG | | | |
| HGEFCG22N1E | 22" Charleston Glow w/Variable Flame Valve, Remote Ready, NG | 25 lbs. | \$ 1,411.00 | N |
| HGEFCG26N1E | 26" Charleston Glow w/Variable Flame Valve, Remote Ready, NG | 30 lbs. | \$ 1,439.00 | N |
| Manual Valve - | LP | | | |
| HGEFCG22P1G | 22" Charleston Glow w/Manual Valve, LP | 25 lbs. | \$ 999.00 | N |
| HGEFCG26P1G | 26" Charleston Glow w/Manual Valve, LP | 30 lbs. | \$ 1,028.00 | N |
| Millivolt Valve - | LP | | | |
| HGEFCG22P2C | 22" Charleston Glow w/Millivolt Valve, Remote Ready, LP | 25 lbs. | \$ 1,292.00 | Υ |
| HGEFCG26P2C | 26" Charleston Glow w/Millivolt Valve, Remote Ready, LP | 30 lbs. | \$ 1,320.00 | N |
| Variable Flame | Valve - LP | | | |
| HGEFCG22P1E | 22" Charleston Glow w/Variable Flame Valve, Remote Ready, LP | 25 lbs. | \$ 1,411.00 | N |
| HGEFCG26P1E | 26" Charleston Glow w/Variable Flame Valve, Remote Ready, LP | 30 lbs. | \$ 1,439.00 | Y |



Charleston Glow

| Charleston | Glow Switching Accessories | | | |
|---------------------|---|-------------|--------------|---------|
| | | | | |
| Item Code | Item Name | Ship Weight | Retail Price | Stocked |
| Millivolt (Vent-F | ree) Remote Control & Switching Accessories | | | |
| HGRCS12VMV | Kit Includes 12 VDC Remote/Receiver - Remote Features: On/Off Function | 1 lbs. | \$ 124.00 | Υ |
| HGRCI12VBT | Kit Includes 12VDC Remote/Receiver & Bluetooth Smart Phone Capability NEW | 1 lbs. | \$ 270.00 | TBD |
| HGBTIBUG | Includes Bluetooth Module Control for Smart Phone Capability NEW | 1 lbs. | \$ 190.00 | TBD |
| HGRCS12VMVT | Thermostatic On/Off Function | 1 lbs. | \$ 203.00 | N |
| HGRC5301P | Thermostatic, Programmable, Full LCD Touchscreen Display | 1 lbs. | \$ 345.00 | N |
| HGRCA110VA | Requires 110 Volt A/C Electricity - Remote Features: On/Off Function, Child-Proof Switch | 1 lbs. | \$ 211.00 | N |
| HGTST | Wall Mount Thermostat Control (Not Recommended for Vented Sets) | 1 lbs. | \$ 59.00 | N |
| HGBCS | Bark Chip Switch, On/Off Function | 1 lbs. | \$ 29.00 | Υ |
| HGPCS | 2 Piece Pine Cone Switch, On/Off Function | 2 lbs. | \$ 35.00 | N |
| HGWS | Wall Switch, On/Off Function | 1 lbs. | \$ 29.00 | N |
| Variable Flame | (Vent-Free) Remote Control & Switching Accessories | | | |
| HGRCS6VMX | DC Powered Remote/Receiver for Variable Flame System Valves | 1 lbs. | \$ 204.00 | Υ |
| HGRCS6VMXT | DC Powered Remote/Receiver for Variable Flame Valves w/Thermostat | 1 lbs. | \$ 271.00 | |
| HGKCSOVIVIXI | (Not Recommended for Vented Sets) | I IDS. | \$ 271.00 | N |
| LICDODAGO | Remote/Receiver for Variable Flame Systems, Full LCD Display, Thermostatic and Child Safety | 1 lbs. | \$ 345.00 | N |
| HGRCR300 | Lock | 1 105. | \$ 345.00 | IN |
| Electronic Ignition | on (Vent-Free) Remote Control & Switching Accessories | | | |
| HGBTMEIIMOD | Includes Bluetooth Module Control for Smart Phone Capability NEW | 1 lbs. | \$ 316.00 | TBD |

Hargrove Gas Logs (Vent-Free) Element Series Logs, Switching Accessories and Media



| Element Series Vent Free | | | | | | | |
|--------------------------|--|-------------|--------------|---------|--|--|--|
| | | | | | | | |
| Item Code | Item Name | Ship Weight | Retail Price | Stocked | | | |
| Millivolt Valve - No | G | | | | | | |
| HGESCS18N2C | 18" Element Series w/Millivolt Valve, Remote Ready, NG | 11 lbs. | \$ 1,246.00 | N | | | |
| HGESCS24N2C | 24" Element Series w/Millivolt Valve, Remote Ready, NG | 13 lbs. | \$ 1,321.00 | N | | | |
| HGESCS30N2C | 30" Element Series w/Millivolt Valve, Remote Ready, NG | 15 lbs. | \$ 1,395.00 | N | | | |
| Millivolt Valve - LP | | | | | | | |
| HGESCS18P2C | 18" Element Series w/Millivolt Valve, Remote Ready, LP | 11 lbs. | \$ 1,246.00 | N | | | |
| HGESCS24P2C | 24" Element Series w/Millivolt Valve, Remote Ready, LP | 13 lbs. | \$ 1,321.00 | N | | | |
| HGESCS30P2C | 30" Element Series w/Millivolt Valve, Remote Ready, LP | 15 lbs. | \$ 1,395.00 | N | | | |

| Element Series Switching Accessories | | | | | | | |
|--------------------------------------|--|-------------|------|----------|---------|--|--|
| | | | | | | | |
| Item Code | Item Name | Ship Weight | Reta | il Price | Stocked | | |
| Millivolt (Vent-Fre | ee) Remote Control & Switching Accessories | | | | | | |
| HGRCS12VMV | Kit Includes 12 VDC Remote/Receiver - Remote Features: On/Off Function | 1 lbs. | \$ | 124.00 | Υ | | |
| HGRCI12VBT | Kit Includes 12VDC Remote/Receiver & Bluetooth Smart Phone Capability NEW | 1 lbs. | \$ | 270.00 | TBD | | |
| HGBTIBUG | Includes Bluetooth Module Control for Smart Phone Capability NEW | 1 lbs. | \$ | 190.00 | TBD | | |
| HGRCS12VMVT | Thermostatic On/Off Function | 1 lbs. | \$ | 203.00 | N | | |
| HGRC5301P | Thermostatic, Programmable, Full LCD Touchscreen Display | 1 lbs. | \$ | 345.00 | N | | |
| HGRCA110VA | Requires 110 Volt A/C Electricity - Remote Features: On/Off Function, Child-Proof Switch | 1 lbs. | \$ | 211.00 | N | | |
| HGTST | Wall Mount Thermostat Control | 1 lbs. | \$ | 59.00 | N | | |
| HGBCS | Bark Chip Switch, On/Off Function | 1 lbs. | \$ | 29.00 | Υ | | |
| HGPCS | 2 Piece Pine Cone Switch, On/Off Function | 2 lbs. | \$ | 35.00 | N | | |
| HGWS | Wall Switch, On/Off Function | 1 lbs. | \$ | 29.00 | N | | |



Element Series



Element Series



River Stones for **Element Series**

| Media Opt | tions for Element Series | | | | |
|---------------|--|-------------|--------|--------|---------|
| | | | | | |
| Item Code | Item Name | Ship Weight | Retail | Price | Stocked |
| Fireglass | | | | | |
| HGBKN10FG | (HGQMBR1010) Non-Reflective Midnight Black 1/4" Fireglass (10 lb. bag) | 10 lbs. | \$ | 88.50 | N |
| HGBLN10FG | (HGQPR10) Non-Reflective Blue Lagoon 1/4" Fireglass (10 lb. bag) | 10 lbs. | \$ | 88.50 | N |
| Element 24" w | /Blazing River Stones | | | | |
| HGESRRK18 | 18" Multi-Colored Set | 15 lbs. | \$ | 168.00 | N |
| HGESRRK24 | 24" Multi-Colored Set | 20 lbs. | \$ | 219.00 | N |
| HGESRRK30 | 30" Multi-Colored Set | 25 lbs. | \$ | 279.00 | N |
| Element 24" w | /Aspen Twig Set | | | | |
| HGESATK18 | 2 Piece Twig Set | 5 lbs. | \$ | 70.00 | N |
| HGESATK24 | 3 Piece Twig Set | 8 lbs. | \$ | 105.00 | N |
| HGESATK30 | 4 Piece Twig Set | 11 lbs. | \$ | 139.00 | N |
| Element 24" w | /Driftwood Twig Set | | | | |
| HGESDTK18 | 2 Piece Twig Set | 6 lbs. | \$ | 64.00 | N |
| HGESDTK24 | 3 Piece Twig Set | 7 lbs. | \$ | 80.00 | N |
| HGESDTK30 | 4 Piece Twig Set | 11 lbs. | \$ | 126.00 | N |

Hargrove Gas Logs (Vent-Free)

Weathered Oak Logs and Switching Accessories



| Weathered Oak Vent Free | | | | | | | |
|-------------------------|---|-------------|--------------|---------|--|--|--|
| | | | | | | | |
| Item Code | Item Name | Ship Weight | Retail Price | Stocked | | | |
| Manual Valve - N | G | | | | | | |
| HGVFWR18N1G | 18" Weathered Oak w/Manual Valve, NG | 25 lbs. | \$ 526.00 | Υ | | | |
| HGVFWR24N1G | 24" Weathered Oak w/Manual Valve, NG | 30 lbs. | \$ 546.00 | N | | | |
| Millivolt Valve - N | IG | | | | | | |
| HGVFWR18N2C | 18" Weathered Oak w/Millivolt Valve, Remote Ready, NG | 25 lbs. | \$ 671.00 | Υ | | | |
| HGVFWR24N2C | 30" Weathered Oak w/Millivolt Valve, Remote Ready, NG | 30 lbs. | \$ 691.00 | Υ | | | |
| Manual Valve - LF | | | | | | | |
| HGVFWR18P1G | 18" Weathered Oak w/Manual Valve, LP | 25 lbs. | \$ 526.00 | Υ | | | |
| HGVFWR24P1G | 24" Weathered Oak w/Manual Valve, LP | 30 lbs. | \$ 546.00 | Υ | | | |
| Millivolt Valve - L | P | | | | | | |
| HGVFWR18P2C | 18" Weathered Oak w/Millivolt Valve, Remote Ready, LP | 25 lbs. | \$ 671.00 | Υ | | | |
| HGVFWR24P2C | 24" Weathered Oak w/Millivolt Valve, Remote Ready, LP | 30 lbs. | \$ 691.00 | Υ | | | |



Weathered Oak

| Weathered Oak Switching Accessories | | | | | | | |
|-------------------------------------|--|-------------|--------------|---------|--|--|--|
| | | | | | | | |
| Item Code | Item Name | Ship Weight | Retail Price | Stocked | | | |
| Millivolt (Vent-F | ree) Remote Control & Switching Accessories | | | | | | |
| HGRCS12VMV | Kit Includes 12 VDC Remote/Receiver - Remote Features: On/Off Function | 1 lbs. | \$ 124.00 | Y | | | |
| HGRCI12VBT | Kit Includes 12VDC Remote/Receiver & Bluetooth Smart Phone Capability NEW | 1 lbs. | \$ 270.00 | TBD | | | |
| HGBTIBUG | Includes Bluetooth Module Control for Smart Phone Capability NEW | 1 lbs. | \$ 190.00 | TBD | | | |
| HGRCS12VMVT | Thermostatic On/Off Function | 1 lbs. | \$ 203.00 | N | | | |
| HGRC5301P | Thermostatic, Programmable, Full LCD Touchscreen Display | 1 lbs. | \$ 345.00 | N | | | |
| HGRCA110VA | Requires 110 Volt A/C Electricity - Remote Features: On/Off Function, Child-Proof Switch | 1 lbs. | \$ 211.00 | N | | | |
| HGTST | Wall Mount Thermostat Control (Not Recommended for Vented Sets) | 1 lbs. | \$ 59.00 | N | | | |
| HGBCS | Bark Chip Switch, On/Off Function | 1 lbs. | \$ 29.00 | Y | | | |
| HGPCS | 2 Piece Pine Cone switch, On/Off Function | 2 lbs. | \$ 35.00 | N | | | |
| HGWS | Wall Switch, On/Off Function | 1 lbs. | \$ 29.00 | N | | | |

Designer Hearth Accessories



| | JEWELRY - GLASS | | |
|--|--|---------|-----|
| | Large Broken Glass 10lbs. (1/2" - 3/4") | | |
| Item Number Description Retain | | | |
| FGGLBLACK10 | Pepper (Black) Irregularly Shaped Glass | \$39.99 | Υ |
| FGGLCOPPER10 | Cola Irregularly Shaped Glass | 39.99 | Υ |
| FGGLCRYSTAL10 | Crystal (Clear) Irregularly Shaped Glass | 39.99 | Υ |
| FGGLDARKBLUE10 | Blueberry (Dark Blue) Irregularly Shaped Glass | 39.99 | Υ |
| FGGLLIGHTBLUE10 | Caribbean/Paradise Blend Irregularly Shaped Glass | 39.99 | Υ |
| GGLSEABREEZE10 Seabreeze (Ocean Blue) Irregularly Shaped Glass | | 39.99 | Υ |
| | Reflective Broken Glass 10lbs. (1/2" - 3/4") | | |
| FGGRLBLACK10 | Black Reflective Fireglass | 59.00 | Υ |
| FGGRLBRONZE10 | Bronze Reflective Fireglass | 59.00 | Υ |
| FGGRLCOBALT10 | Cobalt Reflective Fireglass | 59.00 | Υ |
| FGGRLCOPPER10 | Copper Reflective Fireglass | 59.00 | TBD |
| FGGRLSILVER10 | Silver Reflective Fireglass | 59.00 | TBD |
| | LAVA ROCK | | |
| FGLAVA10 | 10 lb. Bag of 1 to 2" Black Lava Rock | \$29.00 | Υ |
| FGLS50 | 50 lb. Bag of Lava Stones - Ranging from 1 ½" to 2" Size | 199.00 | Υ |

500

Gas Logs

700

600

Fireglass Plus

Glass, Accessories & Burners

100

FIREGLASS

| FireGlass | Master packs are 4 bags/case. | | | |
|----------------|--|-------------|-----------------|--------------|
| Item Code | Item Name | Ship Weight | Retail Price | Stocked |
| | lective Fireglass - 10lb Bag | omp weight | Tietaii i i iee | Stocked |
| FSQG10 | 1/4" Gunmetal - LIMITED TO STOCK ON HAND | 10 lbs. | \$ 47.50 | LTCD |
| FSQCB10 | 1/4" Caribbean Blue - LIMITED TO STOCK ON HAND | 10 lbs. | \$ 47.50 | LTSD LTSD |
| FSQC10 | 1/4" Copper - LIMITED TO STOCK ON HAND | 10 lbs. | \$ 47.50 | LTSD |
| FSQCI10 | 1/4" Crystal Ice - LIMITED TO STOCK ON HAND | 10 lbs. | \$ 55.00 | LTSD |
| • - | ve Fireglass - 10lb Bag | 20 .55. | ў | 2.02 |
| FSQBR10 | 1/4" Bronze Reflective - LIMITED TO STOCK ON HAND | 10 lbs. | \$ 55.00 | LTSD |
| FSQER10 | 1/4" Emerald Reflective - LIMITED TO STOCK ON HAND | 10 lbs. | \$ 55.00 | LTSD |
| FSQGR10 | 1/4" Gunmetal Reflective - LIMITED TO STOCK ON HAND | 10 lbs. | \$ 55.00 | LTSD |
| FSQBLR10 | 1/4" Blue Lagoon Reflective - LIMITED TO STOCK ON HAND | 10 lbs. | \$ 55.00 | LTSD |
| FSQCBR10 | 1/4" Caribbean Blue Reflective - LIMITED TO STOCK ON HAND | 10 lbs. | \$ 55.00 | LTSD |
| FSQCR10 | 1/4" Copper Reflective - LIMITED TO STOCK ON HAND | 10 lbs. | \$ 55.00 | LTSD |
| FSQCHR10 | 1/4" Champagne Reflective - LIMITED TO STOCK ON HAND | 10 lbs. | \$ 55.00 | LTSD |
| FSQJR10 | 1/4" Jade Reflective - LIMITED TO STOCK ON HAND | 10 lbs. | \$ 55.00 | LTSD |
| FSQPR10 | 1/4" Platinum Reflective - LIMITED TO STOCK ON HAND | 10 lbs. | \$ 55.00 | LTSD |
| FSQSR10 | 1/4" Sapphire Reflective - LIMITED TO STOCK ON HAND | 10 lbs. | \$ 55.00 | LTSD |
| FSQMBR10 | 1/4" Midnight Black Reflective - LIMITED TO STOCK ON HAND | 10 lbs. | \$ 55.00 | LTSD |
| FSQGRR10 | 1/4" Goldrush Reflective - LIMITED TO STOCK ON HAND | 10 lbs. | \$ 55.00 | LTSD |
| 1/2" Reflectiv | re Fireglass - 10lb Bag | | | |
| FSHCI10 | 1/2" Crystal Ice - LIMITED TO STOCK ON HAND | 10 lbs. | \$ 65.00 | LTSD |
| SHCR10 | 1/2" Copper Reflective - LIMITED TO STOCK ON HAND | 10 lbs. | \$ 65.00 | LTSD |
| SHBR10 | 1/2" Bronze Reflective - LIMITED TO STOCK ON HAND | 10 lbs. | \$ 65.00 | LTSD |
| SHMBR10 | 1/2" Midnight Black Reflective - LIMITED TO STOCK ON HAND | 10 lbs. | \$ 65.00 | LTSD |
| SHSR10 | 1/2" Sapphire Reflective - LIMITED TO STOCK ON HAND | 10 lbs. | \$ 65.00 | LTSD |
| FSHGR10 | 1/2" Gun Metal Reflective - LIMITED TO STOCK ON HAND | 10 lbs. | \$ 65.00 | LTSD |
| FSHPR10 | 1/2" Platinum Reflective - LIMITED TO STOCK ON HAND | 10 lbs. | \$ 65.00 | LTSD |
| FSHBLR10 | 1/2" Blue Lagoon Reflective - LIMITED TO STOCK ON HAND | 10 lbs. | \$ 65.00 | LTSD |
| FSHCBR10 | 1/2" Caribbean Blue Reflective - LIMITED TO STOCK ON HAND | 10 lbs. | \$ 65.00 | LTSD |
| FSHGRR10 | 1/2" Goldrush Reflective - LIMITED TO STOCK ON HAND | 10 lbs. | \$ 65.00 | LTSD |
| 1/4" Reflectiv | re Fireglass - 10lb Bag | | | |
| ECOCD40 | Sedona Blend - Rosegold, Bronze and Platinum Reflective - LIMITED | 10 11- | ć CF 00 | LTCD |
| FSQSB10 | TO STOCK ON HAND | 10 lbs. | \$ 65.00 | LTSD |
| ECOOD10 | Outlaw Blend - Sapphire, Midnight Black and Platinum Reflective - | 10 lbs | ć (F.00 | LTCD |
| FSQOB10 | LIMITED TO STOCK ON HAND | 10 lbs. | \$ 65.00 | LTSD |
| FSQBB10 | Bermuda Blend - Caribbean, Sapphire and Crystal Ice Reflective - | 10 lbs. | \$ 65.00 | LTSD |
| r3QBB10 | LIMITED TO STOCK ON HAND | 10 105. | \$ 65.00 | LISD |
| FSQSHB10 | Shamrock Blend - Emerald, Midnight Black and Platinum Reflective - | 10 lbs. | \$ 65.00 | LTSD |
| 3Q3HB10 | LIMITED TO STOCK ON HAND | 10 103. | \$ 05.00 | LIJU |
| Accessories | | | | |
| FSFGPOLS10 | 10 lb. Bag Black Lava - 3/8" - LIMITED TO STOCK ON HAND | 10 lbs. | \$ 20.00 | LTSD |
| FSFGPOLM10 | 10 lb. Bag Black Lava - 1" - LIMITED TO STOCK ON HAND | 10 lbs. | \$ 20.00 | LTSD |
| FSFGPBS10 | 10 lb. Bag Black Sand - LIMITED TO STOCK ON HAND | 10 lbs. | \$ 20.00 | LTSD |
| FSFGPRLM20 | Rolled Lava 20 lb. Bag 3-5" - LIMITED TO STOCK ON HAND | 20 lbs. | \$ 60.00 | LTSD |
| FSFGPRLM50 | Rolled Lava 50 lb. Bag 3-5" - LIMITED TO STOCK ON HAND | 50 lbs. | \$ 150.00 | LTSD |
| FSFGPRLS20 | Rolled Lava 20 lb. Bag 1-2" - LIMITED TO STOCK ON HAND | 20 lbs. | \$ 60.00 | LTSD |
| FSFGPRLS50 | Rolled Lava 50 lb. Bag 1-2" - LIMITED TO STOCK ON HAND | 50 lbs. | \$ 150.00 | LTSD |
| Burners | | | | |
| FSFGPH18 | 18" H-Burner and Connector Kit - LIMITED TO STOCK ON HAND | 2 lbs. | \$ 90.00 | LTSD |
| FSFGPH24 | 24" H-Burner and Connector Kit - LIMITED TO STOCK ON HAND | 2.5 lbs. | \$ 110.00 | LTSD |
| FSFGPH30 | 30" H-Burner and Connector Kit - LIMITED TO STOCK ON HAND | 3 lbs. | \$ 120.00 | LTSD |
| FSFGPR18 | 18" Fire ring Burner - LIMITED TO STOCK ON HAND | 4 lbs. | \$ 120.00 | LTSD |
| ALCED TO | 140 THE HING DUTHEL - LIMITED TO STOCK ON HAND | 4 105. | | LISD |
| FSFGPR24 | 24" Fire ring Burner - LIMITED TO STOCK ON HAND | 5 lbs. | \$ 170.00 | LTSD |

900

Fireplace Accessories

Section 600

| Page Number | Vendor | Product | Sold Regionally | Publish Date |
|----------------|---|---|--------------------|-----------------|
| 601-603 | Graysen Woods | Hearth Pads, Extensions | | 11/24 |
| 604 | Graysen Woods | Hearth Pad & Extension Order Form | | 11/24 |
| 605 | HY-C | Ember Guard Steel Hearth Pads | | 04/24 |
| 606 | HY-C | Flame Genie Wood Pellet Fire Pit | | 04/24 |
| 606 | HY-C | Log Racks | | 04/24 |
| 606 | Rutland | Fireplace Gloves | | 05/22 |
| 607 | Goods of the Woods LIMITED TO STOCK ON HAND | Magical Color Cones, Pine Cone Firestarters | | 08/22 |
| 607 | Goods of the Woods LIMITED TO STOCK ON HAND | Hearth Rugs | | 08/22 |
| 608 | Condar | Totes, Tote Baskets, Stove Scents, Screens | | 08/24 |
| 609 | Liberty Foundry (HYC) | Grates | | 04/24 |
| 610 | Empire | Vent Free Infrared Heaters | 1 | 05/24 |
| 610 | Empire | Vent Free Blue Flame Heaters | 1 | 05/24 |
| 611 | Empire | UltraSaver 90 Plus Wall Furnaces | 1 | 05/24 |
| 611-612 | Empire | Direct Vent Wall Furnaces | 1 | 05/24 |
| 613 | Empire | Vinyl Siding Kits and Vent Extension Kits | 1 | 05/24 |
| 613 | Empire | Direct Vent Counterflow Wall Furnaces | 1 | 05/24 |
| 614 | Empire | B-Vent Counterflow Wall Furnaces | 1 | 05/24 |
| 615 | Empire | B-Vent Gravity Wall Furnaces | 1 | 05/24 |
| 616 | Empire | B-Vent Visual Flame Room Heaters | 1 | 05/24 |
| 616 | Empire | B-Vent Floor Furnaces | 1 | 05/24 |

PLEASE NOTE: Not all products are sold throughout all AES territories/regions. If "**Sold Regionally**" please contact AES Inside Sales for availability 800-682-9722



 $For same \ day \ shipping, place \ order \ by: 1pm \ (CO), 2pm \ (CA, WA) \ and \ 11am \ (MN, TX). \ Give \ us \ a \ call \ at \ 1-800-682-9722$

Associated Energy Systems - Serving you with distribution centers in: Kent, WA | West Sacramento, CA | Denver, CO | Dallas, TX | Rogers, MN

Ceramic Series

12x24 Tiles

Graysen Woods Hearth Pads

100

Fireplace Accessories

Ceramic Series 12x12 Tiles



48" x 48" and + Hearth Pads = \$50 Surcharge 1-3 = Surcharge Applies

4+ = Surcharge Waived

Metal Trim Hearth Pad Retails Wall & Corner

| Pad Size | Ceramic | Monarch/ Yellowstone | Stone |
|----------|----------|-------------------------|----------|
| 32×32 | \$399.00 | \$469.00 | \$569.00 |
| 36x36 | 439.00 | 509.00 | 629.00 |
| 40×40 | 509.00 | 579.00 | 719.00 |
| 40×48* | 579.00 | 699.00 | 809.00 |
| 48×48 | 639.00 | 739.00 | 949.00 |
| 48×54* | 709.00 | 839.00 | 989.00 |
| 54×54 | 839.00 | 969.00 | 1,259.00 |
| 60×60 | 969.00 | 1,119.00 | 1,369.00 |

For prices on customs and edge trim options please see Pg. 603 *Size not available in corner style hearth pad

Hearth Pad Special Options

| Special Options | Retail |
|---|----------|
| Vintage Tile Layout (12×12 Tiles Only) | \$115.00 |
| Two Tone Tile Layout (12x12 Tiles Only) | 94.00 |
| Air Hole/Gas Line Cutout | 94.00 |
| Upgrade to Thermal Guard (Type 2) | 94.00 |





Due to varying sizes in stone, Stone Series pads need to be used with a stove that has adjustable feet.





Graysen Woods

Fireplace Accessories

Graysen Woods

Hearth Pads

Pricing listed below is for single color hearth pads. Hearth Pads in size 40" x 48" and 48" x 54" are available in Wall-style ONLY.

To complete the Item Number for your hearth pad:

- 1. Enter {W} for Wall or {C} for Corner
- 2. Enter Tile Color Identifier Letters to End of SKU
- 3. Example: "GPF{ }32M_" to "GPFW32MGY"

48" x 48" and + Hearth Pads = \$50 Surcharge
1-3 = Surcharge Applies
4+ = Surcharge Waived

12x12 Tiles

| Ceramic Series (12x12 Tiles) | | | |
|------------------------------|-----------------|----------|-------------------|
| Tile Colors: Grei | ge (GR), Grey (| (GY) | |
| Item No. | Size | Wt. | Metal Trim Retail |
| GPF{ }32M_ | 32 x 32* | 75 lbs. | \$399.00 |
| GPF{ }36M_ | 36 x 36* | 92 lbs. | 439.00 |
| GPF{ }40M_ | 40 x 40 | 109 lbs. | 509.00 |
| GPFW4048M_ | 40 x 48* | 135 lbs. | 579.00 |
| GPF{ }48M_ | 48 x 48 | 143 lbs. | 639.00 |
| GPFW4854M_ | 48 x 54* | 174 lbs. | 709.00 |
| GPF{ }54M_ | 54 x 54* | 180 lbs. | 839.00 |
| GPF{ }60M_ | 60 x 60* | 220 lbs. | 969.00 |

| Monarch Series | (12x12 Tiles) |
|-----------------------|---------------|
|-----------------------|---------------|

| Tile Colors: Mona | rch (CB) LIMI | TED AVAILA | BILITY CH |
|-------------------|---------------|------------|-------------------|
| Item No. | Size | Wt. | Metal Trim Retail |
| GPF{ }32M_ | 32 x 32* | 75 lbs. | \$469.00 |
| GPF{ }36M_ | 36 x 36* | 92 lbs. | 509.00 |
| GPF{ }40M_ | 40 x 40 | 109 lbs. | 579.00 |
| GPFW4048M_ | 40 x 48* | 135 lbs. | 669.00 |
| GPF{ }48M_ | 48 x 48 | 143 lbs. | 739.00 |
| GPFW4854M_ | 48 x 54* | 174 lbs. | 839.00 |
| GPF{ }54M_ | 54 x 54* | 180 lbs. | 969.00 |
| GPF{ }60M_ | 60 x 60* | 220 lbs. | 1,119.00 |

| Stone Series (12x12 Tiles) | | | | |
|----------------------------|---------------|----------|-------------------|--|
| Tile Colors: Natu | al Slate (SL) | | | |
| Item No. | Size | Wt. | Metal Trim Retail | |
| GPF{ }32M_ | 32 x 32* | 69 lbs. | \$569.00 | |
| GPF{ }36M_ | 36 x 36* | 88 lbs. | 629.00 | |
| GPF{ }40M_ | 40 x 40 | 108 lbs. | 719.00 | |
| GPFW4048M_ | 40 x 48* | 139 lbs. | 809.00 | |
| GPF{ }48M_ | 48 x 48 | 147 lbs. | 949.00 | |
| GPFW4854M_ | 48 x 54* | 183 lbs. | 989.00 | |
| GPF{ }54M_ | 54 x 54* | 189 lbs. | 1,259.00 | |
| GPF{ }60M_ | 60 x 60* | 230 lbs. | 1,369.00 | |

12x24 Tiles

| Ceramic Series (12x <u>24</u> Tiles) | | | |
|--------------------------------------|--------------|----------------|-------------------|
| Tile Colors: Amplif | y Black (ABK |), Intensity P | ebble (IP), Jute |
| Charcoal (JC), Reve | erb Ash (RA) | | |
| Item No. | Size | Wt. | Metal Trim Retail |
| GPFR{ }32M_ | 32 x 32* | 75 lbs. | \$399.00 |
| GPFR{ }36M_ | 36 x 36* | 92 lbs. | 439.00 |
| GPFR{ }40M_ | 40 x 40 | 109 lbs. | 509.00 |
| GPFRW4048M_ | 40 x 48* | 135 lbs. | 579.00 |
| GPFR{ }48M_ | 48 x 48 | 143 lbs. | 639.00 |
| GPFRW4854M_ | 48 x 54* | 174 lbs. | 709.00 |
| GPFR{ }54M_ | 54 x 54* | 180 lbs. | 839.00 |
| GPFR{ }60M_ | 60 x 60* | 220 lbs. | 969.00 |

| IE' | | Γiles) | ies (12x <u>24</u>) | Yellowstone Ser |
|-----|---|--|--|---|
| | , i | Tile Colors: Yellowstone (YS) | | |
| il | Metal Trim Retail | Wt. | Size | Item No. |
| 0 | \$469.00 | 75 lbs. | 32 x 32* | GPFR{ }32M_ |
| 0 | 509.00 | 92 lbs. | 36 x 36* | GPFR{ }36M_ |
| 0 | 579.00 | 109 lbs. | 40 x 40 | GPFR{ }40M_ |
| 0 | 669.00 | 135 lbs. | 40 x 48* | GPFRW4048M_ |
| 0 | 739.00 | 143 lbs. | 48 x 48 | GPFR{ }48M_ |
| 0 | 839.00 | 174 lbs. | 48 x 54* | GPFRW4854M_ |
| 0 | 969.00 | 180 lbs. | 54 x 54* | GPFR{ }54M_ |
| 0 | 1,119.00 | 220 lbs. | 60 x 60* | GPFR{ }60M_ |
| | \$469.0 509.0 579.0 669.0 739.0 839.0 969.0 | 75 lbs. 92 lbs. 109 lbs. 135 lbs. 143 lbs. 174 lbs. 180 lbs. | 32 x 32* 36 x 36* 40 x 40 40 x 48* 48 x 48 48 x 54* 54 x 54* | GPFR{ }32M_ GPFR{ }36M_ GPFR{ }40M_ GPFRW4048M_ GPFR{ }48M_ GPFRW4854M_ GPFR{ }54M_ |

Graysen Woods

Hearth Extensions and Added Options



12x12 Tiles

| Size | Tile Series | Metal Trim Retail |
|----------------------|--|----------------------|
| | Ceramic (12x12) | \$399.00 |
| GPFW4812M (48x12) | Monarch (12x12) (LIMITED AVAILABILITY) | 469.00 |
| | Natural Stone (12x12) | 489.00 |
| | Ceramic (12x12) | 419.00 |
| GPFW4818M (48x18) | Monarch (12x12) (LIMITED AVAILABILITY) | 489.00 |
| | Natural Stone (12x12) | 509.00 |

12x24 Tiles

| Size | Tile Series | Metal Trim Retail |
|------------|---------------------|----------------------|
| GPFRW4812M | Ceramic (12x24) | \$399.00 |
| (48x12) | Yellowstone (12x24) | 469.00 |
| GPFRW4818M | Ceramic (12x24) | 419.00 |
| (48x18) | Yellowstone (12x24) | 489.00 |



Hearth Extension (shown 12x12 tiles)

Custom Size and Custom Layout Hearth Pads or Hearth Extensions in Metal Only!

| Custom Hearth Pad and Hearth Extension Options | Retail |
|--|-------------------------|
| Ceramic | \$70.00 Per Square Foot |
| Monarch (LIMITED AVAILABILITY) & Yellowstone (NEW) | 80.00 Per Square Foot |
| Stone | 98.00 Per Square Foot |

Minimum Charge for any Custom Pad or Extension - \$375.00 (To find the Square Footage of your Hearth Pad or Hearth Extension, Multiply the Length times the Width (in inches) and Divide that number by 144.)

AFTER 3 CHANGES TO A CUSTOM PAD/CAD DRAWING A \$25 FEE WILL INCUR FOR EACH ADDITIONAL REVISION.

SPECIAL ORDERS

These Special Order Options apply to "Standard Size" Hearth Pads or Extensions

| STANDARD Hearth Pad and Hearth Extension Options | Retail |
|--|---------|
| Multiple Tile Colors | \$94.00 |
| Customer's Tile | 94.00 |
| Outside Air Hole | 94.00 |
| Vintage Tile Layout (12x12 Tile Only) | 115.00 |
| No Lops or Extra Lops | 94.00 |
| Thermal Guard - High Heat Hearth Pad | 94.00 |

These Special Order Options apply to "Custom Size" Hearth Pads or Extensions

| CUSTOM Hearth Pad and Hearth Extension Options | Retail |
|--|---------|
| Multiple Tile Colors | \$94.00 |
| Customer's Tile | 94.00 |
| Outside Air Hole | 94.00 |
| Vintage Tile Layout (12x12 Tile Only) | 115.00 |
| Thermal Guard - High Heat Hearth Pad | 94.00 |

Fireplace Accessories

Graysen Woods

Hearth Pad and Extension Order Form



800

48" x 48" and + Hearth Pads = \$50 Surcharge 1-3 = Surcharge Applies 4+ = Surcharge Waived

| Company: | | AES Customer #: | | |
|-----------------------|-------|-----------------|--|--|
| | | | | |
| Phone: | Fax: | Date: | | |
| | | | | |
| Ship Via: | PO #: | Job Ref: | | |
| Authorized Signature: | | | | |

| | | | | _ |
|-----------------------|------|-------|--------------------|-----|
| Tile Selection | | | | |
| Ceramic Series | | Pad | Border | Р |
| 12x12 Tiles (Squ | are) | Color | Color ¹ | Г |
| Greige | GR | | |] : |
| Grey | GY | | | |
| Monarch LTSD | СВ | | | |
| Stone Series | | Pad | Border | |
| Stolle Series | | Color | Color ¹ | |
| Natural Slate | SL | | | |

| ile Selection | | | | |
|----------------|------|--------|--------------------|---|
| ramic Series | Pad | Border | Po | |
| x12 Tiles (Squ | are) | Color | Color ¹ | |
| eige | GR | | | 1 |
| еу | GY | | | |
| onarch LTSD | СВ | | | |
| one Series | | Pad | Border | |
| one series | | Color | Color ¹ | |
| itural Slate | SL | | | |
| | | | | |

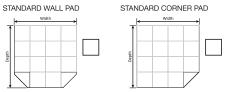
| Tile Selection | Tile Selection | | |
|------------------------------------|----------------|--------------|------------------------------|
| Ceramic Series 12x24 Tiles (Rec | tangle) | Pad Color | Border Color ¹ |
| Amplify Black | АВК | | NA |
| Intensity Pebble | IP | | NA |
| Jute Charcoal | JC | | NA |
| Reverb Ash | RA | | NA |
| Yellowstone | YS | | N/A |


| Pad/Extension Tr | im |
|------------------|----|
| Trir | n |
| Metal | |

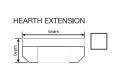
1 - HEARTH PADS & EXTENSIONS - Please check all that apply

ad Type and Dimensions - For custom sizes, please submit a drawing along with this order form.

12x12 Tiles (Square) - Check for Availability and Colors




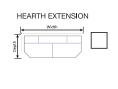




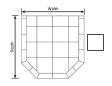
12x24 Tiles (Rectangle) - Check for Availability and Colors







Vintage Tile Layout (12x12 Tiles Only, Special Order)





| Dimensions | | Square Footage (Needed For Custom Sizes Only) | Other Options (Outside Air Hole is only available for Hearth Pads. | | ıds) |
|------------|------------|---|--|---|---------|
| | | (Necucu 101 custom sizes omy) | Customer Tile | Outside Air Hole | |
| | " Depth | (Width x Depth) =" | Thermal Guard High Heat Protection | Two-Tone ¹ | |
| Custom S | Size | | Vintage layout | Please select a border col Two-Tone option | lor for |
| | | | Custor | m Drawing Attached | |

Hearth Pad & Extension Total \$

200

600

Fireplace Accessories

Ember Guard by HYC Steel Hearth Pads & Extensions



Ember Guard

Features:

- Made in the USA
- Clean and Contemporary Design
- Ember Protection Only (Type 1)
- 10-Guage (3/16") Steel Hearth Protection
- Low Profile
- 1" Radius Corners
- Scratch-Resistant Polyester Powder Coat Finish
- No Thermal Protection
- For Use with Heating Appliances Requiring Ember Protection Only

| Item No. | Description | Wt. | Retail | Stocked |
|-------------------------------|--|---------|----------|---------|
| Standard (Square) Hearth Pads | | | | |
| HCEP3636B | Black Ember Protector 36" x 36" | 50 lbs. | \$605.99 | Υ |
| HCEP3648B | Black Ember Protector 36" x 48" | 67 lbs. | 614.99 | Υ |
| HCEP4242B | Black Ember Protector 42" x 42" | 69 lbs. | 622.99 | Υ |
| HCEP4848B | Black Ember Protector 48" x 48" | 90 lbs. | 630.99 | Υ |
| Corner Hearth Pads | | | | |
| HCEPC3636B | Black Ember Protector - Corner 36" x 36" | 50 lbs. | \$605.99 | Υ |
| HCEPC4242B | Black Ember Protector - Corner 42" x 42" | 68 lbs. | 622.99 | Υ |
| HCEPC4848B | Black Ember Protector - Corner 48" x 48" | 88 lbs. | 630.99 | Υ |
| Extension Hearth Pads | | | | |
| HCEP1848B | Black Ember Protector 18" x 48" | 33 lbs. | \$442.99 | Υ |
| | | | | |



HY-C

Flame Genie



| Flame Genie | Pellet Fire Pit | | | | |
|-----------------|--|-------------|--------------|------------------|----------|
| Enjoy a uniqu | Enjoy a unique Fire Pit experience without the smoke, sparks and cleanup hassels. The Flame Genie produces maximum | | | | |
| flame utilizing | g Gravitational Afterburner System which also minimizes smoke. The | e delightfu | l flame patt | tern can be enjo | oyed for |
| hours. Flame | Genie burns clean and easy to handle wood pellets, producing mini | mal ash, a | nd requires | little cleanup. | |
| Item No. | Description | Pkg. | Wt. | Retail | Stocked |
| HCFG16 | Flame Genie Fire Pit 16" - Painted Black | 1 | 14 lbs. | \$109.00 | Υ |
| HCFG16SS | Flame Genie Fire Pit 16" - Stainless Steel | 1 | | 299.00 | Υ |
| HCFG19 | Flame Genie "Inferno" Fire Pit 19" - Painted Black | 1 | | 189.00 | Υ |
| HCFG19SS | Flame Genie "Inferno" Fire Pit 19" - Stainless Steel | 1 | | 469.00 | Υ |
| HCFGT | Flame Genie Tote for 16" Model | 1 | | 9.99 | Υ |
| HCFGT19 | Flame Genie Tote for 19" Model | 1 | | 15.99 | Υ |



- 1. Add pellets up to fill line.
- 2. Light w/gelled firestarter, fatwood or other solid starter.
- 3. Wait a few minutes, sit back and enjoy the unique burn.
- 4. Add small amounts of pellets at a time when re-filling to minimize smothering of the flame/smoke.



HY-C

Log Racks

| LOG RACKS |
|--|
| Add 2x4's of any length to customize the storage you need. Keeps firewood off the ground protecting it from rot and insects, |
| and allows it to dry easily for safer burning. Heavy-duty construction, black powder-coated finish. Vinyl cover opens with a |
| front flap allowing easy access to firewood. |
| |

| Item No. | Description | Pkg. | Wt. | Retail | Stocked |
|----------|---|------|---------|----------|---------|
| HCSLRA | Tubular Rack Kit, Adjustable Length (12"W x 42"H) | 1 | 15 lbs. | \$113.99 | Υ |

Rutland

Fireplace Gloves

| Fireplace Glov | | | | | |
|----------------|------------------|------|-------|---------|---------|
| Item No. | Description | Pkg. | Wt. | Retail | Stocked |
| RT702 | Fireplace Gloves | 1 | 1 lb. | \$33.98 | Υ |

200

700

600

Fireplace Accessories

Goods of the Woods LIMITED TO STOCK ON HAND

Magical Color Cones for Wood Fires Natural pine cones processed with paraffin wax create dancing blue and green flames when tossed into a wood burning fire. Each cone lasts for 6-8 minutes. Not for use in gas fireplaces.

| Item No. | Description | Wt. | Retail | Stocked |
|----------|-----------------------------|--------|---------|---------|
| GW10100 | Large Bag | 3 lbs. | \$26.99 | LTSD |
| GW10101 | Bamboo Basket w/Color Cones | - | 23.29 | LTSD |

Pine Cone Firestarters

A special firestarter consisting of a loblolly pine cone and wick, set into a special wax formula base shaped like a large muffin. Place one of these firestarters on a bottom log of your fire and light the wick. Your fire will be safely and easily started. Cones burn for up to 30 minutes each. Not for use in gas fireplaces or charcoal cooking fires.

| Item No. | Description | Pcs. per Carton | Wt. | Retail | Stocked | |
|----------|-------------|--------------------|--------|---------|---------|--|
| GW10274 | Mesh Bag | 12 | 5 lbs. | \$30.29 | LTSD | |

Genuine Georgia Fatwood Firestarter

Fatwood is resin-rich heartwood found in decaying pine stumps in the forests of Georgia. When used as kindling, firewood can be started with a single match. Fatwood is a completely natural product that adds a delightful aroma to the hearth.

| Item No | Description | Wt | Retail | Stocked |
|---------|------------------------|---------|---------|---------|
| GW10250 | Bundle | 2 lbs. | \$13.49 | LTSD |
| GW10251 | Berry Box Large Bundle | 4 lbs. | 19.99 | LTSD |
| GW10252 | Large Box | 10 lbs. | 43.79 | LTSD |
| GW10256 | Burlap Bag, Small | 6 lbs. | 29.99 | LTSD |

Scented Cones & Potpourri

| Natural decorative pine cones scented with aromas that will delight your senses. | | | | | |
|--|----------------------------|-------|--------|------|--|
| GW10287 | Cinnamon Scented Cones Bag | 1 lb. | \$9.99 | LTSD | |
| GW10289 | Pine Scented Cones Bag | 1 lb. | 9.99 | LTSD | |
| GW10290 | Potpourri Cello Bag | 1 lb. | 20.29 | LTSD | |
| Log Carriers | Log Carriers | | | | |

| Log Carriers | | | |
|--------------|------------------------------|---------|------|
| GW10912 | Canvas Log Carrier, Green | \$39.00 | LTSD |
| GW10914 | Canvas Log Carrier, Burgundy | 39.00 | LTSD |





Color Firestones



Genuine Georgia Fatwood



Scented Pine Cones

3 1/2-foot half round rugs made of 100% olefin. Rich, heavy, antique hand woven look with 50% more fibers than standard rugs. Aged faded look. 42" x 25".

| . 0 | | | |
|----------|-------------|----------|---------|
| Item No. | Description | Retail | Stocked |
| GW10491 | Southwest | \$114.49 | LTSD |
| GW10494 | Regal Wine | 114.49 | LTSD |

Rugs - Braided Multicolor (Level Four)

4-foot half-round rugs made of 100% polypropylene. Reversible construction 48" x 31"

| Construction | 40 AJI. | | |
|--------------|---------|----------|------|
| GW10692 | Green | \$149.00 | LTSD |
| GW10694 | Beige | 149.00 | LTSD |

Rugs - Vista

01/25

30" x 50" Rectangular 100% olefin. For lodges, cabins and dens. Nature scenes and southwest designs.

| GW11043 Desert Beige \$149.00 LTSD |
|------------------------------------|
|------------------------------------|

| Rugs - Flam | e | | |
|--------------|-----------------------|---------|---------|
| 100% Polyest | er, approx. 48" x 27" | | |
| Item No. | Description | Retail | Stocked |
| GW10703 | Crimson | \$89.00 | LTSD |

Condar

Fireplace Accessories



Half Kettle Humidifier A decorative and useful touch for the hearth. Helping to supply much needed moisture to dry winter air, this half-kettle fits snugly on the narrow ledge of any fireplace insert as it measures only 4" deep and holds over 2 quarts of water. The Half Kettle is crafted of hand-cast aluminum rather than cheaper cast-iron, and will never rust or corrode. Packaged in a sturdy gift box.

| Item No. | Description | Pkg. | Wt. | Retail | Stocked |
|----------|--|------|--------|----------|---------|
| CDHKB | Classic Black Half Kettle, Brass Handle | 6 | 4 lbs. | \$212.99 | Υ |
| CDHKBC | Half Kettle Steamer, Matte Black with Chrome handle | | | 212.99 | N |
| CDHKBI | Half Kettle Steamer, Alumina Blue with Chrome Handle | | | 212.99 | Υ |

Stove Scents

Add wonderful aromas to the air by adding 4-6 drops of Stove Scents to a stovetop steamer and let the steam gently perfume the air. For gas, oil or pellet stoves, simply apply a few drops directly on the clay Stove Stone and lay on top of the appliance. Oils are one fluid ounce per bottle. Sold in case quantities only.

| CDSC | Counter Display | 1 | 6 lbs. | \$292.99 | LTSD | | | |
|--------|--|----|--------|----------|------|--|--|--|
| | Contains 4 bottles of Carolina Breeze, Serenade, Winter Garland and Spice Cake and 8 scent stones; refillable. | | | | | | | |
| CDSC12 | Scent Stones Refill | 12 | 3 lbs. | 147.99 | LTSD | | | |
| CDSCCB | Carolina Breeze Oil | 16 | 3 lbs. | 147.99 | N | | | |
| CDSCSC | Spice Cake Oil | 16 | 3 lbs. | 147.99 | Υ | | | |
| CDSCSR | Serenade Oil | 16 | 3 lbs. | 147.99 | LTSD | | | |

| Holiday Sc | ents | | | | |
|------------|--|------|--------|----------|---------|
| CDSCHW | Holiday Welcome Oil | 16 | 3 lbs. | \$147.99 | N |
| Screens | | | | | |
| Item No. | Description | Pkg. | Wt. | Retail | Stocked |
| CD918 | 18"Hx24"W Satin Black Screen Panels w/Rings (Pair) | 1 | - | \$72.99 | N |
| CD920 | 20"Hx24"W Satin Black Screen Panels w/Rings (Pair) | 1 | - | 81.99 | N |
| CD922 | 22"Hx24"W Satin Black Screen Panels w/Rings (Pair) | 1 | - | 81.99 | N |
| CD924 | 24"Hx24"W Satin Black Screen Panels w/Rings (Pair) | 1 | - | 89.99 | N |
| CD966 | Screen Pulls (Rings Only) - Satin Black | 1 | - | 9.29 | TBD |



Polished Aluminum Half Kettle, Black Handle

200

700

600

Fireplace Accessories

Liberty Foundry

Fireplace Grates

Company, Inc.

Cast Iron Franklin Fireplace Grates

3-year warranty. The Franklin Collection fireplace grates are one piece, flat bottom, basket style grates for use in small fireplaces and Franklin stoves. The heavy-duty cast iron construction keeps logs where they belong so your fire burns neatly, safely and more efficiently and allows air to reach the logs from all angles.

| Height | Width | Depth | Back | Wt. | Retail | Stocked |
|--------|--------|------------|----------------|------------------------|--------------------------------|---|
| 5-1/4" | 22" | 12" | 18-1/2" | 20 lbs. | \$220.99 | Υ |
| 5-3/4" | 27" | 12" | 22" | 23 lbs. | 246.99 | Υ |
| | 5-1/4" | 5-1/4" 22" | 5-1/4" 22" 12" | 5-1/4" 22" 12" 18-1/2" | 5-1/4" 22" 12" 18-1/2" 20 lbs. | 5-1/4" 22" 12" 18-1/2" 20 lbs. \$220.99 |



LFG27

Cast Iron Saf-T-Grates

A unique self-feeding curved body keeps hot embers and logs from rolling for a carefree fire. Numerous holes allow the fire to breathe while preventing hot embers from falling into ash. Each leg is adjustable, preventing the grate from rocking on uneven hearth floors.

| Item No. | Description | Front | Back | Depth | Wt. | Retail | Stocked |
|----------|----------------------|---------|------|----------|---------|----------|---------|
| HCGT18BX | Zero Clearance Grate | 18" | 14" | 12" | 22 lbs. | \$236.99 | Ν |
| HCGT22BX | Standard Grate | 22-1/2" | 18" | 16 -1/2" | 32 lbs. | 273.99 | N |



LFGT22

G200 Series Steel Grates

One piece 5/8" solid steel bar construction, keeps logs where they belong so your fire burns neatly, safely and more efficiently

| Item No. | Description | Front | Back | Depth | Wt. | Retail | Stocked |
|----------|------------------------|-------|------|-------|---------|----------|---------|
| HCG20018 | (HCG20018BX) 18" Grate | 18" | 12" | 12" | 10 lbs. | \$169.99 | Υ |
| HCG20024 | (HCG20024BX) 24" Grate | 24" | 21" | 15" | 15 lbs. | 188.99 | Υ |
| HCG20027 | (HCG20027BX) 27" Grate | 27" | 24" | 15" | 16 lbs. | 206.99 | Υ |
| HCG20030 | (HCG20030BX) 30" Grate | 30" | 27" | 15" | 20 lbs. | 223.99 | Υ |



G200 Series

Fireplace Accessories

Empire

Vent Free Infrared and Blue Flame Heaters



| Empire Vent Free Infrared Heaters - White | | | | | | | | | |
|--|---|-------------|--------------|---------|--|--|--|--|--|
| Does not require electricity, operates in power outage ~ Made in the USA ~ Includes barrier grid ~ Stands may not be used in bedroom | | | | | | | | | |
| installations | | | | | | | | | |
| Item Code | Item Name | Ship Weight | Retail Price | Stocked | | | | | |
| EHSR6WLP | Manual 1-Heat Setting, 6,000 BTU's, White, LP | 18 lbs. | \$ 499.00 | N | | | | | |
| EHSR6WNAT | Manual 1-Heat Setting, 6,000 BTU's, White, NG | 18 lbs. | \$ 499.00 | N | | | | | |
| EHSR10WLP | Manual 1-Heat Setting, 10,000 BTU's, White, LP | 18 lbs. | \$ 499.00 | N | | | | | |
| EHSR10WNAT | Manual 1-Heat Setting, 10,000 BTU's, White, NG | 18 lbs. | \$ 499.00 | N | | | | | |
| EHSR10TWLP | Hydraulic Thermostat, 10,000 BTU's, White, LP | 18 lbs. | \$ 629.00 | Υ | | | | | |
| EHSR10TWNAT | Hydraulic Thermostat, 10,000 BTU's, White, NG | 18 lbs. | \$ 629.00 | N | | | | | |
| EHSR18WLP | Manual 3-Heat Settings, 18,000 BTU's, White, LP | 27 lbs. | \$ 619.00 | N | | | | | |
| EHSR18WNAT | Manual 3-Heat Settings, 18,000 BTU's, White, NG | 27 lbs. | \$ 619.00 | N | | | | | |
| EHSR18TWLP | Hydraulic Thermostat, 18,000 BTU's, White, LP | 27 lbs. | \$ 779.00 | Υ | | | | | |
| EHSR18TWNAT | Hydraulic Thermostat, 18,000 BTU's, White, NG | 27 lbs. | \$ 779.00 | N | | | | | |
| EHSR30WLP | Manual 3-Heat Settings, 30,000 BTU's, White, LP | 36 lbs. | \$ 799.00 | N | | | | | |
| EHSR30WNAT | Manual 3-Heat Settings, 30,000 BTU's, White, NG | 36 lbs. | \$ 799.00 | N | | | | | |
| EHSR30TWLP | Hydraulic Thermostat, 30,000 BTU's, White, LP | 36 lbs. | \$ 1,009.00 | Υ | | | | | |
| EHSR30TWNAT | Hydraulic Thermostat, 30,000 BTU's, White, NG | 36 lbs. | \$ 1,009.00 | N | | | | | |
| Accessories | | | | | | | | | |
| Stands may not be t | used in bedroom installations | | | | | | | | |
| EHSRB18W | Blower, White, Fits SR18 | 4 lbs. | \$ 184.00 | N | | | | | |
| EHSRB18TW | Blower, Auto, White, fits SR18T, BF10, BF20 | 4 lbs. | \$ 189.00 | Υ | | | | | |
| EHSRB30W | Blower, White, Fits SR30 | 4 lbs. | \$ 184.00 | N | | | | | |
| EHSRB30TW | Blower, Auto, White, fits SR30, BF30 | 4 lbs. | \$ 189.00 | Υ | | | | | |
| EHSRS10W | Stand, White, Fits SR6, SR10 | 3 lbs. | \$ 89.00 | Υ | | | | | |
| EHSRS18W | Stand, White, Fits SR18, BF10, BF20 | 3 lbs. | \$ 89.00 | Υ | | | | | |
| EHSRS30W | Stand, White, Fits SR30, BF30 | 3 lbs. | \$ 89.00 | Υ | | | | | |

| Empire Vent Free Blue Flame Heaters - White | | | | | | | | | | | |
|---|--|-------------|---------------------|---------|--|--|--|--|--|--|--|
| Does not requi | Does not require electricity, operates in power outage ~ Made in the USA ~ Includes barrier screen ~ Stands may not be used in | | | | | | | | | | |
| | bedroom installations | | | | | | | | | | |
| Item Code | Item Name | Ship Weight | Retail Price | Stocked | | | | | | | |
| EHBF10WLP | Modulating Hydraulic Thermostat, 10,000 BTU's, Barrier, White, LP | 29 lbs. | \$ 659.00 | N | | | | | | | |
| EHBF10WNAT | Modulating Hydraulic Thermostat, 10,000 BTU's, Barrier, White, NG | 29 lbs. | \$ 659.00 | N | | | | | | | |
| EHBF20WLP | Modulating Hydraulic Thermostat, 20,000 BTU's, Barrier, White, LP | 29 lbs. | \$ 699.00 | N | | | | | | | |
| EHBF20WNAT | Modulating Hydraulic Thermostat, 20,000 BTU's, Barrier, White, NG | 29 lbs. | \$ 699.00 | N | | | | | | | |
| EHBF30WLP | Modulating Hydraulic Thermostat, 30,000 BTU's, Barrier, White, LP | 38 lbs. | \$ 809.00 | N | | | | | | | |
| EHBF30WNAT | Modulating Hydraulic Thermostat, 30,000 BTU's, Barrier, White, NG | 38 lbs. | \$ 809.00 | N | | | | | | | |
| Accessories | | | | | | | | | | | |
| Stands may not be t | used in bedroom installations | | | | | | | | | | |
| EHSRB18TW | Blower, Auto, White, Fits SR18T, BF10, BF20 | 4 lbs. | \$ 189.00 | Υ | | | | | | | |
| EHSRB30TW | Blower, Auto, White, Fits SR30, BF30 | 4 lbs. | \$ 189.00 | Υ | | | | | | | |
| EHSRS18W | Stand, White, Fits SR18, BF10, BF20 | 3 lbs. | \$ 89.00 | Υ | | | | | | | |
| EHSRS30W | Stand, White, Fits SR30, BF30 | 3 lbs. | \$ 89.00 | Υ | | | | | | | |

Fireplace Accessories

Empire Direct Vent Wall Furnaces

| High Efficient Direct Vent Wall Furnaces | | | | | | | | | | |
|--|--|-------------|--------------|---------|--|--|--|--|--|--|
| | Made in the USA $^{\sim}$ Includes standard vent terminal for walls up to 10" thick and conversion kit | | | | | | | | | |
| Item Code | Item Name | Ship Weight | Retail Price | Stocked | | | | | | |
| EHDV20ELP | High Efficient, Electronic Ignition, 20,000 BTU's, LP | 126 lbs. | \$ 3,125.00 | N | | | | | | |
| EHDV20ENAT | High Efficient, Electronic Ignition, 20,000 BTU's, NG | 126 lbs. | \$ 3,125.00 | N | | | | | | |
| EHDV40ELP | High Efficient, Electronic Ignition, 40,000 BTU's, LP | 135 lbs. | \$ 3,859.00 | N | | | | | | |
| EHDV40ENAT | High Efficient, Electronic Ignition, 40,000 BTU's, NG | 135 lbs. | \$ 3,859.00 | N | | | | | | |
| EHDV55ELP | High Efficient, Electronic Ignition, 55,000 BTU's, LP | 142 lbs. | \$ 4,489.00 | N | | | | | | |
| EHDV55ENAT | High Efficient, Electronic Ignition, 55,000 BTU's, NG | 141 lbs. | \$ 4,489.00 | N | | | | | | |
| Accessories | | | | | | | | | | |
| EHT24V | Wall Thermostat, 24 V | 1 lbs. | \$ 38.00 | N | | | | | | |
| EHTRW | Wall Thermostat, Wireless | 2 lbs. | \$ 249.00 | N | | | | | | |
| EHTDV1 | Wall Thermostat, Digital | 1 lbs. | \$ 134.00 | N | | | | | | |
| EHDVE1 | Intake/Exhaust Extension Kit (54" Kit w/ 2 Elbows, for Extended Vent Runs), Fits DV20E, DV40E | 5 lbs. | \$ 522.00 | N | | | | | | |
| EHDVE2 | Intake/Exhaust Extension Kit (54" Kit w/ No Elbows, for Extended Vent Runs), Fits DV20E, DV40E | 5 lbs. | \$ 368.00 | N | | | | | | |
| EHDVT2 | Extended Vent Termination (for Walls up to 32" Thick), Fits DV20E, DV40E, DV55E | 11 lbs. | \$ 385.00 | N | | | | | | |
| EHDVP1 | Floor Pad, 36 x 14 inches | 10 lbs. | \$ 104.00 | N | | | | | | |

| | : Wall Furnaces | | | | | | | | | |
|--|---|-------------|--------------|--------|--|--|--|--|--|--|
| Made in the USA ~ Does not require electricity, operates in a power outage ~ Thermostat not included | | | | | | | | | | |
| Item Code | Item Name | Ship Weight | Retail Price | Stocke | | | | | | |
| EHDV210SGXLP | MV w/o Thermostat, 10,000 BTU's, LP | 40 lbs. | \$ 1,239.00 | N | | | | | | |
| EHDV210SGXNAT | MV w/o Thermostat, 10,000 BTU's, NG | 40 lbs. | \$ 1,239.00 | N | | | | | | |
| EHDV215SGXLP | MV w/o Thermostat, 15,000 BTU's, LP | 50 lbs. | \$ 1,399.00 | Υ | | | | | | |
| EHDV215SGXNAT | MV w/o Thermostat, 15,000 BTU's, NG | 50 lbs. | \$ 1,399.00 | N | | | | | | |
| Accessories | | | | | | | | | | |
| EHTMV | Wall Thermostat, Reed Switch | 2 lbs. | \$ 45.00 | N | | | | | | |
| EHTRW | Wall Thermostat, Wireless | 2 lbs. | \$ 249.00 | N | | | | | | |
| EHTDV1 | Wall Thermostat, Digital | 1 lbs. | \$ 134.00 | N | | | | | | |
| EHDVB1 | Blower, Auto | 5 lbs. | \$ 314.00 | Υ | | | | | | |
| EHVSK1 | Slim-Line Vent Kit for Vinyl Siding Horizontal, Includes Outside Wall Plate with Vent Shield, for DV210/215 | 2.5 lbs. | \$ 63.00 | N | | | | | | |
| EHDV822 | Vinyl Siding Vent Kit for Empire Round Vent Kit | 5 lbs. | \$ 109.00 | N | | | | | | |
| Conversion Kit f | or DV210SGX | | | | | | | | | |
| EH17080 | NG to LP | 1 lbs. | \$ 96.00 | N | | | | | | |
| EH17081 | LP to NG | 1 lbs. | \$ 96.00 | N | | | | | | |
| Conversion Kit f | or DV215SGX | | | | | | | | | |
| EH17082 | NG to LP | 1 lbs. | \$ 96.00 | N | | | | | | |
| EH17083 | LP to NG | 1 lbs. | \$ 96.00 | N | | | | | | |

600

Empire
Direct Vent Wall Furnaces & Vinyl Siding Kits



| Direct Vent Wall Furnaces | | | | | | | | | | |
|---------------------------|---|-------------|--------------|---------|--|--|--|--|--|--|
| | Made in the USA ~ Does not require electricity, operates in a power outage ~ Thermostat included | | | | | | | | | |
| Item Code | Item Name | Ship Weight | Retail Price | Stocked | | | | | | |
| EHDV25SGLP | MV w/Thermostat, 25,000 BTU's, LP | 93 lbs. | \$ 1,729.00 | Υ | | | | | | |
| EHDV25SGNAT | MV w/Thermostat, 25,000 BTU's, NG | 91 lbs. | \$ 1,729.00 | N | | | | | | |
| EHDV35SGLP | MV w/Thermostat, 35,000 BTU's, LP | 96 lbs. | \$ 1,869.00 | Υ | | | | | | |
| EHDV35SGNAT | MV w/Thermostat, 35,000 BTU's, NG | 94 lbs. | \$ 1,869.00 | N | | | | | | |
| Accessories | | | | | | | | | | |
| EHTMV | Wall Thermostat, Reed Switch | 2 lbs. | \$ 45.00 | N | | | | | | |
| EHTRW | Wall Thermostat, Wireless | 2 lbs. | \$ 249.00 | N | | | | | | |
| EHTDV1 | Wall Thermostat, Digital | 1 lbs. | \$ 134.00 | N | | | | | | |
| EHDRB1 | Blower, Auto | 8 lbs. | \$ 309.00 | Υ | | | | | | |
| EHVSK2 | Slim-Line Vent Kit for Vinyl Siding Horizontal, Includes Outside Wall Plate with Vent Shield, for DV25/35, DVC35/55 | 4 lbs. | \$ 63.00 | N | | | | | | |
| EHDV822 | Vinyl Siding Vent Kit for Empire Round Vent Kit | 5 lbs. | \$ 109.00 | N | | | | | | |
| Conversion Kit fo | or DV25 | | | | | | | | | |
| EH17084 | NG to LP | 1 lbs. | \$ 96.00 | N | | | | | | |
| EH17085 | LP to NG | 1 lbs. | \$ 96.00 | N | | | | | | |
| Conversion Kit fo | or DV35 | | | | | | | | | |
| EH17086 | NG to LP | 1 lbs. | \$ 96.00 | N | | | | | | |
| EH17087 | LP to NG | 1 lbs. | \$ 96.00 | N | | | | | | |

| Vinyl Sidi | ng Kits and Vent Extension Kits | | | | | | | | |
|----------------------|---|-------------|--------------|---------|--|--|--|--|--|
| Item Code | Item Name | Ship Weight | Retail Price | Stocked | | | | | |
| EHVSK1 | Slim-Line Vent Kit for Vinyl Siding Horizontal, Includes Outside Wall Plate with Vent Shield, for DV210/215 | 2.5 lbs. | \$ 63.00 | N | | | | | |
| EHVSK2 | Slim-Line Vent Kit for Vinyl Siding Horizontal, Includes Outside Wall Plate with Vent Shield, for DV25/35, DVC35/55 | 4 lbs. | \$ 63.00 | N | | | | | |
| EHDV822 | Vinyl Siding Vent Kit for Empire Round Vent Kit | 5 lbs. | \$ 109.00 | N | | | | | |
| Extension Kit | s DV215SGX | | | | | | | | |
| EHTH357 | Vent Extension Kit for Walls 13" to 19" for DV215NAT | 1 lbs. | \$ 36.00 | N | | | | | |
| EHTH358 | Vent Extension Kit for Walls 13" to 19" for DV215LP | 2 lbs. | \$ 48.00 | N | | | | | |
| Extension Kit | Extension Kits DV35SGX | | | | | | | | |
| EHDV983 | Vent Extension Kit for Walls 13" to 19" for DV35NAT | 1 lbs. | \$ 73.00 | N | | | | | |
| EHDV984 | Vent Extension Kit for Walls 13" to 19" for DV35LP | 1 lbs. | \$ 73.00 | N | | | | | |

400

700

600

Fireplace Accessories

Empire

Direct Vent Counterflow Wall Furnaces



| Direct Vent Counterflow Wall Furnaces | | | | | |
|---------------------------------------|---|-------------|--------------|---------|--|
| | Thermostat not included ~ Made in the USA | | | | |
| Item Code | Item Name | Ship Weight | Retail Price | Stocked | |
| EHDVC35SPPXLP | 24V System w/o Thermostat, 35,000 BTU's/Standing Pilot, LP | 107 lbs. | \$ 2,469.00 | N | |
| EHDVC35SPPXNAT | 24V System w/o Thermostat, 35,000 BTU's/Standing Pilot, NG | 107 lbs. | \$ 2,469.00 | N | |
| EHDVC35IPXLP | 24V System w/o Thermostat, 35,000 BTU's/Electronic Pilot, LP | 107 lbs. | \$ 2,949.00 | N | |
| EHDVC35IPXNAT | 24V System w/o Thermostat, 35,000 BTU's/Electronic Pilot, NG | 107 lbs. | \$ 2,949.00 | N | |
| EHDVC55SPPXLP | 24V System w/o Thermostat, 55,000 BTU's/Standing Pilot, LP | 123 lbs. | \$ 2,769.00 | N | |
| EHDVC55SPPXNAT | 24V System w/o Thermostat, 55,000 BTU's/Standing Pilot, NG | 123 lbs. | \$ 2,769.00 | N | |
| EHDVC55IPXLP | 24V System w/o Thermostat, 55,000 BTU's/Electronic Pilot, LP | 123 lbs. | \$ 3,329.00 | N | |
| EHDVC55IPXNAT | 24V System w/o Thermostat, 55,000 BTU's/Electronic Pilot, NG | 123 lbs. | \$ 3,329.00 | N | |
| Accessories | | | | | |
| EHTRW | Wall Thermostat, Wireless | 2 lbs. | \$ 249.00 | N | |
| EHTDV1 | Wall Thermostat, Digital | 1 lbs. | \$ 134.00 | N | |
| EHT24V | Wall Thermostat, 24 V | 1 lbs. | \$ 38.00 | N | |
| EHSOR1 | Side Outlet Register | 2 lbs. | \$ 164.00 | N | |
| EHSOK1 | 10-in. Side Outlet Kit | 7 lbs. | \$ 184.00 | N | |
| EHVSK2 | Slim-Line Vent Kit for Vinyl Siding Horizontal, Includes Outside Wall Plate | 4 lbs. | \$ 63.00 | N | |
| ENVSKZ | with Vent Shield, for DV25/35, DVC35/55 | 4 105. | \$ 63.00 | IN | |
| EHDV822 | Vinyl Siding Vent Kit for Empire Round Vent Kit | 5 lbs. | \$ 109.00 | N | |
| Conversion Kit fo | or DVC35SPPX | | | | |
| EHDV1344 | NG to LP | 1 lbs. | \$ 209.00 | N | |
| EHDV1346 | LP to NG | 1 lbs. | \$ 204.00 | N | |
| Conversion Kit fo | or DVC35IPX | | | | |
| EHDV1348 | NG to LP | 1 lbs. | \$ 404.00 | N | |
| EHDV1350 | LP to NG | 1 lbs. | \$ 499.00 | N | |
| Conversion Kit fo | Conversion Kit for DVC55SPPX | | | | |
| EH682270 | NG to LP | 1 lbs. | \$ 219.00 | N | |
| EH682161 | LP to NG | 1 lbs. | \$ 269.00 | N | |
| Conversion Kit fo | or DVC55IPX | | | | |
| EH682269 | NG to LP | 1 lbs. | \$ 209.00 | N | |
| EH682160 | LP to NG | 1 lbs. | \$ 269.00 | N | |

Empire
B-Vent Counterflow Wall Furnaces



| | Thermostat not included ~ Made in the USA | | | |
|-------------------|--|-------------|--------------|--------|
| Item Code | Item Name | Ship Weight | Retail Price | Stocke |
| EHFAW40SPPXLP | 24V System w/o Thermostat, 40,000 BTU's/Standing Pilot, LP | 110 lbs. | \$ 2,149.00 | N |
| EHFAW40SPPXNAT | 24V System w/o Thermostat, 40,000 BTU's/Standing Pilot, NG | 110 lbs. | \$ 2,149.00 | N |
| EHFAW40IPXLP | 24V System w/o Thermostat, 40,000 BTU's/Electronic Pilot, LP | 110 lbs. | \$ 2,659.00 | N |
| EHFAW40IPXNAT | 24V System w/o Thermostat, 40,000 BTU's/Electronic Pilot, NG | 110 lbs. | \$ 2,659.00 | N |
| EHFAW55SPPXLP | 24V System w/o Thermostat, 55,000 BTU's/Standing Pilot, LP | 135 lbs. | \$ 2,479.00 | N |
| EHFAW55SPPXNAT | 24V System w/o Thermostat, 55,000 BTU's/Standing Pilot, NG | 135 lbs. | \$ 2,479.00 | N |
| EHFAW55IPXLP | 24V System w/o Thermostat, 55,000 BTU's/Electronic Pilot, LP | 135 lbs. | \$ 3,019.00 | N |
| EHFAW55IPXNAT | 24V System w/o Thermostat, 55,000 BTU's/Electronic Pilot, NG | 135 lbs. | \$ 3,019.00 | N |
| Accessories | | | | |
| EHTRW | Wall Thermostat, Wireless | 2 lbs. | \$ 249.00 | N |
| EHTDV1 | Wall Thermostat, Digital | 1 lbs. | \$ 134.00 | N |
| EHT24V | Wall Thermostat, 24 V | 1 lbs. | \$ 38.00 | N |
| EHSOR1 | Side Outlet Register | 2 lbs. | \$ 164.00 | N |
| EHSOK1 | Side Outlet Kit, 10-in. | 7 lbs. | \$ 184.00 | N |
| EHROK1 | 10-in. Rear Outlet Kit | 9 lbs. | \$ 255.00 | N |
| EHFVE24DB | Vent Enclosure, 24-in., fits FAW40 | #N/A | \$ 154.00 | N |
| EHFVE34DB | Vent Enclosure, 34-in., fits FAW40 | #N/A | \$ 164.00 | N |
| EHFVE46DB | Vent Enclosure, 46-in., fits FAW40 | #N/A | \$ 184.00 | N |
| EHDV651DB | Vent Enclosure 14-in., fits FAW55 | #N/A | \$ 164.00 | N |
| EHDV665DB | Vent Enclosure 24-in., fits FAW55 | #N/A | \$ 174.00 | N |
| EHDV666DB | Vent Enclosure 36-in., fits FAW55 | #N/A | \$ 174.00 | N |
| EHDV648DBF | Oval-to-Round Flue Adapter - Double Wall, fits FAW40 | 3 lbs. | \$ 214.00 | N |
| EHDV648DBD | Oval-to-Round Flue Adapter - Double Wall, fits FAW55 | 3 lbs. | \$ 214.00 | N |
| Conversion Kit fo | r FAW40SPPX | | | |
| EHDV1345 | NG to LP | 1 lbs. | \$ 209.00 | N |
| EHDV1347 | LP to NG | 1 lbs. | \$ 209.00 | |
| Conversion Kit fo | r FAW40IPX | | | |
| EHDV1349 | NG to LP | 1 lbs. | \$ 409.00 | N |
| HDV1351 | LP to NG | 1 lbs. | \$ 489.00 | N |
| Conversion Kit fo | r FAW55SPPX | | | |
| EH682270 | NG to LP | 1 lbs. | \$ 219.00 | N |
| EH682161 | LP to NG | 1 lbs. | \$ 269.00 | |
| Conversion Kit fo | | | | |
| H682269 | NG to LP | 1 lbs. | \$ 209.00 | N |
| H682160 | LP to NG | 1 lbs. | \$ 269.00 | |

Fireplace Accessories

Empire B-Vent Gravity Wall Furnaces

EMPIRE

| B-Vent Gravity Wall Furnaces | | | | | | |
|------------------------------|--|-----------------|-------|------------|---------|--|
| Tł | nermostat not included ~ Made in the USA ~ Does not require electricity, opera | ates in power o | outag | ge | | |
| Item Code | Item Name | Ship Weight | Re | tail Price | Stocked | |
| EHGWT25WLP | MV, 25,000 BTU's, White, LP | 75 lbs. | \$ | 1,209.00 | N | |
| EHGWT25WNAT | MV, 25,000 BTU's, White, NG | 75 lbs. | \$ | 1,209.00 | N | |
| EHGWT35WLP | MV, 35,000 BTU's, White, LP | 81 lbs. | \$ | 1,309.00 | N | |
| EHGWT35WNAT | MV, 35,000 BTU's, White, NG | 81 lbs. | \$ | 1,309.00 | N | |
| EHGWT50WLP | MV, 50,000 BTU's, White, LP | 131 lbs. | \$ | 1,759.00 | N | |
| EHGWT50WNAT | MV, 50,000 BTU's, White, NG | 131 lbs. | \$ | 1,759.00 | N | |
| Accessories | | | | | | |
| EHTMV | Wall Thermostat, Reed Switch | 2 lbs. | \$ | 45.00 | N | |
| EHTRW | Wall Thermostat, Wireless | 2 lbs. | \$ | 249.00 | N | |
| EHTDV1 | Wall Thermostat, Digital | 1 lbs. | \$ | 134.00 | N | |
| EHGWRBT | Remote Bulb Thermostat | 1 lbs. | \$ | 199.00 | N | |
| EHGWTB2W | Blower, Auto, White | 8 lbs. | \$ | 439.00 | N | |
| EHGWTH2535W | Header, White, (Included with Furnace), Fits GWT25W, GWT35W | 2 lbs. | \$ | 67.00 | N | |
| EHGWTH50W | Header, White, (Included with Furnace), Fits GWT50W | 4 lbs. | \$ | 73.00 | N | |
| EHGWTR1W | Rear Register Kit, White, Fits GWT25W, GWT35W | 5 lbs. | \$ | 214.00 | N | |
| EHGWTW2W | Out-of-Wall Installation Kit, White, Fits GWT25W, GWT35W | 23 lbs. | \$ | 459.00 | N | |
| Conversion Kit fo | or GWT25W | | | | | |
| EH17088 | NG to LP | 1 lbs. | \$ | 96.00 | N | |
| EH17089 | LP to NG | 1 lbs. | \$ | 96.00 | N | |
| Conversion Kit fo | or GWT35W | | | | | |
| EH17090 | NG to LP | 1 lbs. | \$ | 96.00 | N | |
| EH17091 | LP to NG | 1 lbs. | \$ | 96.00 | N | |
| Conversion Kit fo | or GWT50W | | | | | |
| EH17092 | NG to LP | 1 lbs. | \$ | 96.00 | N | |
| EH17093 | LP to NG | 1 lbs. | \$ | 96.00 | N | |

| 5.11 . 6 | | | | | | |
|--|--|-------------|---------------------|---------|--|--|
| B-Vent Gr | avity Wall Furnaces | | | | | |
| Includes hydraulic thermostat ~ Made in the USA ~ Does not require electricity, operates in power outage | | | | | | |
| Item Code | Item Name | Ship Weight | Retail Price | Stocked | | |
| EHRH25LP | Console, Hydraulic Thermostat, 25,000 BTU's/Standing Pilot, LP | 88 lbs. | \$ 1,459.00 | N | | |
| EHRH25NAT | Console, Hydraulic Thermostat, 25,000 BTU's/Standing Pilot, NG | 88 lbs. | \$ 1,459.00 | N | | |
| EHRH35LP | Console, Hydraulic Thermostat, 35,000 BTU's/Standing Pilot, LP | 88 lbs. | \$ 1,589.00 | N | | |
| EHRH35NAT | Console, Hydraulic Thermostat, 35,000 BTU's/Standing Pilot, NG | 88 lbs. | \$ 1,589.00 | N | | |
| Accessories | | | | | | |
| EHDRB1 | Blower, Auto | 8 lbs. | \$ 309.00 | Υ | | |
| EHDVP1 | Floor Pad, 36 x 14 inches | 10 lbs. | \$ 104.00 | N | | |
| Conversion Kit | t for RH25 | | | | | |
| EH33728 | NG to LP | 1 lbs. | \$ 64.00 | N | | |
| EH33730 | LP to NG | 1 lbs. | \$ 64.00 | N | | |
| Conversion Kit | Conversion Kit for RH35 | | | | | |
| EH33729 | NG to LP | 1 lbs. | \$ 64.00 | N | | |
| EH33731 | LP to NG | 1 lbs. | \$ 64.00 | N | | |

Empire
B-Vent Visual Flame Room Heaters



900

800

| R-Vent Vis | ual Flame Room Heaters | | | |
|------------------------|--|----------------|--------------|---------|
| | cludes hydraulic thermostat ~ Made in the USA ~ Does not require electricity, op | erates in powe | er outage | |
| | oom Heaters with Blowers | | | |
| Item Code | Item Name | Ship Weight | Retail Price | Stocked |
| EHRH50BLP | Visual Flame, Hydraulic Thermostat Blower, 50,000 BTU's, LP | 124 lbs. | \$ 2,369.00 | N |
| EHRH50BNAT | Visual Flame, Hydraulic Thermostat Blower, 50,000 BTU's, NG | 124 lbs. | \$ 2,369.00 | N |
| EHRH65BLP | Visual Flame, Hydraulic Thermostat, Standing Pilot, Blower, 65,000 BTU's, LP | 142 lbs. | \$ 2,579.00 | N |
| EHRH65BNAT | Visual Flame, Hydraulic Thermostat, Standing Pilot, Blower, 65,000 BTU's, NG | 142 lbs. | \$ 2,579.00 | N |
| Closed Front R | oom Heaters | | | |
| EHRH50CLP | Closed Front, Hydraulic Thermostat, Standing Pilot, 50,000 BTU's, LP | 124 lbs. | \$ 1,679.00 | N |
| EHRH50CNAT | Closed Front, Hydraulic Thermostat, Standing Pilot, 50,000 BTU's, NG | 124 lbs. | \$ 1,679.00 | N |
| EHRH65CLP | Closed Front, Hydraulic Thermostat, Standing Pilot, 65,000 BTU's, LP | 142 lbs. | \$ 1,859.00 | N |
| EHRH65CNAT | Closed Front, Hydraulic Thermostat, Standing Pilot, 65,000 BTU's, NG | 142 lbs. | \$ 1,859.00 | N |
| Closed Front Re | oom Heaters with Blowers | | | |
| EHRH50CBLP | Closed Front w/Blower, Hydraulic Thermostat, Standing Pilot, 50,000 BTU's, LP | 124 lbs. | \$ 1,949.00 | N |
| EHRH50CBNAT | Closed Front w/Blower, Hydraulic Thermostat, Standing Pilot, 50,000 BTU's, NG | 124 lbs. | \$ 1,949.00 | N |
| EHRH65CBLP | Closed Front w/Blower, Hydraulic Thermostat, Standing Pilot, 65,000 BTU's, LP | 142 lbs. | \$ 2,129.00 | N |
| EHRH65CBNAT | Closed Front w/Blower, Hydraulic Thermostat, Standing Pilot, 65,000 BTU's, NG | 142 lbs. | \$ 2,129.00 | N |
| Accessories | | | | |
| EHFRB3 | Blower, Auto | 10 lbs. | \$ 289.00 | N |
| EHRAD8 | Radiants & Supports, Fits RH50B, RH65B | 12 lbs. | \$ 334.00 | N |
| EHRHL2 | Log Kit, Fits RH50B, RH65B | 6.4 lbs. | \$ 124.00 | N |
| EHRH425 | Floor Pad 36 x 21, Fits RH50 (All); RH65 (All) | 10 lbs. | \$ 149.00 | N |
| Conversion Kit | for RH50 | | | |
| EH33724 | NG to LP | 1 lbs. | \$ 64.00 | N |
| EH33726 | LP to NG | 1 lbs. | \$ 64.00 | N |
| Conversion Kit | for RH65 | | | |
| EH33725 | (EH44496) NG to LP | 1 lbs. | \$ 64.00 | N |
| EH33727 | LP to NG | 1 lbs. | \$ 64.00 | N |

Empire
B-Vent Floor Furnaces



| B-Vent Flo | B-Vent Floor Furnaces | | | | | | |
|-----------------------|---|-----------------|------|------------|---------|--|--|
| | Thermostat not included ~ Does not require electricity, operates in a power out | age ~ Made in t | he L | JSA | | | |
| Item Code | Item Name | Ship Weight | Re | tail Price | Stocked | | |
| EH3588XLP | MV System w/o Thermostat, 32,500 BTU's LIMITED TO STOCK ON HAND | 103 lbs. | \$ | 2,349.00 | N | | |
| EH3588XNAT | MV System w/o Thermostat, 32,500 BTU's LIMITED TO STOCK ON HAND | 103 lbs. | \$ | 2,349.00 | N | | |
| EH5088XLP | MV System w/o Thermostat, 45,000 BTU's LIMITED TO STOCK ON HAND | 116 lbs. | \$ | 2,465.00 | N | | |
| EH5088XNAT | MV System w/o Thermostat, 45,000 BTU's LIMITED TO STOCK ON HAND | 116 lbs. | \$ | 2,465.00 | N | | |
| EH7088XLP | MV System w/o Thermostat, 65,000 BTU's LIMITED TO STOCK ON HAND | 138 lbs. | \$ | 2,835.00 | N | | |
| EH7088XNAT | MV System w/o Thermostat, 65,000 BTU's LIMITED TO STOCK ON HAND | 138 lbs. | \$ | 2,835.00 | N | | |
| Accessories | | | | | | | |
| EHTMV | Wall Thermostat, Reed Switch | 2 lbs. | \$ | 45.00 | N | | |
| EHTRW | Wall Thermostat, Wireless | 2 lbs. | \$ | 249.00 | N | | |
| EHTDV1 | Wall Thermostat, Digital | 1 lbs. | \$ | 134.00 | N | | |
| Conversion Kit | for 3588X | | | | | | |
| EH17094 | NG to LP | 1 lbs. | \$ | 106.00 | N | | |
| EH17095 | LP to NG | 1 lbs. | \$ | 106.00 | N | | |
| Conversion Kit | for 5088X | | | | | | |
| EH17096 | NG to LP | 1 lbs. | \$ | 106.00 | N | | |
| EH17097 | LP to NG | 1 lbs. | \$ | 106.00 | N | | |
| Conversion Kit | for 7088X | | | | | | |
| EH17098 | NG to LP | 1 lbs. | \$ | 106.00 | N | | |
| EH17099 | LP to NG | 1 lbs. | Ś | 106.00 | N | | |

Fireplaces, Inserts & Stoves

Section 700

| Page Number | Vendor | Product Sold Region | Publish onally Date |
|----------------|-----------|--|---------------------|
| | | Kingsman Freestanding Direct Vent Gas Stoves | |
| 703-704 | Kingsman | KFFDV200S | 06/24 |
| 705 | Kingsman | KFFDV350 | 06/24 |
| 706-707 | Kingsman | KFFDV451 | 06/24 |
| | | Kingsman Zero Clearance Direct Vent Gas Fireplaces | |
| 708-709 | Kingsman | KFZCV3622 | 06/24 |
| 710-711 | Kingsman | KFZCVRB3622 | 06/24 |
| 712-713 | Kingsman | KFZCVRB47 | 06/24 |
| 714-715 | Kingsman | KFZCVRB60 | 06/24 |
| 716-717 | Kingsman | KFZCVRB72 | 06/24 |
| 718-719 | Kingsman | KFHBZDV3624 | 06/24 |
| 720-721 | Kingsman | KFHBZDV3628 | 06/24 |
| 722-723 | Kingsman | KFHBZDV4224 | 06/24 |
| 724-725 | Kingsman | KFHBZDV4228 | 06/24 |
| 726-727 | Kingsman | KFBHZDV4736 | 06/24 |
| 728-729 | Kingsman | KFZCV34 | 06/24 |
| 730-731 | Kingsman | KFZCV34H | 06/24 |
| 732-733 | Kingsman | KFZCV39 | 06/24 |
| 734-735 | Kingsman | KFZCV39H | 06/24 |
| 736-737 | Kingsman | KFZCV42 | 06/24 |
| 738-739 | Kingsman | KFZCV42H | 06/24 |
| | | Kingsman Multi-Sided Direct Vent Fireplace | <u> </u> |
| 740 | Kingsman | KFMCVP42 | 06/24 |
| 741-742 | Kingsman | KFMCVP42H | 06/24 |
| 743-744 | Kingsman | KFMCVST42 | 06/24 |
| 745-746 | Kingsman | KFMCVST42H | 06/24 |
| Continued or | next page | | |











For same day shipping, place order by: 1pm (CO), 2pm (CA, WA) and 11am (MN, TX). Give us a call at 1-800-682-9722 Associated Energy Systems - Serving you with distribution centers in: Kent, WA | West Sacramento, CA | Denver, CO | Dallas, TX | Rogers, MN

Non-Stock Item Notice: Items marked non-stock must be ordered in case quantities

Fireplaces, Inserts & Stoves

Section 700

| Page Number | Vendor | Droduct | Sold Regionally | Publish Date |
|----------------|-------------|--------------------------------------|--------------------|-----------------|
| | | Kingsman Direct Vent Gas Inserts | | |
| 747-748 | Kingsman | KFIDV24 | | 06/24 |
| 749-750 | Kingsman | KFIDV26 | | 06/24 |
| 751-752 | Kingsman | KFIDV34 | | 06/24 |
| 753-754 | Kingsman | KFIDV44 | | 06/24 |
| | | Kingsman Venting Accessories | | |
| 755-757 | Kingsman | Venting Accessories | | 06/24 |
| | | True North Wood Stoves and Inserts | | |
| 759 | True North | TN10 Freestanding | 1 | 03/24 |
| 759 | True North | TN20 Freestanding | 1 | 03/24 |
| 759 | True North | TN25C Freestanding | 1 | 03/24 |
| 759 | True North | TN20 Insert | 1 | 03/24 |
| | | True North Gas Stoves | | |
| 760 | True North | TN24 Freestanding | 1 | 03/24 |
| | | True North Pellet Stoves and Inserts | | |
| 760 | True North | TN40 Freestanding | 1 | 03/24 |
| 760 | True North | TN40 Insert | 1 | 03/24 |
| | | Faber Gas Fireplaces | | |
| 761 | Faber | MatriX - SPECIAL ORDER ONLY | | 02/22 |
| 761 | Faber | Engage - SPECIAL ORDER ONLY | | 02/22 |
| | · | Plaza Gas Fireplaces | | |
| 762 | Plaza | Single Sided - SPECIAL ORDER ONLY | | 08/20 |
| 762 | Plaza | Double Sided - SPECIAL ORDER ONLY | | 08/20 |
| 763 | Plaza | Power Venting - SPECIAL ORDER ONLY | | 08/20 |
| | | Nectre Wood Appliances | | |
| 764 | Nectre | Wood Fired Ovens | | 02/22 |
| 764 | Nectre | Wood Stove | | 02/22 |
| Continued o | n next page | | | |

For same day shipping, place order by: 1pm (CO), 2pm (CA, WA) and 11am (MN, TX). Give us a call at 1-800-682-9722

Associated Energy Systems - Serving you with distribution centers in: Kent, WA | West Sacramento, CA | Denver, CO | Dallas, TX | Rogers, MN

Index

Fireplaces, Inserts & Stoves

Section 700

| Page Number | Vendor | Product Sold Regionally | Publish Date |
|----------------|--------|---|-----------------|
| | | Empire Vented Gas Products | |
| 765-766 | Empire | Rushmore 36 Fireplace | 03/24 |
| 767-768 | Empire | Rushmore 40 Fireplace | 03/24 |
| 769-770 | Empire | Rushmore 40 See Through Fireplace | 03/24 |
| 771-772 | Empire | Rushmore 50 Fireplace | 03/24 |
| 773 | Empire | McKinley 60 Linear Fireplace | 03/24 |
| 774-775 | Empire | Boulevard 48 Contemporary Fireplace | 03/24 |
| 776 | Empire | Boulevard 48 Contemporary See Thru Fireplace | 03/24 |
| 777-778 | Empire | Boulevard 60 Contemporary Fireplace | 03/24 |
| 779 | Empire | Boulevard 72 Contemporary Fireplace | 03/24 |
| 780-781 | Empire | Tahoe 36 Deluxe Fireplace | 03/24 |
| 782-783 | Empire | Tahoe 42 Deluxe Fireplace | 03/24 |
| 784-785 | Empire | Tahoe 36 Clean Face Deluxe Fireplace | 03/24 |
| 786-787 | Empire | Tahoe 42 Clean Face Deluxe Fireplace | 03/24 |
| 788-789 | Empire | Tahoe 36 Clean Face Peninsula and See Through Fireplace | 03/24 |
| 790-791 | Empire | Rushmore 30 Insert | 03/24 |
| 792-793 | Empire | Rushmore 35 Insert | 03/24 |
| 794-795 | Empire | Insbrook Clean Face Traditional Small Insert | 03/24 |
| 796-797 | Empire | Insbrook Clean Face Traditional Medium Insert | 03/24 |
| 797 B-C | Empire | Insbrook Traditional Large Insert | 03/24 |
| 797 D | Empire | Spirit Small Steel Stove | 03/24 |
| 797 E | Empire | Spirit Medium Steel Stove | 03/24 |
| 797 F-G | Empire | Vented Log Sets and Slope Glaze Burners | 03/24 |
| | | Empire Vent Free Products | |
| 797 H-L | Empire | Log Sets and Vent Free Slope Glaze Burners | 03/24 |
| 797 M-N | Empire | Breckenridge Deluxe 32 Vent Free Firebox | 03/24 |
| 797 O-P | Empire | Breckenridge Deluxe 36 Vent Free Firebox | 03/24 |
| 797 Q-R | Empire | Breckenridge Deluxe 42 Vent Free Firebox | 03/24 |
| 797 S-T | Empire | Boulevard 36 Vent Free Linear Fireplace | 03/24 |
| 797 U-V | Empire | Boulevard 48 Vent Free Linear Fireplace | 03/24 |
| 797 W | Empire | Boulevard 48 Vent Free See Through Linear Fireplace | 03/24 |
| 797 X | Empire | Boulevard 60 Vent Free Linear Fireplace | 03/24 |

For same day shipping, place order by: 1pm (CO), 2pm (CA, WA) and 11am (MN, TX). Give us a call at 1-800-682-9722

Associated Energy Systems - Serving you with distribution centers in: Kent, WA | West Sacramento, CA | Denver, CO | Dallas, TX | Rogers, MN

600

Fireplaces, Inserts & Stoves

Section 700

| Page Number | Vendor | Product | Sold Regionally | Publish Date |
|----------------|-------------------|--|------------------------|-----------------|
| | | Empire Vent Free Gas Products | | |
| 797 Y | Empire | Boulevard 60 Vent Free See Through Linear Fireplace | | 03/24 |
| 797 Z | Empire | Boulevard 72 Vent Free Linear Fireplace | | 03/24 |
| 797 AZ | Empire | Spirit Small Steel Vent Free Stove | | 03/24 |
| 797 BZ | Empire | Spirit Medium Steel Vent Free Stove | | 03/24 |
| | | Empire Wood Products | | |
| 797 CZ | Empire | Gateway 1700 Wood Stove | | 03/24 |
| 797 DZ | Empire | Gateway 2300 Wood Stove | | 03/24 |
| 797 EZ | Empire | Gateway 3500 Wood Stove | | 03/24 |
| 797 FZ | Empire | Archway 1700 Wood Insert | | 03/24 |
| 797 GZ | Empire | Archway 2300 Wood Insert | | 03/24 |
| 797 HZ | Empire | St. Claire 3000 Wood Fireplace | | 03/24 |
| 797 IZ | Empire | St. Claire 4300 Wood Fireplace | | 03/24 |
| PLEASE NOT | TE: Not all produ | cts are sold throughout all AES territories/regions. If " Sold Regionally " | ' please contact AES I | nside Sales |

Kingsman

Freestanding Direct Vent Gas Stoves



| KFFDV200S - Freestanding Direct Vent Gas Stoves | | | | | | | |
|--|--|-------------|--------------|---------|--|--|--|
| Listed for USA/Canada as a Vented Gas Fireplace, Dual Burner, Ceramic Glass, Glowing Embers, Hi/Lo SIT Valve, On/Off Switch, Leg Model, Uses KFZDVDKA Adapter 4/7" Top Flue , Safety Screen, 30,000 BTU NG, 26,000 BTU LP | | | | | | | |
| Best Selling Pack | age | | Retail | | | | |
| | ing Stove Proflame 2, NG, Remote, Thermostat, Fan, Log Set and Refractory E2, KFLOGC200 and KFFDV200RL) | | \$ 3,649.00 | | | | |
| Item Code | Item Name | Ship Weight | Retail Price | Stocked | | | |
| Unit Body (Requ | ired) | | | | | | |
| KFFDV200SN | Free Standing Stove - Millivolt - NG - Black | N/A | \$ 2,361.00 | N | | | |
| KFFDV200SLP | Free Standing Stove - Millivolt - LP - Black | N/A | \$ 2,415.00 | N | | | |
| KFFDV200SNE2 | Free Standing Stove - Proflame 2 IPI - Includes- Remote-Thermostat-Mod-Fan - NG | N/A | \$ 3,105.00 | N | | | |
| KFFDV200SLPE2 | Free Standing Stove - Proflame 2 IPI - Includes- Remote-Thermostat-Mod-Fan - LP | N/A | \$ 3,159.00 | N | | | |
| KF200DVCKLP | Conversion Kit - Millivolt - To LP | N/A | \$ 87.00 | N | | | |
| KF200DVCKNG | Conversion Kit - Millivolt - To NG | N/A | \$ 87.00 | N | | | |
| KF200DVCKLP2 | Conversion Kit - IPI Proflame 2 - To LP | N/A | \$ 188.00 | N | | | |
| KF200DVCKNG2 | Conversion Kit - IPI Proflame 2 - To NG | N/A | \$ 188.00 | N | | | |
| Log Set (Require | d) | | | | | | |
| KFLOGC200 | Log Set - Five Piece Cast Split Oak LIMITED TO STOCK ON HAND | N/A | \$ 307.00 | N | | | |
| KFLOGF200 | Log Set - Five Piece Fiber Split Oak | N/A | \$ 316.00 | Υ | | | |
| Optional Access | ories | | | | | | |
| KFF45FK | Fan Kit w/Variable Speed Control (Temperature Sensing) | 6 lbs. | \$ 354.00 | Υ | | | |
| KFFDV200RL | Refractory Liner | N/A | \$ 237.00 | N | | | |
| KFZDVDKA | Dura-Vent Adapter | 2 lbs. | \$ 76.00 | Υ | | | |

Kingsman
Freestanding Direct Vent Gas Stoves



| KFFDV200S - Freestanding Direct Vent Gas Stoves | | | | | |
|---|---|-------------|--------------|---------|--|
| Item Code | Item Name | Ship Weight | Retail Price | Stocked | |
| Thermostats, Ren | note Controls | | | | |
| KFZ2MT | Thermostat Digital - Vertical Wall Mount - MV/PF1 | 1 lbs. | \$ 108.00 | Υ | |
| KFZ80PT | Thermostat Programmable Digital - Wall Mount - MV/PF1 | 0.5 lbs. | \$ 169.00 | N | |
| ST1001A | Remote Control On/Off - Millivolt (Section 800 AES Hearth Catalog) | #N/A | CATALOG | Υ | |
| KFGTRC | Remote Control Millivolt - Thermostat | 1 lbs. | \$ 295.00 | Υ | |
| KFGTMRCN | Remote Control Millivolt - Thermostat/Modulating - NG | 1 lbs. | \$ 419.00 | Υ | |
| KFGTMRCP | Remote Control Millivolt - Thermostat/Modulating - LP | 1 lbs. | \$ 419.00 | Υ | |
| KFWMBH | Wall Mount Battery Holder - Includes Mounting Bracket and 16ft Wire Harness | 1 lbs. | \$ 208.00 | N | |

Kingsman

Freestanding Direct Vent Gas Stoves

Harness



| KFFDV350 - | KFFDV350 - Freestanding Direct Vent Gas Stoves | | | | |
|------------------|--|-------------|--------------|---------|--|
| Listed for USA/ | Listed for USA/Canada as a Vented Gas Fireplace, Dual Burner, Fan, Bay Viewing Area, Black Louver, Adjustable SIT Valve, Uses | | | | |
| | KFZDVDKA Adapter, 4/7" Top Flue, 37,000 BTU NG, 35,000 B | | | | |
| | | | | | |
| Item Code | Item Name | Ship Weight | Retail Price | Stocked | |
| Unit Body (Requi | | Ship weight | RetuilTrice | Stocked | |
| KFFDV350N | Free Standing Stove - Millivolt - NG | 120 lbs. | \$ 2,050.00 | Υ | |
| KFFDV350LP | Free Standing Stove - Millivolt - LP | 120 lbs. | \$ 2,122.00 | N N | |
| KFFDV350NE2 | Free Standing Stove - Proflame 2 IPI - Remote-Thermostat-Mod-Fan - NG | 130 lbs. | \$ 3,165.00 | N | |
| KFFDV350LPE2 | Free Standing Stove - Proflame 2 IPI - Remote-Thermostat-Mod-Fan - LP | 130 lbs. | \$ 3,238.00 | N | |
| KF350DVCKLP | Conversion Kit - Millivolt - To LP | 1 lbs. | \$ 87.00 | Y | |
| KF350DVCKNG | Conversion Kit - Millivolt - To NG | 1 lbs. | \$ 87.00 | N | |
| KF350DVCKLPI2 | Conversion Kit - IPI Proflame 2 - To LP | 1 lbs. | \$ 188.00 | N | |
| KF350DVCKNGI2 | Conversion Kit - IPI Proflame 2 - To NG | 1 lbs. | \$ 188.00 | N | |
| Door Front (Requ | | | | | |
| KFF35DB | Door Frame and Ceramic Glass - Black | 15 lbs. | \$ 700.00 | Υ | |
| Log Set (Require | (b | | | | |
| KFLOGF35 | Log Set - Fiber Split Oak | 12 lbs. | \$ 403.00 | Y | |
| Accessories | | | | | |
| KFF45FK | Fan Kit - PF1/MV w/Variable Speed Control (Temperature Sensing) | 6 lbs. | \$ 354.00 | Υ | |
| KFF35RL | Refractory Liner | 12 lbs. | \$ 184.00 | Υ | |
| KFZDVDKA | Dura-Vent Adapter | 2 lbs. | \$ 76.00 | Υ | |
| KFF35BVC | B-Vent Converter (4/7" DV to 4" B-Vent) | 1 lbs. | \$ 260.00 | N | |
| Thermostats and | Remote Controls | | | | |
| KFZ2MT | Thermostat Digital - Vertical Wall Mount - MV/PF1 | 1 lbs. | \$ 108.00 | Υ | |
| KFZ80PT | Thermostat Programmable Digital - Wall Mount - MV/PF1 | 0.5 lbs. | \$ 169.00 | N | |
| ST1001A | Remote Control On/Off - Millivolt (Section 800 AES Hearth Catalog) | #N/A | CATALOG | Υ | |
| KFGTRC | Remote Control Millivolt - Thermostat | 1 lbs. | \$ 295.00 | Υ | |
| KFGTMRCN | Remote Control Millivolt - Thermostat/Modulating - NG | 1 lbs. | \$ 419.00 | Υ | |
| KFGTMRCP | Remote Control Millivolt - Thermostat/Modulating - LP | 1 lbs. | \$ 419.00 | Υ | |
| KFWMBH | Wall Mount Battery Holder - Includes Mounting Bracket and 16ft Wire Harness | 1 lbs. | \$ 208.00 | N | |

Kingsman

Freestanding Direct Vent Gas Stoves



KFFDV451 - Freestanding Direct Vent Gas Stoves

Freestanding Direct Vent Gas Stove, Listed for USA/Canada as a Gas Fired Direct Vent Room Heater, Includes Dual Burner, Ceramic Glass, Glowing Embers, Hi/Lo SIT Valve, On/Off Switch, Efficiency above 70% NG/LP, Safety Screen Barrier, Approved for Mobile Home (Direct Vent Model Only), Approved for Bedroom or Bed Sitting Room

Uses KFZDVDKA Adapter, 4/7" Inch Top Flue

| Best Selling Package | Retail |
|--|-------------|
| FDV451 Freestanding Stove Proflame 2, NG, Charcoal Door Front, Flat Black Posts and Charcoal | ć 4.27F.00 |
| Side Doors (KFFDV451NE2, KFF450FBL, KFF451SDSBL and KFLOGF451) | \$ 4,375.00 |

| Item Code | Item Name | Shin Weight | Retail Price | Stocked |
|------------------|--|-------------|--------------|---------|
| Unit Body (Requi | | Ship weight | RetailTrice | Stocked |
| KFFDV451N | Freestanding Stove - Millivolt - 34,500 BTU for NG - Charcoal | 125 lbs. | \$ 1,960.00 | N |
| KFFDV451N | Freestanding Stove - Millivolt - 34,300 BTU for LP - Charcoal | 125 lbs. | \$ 2,032.00 | N |
| KITDV431LF | Free Standing Stove - Proflame 2 IPI - | 123 103. | 7 2,032.00 | IN |
| KFFDV451NE2 | Includes Remote-Thermostat-Mod-Fan - NG | 125 lbs. | \$ 3,071.00 | Y |
| | Free Standing Stove - Proflame 2 IPI - | | | |
| KFFDV451LPE2 | Includes Remote-Thermostat-Mod-Fan - LP | 125 lbs. | \$ 3,144.00 | N |
| KF450DVCKLP | Conversion Kit - Millivolt - To LP | 1 lbs. | \$ 87.00 | Y |
| KF450DVCKNG | Conversion Kit - Millivolt - To NG | 1 lbs. | \$ 87.00 | N |
| KF450DVCKLP2 | Conversion Kit - IPI Proflame 2 - To LP | 1 lbs. | \$ 188.00 | Υ |
| KF450DVCKNG2 | Conversion Kit - IPI Proflame 2 - To NG | 1 lbs. | \$ 188.00 | N |
| Door Fronts (Req | uired for Each Unit) | | | |
| KFF450FBL | Door Face & Vent Lid - Charcoal w/Flat Black Posts & Safety Screen | 32 lbs. | \$ 511.00 | Υ |
| KFF450FSS | Door Face & Vent Lid - Charcoal w/Stainless Posts & Safety Screen | 32 lbs. | \$ 732.00 | Υ |
| KFF45UF55 | LIMITED TO STOCK ON HAND | 32 105. | \$ 732.00 | Ť |
| Side Doors (Requ | ired for Each Unit) | | | |
| KFF451SDSBL | Charcoal Solid Panel w/Black Frame | 23 lbs. | \$ 329.00 | Υ |
| Media (1 Require | ed for Each Unit) | | | |
| KFLOGF451 | Log Set - Oak | 9 lbs. | \$ 464.00 | Υ |
| KFZ5GC | Glass Media - 1/2" Bronze - 5 lbs. (Maximum Glass 15 lbs.) | 5 lbs. | \$ 102.00 | Υ |
| KFRBCB1 | Cannonballs - Assorted Size and Colors | 16.5 lbs. | \$ 376.00 | Υ |
| Accessories | | | | |
| KFF45FK | Fan Kit w/Variable Speed Control (Temperature Sensing) | 6 lbs. | \$ 354.00 | Υ |
| KFF451RLT | Refractory Liner - Traditional | 10 lbs. | \$ 387.00 | N |
| KFF451RLH | Refractory Liner - Herringbone | 10 lbs. | \$ 387.00 | N |
| KFF451PL | Porcelain Liner - 3 Piece | 13 lbs. | \$ 442.00 | N |
| KFF7DBC | Decorative Black Collar 7" | 2 lbs. | \$ 39.00 | N |
| KFF7DTP | Decorative Black Wall Trim Plate | 4 lbs. | \$ 41.00 | N |
| KFF45LG | Log Grate | 1.2 lbs. | \$ 128.00 | N |
| KFF35BVC | B-Vent Converter (4/7" DV to 4" B-Vent) | N/A | \$ 260.00 | N |
| KFZDVDKA | Dura-Vent Adapter | 2 lbs. | \$ 76.00 | Y |
| Thermostats and | Remote Controls | | | |
| KFZ2MT | Thermostat Digital - Vertical Wall Mount - MV/PF1 | 1 lbs. | \$ 108.00 | Υ |

Fireplaces, Inserts & Stoves

Kingsman
Freestanding Direct Vent Gas Stoves

100



| KFFDV451 - Freestanding Direct Vent Gas Stoves | | | | |
|--|---|-------------|--------------|---------|
| | | | | |
| Item Code | Item Name | Ship Weight | Retail Price | Stocked |
| Thermostats and Remote Controls | | | | |
| KFZ80PT | Thermostat Programmable Digital Millivolt Wall Mount (1F80-40) | 0.5 lbs. | \$ 169.00 | N |
| ST1001A | Remote Control On/Off - Millivolt (Section 800 AES Hearth Catalog) | #N/A | CATALOG | Υ |
| KFGTRC | Remote Control Millivolt - Thermostat | 1 lbs. | \$ 295.00 | Υ |
| KFGTMRCN | Remote Control Millivolt - Thermostat/Modulating - NG | 1 lbs. | \$ 419.00 | Υ |
| KFGTMRCP | Remote Control Millivolt - Thermostat/Modulating - LP | 1 lbs. | \$ 419.00 | Υ |
| KFWMBH | Wall Mount Battery Holder - Includes Mounting Bracket and 16ft Wire Harness | 1 lbs. | \$ 208.00 | N |

Kingsman

Zero Clearance Direct Vent Gas Fireplaces



KFZCV3622 - Zero Clearance Clean View Direct Vent Gas Fireplace

Listed for USA/Canada, Includes: Tempered Glass, Tube Burner, SIT Valve w/ Hi/Lo Adjustment, Wall Switch, Safety Screen, Uses KFZDVDFA/ICTM4AA4 Adapters, 4/7" Angled Flue, Framing 36 3/8" W x 37 1/4" H x 17 1/2"D

For Complete Unit: Order Unit and Log Set

| Basic Package | Retail |
|---|-------------|
| ZCV3622 Fireplace IPI, NG and Log Set (KFZCV3622NE, KFLOGC51) (Suggested Remote | ¢ 3.100.00 |
| ST1001A) | \$ 2,199.00 |

| Item Code | Item Name | Ship Weight | Retail Price | Stocked |
|-------------------|---|-------------|--------------|---------|
| Unit | | | | |
| KFZCV3622N | Fireplace, Millivolt Valve (as above) NG, 21,000 BTU | 94 lbs. | \$ 1,664.00 | Υ |
| KFZCV3622LP | Fireplace, Millivolt Valve (as above) LP 21,000 BTU | 94 lbs. | \$ 1,735.00 | Y |
| KFZCV3622NE | Fireplace, IPI Valve (as above) NG, 21,000 BTU LIMITED TO STOCK ON HAND | 94 lbs. | \$ 1,976.00 | Υ |
| KFZCV3622LPE | Fireplace, IPI Valve (as above) LP 21,000 BTU LIMITED TO STOCK ON HAND | 94 lbs. | \$ 2,047.00 | Y |
| KFZCV3622NEDX | Fireplace, IPI Dexen PF1 Valve (as above) NG WILL NOT SHIP UNTIL SIT IPI STOCK IS DEPLETED (KFZCV3622NE) | 94 lbs. | \$ 1,976.00 | Y |
| KFZCV3622LPEDX | Fireplace, IPI Dexen PF1 Valve (as above) LP WILL NOT SHIP UNTIL SIT IPI STOCK IS DEPLETED (KFZCV3622LPE) | 94 lbs. | \$ 2,047.00 | Y |
| KF3622CKLP | Conversion Kit - Millivolt - To LP | 1 lbs. | \$ 87.00 | Υ |
| KF3622CKNG | Conversion Kit - Millivolt - To NG | 1 lbs. | \$ 87.00 | N |
| KF3622CKLPI | Conversion Kit - IPI - To LP | 1 lbs. | \$ 102.00 | Υ |
| KF3622CKNGI | Conversion Kit - IPI - To NG | 0.4 lbs. | \$ 102.00 | N |
| KF3622CKLPIDX | Conversion Kit - Dexen IPI- To LP | 1 lbs. | \$ 102.00 | N |
| KF3622CKNGIDX | Conversion Kit - Dexen IPI - To NG | 1 lbs. | \$ 102.00 | N |
| Log Set (Required | for Each Unit) | | | |
| KFLOGC51 | Log Set - Split Oak (ZCV3622) | 8 lbs. | \$ 223.00 | Y |
| Surround | | | | |
| KFZCV36S1BL | Surround - Black - Coverage 34 1/16" H x 39" W - Covers Framing Dimensions - Unit Must be Installed Flush to Wall | 12 lbs. | \$ 272.00 | N |
| KFZCV36SWFBL | Flat Surround - Black - Covers Framing Dimensions of Solara II - Clean View - Unit Must be Finished Flush to Drywall | N/A | \$ 427.00 | Y |

Kingsman

Zero Clearance Direct Vent Gas Fireplaces



| KFZCV3622 - Zero Clearance Clean View Direct Vent Gas Fireplace | | | | | | | |
|---|---|-------------|--------------|---------|--|--|--|
| Item Code | Item Name | Ship Weight | Retail Price | Stocked | | | |
| Accessories/Opt | ccessories/Options | | | | | | |
| KFZCV3622PRL | Porcelain Reflective Panel Liner (3 PCE) | 7.5 lbs. | \$ 297.00 | Υ | | | |
| KFZCV3622ML | Metal Brick Liner (3 PCE) | 4 lbs. | \$ 220.00 | Υ | | | |
| KFZ36FK | Fan Kit w/Variable Speed Wall Mount Control (Temperature Sensing) | 5 lbs. | \$ 348.00 | Υ | | | |
| KFZ2MT | Thermostat Digital - Vertical Wall Mount - MV/PF1 | 1 lbs. | \$ 108.00 | Υ | | | |
| KFZ80PT | Thermostat Programmable Digital Millivolt Wall Mount (1F80-40) | 0.5 lbs. | \$ 169.00 | N | | | |
| KFDCHS | Heat Shield - Required for Millivolt Remote Receivers | 1 lbs. | \$ 21.00 | N | | | |
| ST1001A | Remote Control On/Off - Millivolt (Section 800 AES Hearth Catalog) | #N/A | CATALOG | Υ | | | |
| KFGTRC | Remote Control Millivolt - Thermostat | 1 lbs. | \$ 295.00 | Y | | | |
| KFGTMRCN | Remote Control Millivolt - Thermostat/Modulating - NG | 1 lbs. | \$ 419.00 | Υ | | | |
| KFGTMRCP | Remote Control Millivolt - Thermostat/Modulating - LP | 1 lbs. | \$ 419.00 | Υ | | | |
| KFGTFRCN | Remote Control Millivolt - Thermostat/Modulating/Fan - NG | 1.3 lbs. | \$ 666.00 | Υ | | | |
| KFEGTRC | Remote Control IPI Proflame 1 - Thermostat | 1.3 lbs. | \$ 348.00 | Y | | | |
| KFEGTMRCN | Remote Control IPI Proflame 1 - Thermostat/Modulating - NG | 1.3 lbs. | \$ 473.00 | Υ | | | |
| KFEGTMRCP | Remote Control IPI Proflame 1 - Thermostat/Modulating - LP | 1.3 lbs. | \$ 473.00 | Y | | | |
| KFWMBH | Wall Mount Battery Holder - Includes Mounting Bracket and 16ft Wire Harness | 1 lbs. | \$ 208.00 | N | | | |
| KFGTRCDX | Remote Control - Thermostat - Dexen | #N/A | \$ 303.00 | N | | | |
| KF1023PBSW1 | Toggle Switch for Dexen - Toggle Between AC Power and Battery Backup | #N/A | \$ 21.00 | N | | | |
| KF1023P055L | Cold Climate Switch (CPI/IPI) for Dexen | N/A | \$ 72.00 | N | | | |
| KFZDVDFA | Duravent Fireplace Adapter - 23.5 Degree | 2.5 lbs. | \$ 119.00 | Υ | | | |
| ICTM4AA4 | ICC Angled Adapter | 2 lbs. | \$ 189.00 | Υ | | | |
| Decorate the Bot | tom of Your Fireplace with Log Bits | | | | | | |
| KFVLBIT6 | Log Bits - Small Six Piece Kit | 2 lbs. | \$ 125.00 | Υ | | | |

Kingsman

Zero Clearance Direct Vent Gas Fireplaces



KFZCVRB3622 - Zero Clearance Clean View Direct Vent Gas Fireplace

Listed for USA/Canada as a Vented Gas Fireplace, Includes: Linear Burner, Decorative Bronze Glass, SIT Valve with Hi/Lo Adjustment, Wall Switch, **Uses KFZDVDFA/ICTM4AA4 Adapters, 4/7" Angled Flue**, Tempered Glass, Safety Screen, 17,500 BTU, Framing 36 3/8" W x 37 1/4" H x 17 1/2"

For Complete Unit: Order Unit and Surround

| Basic Package | Retail |
|---|-------------|
| ZCVRB3622 Fireplace Dexen IPI, NG and Bronze Glass (KFZCVRB3622NEDX) (Suggested | ć 2.422.00 |
| Remote ST1001A) | \$ 2,122.00 |

| Item Code | Item Name | Ship Weight | Retail Price | Stocked |
|----------------------|---|-------------|--------------|---------|
| Unit | | | | |
| KFZCVRB3622N | Fireplace Linear, Millivolt Valve (as above) NG | 97 lbs. | \$ 1,806.00 | Υ |
| KFZCVRB3622LP | Fireplace Linear, Millivolt Valve (as above) LP | 97 lbs. | \$ 1,880.00 | N |
| KFZCVRB3622NE | Fireplace, IPI Dexen PF1 Valve (as above) NG | 97 lbs. | \$ 2,122.00 | Υ |
| KFZCVRB3622LPE | Fireplace, IPI Dexen PF1 Valve (as above) LP | 97 lbs. | \$ 2,196.00 | N |
| KF3622RBCKLP | Conversion Kit - Millivolt - To LP | 1 lbs. | \$ 87.00 | Υ |
| KF3622RBCKNG | Conversion Kit - Millivolt - To NG | 1 lbs. | \$ 87.00 | N |
| KF3622RBCKLPIDX | Conversion Kit - Dexen IPI- To LP | #N/A | \$ 102.00 | N |
| KF3622RBCKNGIDX | Conversion Kit - Dexen IPI - To NG | #N/A | \$ 102.00 | N |
| Surround (Covers | 36"W x 22-1/2"H) | | | |
| The fireplace must b | e covered up to an 1/8" of the opening with noncombustible materials. | | | |
| KFZCVRB36SBL | Surround Trim Kit -1 1/2" Wide - Black | 13 lbs. | \$ 387.00 | Υ |
| KFZCVRB36SSS | Surround Trim Kit - 1 1/2" Wide - Stainless Steel | 10 lbs. | \$ 644.00 | Υ |
| KFZCVRB36SWFBL | Flat Surround - Covers Framing Dimensions of Skyline - Clean View - Unit Must be Finished Flush to Drywall | N/A | \$ 427.00 | Υ |

600

Fireplaces, Inserts & Stoves

Kingsman

Zero Clearance Direct Vent Gas Fireplaces

200



| KFZCVRB3622 - Zero Clearance Clean View Direct Vent Gas Fireplace | | | | |
|---|---|-------------|--------------|---------|
| | | | | |
| Item Code | Item Name | Ship Weight | Retail Price | Stocked |
| Accessories/Opti | ons | | | |
| KFULK2 | Universal Light Kit - Two Lamps | 5 lbs. | \$ 295.00 | Υ |
| KFZ3622PRL | Porcelain Reflective Panel Liner (3 PCE) | 10 lbs. | \$ 297.00 | Υ |
| KFZ36FK | Fan Kit w/Variable Speed Wall Mount Control (Temperature Sensing) | 5 lbs. | \$ 348.00 | Υ |
| KFZ2MT | Thermostat Digital - Vertical Wall Mount - MV/PF1 | 1 lbs. | \$ 108.00 | Υ |
| KFZ80PT | Thermostat Programmable Digital Millivolt Wall Mount (1F80-40) | 0.5 lbs. | \$ 169.00 | N |
| KFDCHS | Heat Shield - Required for Millivolt Remote Receivers | 1 lbs. | \$ 21.00 | N |
| ST1001A | Remote Control On/Off - Millivolt (Section 800 AES Hearth Catalog) | #N/A | CATALOG | Υ |
| KFGTRC | Remote Control Millivolt - Thermostat | 1 lbs. | \$ 295.00 | Υ |
| KFGTMRCN | Remote Control Millivolt - Thermostat/Modulating - NG | 1 lbs. | \$ 419.00 | Υ |
| KFGTMRCP | Remote Control Millivolt - Thermostat/Modulating - LP | 1 lbs. | \$ 419.00 | Υ |
| KFWMBH | Wall Mount Battery Holder - Includes Mounting Bracket and 16ft Wire Harness | 1 lbs. | \$ 208.00 | N |
| KFGTRCDX | Remote Control - Thermostat - Dexen | #N/A | \$ 303.00 | N |
| KF1023PBSW1 | Toggle Switch for Dexen - Toggle Between AC Power and Battery Backup | #N/A | \$ 21.00 | N |
| KF1023P055L | Cold Climate Switch (CPI/IPI) for Dexen | N/A | \$ 72.00 | N |
| KFZDVDFA | Duravent Fireplace Adapter - 23.5 Degree | 2.5 lbs. | \$ 119.00 | Υ |
| ICTM4AA4 | ICC Angled Adapter | 2 lbs. | \$ 189.00 | Υ |

Kingsman

Zero Clearance Direct Vent Gas Fireplaces



KFZCVRB47 Zero Clearance Direct Vent Gas Fireplace 47" Wide

Listed for USA/Canada as a Vented Gas Fireplace, Includes: Linear Burner, Bronze Glass Media, SIT Valve with Hi/Lo Adjustment, **Uses KFZDVDKA Adapter, 4/7" Top Flue**, Tempered Glass 40 5/8 W x 13 7/8" H, Safety Screen, Framing 47" W x 36 1/2" H x 18 1/4" D,

23,000 BTU, Max Media 5 LBS

The Fireplace Enclosure May Be Ventilated for Cool Touch Walls and reduced Mantel Clearances. Ventilation up to 105 Sq./Inches will be required. Minimum Enclosure Height is 70", see Manual for details. NOTE: To vent the chase, removal of vent shields is required.

| Basic Package | Basic Package Retail | | | |
|-------------------------|---|-------------|--------------|---------|
| | IPI, NG, Bronze Glass and Front Grill (KFZCVRB47NE and KFV46EG) | | ¢ 2.064.00 | |
| (Suggested Remote | e ST1001A) | | \$ 3,961.00 | |
| | | | | |
| Item Code | Item Name | Ship Weight | Retail Price | Stocked |
| Unit | | | | |
| KFZCVRB47N | Fireplace Linear, Millivolt Valve (as above) NG | N/A | \$ 3,461.00 | Υ |
| KFZCVRB47LP | Fireplace Linear, Millivolt Valve (as above) LP | N/A | \$ 3,518.00 | N |
| KFZCVRB47NE | Fireplace Linear, IPI Valve (as above) NG | N/A | \$ 3,763.00 | Υ |
| KFZCVRB47LPE | Fireplace Linear, IPI Valve (as above) LP | N/A | \$ 3,819.00 | N |
| KF46ZRBCKLP | Conversion Kit - Millivolt - To LP | 1 lbs. | \$ 87.00 | N |
| KF46ZRBCKNG | Conversion Kit - Millivolt - To NG | 1 lbs. | \$ 87.00 | N |
| KF46ZRBCKLPI | Conversion Kit - IPI - To LP | 1 lbs. | \$ 102.00 | Υ |
| KF46ZRBCKNGI | Conversion Kit - IPI - To NG | 1 lbs. | \$ 102.00 | N |
| Optional - Whe | n Ventilating Enclosure - Ventilation up to 105 Sq. Inches | | | |
| CHOOSE GRILL OR | CUSTOM GRILL OR ADEQUATE OPENING AS PER MANUAL | | | |
| KFVL60EGS | Grill - Side Enclosure (Pair) - Unfinished (15 1/4" W X 6 5/8" H) | N/A | \$ 336.00 | N |
| KFV46EG | Grill - Front of Enclosure - Unfinished (46 9/16" W x 2 1/2" H) | 14 lbs. | \$ 198.00 | Υ |
| Optional Wall S | urround (Covers 44 5/8"W X 17 3/4"H) | | | |
| KFZCVRB47S1BL | Surround Trim Kit -1 1/2" Wide - Black | N/A | \$ 387.00 | Υ |
| KFZCVRB47S1SS | Surround Trim Kit - 1 1/2" Wide - Stainless Steel | N/A | \$ 644.00 | N |
| Optional Firepla | ace Accessories | | | |
| KFZCVRB47PL | Porcelain Reflective Panel Liner (3 PCE) | N/A | \$ 411.00 | Υ |
| KFRBCB1 | Cannonballs - Assorted size and colors | 16.5 lbs. | \$ 376.00 | Υ |
| KFZ46FK | Fan Kit w/Variable Speed Wall Mount Control (Temperature Sensing) | 5 lbs. | \$ 348.00 | Υ |
| KFULK2 | Universal Light Kit - Two Lamps (For Millivolt/PF1) | 5 lbs. | \$ 295.00 | Υ |
| KFV47PTLK | Tile Lip Kit | N/A | \$ 69.00 | N |
| KFZDVDKA | Dura-Vent Adapter | N/A | \$ 76.00 | Υ |

200

600

Fireplaces, Inserts & Stoves

Kingsman Zero Clearance Direct Vent Gas Fireplaces



| KFZCVRB47 Zero Clearance Direct Vent Gas Fireplace 47" Wide | | | | | | | |
|---|---|-------------|--------------|---------|--|--|--|
| | | | | | | | |
| Item Code | Item Name | Ship Weight | Retail Price | Stocked | | | |
| Thermostats and Remote Controls | | | | | | | |
| KFZ2MT | Thermostat Digital - Vertical Wall Mount - MV/PF1 | 1 lbs. | \$ 108.00 | Υ | | | |
| KFZ80PT | Thermostat Programmable Digital - Wall Mount - MV/PF1 | 0.5 lbs. | \$ 169.00 | N | | | |
| ST1001A | Remote Control On/Off - Millivolt (Section 800 AES Hearth Catalog) | #N/A | CATALOG | Υ | | | |
| KFGTRC | Remote Control Millivolt - Thermostat | 1 lbs. | \$ 295.00 | Υ | | | |
| KFGTMRCN | Remote Control Millivolt - Thermostat/Modulating - NG | 1 lbs. | \$ 419.00 | Υ | | | |
| KFGTMRCP | Remote Control Millivolt - Thermostat/Modulating - LP | 1 lbs. | \$ 419.00 | Υ | | | |
| KFGTFRCN | Remote Control Millivolt - Thermostat/Modulating/Fan - NG | 1.3 lbs. | \$ 666.00 | Υ | | | |
| KFGTFRCP | Remote Control Millivolt - Thermostat/Modulating/Fan - LP | 1.3 lbs. | \$ 666.00 | Υ | | | |
| KFEGTRC | Remote Control IPI Proflame 1 - Thermostat | 1.3 lbs. | \$ 348.00 | Υ | | | |
| KFEGTMRCN | Remote Control IPI Proflame 1 - Thermostat/Modulating - NG | 1.3 lbs. | \$ 473.00 | Υ | | | |
| KFEGTMRCP | Remote Control IPI Proflame 1 - Thermostat/Modulating - LP | 1.3 lbs. | \$ 473.00 | Υ | | | |
| KFEGTFRCN | Remote Control IPI - Thermostat/Modulating/Fan - NG | 1.3 lbs. | \$ 699.00 | Υ | | | |
| KFEGTFRCP | Remote Control IPI - Thermostat/Modulating/Fan - LP | 1.3 lbs. | \$ 699.00 | Υ | | | |
| KFWMBH | Wall Mount Battery Holder - Includes Mounting Bracket and 16ft Wire Harness | 1 lbs. | \$ 208.00 | N | | | |

Kingsman

Zero Clearance Direct Vent Gas Fireplaces



KFZCVRB60 Zero Clearance Direct Vent Gas Fireplace 60" Wide

Listed for USA/Canada as a Vented Gas Fireplace, Includes: Linear Burner, Bronze Glass Media, SIT Valve with Hi/Lo Adjustment, **5/8" Angled Flue**, Tempered Glass 60" W x 17 7/8" H, Safety Screen, Framing 66 9/16"" W x 43" H x 19 1/4" D, 35,000 BTU, Max Media 10 LBS

The Fireplace Enclosure May Be Ventilated for Cool Touch Walls and reduced Mantel Clearances. Ventilation up to 200 Sq./Inches will be required. Minimum Enclosure Height is 76", see Manual for details. NOTE: To vent the chase, removal of vent shields is required.

| Basic Package | | Retail | | | | | |
|--|---|-------------|--------------|---------|--|--|--|
| ZCVRB60 Fireplace IPI, NG, Bronze Glass and Front Grill (KFZCVRB60NE and KFVL60EG) \$ 4,849.00 | | | | | | | |
| (Suggested Remote S | | \$ 4,849.00 | | | | | |
| | | | | | | | |
| Item Code | Item Name | Ship Weight | Retail Price | Stocked | | | |
| Unit | | | | | | | |
| KFZCVRB60N | Fireplace Linear, Millivolt Valve (as above) NG | N/A | \$ 4,248.00 | N | | | |
| KFZCVRB60LP | Fireplace Linear, Millivolt Valve (as above) LP | N/A | \$ 4,312.00 | N | | | |
| KFZCVRB60NE | Fireplace Linear, IPI Valve (as above) NG | N/A | \$ 4,540.00 | Υ | | | |
| KFZCVRB60LPE | Fireplace Linear, IPI Valve (as above) LP | N/A | \$ 4,595.00 | N | | | |
| KF60ZCVRBCKLP | Conversion Kit - Millivolt - To LP | N/A | \$ 87.00 | N | | | |
| KF60ZCVRBCKNG | Conversion Kit - Millivolt - To NG | N/A | \$ 87.00 | N | | | |
| KF60ZCVRBCKLPI | Conversion Kit - IPI - To LP | N/A | \$ 102.00 | N | | | |
| KF60ZCVRBCKNGI | Conversion Kit - IPI - To NG | N/A | \$ 102.00 | N | | | |
| Optional - When Ventilating Enclosure - Ventilation up to 200 Sq./Inches | | | | | | | |
| CHOOSE GRILL OR CUSTOM GRILL OR ADEQUATE OPENING AS PER MANUAL | | | | | | | |
| KFVL60EGS | Grill - Enclosure Side (Pair) - Unfinished (15 1/4" W X 6 5/8" H) | N/A | \$ 336.00 | N | | | |
| KFVL60EG | Grill - Front for Enclosure -Unfinished (60 5/8" W x 3 5/8" H) | N/A | \$ 309.00 | Υ | | | |
| Optional Wall Surround (COVERS 64"W X 23"H) | | | | | | | |
| KFZCVRB60S1BL | Surround Trim Kit -1 1/2" Wide - Black | N/A | \$ 693.00 | Υ | | | |
| KFZCVRB60S1SS | Surround Trim Kit - 1 1/2" Wide - Stainless Steel | N/A | \$ 957.00 | N | | | |
| Optional Fireplace Accessories | | | | | | | |
| KFZCVRB60PL | Porcelain Reflective Panel Liner (3 PCE) | N/A | \$ 512.00 | Υ | | | |
| KFRBCB1 | Cannonballs - Assorted size and colors | 16.5 lbs. | \$ 376.00 | Υ | | | |
| KFZ46FK | Fan Kit w/Variable Speed Wall Mount Control (Temperature Sensing) | 5 lbs. | \$ 348.00 | Υ | | | |
| KFULK64 | Universal Light Kit - Four Lamps (For Millivolt/PF1) | N/A | \$ 491.00 | N | | | |
| KFULK2 | Universal Light Kit - Two Lamps (For Millivolt/PF1) | 5 lbs. | \$ 295.00 | Υ | | | |
| KFV60PTLK | Tile Lip Kit for Promat Board | N/A | \$ 87.00 | Υ | | | |

100

500

Fireplaces, Inserts & Stoves

Kingsman Zero Clearance Direct Vent Gas Fireplaces



| THE COUNTY | 0 Zero Clearance Direct Vent Gas Fireplace 60 | wide | | |
|---------------|---|-------------|--------------|--------|
| Item Code | Item Name | Ship Weight | Retail Price | Stocke |
| Thermostats a | nd Remote Controls | | | |
| KFZ2MT | Thermostat Digital - Vertical Wall Mount - MV/PF1 | 1 lbs. | \$ 108.00 | Υ |
| KFZ80PT | Thermostat Programmable Digital - Wall Mount - MV/PF1 | 0.5 lbs. | \$ 169.00 | N |
| ST1001A | Remote Control On/Off - Millivolt (Section 800 AES Hearth Catalog) | #N/A | CATALOG | Y |
| KFGTRC | Remote Control Millivolt - Thermostat | 1 lbs. | \$ 295.00 | Υ |
| KFGTMRCN | Remote Control Millivolt - Thermostat/Modulating - NG | 1 lbs. | \$ 419.00 | Υ |
| KFGTMRCP | Remote Control Millivolt - Thermostat/Modulating - LP | 1 lbs. | \$ 419.00 | Υ |
| KFGTFRCN | Remote Control Millivolt - Thermostat/Modulating/Fan - NG | 1.3 lbs. | \$ 666.00 | Y |
| KFGTFRCP | Remote Control Millivolt - Thermostat/Modulating/Fan - LP | 1.3 lbs. | \$ 666.00 | Y |
| KFEGTRC | Remote Control IPI Proflame 1 - Thermostat | 1.3 lbs. | \$ 348.00 | Y |
| KFEGTMRCN | Remote Control IPI Proflame 1 - Thermostat/Modulating - NG | 1.3 lbs. | \$ 473.00 | Y |
| KFEGTMRCP | Remote Control IPI Proflame 1 - Thermostat/Modulating - LP | 1.3 lbs. | \$ 473.00 | Y |
| KFEGTFRCN | Remote Control IPI - Thermostat/Modulating/Fan - NG | 1.3 lbs. | \$ 699.00 | Y |
| KFEGTFRCP | Remote Control IPI - Thermostat/Modulating/Fan - LP | 1.3 lbs. | \$ 699.00 | Y |
| KFWMBH | Wall Mount Battery Holder - Includes Mounting Bracket and 16ft Wire | 1 lbs. | \$ 208.00 | N |

Kingsman

Zero Clearance Direct Vent Gas Fireplaces



KFZCVRB72 Zero Clearance Direct Vent Gas Fireplace 72" Wide

Listed for USA/Canada as a Vented Gas Fireplace, Includes: Linear Burner, Bronze Glass Media, SIT Valve with Hi/Lo Adjustment, **5/8" Top Flue**, Ceramic Glass 73 1/16" W x 17 7/8" H, Invisi-Mesh Safety Screen, Framing 79 1/8" W x 42" H x 19" D (unvented chase),

50,000 BTU

Note: If using ICC hard pipe, a starter piece of Duravent must be used at flue of fireplace

The Fireplace Enclosure May Be Ventilated for Cool Touch Walls and reduced Mantel Clearances. Minimum ventilation of 285 sq. inches is required. Minimum Enclosure Height is 79", see Manual for details. NOTE: To vent the chase, removal of vent shields is required.

| | required. | | | | |
|--------------------------|---|-------------|--------------|---------|--|
| Basic Package | | | Retail | | |
| ZCVRB72 Fireplace I | PI, NG, Bronze Glass and Front Grill (KFZCVRB72NE and KFVL72EG) | | ć 0.130.00 | | |
| (Suggested Remote | ST1001A) | | \$ 8,128.00 | | |
| | | | | | |
| Item Code | Item Name | Ship Weight | Retail Price | Stocked | |
| Unit | | | | | |
| KFZCVRB72N | Fireplace Linear, Millivolt Valve (as above) NG NEW | N/A | \$ 7,488.00 | N | |
| KFZCVRB72LP | Fireplace Linear, Millivolt Valve (as above) LP NEW | N/A | \$ 7,552.00 | N | |
| KFZCVRB72NE | Fireplace Linear, IPI Valve (as above) NG NEW | N/A | \$ 7,780.00 | N | |
| KFZCVRB72LPE | Fireplace Linear, IPI Valve (as above) LP NEW | N/A | \$ 7,835.00 | N | |
| KF72ZCVRBCKLP | Conversion Kit - Millivolt - To LP | 1 lbs. | \$ 87.00 | N | |
| KF72ZCVRBCKNG | Conversion Kit - Millivolt - To NG | 1 lbs. | \$ 87.00 | N | |
| KF72ZCVRBCKLPI | Conversion Kit - IPI - To LP | 1 lbs. | \$ 102.00 | N | |
| KF72ZCVRBCKNGI | Conversion Kit - IPI - To NG | 1 lbs. | \$ 102.00 | N | |
| Optional - When | Ventilating Enclosure - Ventilation up to 285 Sq./Inches | | | | |
| CHOOSE GRILL OR C | USTOM GRILL OR ADEQUATE OPENING AS PER MANUAL | | | | |
| KFVL72EGS | Grill - Enclosure Side (Pair) - Unfinished (15 1/4" W x 9" H) | N/A | \$ 348.00 | N | |
| KFVL72EG | Grill - Front for Enclosure - Unfinished (78 5/8" W x 3 5/8" H) | N/A | \$ 348.00 | N | |
| Optional Wall Su | rround (COVERS 64"W X 23"H) | | | | |
| KFZCVRB72S1BL | Surround Trim Kit -1 1/2" Wide - Black | N/A | \$ 800.00 | N | |
| KFZCVRB72S1SS | Surround Trim Kit - 1 1/2" Wide - Stainless Steel | N/A | \$ 1,196.00 | N | |
| Optional Fireplac | ce Accessories | | | | |
| KFZCVRB72PL | Porcelain Reflective Panel Liner (5 PCE) | N/A | \$ 660.00 | N | |
| KFRBCB1 | Cannonballs - Assorted size and colors | 16.5 lbs. | \$ 376.00 | Υ | |
| KFZ46FK | Fan Kit w/Variable Speed Wall Mount Control (Temperature Sensing) | 5 lbs. | \$ 324.00 | Υ | |
| KFULK64 | Universal Light Kit - Four Lamps (For Millivolt/PF1) | N/A | \$ 491.00 | N | |
| KF72ZRBTLK | Tile Lip Kit for Promat Board | N/A | \$ 117.00 | N | |

Kingsman Zero Clearance Direct Vent Gas Fireplaces



| KFZCVKD/ | 2 Zero Clearance Direct Vent Gas Fireplace 72 | vvide | | |
|---------------|---|-------------|--------------|--------|
| Item Code | Item Name | Ship Weight | Retail Price | Stocke |
| Thermostats a | nd Remote Controls | | | |
| KFZ2MT | Thermostat Digital - Vertical Wall Mount - MV/PF1 | 1 lbs. | \$ 108.00 | Υ |
| KFZ80PT | Thermostat Programmable Digital - Wall Mount - MV/PF1 | 0.5 lbs. | \$ 169.00 | N |
| ST1001A | Remote Control On/Off - Millivolt (Section 800 AES Hearth Catalog) | N/A | CATALOG | Y |
| KFGTRC | Remote Control Millivolt - Thermostat | 1 lbs. | \$ 295.00 | Y |
| KFGTMRCN | Remote Control Millivolt - Thermostat/Modulating - NG | 1 lbs. | \$ 419.00 | Y |
| KFGTMRCP | Remote Control Millivolt - Thermostat/Modulating - LP | 1 lbs. | \$ 419.00 | Y |
| KFGTFRCN | Remote Control Millivolt - Thermostat/Modulating/Fan - NG | 1.3 lbs. | \$ 666.00 | Υ |
| KFGTFRCP | Remote Control Millivolt - Thermostat/Modulating/Fan - LP | 1.3 lbs. | \$ 666.00 | Y |
| KFEGTRC | Remote Control IPI Proflame 1 - Thermostat | 1.3 lbs. | \$ 348.00 | Υ |
| KFEGTMRCN | Remote Control IPI Proflame 1 - Thermostat/Modulating - NG | 1.3 lbs. | \$ 473.00 | Y |
| KFEGTMRCP | Remote Control IPI Proflame 1 - Thermostat/Modulating - LP | 1.3 lbs. | \$ 473.00 | Υ |
| KFEGTFRCN | Remote Control IPI - Thermostat/Modulating/Fan - NG | 1.3 lbs. | \$ 699.00 | Y |
| KFEGTFRCP | Remote Control IPI - Thermostat/Modulating/Fan - LP | 1.3 lbs. | \$ 699.00 | Υ |
| KFWMBH | Wall Mount Battery Holder - Includes Mounting Bracket and 16ft Wire | 1 lbs. | \$ 208.00 | N |

Fireplaces, Inserts & Stoves

Kingsman

Zero Clearance Direct Vent Gas Fireplaces



KFHBZDV3624 - Zero Clearance Direct Vent Gas Fireplace

Listed for USA/Canada, Dual Burner, SIT Nova Valve with Hi/Lo Adjustment, Wall Switch, Tempered Glass, Safety Screen, Framing 36 3/8" W x 35" H x 17" D, Uses KFZDVDFA/ICTM4AA4 Adapter, 4"/7" Angled Flue

For Complete Unit: Order Unit, Log Set and Grill or Designer Clean View Kit

Best Selling Package

HBZDV3624 Fireplace Millivolt, NG, Burnt Oak Log Set, Clean View Kit, Traditional Liner and Fan

Kit (KFHBZDV3624N, KFLOGC44, KFHB36CVCK, KFHB36RLT and KFZ36FK) (Suggested Remote

ST1001A)

\$ 3,037.00

Retail

| Item Code | Item Name | Ship Weight | Retail Price | Stocked |
|--------------------|--|-------------|--------------|---------|
| Unit | | | | |
| KFHBZDV3624N | Fireplace Decorative Top Flue, Millivolt, NG, 24,000 BTU | 98 lbs. | \$ 1,824.00 | Υ |
| KF3624HBCKLP | Conversion Kit-From NG to LP | 1 lbs. | \$ 87.00 | Y |
| KFHBZDV3624NE | Fireplace Decorative Top Flue, IPI, NG, 24,000 BTU | 98 lbs. | \$ 2,135.00 | Υ |
| KF3624HBCKLPI | Conversion Kit-From NG to LP IPI | 1 lbs. | \$ 102.00 | Υ |
| Log Set (Require | ed for Each Unit) | | | |
| KFLOGC42 | Log Set - Four Piece - Classic Oak (3320, 3624/28, 4224/28 Series) LIMITED TO STOCK ON HAND | 14 lbs. | \$ 201.00 | Y |
| KFLOGC44 | Log Set - Eight Piece - Burnt Oak (3320, 3624/28, 4224/28 Series) | 14 lbs. | \$ 202.00 | Υ |
| Grill Kit or Desig | gner Clean View Kit (Required for Each Unit) | | | |
| KFHB36CVCK | Designer Clean View Circulating Kit | 18 lbs. | \$ 391.00 | Υ |
| KFHB36GBL | Grill Kit - Black | 4.5 lbs. | \$ 98.00 | Υ |
| Accessories/Op | tions | | | |
| KFHB36RLT | Refractory Fiber Brick Liner (3 PCE) - Traditional | 25 lbs. | \$ 272.00 | Υ |
| KFHB36RLH | Refractory Fiber Brick Liner (3 PCE) - Herringbone | 25 lbs. | \$ 272.00 | Υ |
| KFHB36PL | Porcelain Reflective Panel Liner (3 PCE) | 15 lbs. | \$ 447.00 | N |
| KFZ36FK | Fan Kit w/Variable Speed Wall Mount Control (Temperature Sensing) | 5 lbs. | \$ 348.00 | Υ |
| KFZDVDFA | Duravent Fireplace Adapter - 23.5 Degree | 2.5 lbs. | \$ 119.00 | Υ |
| ICTM4AA4 | ICC Angled Adapter | 2 lbs. | \$ 189.00 | Υ |
| KFDCHS | Remote Control Heat shield - (For Z1RC, ZART) | 1 lbs. | \$ 21.00 | N |
| KFZ2MT | Thermostat Digital - Vertical Wall Mount - MV/PF1 | 1 lbs. | \$ 108.00 | Υ |
| KFZ80PT | Thermostat Programmable Digital Millivolt Wall Mount | 0.5 lbs. | \$ 169.00 | N |
| ST1001A | Remote Control On/Off - Millivolt (Section 800 AES Hearth Catalog) | #N/A | CATALOG | Υ |
| KFGTRC | Remote Control Millivolt - Thermostat | 1 lbs. | \$ 295.00 | Υ |
| KFGTMRCN | Remote Control Millivolt - Thermostat/Modulating - NG | 1 lbs. | \$ 419.00 | Υ |
| KFGTMRCP | Remote Control Millivolt - Thermostat/Modulating - LP | 1 lbs. | \$ 419.00 | Υ |
| KFGTFRCN | Remote Control Millivolt - Thermostat/Modulating/Fan - NG | 1.3 lbs. | \$ 666.00 | Y |
| KFGTFRCP | Remote Control Millivolt - Thermostat/Modulating/Fan - LP | 1.3 lbs. | \$ 666.00 | Y |
| KFEGTRC | Remote Control IPI Proflame 1 - Thermostat | 1.3 lbs. | \$ 348.00 | Υ |

300

200

600

700

Fireplaces, Inserts & Stoves

Kingsman Zero Clearance Direct Vent Gas Fireplaces



| KFHBZDV3 | 624 - Zero Clearance Direct Vent Gas Fireplace | 2 | | |
|------------------------|---|-------------|--------------|---------|
| | | | | |
| Item Code | Item Name | Ship Weight | Retail Price | Stocked |
| Accessories/Op | tions | | | |
| KFEGTMRCN | Remote Control IPI Proflame 1 - Thermostat/Modulating - NG | 1.3 lbs. | \$ 473.00 | Υ |
| KFEGTMRCP | Remote Control IPI Proflame 1 - Thermostat/Modulating - LP | 1.3 lbs. | \$ 473.00 | Υ |
| KFEGTFRCN | Remote Control IPI - Thermostat/Modulating/Fan - NG | 1.3 lbs. | \$ 699.00 | Υ |
| KFEGTFRCP | Remote Control IPI - Thermostat/Modulating/Fan - LP | 1.3 lbs. | \$ 699.00 | Υ |
| KFWMBH | Wall Mount Battery Holder - Includes Mounting Bracket and 16ft Wire Harness | 1 lbs. | \$ 208.00 | N |
| Decorative Surr | ounds - For Louvered Units Only (Coverage 41 1/8"W x 35 1/2"H) | | | |
| KFHB36SBL | Surround - Black | 5 lbs. | \$ 272.00 | N |
| Decorate the Bo | ottom of your Fireplace with Log Bits | | | |
| KFVLBIT6 | Log Bits - Small Six Piece Kit | 2 lbs. | \$ 125.00 | Υ |
| | | | | |

Kingsman

Zero Clearance Direct Vent Gas Fireplaces



KFHBZDV3628 - Zero Clearance Direct Vent Gas Fireplace

Listed for USA/Canada, Includes: Dual Burner, Millivolt Nova SIT with Hi/Lo Adjustment, Wall Switch, Ceramic Glass, Safety Screen, Framing 36 3/8" W x 35" H x 17" D, Uses KFZDVDFA/ICTM4AA4 Adapter, 4"/7" Angled Flue

For Complete Unit: Order Unit, Log Set and Grill or Designer Clean View Kit

| Best Selling Package | Retail |
|---|-------------|
| HBZDV3628 Fireplace IPI, NG, Burnt Oak Log Set, Clean View Kit, Traditional Liner and Fan Kit | |
| (KFHBZDV3628NE, KFLOGC44, KFHB36CVCK, KFHB36RLT and KFZ36FK) (Suggested Remote | \$ 4,097.00 |
| ST1001A) | |

| Item Code | Item Name | Ship Weight | Re | tail Price | Stocked |
|---------------------|---|-------------|----|------------|---------|
| Unit | | | | | |
| KFHBZDV3628N | Fireplace Heater Rated Top Flue, Millivolt, NG, Ceramic Glass, 28,000 BTU @ 75% Efficient. Approved for Bedroom and Mobile Home | 98 lbs. | \$ | 2,571.00 | N |
| KF3628HBCKLP | Conversion Kit-From NG to LP | 1 lbs. | \$ | 87.00 | Υ |
| KFHBZDV3628NE | Fireplace Heater Rated Top Flue, IPI, NG, Ceramic Glass, 28,000 BTU @ 75% Efficient. Approved for Bedroom and Mobile Home | 98 lbs. | \$ | 2,884.00 | N |
| KF3628HBCKLPI | Conversion Kit-From NG to LP IPI | 1 lbs. | \$ | 102.00 | Υ |
| Log Set (Require | d for Each Unit) | | | | |
| KFLOGC42 | Log Set - Four Piece - Classic Oak (3320, 3624/28, 4224/28 Series) LIMITED TO STOCK ON HAND | 14 lbs. | \$ | 201.00 | Y |
| KFLOGC44 | Log Set - Eight Piece - Burnt Oak (3320, 3624/28, 4224/28 Series) | 14 lbs. | \$ | 202.00 | Υ |
| Grill Kit or Design | ner Clean View Kit (Required for Each Unit) | | | | |
| KFHB36CVCK | Designer Clean View Circulating Kit | 18 lbs. | \$ | 391.00 | Υ |
| KFHB36GBL | Grill Kit - Black | 4.5 lbs. | \$ | 98.00 | Υ |
| Accessories/Opt | ons | | | | |
| KFHB36RLT | Refractory Fiber Brick Liner (3 PCE) - Traditional | 25 lbs. | \$ | 272.00 | Υ |
| KFHB36RLH | Refractory Fiber Brick Liner (3 PCE) - Herringbone | 25 lbs. | \$ | 272.00 | Υ |
| KFHB36PL | Porcelain Reflective Panel Liner (3 PCE) | 15 lbs. | \$ | 447.00 | N |
| KFZ36FK | Fan Kit w/Variable Speed Wall Mount Control (Temperature Sensing) | 5 lbs. | \$ | 348.00 | Υ |
| KFZDVDFA | Duravent Fireplace Adapter - 23.5 Degree | 2.5 lbs. | \$ | 119.00 | Υ |
| ICTM4AA4 | ICC Adapter | 2 lbs. | \$ | 189.00 | Υ |
| Accessories/Opti | ons | | | | |
| KFDCHS | Remote Control Heat Shield - (For Z1RC, ZART) | 1 lbs. | \$ | 21.00 | N |
| KFZ2MT | Thermostat Digital - Vertical Wall Mount - MV/PF1 | 1 lbs. | \$ | 108.00 | N |
| KFZ80PT | Thermostat Programmable Digital Millivolt Wall Mount | 0.5 lbs. | \$ | 169.00 | N |
| ST1001A | Remote Control On/Off - Millivolt (Section 800 AES Hearth Catalog) | #N/A | С | ATALOG | Υ |
| KFGTRC | Remote Control Millivolt - Thermostat | 1 lbs. | \$ | 295.00 | Υ |
| KFGTMRCN | Remote Control Millivolt - Thermostat/Modulating - NG | 1 lbs. | \$ | 419.00 | Υ |
| KFGTMRCP | Remote Control Millivolt - Thermostat/Modulating - LP | 1 lbs. | \$ | 419.00 | Υ |
| KFGTFRCN | Remote Control Millivolt - Thermostat/Modulating/Fan - NG | 1.3 lbs. | \$ | 666.00 | Υ |
| KFGTFRCP | Remote Control Millivolt - Thermostat/Modulating/Fan - LP | 1.3 lbs. | \$ | 666.00 | Υ |

Kingsman Zero Clearance Direct Vent Gas Fireplaces



| KFHBZDV3 | 628 - Zero Clearance Direct Vent Gas Fireplac | e | | |
|-----------------|---|-------------|--------------|---------|
| | | | | |
| Item Code | Item Name | Ship Weight | Retail Price | Stocked |
| Accessories/Op | tions | | | |
| KFEGTRC | Remote Control IPI Proflame 1 - Thermostat | 1.3 lbs. | \$ 348.00 | Υ |
| KFEGTMRCN | Remote Control IPI Proflame 1 - Thermostat/Modulating - NG | 1.3 lbs. | \$ 473.00 | Υ |
| KFEGTMRCP | Remote Control IPI Proflame 1 - Thermostat/Modulating - LP | 1.3 lbs. | \$ 473.00 | Υ |
| KFEGTFRCN | Remote Control IPI - Thermostat/Modulating/Fan - NG | 1.3 lbs. | \$ 699.00 | Υ |
| KFEGTFRCP | Remote Control IPI - Thermostat/Modulating/Fan - LP | 1.3 lbs. | \$ 699.00 | Υ |
| KFWMBH | Wall Mount Battery Holder - Includes Mounting Bracket and 16ft Wire Harness | 1 lbs. | \$ 208.00 | N |
| Surrounds - For | Louvered Units Only (Coverage 41 1/8"W x 35 1/2"H) | | | |
| KFHB36SBL | Surround - Black | 5 lbs. | \$ 272.00 | N |
| Decorate the Bo | ottom of your Fireplace with Log Bits | | | |
| KFVLBIT6 | Log Bits - Small Six Piece Kit | 2 lbs. | \$ 125.00 | Υ |

Kingsman

Zero Clearance Direct Vent Gas Fireplaces



KFHBZDV4224 - Zero Clearance Direct Vent Gas Fireplace

Listed for USA/Canada, Dual Burner, SIT Nova Valve with Hi/Lo Adjustment, Wall Switch, Tempered Glass, Safety Screen, Framing 42 3/8" W x 37 1/4" H x 17" D, Uses KFZDVDFA/ICTM4AA4 Adapter, 4/7" Angled Flue

For Complete Unit: Order Unit, Log Set and Grill or Designer Clean View Kit

| Best Selling Package | Retail |
|---|-------------|
| HBZDV4224 Fireplace Millivolt, NG, Burnt Oak Log Set, Clean View Kit, Traditional Brick Liner | |
| and Fan Kit (KFHBZDV4224N, KFLOGC44, KFHB42CVCK, KFHB42RLT and KFZ36FK) (Suggested | \$ 3,395.00 |
| Remote ST1001A) | |

| Item Code | Item Name | Ship Weight | Retail Price | Stocked |
|---------------------|--|-------------|--------------|---------|
| Unit | | | | |
| KFHBZDV4224N | Fireplace Decorative Top Flue, Millivolt, NG, 24,000 BTU | 113 lbs. | \$ 2,103.00 | Υ |
| KFHBZDV4224NE | Fireplace Decorative Top Flue, IPI, NG, 24,000 BTU (In California Only) | 113 lbs. | \$ 2,415.00 | Υ |
| KF4224HBCKLP | Conversion Kit-From NG to LP | 1 lbs. | \$ 87.00 | Υ |
| KF4224HBCKLPI | Conversion Kit-From NG to LP IPI | 1 lbs. | \$ 102.00 | Υ |
| Log Set (Require | d for Each Unit) | | | |
| KFLOGC42 | Log Set - Four Piece - Classic Oak (3320, 3624/28, 4224/28 Series) LIMITED TO STOCK ON HAND | 14 lbs. | \$ 201.00 | Υ |
| KFLOGC44 | Log Set - Eight Piece - Burnt Oak (3320, 3624/28, 4224/28 Series) | 14 lbs. | \$ 202.00 | Υ |
| Grill Kit or Design | ner Clean View Kit (Required for Each Unit) | | | |
| KFHB42CVCK | Designer Clean View Circulating Kit | 20 lbs. | \$ 430.00 | Y |
| KFHB42GBL | Grill Kit - Black | 5 lbs. | \$ 108.00 | Υ |
| Accessories/Options | | | | |
| KFHB42RLT | Refractory Fiber Brick Liner (3 PCE) - Traditional | 25 lbs. | \$ 312.00 | Υ |
| KFHB42RLH | Refractory Fiber Brick Liner (3 PCE) - Herringbone | 25 lbs. | \$ 312.00 | Υ |
| KFHB42PL | Porcelain Reflective Panel Liner (3 PCE) | 15 lbs. | \$ 492.00 | Υ |
| KFZ36FK | Fan Kit w/Variable Speed Wall Mount Control (Temperature Sensing) | 5 lbs. | \$ 348.00 | Υ |
| KFZDVDFA | Duravent Fireplace Adapter - 23.5 Degree | 2.5 lbs. | \$ 119.00 | Υ |
| ICTM4AA4 | ICC Adapter | 2 lbs. | \$ 189.00 | Υ |
| KFDCHS | Remote Control Heat Shield - (For Z1RC, ZART) | 1 lbs. | \$ 21.00 | N |
| KFZ2MT | Thermostat Digital - Vertical Wall Mount - MV/PF1 | 1 lbs. | \$ 108.00 | Υ |
| KFZ80PT | Thermostat Programmable Digital Millivolt Wall Mount | 0.5 lbs. | \$ 169.00 | N |
| ST1001A | Remote Control On/Off - Millivolt (Section 800 AES Hearth Catalog) | #N/A | CATALOG | Υ |
| KFGTRC | Remote Control Millivolt - Thermostat | 1 lbs. | \$ 295.00 | Υ |
| KFGTMRCN | Remote Control Millivolt - Thermostat/Modulating - NG | 1 lbs. | \$ 419.00 | Υ |
| KFGTMRCP | Remote Control Millivolt - Thermostat/Modulating - LP | 1 lbs. | \$ 419.00 | Y |
| KFGTFRCN | Remote Control Millivolt - Thermostat/Modulating/Fan - NG | 1.3 lbs. | \$ 666.00 | Υ |
| KFGTFRCP | Remote Control Millivolt - Thermostat/Modulating/Fan - LP | 1.3 lbs. | \$ 666.00 | Y |
| KFEGTRC | Remote Control IPI Proflame 1 - Thermostat | 1.3 lbs. | \$ 348.00 | Υ |

100

Fireplaces, Inserts & Stoves

Kingsman Zero Clearance Direct Vent Gas Fireplaces



| Item Code | Item Name | Ship Weight | Retail Price | Stocked |
|----------------|---|-------------|--------------|---------|
| Accessories/O | ptions | | | |
| KFEGTMRCN | Remote Control IPI Proflame 1 - Thermostat/Modulating - NG | 1.3 lbs. | \$ 473.00 |) Y |
| KFEGTMRCP | Remote Control IPI Proflame 1 - Thermostat/Modulating - LP | 1.3 lbs. | \$ 473.00 |) Y |
| KFEGTFRCN | Remote Control IPI - Thermostat/Modulating/Fan - NG | 1.3 lbs. | \$ 699.00 |) Y |
| KFEGTFRCP | Remote Control IPI - Thermostat/Modulating/Fan - LP | 1.3 lbs. | \$ 699.00 |) Y |
| KFWMBH | Wall Mount Battery Holder - Includes Mounting Bracket and 16ft Wire Harness | 1 lbs. | \$ 208.00 |) N |
| Surrounds - Fo | or Louvered Units Only (Coverage 45 1/8"W x 37 5/8"H) | | | |
| KFHB42SBL | Surround - Black | 7 lbs. | \$ 287.00 |) N |
| Decorate the I | Bottom of your Fireplace with Log Bits | | | |
| KFVLBIT6 | Log Bits - Small Six Piece Kit | 2 lbs. | \$ 125.00 |) Y |

Kingsman

Zero Clearance Direct Vent Gas Fireplaces



\$ 4,466.00

KFHBZDV4228 - Zero Clearance Direct Vent Gas Fireplace

and Fan Kit (KFHBZDV4228N, KFLOGC44, KFHB42CVCK, KFHB42RLT and KFZ36FK) (Suggested

Listed for USA/Canada, Dual Burner, SIT Nova Valve with Hi/Lo Adjustment, Wall Switch, Ceramic Glass, Safety Screen, Framing 42 3/8" W x 37 1/4" H x 17" D, Uses KFZDVDFA/ICTM4AA4 Adapter, 4/7" Angled Flue

Best Selling Package

Retail

HBZDV4228 Fireplace Millivolt, NG, Burnt Oak Log Set, Clean View Kit, Traditional Brick Liner

Remote ST1001A)

| | | | D : "D : | 6 |
|----------------------------|--|-------------|--------------|---------|
| Item Code | Item Name | Snip Weight | Retail Price | Stocked |
| Unit | | | | |
| KFHBZDV4228N | Fireplace, Millivolt Valve, NG, 28,000 BTU | 113 lbs. | \$ 3,174.00 | N |
| KFHBZDV4228LP | Fireplace, Millivolt Valve, LP, 26,000 BTU | 113 lbs. | \$ 3,228.00 | N |
| KFHBZDV4228NE | Fireplace, IPI Valve, NG, 28,000 BTU | 113 lbs. | \$ 3,484.00 | N |
| KFHBZDV4228LPE | Fireplace, IPI Valve, LP, 26,000 BTU | 113 lbs. | \$ 3,541.00 | N |
| KF4228HBCKLP | Conversion Kit - Millivolt - To LP | 1 lbs. | \$ 87.00 | Υ |
| KF4228HBCKNG | Conversion Kit - Millivolt - To NG | 1 lbs. | \$ 87.00 | N |
| KF4228HBCKLPI | Conversion Kit - IPI - To LP | 1 lbs. | \$ 102.00 | Υ |
| KF4228HBCKNGI | Conversion Kit - IPI - To NG | 1 lbs. | \$ 102.00 | N |
| Log Set (Require | d for Each Unit) | | | |
| VEL 0.0042 | Log Set - Four Piece - Classic Oak (3320, 3624/28, 4224/28 Series) | 4.4.11 | å 204.00 | ., |
| KFLOGC42 | LIMITED TO STOCK ON HAND | 14 lbs. | \$ 201.00 | Y |
| KFLOGC44 | Log Set - Eight Piece - Burnt Oak (3320, 3624/28, 4224/28 Series) | 14 lbs. | \$ 202.00 | Υ |
| Grill Kit or Design | ner Clean View Kit (Required for Each Unit) | | | |
| KFHB42CVCK | Designer Clean View Circulating Kit | 20 lbs. | \$ 430.00 | Υ |
| KFHB42GBL | Grill Kit - Black | 5 lbs. | \$ 108.00 | Υ |
| Fireplace Access | ory Options | | | |
| KFHB42RLT | Refractory Fiber Brick Liner (3 PCE) - Traditional | 25 lbs. | \$ 312.00 | Y |
| KFHB42RLH | Refractory Fiber Brick Liner (3 PCE) - Herringbone | 25 lbs. | \$ 312.00 | Υ |
| KFHB42PL | Porcelain Reflective Panel Liner (3 PCE) | 15 lbs. | \$ 492.00 | Υ |
| KFZ36FK | Fan Kit w/Variable Speed Wall Mount Control (Temperature Sensing) | 5 lbs. | \$ 348.00 | Υ |
| KFZDVDFA | Duravent Fireplace Adapter - 23.5 Degree | 2.5 lbs. | \$ 119.00 | Υ |
| ICTM4AA4 | ICC Adapter | 2 lbs. | \$ 189.00 | Υ |
| KFDCHS | Remote Control Heat Shield - (For Z1RC, ZART) | 1 lbs. | \$ 21.00 | N |
| KFZ2MT | Thermostat Digital - Vertical Wall Mount - MV/PF1 | 1 lbs. | \$ 108.00 | Υ |
| KFZ80PT | Thermostat Programmable Digital Millivolt Wall Mount | 0.5 lbs. | \$ 169.00 | N |
| ST1001A | Remote Control On/Off - Millivolt (Section 800 AES Hearth Catalog) | #N/A | CATALOG | Υ |
| KFGTRC | Remote Control Millivolt - Thermostat | 1 lbs. | \$ 295.00 | Y |
| KFGTMRCN | Remote Control Millivolt - Thermostat/Modulating - NG | 1 lbs. | \$ 419.00 | Y |
| KFGTMRCP | Remote Control Millivolt - Thermostat/Modulating - LP | 1 lbs. | \$ 419.00 | Y |
| KFGTFRCN | Remote Control Millivolt - Thermostat/Modulating/Fan - NG | 1.3 lbs. | \$ 666.00 | Y |
| KFGTFRCP | Remote Control Millivolt - Thermostat/Modulating/Fan - LP | 1.3 lbs. | \$ 666.00 | Y |

Kingsman

Zero Clearance Direct Vent Gas Fireplaces



| Item Code | Item Name | Ship Weight | Retail Pr | ice Stocke |
|---------------------|--|-----------------|-----------|------------|
| Fireplace Acce | ssory Options | | | |
| KFEGTRC | Remote Control IPI Proflame 1 - Thermostat | 1.3 lbs. | \$ 348 | .00 Y |
| KFEGTMRCN | Remote Control IPI Proflame 1 - Thermostat/Modulating - NG | 1.3 lbs. | \$ 473 | .00 Y |
| KFEGTMRCP | Remote Control IPI Proflame 1 - Thermostat/Modulating - LP | 1.3 lbs. | \$ 473 | .00 Y |
| KFEGTFRCN | Remote Control IPI - Thermostat/Modulating/Fan - NG | 1.3 lbs. | \$ 699 | .00 Y |
| KFEGTFRCP | Remote Control IPI - Thermostat/Modulating/Fan - LP | 1.3 lbs. | \$ 699 | .00 Y |
| KFWMBH | Wall Mount Battery Holder - Includes Mounting Bracket and 16ft Wire Harness | 1 lbs. | \$ 208 | .00 N |
| Decorative Su | rrounds - For Louvered Units Only (Coverage 45 1/8"W x 37 5/8"H |) | | |
| KFHB42SBL | Surround - Black | 7 lbs. | \$ 287 | .00 N |
| Decorative Log | g Bits | | | |
| KFVLBIT6 | Log Bits - Small Six Piece Kit | 2 lbs. | \$ 125 | .00 Y |
| For Venting, please | e see Kingsman venting page or use one of the following adapters: KFZDVDFA - Dura- | /ent // ICTM4AA | 5 - ICC | |



Zero Clearance Direct Vent Gas Fireplaces



KFHBZDV4736 - Zero Clearance Direct Vent Gas Fireplace 47"

Listed for USA/Canada, Dual Burner, Milli Volt Sit Valve with Hi/Lo Adjustment Wall Switch, Tempered Glass, Safety Screen, Uses KFZDVDFA/ICTM4AA4 Adapter, 4/7" Angled Flue, Framing (Louvered) 47 3/8" W x 43 1/8" H x 19 1/2" D

| Best Selling Package | Retail |
|---|-------------|
| HBZDV4736 Fireplace Millivolt, NG, Oak Log Set, Clean View Kit, Traditional Brick Liner and Fan | |
| Kit (KFHBZDV4736N, KFLOGF36, KFHB47CVCK, KFHB47RLT and KFZ36FK (Suggested Remote | \$ 4,588.00 |
| ST1001A) | |

| Item Code | Item Name | Ship Weight | Retail Price | Stocked |
|----------------------------|---|-------------|--------------|---------|
| Unit | | | | |
| KFHBZDV4736N | Fireplace, Millivolt (as above) NG, 40,000 BTU | 135 lbs. | \$ 2,774.00 | N |
| KFHBZDV4736LP | Fireplace, Millivolt (as above) LP, 36,000 BTU | 135 lbs. | \$ 2,858.00 | N |
| KFHBZDV4736NE | Fireplace, IPI (as above) NG, 40,000 BTU | 135 lbs. | \$ 3,086.00 | N |
| KFHBZDV4736LPE | Fireplace, IPI (as above) LP, 36,000 BTU | 135 lbs. | \$ 3,172.00 | N |
| KF4740HBCKLP | Conversion Kit - Millivolt - To LP | 1 lbs. | \$ 87.00 | Υ |
| KF4740HBCKNG | Conversion Kit - Millivolt - To NG | 1 lbs. | \$ 87.00 | N |
| KF4740HBCKLPI | Conversion Kit - IPI - To LP | 1 lbs. | \$ 102.00 | Υ |
| KF4740HBCKNGI | Conversion Kit - IPI - To NG | 1 lbs. | \$ 102.00 | N |
| Log Set (Required | l for Each Unit) | | | |
| KFLOGF36 | Log Set - Fiber Split Oak | 12 lbs. | \$ 537.00 | Υ |
| Grill Kit or Design | er Clean View Kit (Required for Each Unit) | | | |
| KFHB47CVCK | Designer Clean View Circulating Kit | 20 lbs. | \$ 484.00 | Υ |
| KFHB47GBL | Grill Kit - Black | 6 lbs. | \$ 126.00 | N |
| Optional Brick or | Porcelain Liners | | | |
| KFHB47RLT | Refractory Fiber Brick Liner (4 PCE) - Traditional | 25 lbs. | \$ 445.00 | Υ |
| KFHB47RLH | Refractory Fiber Brick Liner (4 PCE) - Herringbone | 25 lbs. | \$ 445.00 | Υ |
| KFHB47RRH | Refractory Fiber Brick Liner (4 PCE) - Red Herringbone | 25 lbs. | \$ 445.00 | N |
| KFHB47PL | Porcelain Reflective Panel Liner (3 PCE) | 15 lbs. | \$ 697.00 | N |
| Optional Fireplac | e Accessories | | | |
| KFZ36FK | Fan Kit w/Variable Speed Wall Mount Control (Temperature Sensing) | 5 lbs. | \$ 348.00 | Y |
| KFZDVDFA | Duravent Fireplace Adapter - 23.5 Degree | 2.5 lbs. | \$ 119.00 | Υ |
| ICTM4AA4 | ICC Adapter | 2 lbs. | \$ 189.00 | Y |
| Decorate the Bot | tom of Your Fireplace with Log Bits | | | |
| KFVLBIT6 | Log Bits - Small Six Piece Kit | 2 lbs. | \$ 125.00 | Υ |

Kingsman

Zero Clearance Direct Vent Gas Fireplaces



| KFHBZDV4 | KFHBZDV4736 - Zero Clearance Direct Vent Gas Fireplace 47" | | | | | | |
|-----------------------|---|-------------|--------------|---------|--|--|--|
| | | | | | | | |
| Item Code | Item Name | Ship Weight | Retail Price | Stocked | | | |
| Optional Therm | ostats and Remote Controls | | | | | | |
| KFZ2MT | Thermostat Digital - Vertical Wall Mount - MV/PF1 | 1 lbs. | \$ 108.00 | Υ | | | |
| KFZ80PT | Thermostat Programmable Digital - Wall Mount - MV/PF1 | 0.5 lbs. | \$ 169.00 | N | | | |
| ST1001A | Remote Control On/Off - Millivolt (Section 800 AES Hearth Catalog) | #N/A | CATALOG | Υ | | | |
| KFGTRC | Remote Control Millivolt - Thermostat | 1 lbs. | \$ 295.00 | Υ | | | |
| KFGTMRCN | Remote Control Millivolt - Thermostat/Modulating - NG | 1 lbs. | \$ 419.00 | Υ | | | |
| KFGTMRCP | Remote Control Millivolt - Thermostat/Modulating - LP | 1 lbs. | \$ 419.00 | Υ | | | |
| KFGTFRCN | Remote Control Millivolt - Thermostat/Modulating/Fan - NG | 1.3 lbs. | \$ 666.00 | Υ | | | |
| KFGTFRCP | Remote Control Millivolt - Thermostat/Modulating/Fan - LP | 1.3 lbs. | \$ 666.00 | Υ | | | |
| KFEGTRC | Remote Control IPI Proflame 1 - Thermostat | 1.3 lbs. | \$ 348.00 | Υ | | | |
| KFEGTMRCN | Remote Control IPI Proflame 1 - Thermostat/Modulating - NG | 1.3 lbs. | \$ 473.00 | Υ | | | |
| KFEGTMRCP | Remote Control IPI Proflame 1 - Thermostat/Modulating - LP | 1.3 lbs. | \$ 473.00 | Υ | | | |
| KFEGTFRCN | Remote Control IPI PF1 - Thermostat/Modulating/Fan - NG | 1.3 lbs. | \$ 699.00 | Υ | | | |
| KFEGTFRCP | Remote Control IPI PF1 - Thermostat/Modulating/Fan - LP | 1.3 lbs. | \$ 699.00 | Υ | | | |
| KFWMBH | Wall Mount Battery Holder - Includes Mounting Bracket and 16ft Wire Harness | 1 lbs. | \$ 208.00 | N | | | |

Kingsman

Zero Clearance Direct Vent Gas Fireplaces



KFZCV34 - Zero Clearance Clean View Direct Vent Gas Fireplace

Listed for USA/Canada as a Decorative Vented Gas Fireplace, SIT Valve with Hi/Lo Flame Adjustment, Wall Switch Tempered Glass Viewing Area 25 1/4" W x 20 3/4" H, Safety Screen, Framing 33 1/4" W x 36 1/8" H x 18 1/8" D, 19,000 BTU's NG, 18,000 BTU's LP.

Uses KFZDVDFA/ICTM4AA4 Adapter, 4/7" Angled Flue

| Most Popular Package | Retail |
|---|-------------|
| ZCV34 Fireplace, IPI, NG, Eight Piece Log Set, Fan Kit and Remote (KFZCV34NE, KFLOGC44, | ć 2.250.00 |
| KFZ46FK and KFEGTRC) | \$ 3,258.00 |

| Harris Carda | Harris Maria | Chin Mainh | D - 4 | att Dates | Charlead |
|---------------------------|---|-------------|-------|------------|----------|
| Item Code | Item Name | Ship Weight | Ket | tail Price | Stocked |
| Unit | | | | | |
| KFZCV34N | Fireplace, Millivolt Valve (as above) NG | N/A | - | 2,052.00 | Υ |
| KFZCV34LP | Fireplace, Millivolt Valve (as above) LP | N/A | \$ | 2,128.00 | N |
| KFZCV34NE | Fireplace, IPI PF1 Valve (as above) NG | N/A | _ | 2,360.00 | Υ |
| KFZCV34LPE | Fireplace, IPI PF1 Valve (as above) LP | N/A | | 2,436.00 | N |
| KF34ZCVCKLP | Conversion Kit - Millivolt - To LP | 1 lbs. | \$ | 87.00 | N |
| KF34ZCVCKNG | Conversion Kit - Millivolt - To NG | 1 lbs. | \$ | 87.00 | N |
| KF34ZCVCKLPI | Conversion Kit - IPI - To LP | 1 lbs. | \$ | 102.00 | N |
| KF34ZCVCKNGI | Conversion Kit - IPI - To NG | 1 lbs. | \$ | 102.00 | N |
| Choose Grill for V | entilation or Other Optional Chase Solutions | | | | |
| KFV34EGS | Grill - Enclosure Side (Pair) - Unfinished (11 1/4" W X 6" H) | N/A | \$ | 320.00 | Υ |
| KFV34EG | Grill - Enclosure Front - Unfinished (32 5/16" W X 4 3/8"H) | N/A | \$ | 240.00 | Υ |
| Choose Log Set or | r Glass Media Accessories | | | | |
| KFLOGC44 | Log Set - Eight Piece - Burnt Oak | 14 lbs. | \$ | 202.00 | Υ |
| KFZ5GC | Glass Media - 1/2" Bronze - 5 lbs. | 5 lbs. | \$ | 102.00 | Υ |
| Optional Media A | accessories | | | | |
| KFRBCB1 | Cannonballs - Assorted Size and Colors | 16.5 lbs. | \$ | 376.00 | Υ |
| KFVLBIT6 | Log Bits - Small Six Piece Kit | 2 lbs. | \$ | 125.00 | Υ |
| Optional Liners | | | | | |
| KFZCV34RLT | Refractory Fiber Brick Liner (3 PCE) - Traditional | N/A | \$ | 358.00 | N |
| KFZCV34RLH | Refractory Fiber Brick Liner (3 PCE) - Herringbone | N/A | \$ | 358.00 | N |
| KFZCV34PL | Porcelain Reflective Panel Liner (3 PCE) | N/A | \$ | 468.00 | N |
| Optional Electrica | al Components | | | | |
| KFZ46FK | Fan Kit w/Variable Speed Wall Mount Control (Temperature Sensing) | 5 lbs. | \$ | 348.00 | Υ |
| Surrounds and Til | le Lip Kit | | | | |
| KFZCV34S1BL | Surround - Hearth Mount 2 3/4" Wide (Covers 33 7/8" W x 30 3/4" H) | N/A | \$ | 372.00 | N |
| KFZCV34S1PFBL | Surround - Picture Frame 4" Wide (Covers 36 5/16" W x 33 3/8" H) | N/A | \$ | 372.00 | N |
| KFZCV34S2PFBL | Surround - Picture Frame 1 5/8" Wide (Covers 31 11/16" W x 28 3/4" H) | N/A | \$ | 344.00 | N |
| KF34ZCVTLK | Tile Lip Kit | N/A | \$ | 68.00 | N |

Kingsman

Zero Clearance Direct Vent Gas Fireplaces



| KFZCV34 - Zero Clearance Clean View Direct Vent Gas Fireplace | | | | | | |
|---|--|-------------|---------------------|---------|--|--|
| | | | | | | |
| Item Code | Item Name | Ship Weight | Retail Price | Stocked | | |
| Optional Ther | mostats and Remote Controls | | | | | |
| KFZ2MT | Thermostat Digital - Vertical Wall Mount - MV/PF1 | 1 lbs. | \$ 108.00 | Υ | | |
| KFZ80PT | Thermostat Programmable Digital - Wall Mount - MV/PF1 | 0.5 lbs. | \$ 169.00 | Υ | | |
| KFWMBH | Wall Mount - Battery Backup Holder Kit - c/w 16 FT Harness - PF1/2 | 1 lbs. | \$ 208.00 | N | | |
| ST1001A | Remote Control On/Off - Millivolt (Section 800 AES Hearth Catalog) | N/A | CATALOG | Υ | | |
| KFGTRC | Remote Control Millivolt - Thermostat | 1 lbs. | \$ 295.00 | Υ | | |
| KFGTMRCN | Remote Control Millivolt - Thermostat/Modulating - NG | 1 lbs. | \$ 419.00 | Υ | | |
| KFGTMRCP | Remote Control Millivolt - Thermostat/Modulating - LP | 1 lbs. | \$ 419.00 | N | | |
| KFEGTRC | Remote Control IPI Proflame 1 - Thermostat | 1 lbs. | \$ 348.00 | Υ | | |
| KFEGTMRCN | Remote Control IPI Proflame 1 - Thermostat/Modulating - NG | 1 lbs. | \$ 473.00 | Υ | | |
| KFEGTMRCP | Remote Control IPI Proflame 1 - Thermostat/Modulating - LP | 1 lbs. | \$ 473.00 | Υ | | |
| Non-Vented C | Chase with Horizontal Venting Requires a Wall Thimble Shield | | | | | |
| KFZ58WTS | Horizontal Wall Thimble Shield (for Non Vented Chase) | 4.5 lbs. | \$ 44.00 | N | | |

Kingsman

Zero Clearance Direct Vent Gas Fireplaces



KFZCV34H - Zero Clearance Clean View Direct Vent Gas Fireplace

Listed for USA/Canada as a Decorative Vented Gas Fireplace, SIT Valve with Hi/Lo Flame Adjustment, Wall Switch Ceramic Glass Viewing Area 25 1/4" W x 20 3/4" H, Safety Screen, Framing 33 1/4" W x 36 1/8" H x 18 1/8" D, 19,000 BTU's NG, 18,000 BTU's LP.

Uses KFZDVDFA/ICTM4AA4 Adapter, 4/7" Angled Flue

| Most Popular Pa | ckage | | | Retail | |
|---------------------------------------|-----------|---|-------------|--------------|----|
| ZCV34 Fireplace, Mi KFLOGC44) (Sugges | | and Eight Piece Log Set <i>(KFZCV34NH, KFV34EG and</i>) | | \$ 2,942.00 | |
| Item Code | Item Name | | Ship Weight | Retail Price | St |
| Unit | | | | | |

| Item Code | Item Name | Ship Weight | Re | etail Price | Stocked |
|-------------------------|---|-------------|----|-------------|---------|
| Unit | | | | | |
| KFZCV34NH | Fireplace, Millivolt Valve (as above) NG | N/A | \$ | 2,500.00 | N |
| KFZCV34LPH | Fireplace, Millivolt Valve (as above) LP | N/A | \$ | 2,576.00 | N |
| KFZCV34NHE | Fireplace, IPI PF1 Valve (as above) NG | N/A | \$ | 2,808.00 | N |
| KFZCV34LPHE | Fireplace, IPI PF1 Valve (as above) LP | N/A | \$ | 2,884.00 | N |
| KF34ZCVCKLP | Conversion Kit - Millivolt - To LP | 1 lbs. | \$ | 87.00 | N |
| KF34ZCVCKNG | Conversion Kit - Millivolt - To NG | 1 lbs. | \$ | 87.00 | N |
| KF34ZCVCKLPI | Conversion Kit - IPI - To LP | 1 lbs. | \$ | 102.00 | N |
| KF34ZCVCKNGI | Conversion Kit - IPI - To NG | 1 lbs. | \$ | 102.00 | N |
| Choose Grill for | Ventilation or Other Optional Chase Solutions | | | | |
| KFV34EGS | Grill - Enclosure Side (Pair) - Unfinished (11 1/4" W X 6" H) | N/A | \$ | 320.00 | N |
| KFV34EG | Grill - Enclosure Front - Unfinished (32 5/16" W X 4 3/8"H) | N/A | \$ | 240.00 | N |
| Choose Log Set | or Glass Media | | | | |
| KFLOGC44 | Log Set - Eight Piece - Burnt Oak | 14 lbs. | \$ | 202.00 | Υ |
| KFZ5GC | Glass Media - 1/2" Bronze - 5 lbs. | 5 lbs. | \$ | 102.00 | Υ |
| Choose Media A | Accessories | | | | |
| KFRBCB1 | Cannonballs - Assorted size and colors | 16 .5 lbs. | \$ | 376.00 | Υ |
| KFVLBIT6 | Log Bits - Small Six Piece Kit | 2 lbs. | \$ | 125.00 | Υ |
| Optional Liners | | | | | |
| KFZCV34RLT | Refractory Fiber Brick Liner (3 PCE) - Traditional | N/A | \$ | 358.00 | N |
| KFZCV34RLH | Refractory Fiber Brick Liner (3 PCE) - Herringbone | N/A | \$ | 358.00 | N |
| KFZCV34PL | Porcelain Reflective Panel Liner (3 PCE) | N/A | \$ | 468.00 | N |
| Optional Electri | cal Components | | | | |
| KFZ46FK | Fan Kit w/Variable Speed Wall Mount Control (Temperature Sensing) | 5 lbs. | \$ | 348.00 | Υ |
| Surrounds and | File Lip Kit | | | | |
| KFZCV34S1BL | Surround - Hearth Mount 2 3/4" Wide (Covers 33 7/8" W x 30 3/4" H) | N/A | \$ | 372.00 | N |
| KFZCV34S1PFBL | Surround - Picture Frame 4" Wide (Covers 36 5/16" W x 33 3/8" H) | N/A | \$ | 372.00 | N |
| KFZCV34S2PFBL | Surround - Picture Frame 1 5/8" Wide (Covers 31 11/16" W x 28 3/4" H) | N/A | \$ | 344.00 | N |
| KF34ZCVTLK | Tile Lip Kit | N/A | \$ | 68.00 | N |

Kingsman

Zero Clearance Direct Vent Gas Fireplaces



| KFZCV34H - Zero Clearance Clean View Direct Vent Gas Fireplace | | | | | | |
|--|--|-------------|---------------------|---------|--|--|
| | | | | | | |
| Item Code | Item Name | Ship Weight | Retail Price | Stocked | | |
| Optional Thermo | stats and Remote Controls | | | | | |
| KFZ2MT | Thermostat Digital - Vertical Wall Mount - MV/PF1 | 1 lbs. | \$ 108.00 | Υ | | |
| KFZ80PT | Thermostat Programmable Digital - Wall Mount - MV/PF1 | 0.5 lbs. | \$ 169.00 | Υ | | |
| KFWMBH | Wall Mount - Battery Backup Holder Kit - c/w 16 FT Harness - PF1/2 | 1 lbs. | \$ 208.00 | N | | |
| ST1001A | Remote Control On/Off - Millivolt (Section 800 AES Hearth Catalog) | N/A | CATALOG | Υ | | |
| KFGTRC | Remote Control Millivolt - Thermostat | 1 lbs. | \$ 295.00 | Υ | | |
| KFGTMRCN | Remote Control Millivolt - Thermostat/Modulating - NG | 1 lbs. | \$ 419.00 | Υ | | |
| KFGTMRCP | Remote Control Millivolt - Thermostat/Modulating - LP | 1 lbs. | \$ 419.00 | N | | |
| KFEGTRC | Remote Control IPI Proflame 1 - Thermostat | 1 lbs. | \$ 348.00 | Υ | | |
| KFEGTMRCN | Remote Control IPI Proflame 1 - Thermostat/Modulating - NG | 1 lbs. | \$ 473.00 | Υ | | |
| KFEGTMRCP | Remote Control IPI Proflame 1 - Thermostat/Modulating - LP | 1 lbs. | \$ 473.00 | Υ | | |
| Non-Vented Chas | e with Horizontal Venting Requires a Wall Thimble Shield | | | | | |
| KFZ58WTS | Horizontal Wall Thimble Shield (for Non Vented Chase) | 4.5 lbs. | \$ 44.00 | N | | |

Kingsman

Zero Clearance Direct Vent Gas Fireplaces



KFZCV39 - Zero Clearance Clean View Direct Vent Gas Fireplace

Listed for USA/Canada as a Decorative Vented Gas Fireplace, SIT Valve with Hi/Lo Flame Adjustment, Wall Switch, Tempered Glass, Viewing Area 29 5/8" W x 24 1/8" H, Safety Screen, Framing 39 1/2" W x 37 7/8" H x 18 1/2" D, Uses KFZDVDFA/ICTM4AA4 Adapter, 4/7" Angled Flue

FOR UNIT BODIES W/"VENTILATED CHASE COMPATIBLE" IN DESCRIPTION - The Fireplace Chase may be Vented for Cool Touch Walls and Reduced Mantel Clearances. Ventilation Plates Must be Removed from Top of Appliance. Minimum Enclosure Height for a Vented Chase is 72". See Installation Manual for Details.

Best Selling Package Retail

ZCV39 Fireplace IPI, NG, Five Piece Log Set, Brick Herringbone Liner, Fan Kit and Remote (KFZCV39NE, KFLOGF3, KFZCV39RLH, KFZ46FK and KFEGTRC)

\$ 4,120.00

| Item Code | Item Name | Ship Weight | Retail Price | Stocked |
|--------------------------|--|-------------|--------------|---------|
| Unit | | | | |
| KFZCV39N | Fireplace, Millivolt Valve, Ventilated Chase Compatible (as above) NG, 25,000 BTU | 150 lbs. | \$ 2,211.00 | Υ |
| KFZCV39LP-NONVC | Fireplace, Millivolt Valve, (as above) LP, 25,000 BTU LIMITED TO STOCK ON HAND | #N/A | \$ 2,287.00 | N |
| KFZCV39LP | Fireplace, Millivolt Valve, Ventilated Chase Compatible (as above) LP, 25,000 BTU WILL NOT SHIP UNTIL KFZCV39LP-NONVC STOCK DEPLETED | 150 lbs. | \$ 2,287.00 | TBD |
| KFZCV39NE | Fireplace, IPI Valve, Ventilated Chase Compatible (as above) NG, 25,000 BTU | 150 lbs. | \$ 2,519.00 | Y |
| KFZCV39LPE | Fireplace, IPI Valve, Ventilated Chase Compatible (as above) LP, 25,000 BTU | 150 lbs. | \$ 2,596.00 | Y |
| KF39ZCVCKLP | Conversion Kit - Millivolt - To LP | 1 lbs. | \$ 87.00 | Y |
| KF39ZCVCKNG | Conversion Kit - Millivolt - To NG | 1 lbs. | \$ 87.00 | N |
| KF39ZCVCKLPI | Conversion Kit - IPI - To LP | 1 lbs. | \$ 102.00 | Υ |
| KF39ZCVCKNGI | Conversion Kit - IPI - To NG | 1 lbs. | \$ 102.00 | N |
| Ventilating Enclo | sure - Choose Grill or Other Chase Option Per Manual | | | |
| KFV39EGS | FOR VENTILATED UNITS ONLY - Grill - Enclosure Side (Pair) - Unfinished - (Opening 12 1/2" x 6 1/8") | - | \$ 352.00 | Υ |
| KFV39EG | FOR VENTILATED UNITS ONLY - Grill - Enclosure Front - Unfinished - (Opening 36 1/2" x 3 5/8") | - | \$ 248.00 | Υ |
| Log Set, Rock Set | , or Glass Set (One Required for Each Unit) | | | |
| KFLOGF3 | Log Set - Five Piece - Fiber Split Oak | 7 lbs. | \$ 393.00 | Υ |
| KFLOGC3 | Log Set - Five Piece - Glo-Cast (Concrete) Split Oak LIMITED TO STOCK ON HAND | 20 lbs. | \$ 311.00 | Y |
| KFZCV39GT | Glass Tray for KFZCV39 - (Requires 15 lbs. of Glass Media) | 8 lbs. | \$ 165.00 | Υ |
| KFZ5GC | Glass Media - 1/2" Bronze - 5 lbs. | 5 lbs. | \$ 102.00 | Υ |
| KFRBCB1 | Cannonballs - Assorted Size and Colors | 16.5 lbs. | \$ 376.00 | Υ |
| KFULK2 | Universal Light Kit - Two Lamps (for use with KFZCV39GT Glass Tray) | 5 lbs. | \$ 295.00 | Υ |
| Surrounds and Sa | afety Screens | | | |
| KFZCV39S1BL | Surround - Hearth Mount 4" Wide (Covers 40 5/8" W x 35" H) | 11 lbs. | \$ 392.00 | Y |
| KFZCV39S1PFBL | Surround - Picture Frame 4" Wide (Covers 40 5/8" x 37" H) | 15 lbs. | \$ 392.00 | N |
| KFZCV39S2PFBL | Surround - Picture Frame 1 5/8" Wide (Covers 36 1/8" W x 32 1/2" H) | 15 lbs. | \$ 357.00 | Y |

800

Fireplaces, Inserts & Stoves

Index

100

Kingsman Zero Clearance Direct Vent Gas Fireplaces

200



| KFZCV39 - Zero Clearance Clean View Direct Vent Gas Fireplace | | | | | |
|---|---|-------------|--------------|---------|--|
| Item Code | Item Name | Shin Weight | Retail Price | Stocked | |
| Fireplace Access | | Ship Weight | Retail Frice | Stocked | |
| | · · | 4.5. Us s | ¢ 202.00 | V | |
| KFZCV39RLT | Refractory Fiber Brick Liner (3PCE) - Traditional | 15 lbs. | \$ 393.00 | Y | |
| KFZCV39RLH | Refractory Fiber Brick Liner (3PCE) - Herringbone | 15 lbs. | \$ 393.00 | Y | |
| KFZCV39RRH | Refractory Fiber Brick Liner (3PCE) - Red Herringbone | 15 lbs. | \$ 393.00 | Υ | |
| KFZCV39RLS | Refractory Fiber Brick Liner (3PCE) - Stacked Brick | 15 lbs. | \$ 393.00 | Υ | |
| KFZCV39PL | Porcelain Reflective Panel Liner (3PCE) | 22 lbs. | \$ 484.00 | Υ | |
| KFZ46FK | Fan Kit w/Variable Speed Wall Mount Control (Temperature Sensing) | 5 lbs. | \$ 348.00 | Y | |
| KFZDVDFA | Duravent Fireplace Adapter - 23.5 Degree | 2.5 lbs. | \$ 119.00 | Υ | |
| ICTM4AA4 | ICC Adapter | 2 lbs. | \$ 189.00 | Υ | |
| KFZCVTLK | Tile Lip Kit (for Finishing Materials - Tile and Brick) | 3 lbs. | \$ 68.00 | Υ | |
| Log Bit Decoration | ons | | | | |
| KFVLBIT6 | Log Bits - Small Six Piece Kit | 2 lbs. | \$ 125.00 | Υ | |
| Thermostats and | Remote Controls | | | | |
| KFZ2MT | Thermostat Digital - Vertical Wall Mount - MV/PF1 | 1 lbs. | \$ 108.00 | Υ | |
| KFZ80PT | Thermostat Programmable Digital Millivolt Wall Mount | 0.5 lbs. | \$ 169.00 | N | |
| ST1001A | Remote Control On/Off - Millivolt (Section 800 AES Hearth Catalog) | #N/A | CATALOG | Υ | |
| KFGTRC | Remote Control Millivolt - Thermostat | 1 lbs. | \$ 295.00 | Υ | |
| KFGTMRCN | Remote Control Millivolt - Thermostat/Modulating - NG | 1 lbs. | \$ 419.00 | Υ | |
| KFGTMRCP | Remote Control Millivolt - Thermostat/Modulating - LP | 1 lbs. | \$ 419.00 | Y | |
| KFGTFRCN | Remote Control Millivolt - Thermostat/Modulating/Fan - NG | 1.3 lbs. | \$ 666.00 | Υ | |
| KFGTFRCP | Remote Control Millivolt - Thermostat/Modulating/Fan - LP | 1.3 lbs. | \$ 666.00 | Υ | |
| KFEGTRC | Remote Control IPI Proflame 1 - Thermostat | 1.3 lbs. | \$ 348.00 | Υ | |
| KFEGTMRCN | Remote Control IPI Proflame 1 - Thermostat/Modulating - NG | 1.3 lbs. | \$ 473.00 | Υ | |
| KFEGTMRCP | Remote Control IPI Proflame 1 - Thermostat/Modulating - LP | 1.3 lbs. | \$ 473.00 | Y | |
| KFEGTFRCN | Remote Control IPI - Thermostat/Modulating/Fan - NG | 1.3 lbs. | \$ 699.00 | Υ | |
| KFEGTFRCP | Remote Control IPI - Thermostat/Modulating/Fan - LP | 1.3 lbs. | \$ 699.00 | Υ | |
| KFWMBH | Wall Mount Battery Holder - Includes Mounting Bracket and 16ft Wire Harness | 1 lbs. | \$ 208.00 | N | |

733

Kingsman

Zero Clearance Direct Vent Gas Fireplaces



KFZCV39H - Zero Clearance Clean View Direct Vent Gas Fireplace

Listed for USA/Canada as a Vented Gas Fireplace Heater, SIT Valve with Hi/Lo Flame Adjustment, Wall Switch, Ceramic Glass, Viewing Area 29 5/8" W x 24 1/8" H, Safety Screen, Framing 39 1/2" W x 37 7/8" H x 18 1/2" D, Uses KFZDVDFA/ICTM4AA4 Adapter, 4/7"

Angled Flue

FOR UNIT BODIES W/"VENTILATED CHASE COMPATIBLE" IN DESCRIPTION - The Fireplace Chase may be Vented for Cool Touch Walls and Reduced Mantel Clearances. Ventilation Plates Must be Removed from Top of Appliance. Minimum Enclosure Height for a Vented Chase is 72". See Installation Manual for Details.

Best Selling Package Retail

ZCV39 Fireplace Millivolt, NG, Five Piece Log Set, Brick Herringbone Log Set and Fan Kit (KFZCV39NH, KFLOGF3, KFZCV39RLH and KFZ46FK) (Suggested Remote ST1001A)

\$ 4,384.00

| Item Code | Item Name | Ship Weight | Retail Price | Stocked |
|--------------------------|--|-------------|--------------|---------|
| Unit | | | | |
| KFZCV39NH-NONVC | Fireplace, Millivolt Valve (as above) NG, 28,000 BTU LIMITED TO STOCK ON HAND | #N/A | \$ 2,905.00 | N |
| KFZCV39LPH- NONVC | Fireplace, Millivolt Valve, (as above) LP, 29,000 BTU LIMITED TO STOCK ON HAND | #N/A | \$ 2,982.00 | N |
| KFZCV39NH | Fireplace, Millivolt Valve Ventilated Chase Compatible (as above) NG, 28,000 BTU WILL NOT SHIP UNTIL KFZCV39NH-NONVC STOCK DEPLETED | 150 lbs. | \$ 2,905.00 | Υ |
| KFZCV39LPH | Fireplace, Millivolt Valve Ventilated Chase Compatible (as above) LP, 29,000 BTU WILL NOT SHIP UNTIL KFZCV39LPH-NONVC STOCK DEPLETED | 150 lbs. | \$ 2,982.00 | N |
| KFZCV39NHE | Fireplace, IPI Valve, Ventilated Chase Compatible (as above) NG, 28,000 BTU | 150 lbs. | \$ 3,216.00 | Y |
| KFZCV39LPHE | Fireplace, IPI Valve, Ventilated Chase Compatible (as above) LP, 29,000 BTU | 150 lbs. | \$ 3,293.00 | N |
| KF39ZCVCKLPH | Conversion Kit - Millivolt - To LP | 1 lbs. | \$ 87.00 | Y |
| KF39ZCVCKNGH | Conversion Kit - Millivolt - To NG | 1 lbs. | \$ 87.00 | N |
| KF39ZCVCKLPHI | Conversion Kit - IPI - To LP | 1 lbs. | \$ 102.00 | Y |
| KF39ZCVCKNHI | Conversion Kit - IPI - To NG | 1 lbs. | \$ 102.00 | N |
| Ventilating Enclo | sure - Choose Grill or Other Chase Option Per Manual | | | |
| KFV39EGS | FOR VENTILATED UNITS ONLY - Grill - Enclosure Side (Pair) - Unfinished - (Opening 12 1/2" x 6 1/8") | - | \$ 352.00 | Υ |
| KFV39EG | FOR VENTILATED UNITS ONLY - Grill - Enclosure Front - Unfinished - (Opening 36 1/2" x 3 5/8") | - | \$ 248.00 | Υ |
| Log Set, Rock Set | , or Glass Set (One Required for Each Unit) | | | |
| KFLOGF3 | Log Set - Five Piece - Fiber Split Oak | 7 lbs. | \$ 393.00 | Y |
| KFLOGC3 | Log Set - Five Piece - Glo-Cast (Concrete) Split Oak LIMITED TO STOCK ON HAND | 20 lbs. | \$ 311.00 | Υ |
| KFZCV39GT | Glass Tray for KFZCV39 - (Requires 15 lbs. of Glass Media) | 8 lbs. | \$ 165.00 | Y |
| KFZ5GC | Glass Media - 1/2" Bronze - 5 lbs. | 5 lbs. | \$ 102.00 | Y |
| KFRBCB1 | Cannonballs - Assorted Size and Colors | 16.5 lbs. | \$ 376.00 | Y |
| KFULK2 | Universal Light Kit - Two Lamps (for use with KFZCV39/42GT Glass Tray) | 5 lbs. | \$ 295.00 | Υ |
| Surrounds and Sa | afety Screens | | | |
| KFZCV39S1BL | Surround - Hearth Mount 4" Wide (Covers 40 5/8" W x 35" H) | 11 lbs. | \$ 392.00 | Y |
| KFZCV39S1PFBL | Surround - Picture Frame 4" Wide (Covers 40 5/8" x 37 H) | 15 lbs. | \$ 392.00 | N |
| KFZCV39S2PFBL | Surround - Picture Frame 1 5/8" Wide (Covers 36 1/8" W x 32 1/2" H) | 15 lbs. | \$ 357.00 | Υ |

Kingsman Zero Clearance Direct Vent Gas Fireplaces



900

| KFZCV39H - Zero Clearance Clean View Direct Vent Gas Fireplace | | | | | |
|--|---|-------------|--------------|---------|--|
| | | | | | |
| Item Code | Item Name | Ship Weight | Retail Price | Stocked | |
| Fireplace Access | ories Options | | | | |
| KFZCV39RLT | Refractory Fiber Brick Liner (3PCE) - Traditional | 15 lbs. | \$ 393.00 | Υ | |
| KFZCV39RLH | Refractory Fiber Brick Liner (3PCE) - Herringbone | 15 lbs. | \$ 393.00 | Υ | |
| KFZCV39RRH | Refractory Fiber Brick Liner (3PCE) - Red Herringbone | 15 lbs. | \$ 393.00 | Υ | |
| KFZCV39RLS | Refractory Fiber Brick Liner (3PCE) - Stacked Brick | 15 lbs. | \$ 393.00 | Υ | |
| KFZCV39PL | Porcelain Reflective Panel Liner (3PCE) | 22 lbs. | \$ 484.00 | Υ | |
| KFZ46FK | Fan Kit w/Variable Speed Wall Mount Control (Temperature Sensing) | 5 lbs. | \$ 348.00 | Υ | |
| KFZDVDFA | Duravent Fireplace Adapter - 23.5 Degree | 2.5 lbs. | \$ 119.00 | Υ | |
| ICTM4AA4 | ICC Adapter | 2 lbs. | \$ 189.00 | Υ | |
| KFZCVTLK | Tile Lip Kit (for Finishing Materials - Tile and Brick) | 3 lbs. | \$ 68.00 | Υ | |
| Log Bit Decoration | ons | | | | |
| KFVLBIT6 | Log Bits - Small Six Piece Kit | 2 lbs. | \$ 125.00 | Υ | |
| Thermostats and | Remote Controls | | | | |
| KFZ2MT | Thermostat Digital - Vertical Wall Mount - MV/PF1 | 1 lbs. | \$ 108.00 | Υ | |
| KFZ80PT | Thermostat Programmable Digital Millivolt Wall Mount | 0.5 lbs. | \$ 169.00 | N | |
| ST1001A | Remote Control On/Off - Millivolt (Section 800 AES Hearth Catalog) | #N/A | CATALOG | Υ | |
| KFGTRC | Remote Control Millivolt - Thermostat | 1 lbs. | \$ 295.00 | Υ | |
| KFGTMRCN | Remote Control Millivolt - Thermostat/Modulating - NG | 1 lbs. | \$ 419.00 | Υ | |
| KFGTMRCP | Remote Control Millivolt - Thermostat/Modulating - LP | 1 lbs. | \$ 419.00 | Υ | |
| KFGTFRCN | Remote Control Millivolt - Thermostat/Modulating/Fan - NG | 1.3 lbs. | \$ 666.00 | Υ | |
| KFGTFRCP | Remote Control Millivolt - Thermostat/Modulating/Fan - LP | 1.3 lbs. | \$ 666.00 | Υ | |
| KFEGTRC | Remote Control IPI Proflame 1 - Thermostat | 1.3 lbs. | \$ 348.00 | Υ | |
| KFEGTMRCN | Remote Control IPI Proflame 1 - Thermostat/Modulating - NG | 1.3 lbs. | \$ 473.00 | Υ | |
| KFEGTMRCP | Remote Control IPI Proflame 1 - Thermostat/Modulating - LP | 1.3 lbs. | \$ 473.00 | Υ | |
| KFEGTFRCN | Remote Control IPI - Thermostat/Modulating/Fan - NG | 1.3 lbs. | \$ 699.00 | Υ | |
| KFEGTFRCP | Remote Control IPI - Thermostat/Modulating/Fan - LP | 1.3 lbs. | \$ 699.00 | Υ | |
| KFWMBH | Wall Mount Battery Holder - Includes Mounting Bracket and 16ft Wire Harness | 1 lbs. | \$ 208.00 | N | |

735

Kingsman

Zero Clearance Direct Vent Gas Fireplaces



KFZCV42 - Zero Clearance Clean View Direct Vent Gas Fireplace

Listed for USA/Canada as a Decorative Vented Gas Fireplace, SIT Valve with Hi/Lo Flame Adjustment, Wall Switch, Tempered Glass, Viewing Area 33 5/8" W x 27 1/4" H, Safety Screen, Framing 42 1/2" W x 41" H x 18 1/2" D, Uses KFZDVDFA/ICTM4AA4 Adapter, 4/7"

Angled Flue

FOR UNIT BODIES W/"VENTILATED CHASE COMPATIBLE" IN DESCRIPTION - The Fireplace Chase may be Vented for Cool Touch Walls and Reduced Mantel Clearances. Ventilation Plates Must be Removed from Top of Appliance. Minimum Enclosure Height for a Vented Chase is 72". See Installation Manual for Details.

Best Selling Package Retail

ZCV42 Fireplace IPI, Five Piece Log Set, Brick Herringbone Liner and Fan Kit (KFZCV42NE, KFLOGF3, KFZCV42RLH, KFZ46FK) (Suggested Remote ST1001A)

\$ 3,960.00

| Item Code | Item Name | Ship Weight | Retail Price | Stocked |
|--------------------------|--|-------------|--------------|---------|
| Unit | | | | |
| KFZCV42N-NONVC | Fireplace, Millivolt Valve (as above) NG, 25,000 BTU LIMITED TO STOCK ON HAND | #N/A | \$ 2,479.00 | N |
| KFZCV42N | Fireplace, Millivolt Valve Ventilated Chase Compatible (as above) NG, 25,000 BTU WILL NOT SHIP UNTIL KFZCV42N-NONVC STOCK DEPLETED | 154 lbs. | \$ 2,479.00 | Y |
| KFZCV42LP | Fireplace, Millivolt Valve, Ventilated Chase Compatible (as above) LP, 25,000 BTU | 154 lbs. | \$ 2,557.00 | Y |
| KFZCV42NE | Fireplace, IPI Valve, Ventilated Chase Compatible (as above) NG, 25,000 BTU | 154 lbs. | \$ 2,791.00 | Υ |
| KFZCV42LPE | Fireplace, IPI Valve, Ventilated Chase Compatible (as above) LP, 25,000 BTU | 154 lbs. | \$ 2,868.00 | N |
| KF42ZCVCKLP | Conversion Kit - Millivolt - To LP | 1 lbs. | \$ 87.00 | Υ |
| KF42ZCVCKNG | Conversion Kit - Millivolt - To NG | 1 lbs. | \$ 87.00 | N |
| KF42ZCVCKLPI | Conversion Kit - IPI - To LP | 1 lbs. | \$ 102.00 | Υ |
| KF42ZCVCKNGI | Conversion Kit - IPI - To NG | 1 lbs. | \$ 102.00 | N |
| Ventilating Enclo | sure - Choose Grill or Other Chase Option Per Manual | | | |
| KFV39EGS | FOR VENTILATED UNITS ONLY - Grill - Enclosure Side (Pair) - Unfinished - (Opening 12 1/2" x 6 1/8") | - | \$ 352.00 | Υ |
| KFV39EG | FOR VENTILATED UNITS ONLY - Grill - Enclosure Front - Unfinished - (Opening 36 1/2" x 3 5/8") | - | \$ 248.00 | Υ |
| Log Set, Rock Set | , Or Glass Set (One Required for Each Unit) | | | |
| KFLOGF3 | Log Set - Five Piece - Fiber Split Oak | 7 lbs. | \$ 393.00 | Υ |
| KFLOGC3 | Log Set - Five Piece - Glo-Cast (Concrete) Split Oak LIMITED TO STOCK ON HAND | 20 lbs. | \$ 311.00 | Υ |
| KFZCV42GT | Glass Tray for KFZCV42 - (Requires 20 lbs. of Glass Media) | 8 lbs. | \$ 174.00 | Υ |
| KFZ5GC | Glass Media - 1/2" Bronze - 5 lbs. | 5 lbs. | \$ 102.00 | Υ |
| KFRBCB1 | Cannonballs - Assorted Size and Colors | 16.5 lbs. | \$ 376.00 | Υ |
| KFULK2 | Universal Light Kit - Two Lamps (for use with KFZCV39/42GT Glass Tray) | 5 lbs. | \$ 295.00 | Υ |
| Surrounds and Sa | afety Screens | | | |
| KFZCV42S1BL | Surround - Hearth Mount 4" Wide (Covers 44 5/8" W x 38 1/8" H) | 11 lbs. | \$ 444.00 | Υ |
| KFZCV42S1PFBL | Surround - Picture Frame 4" Wide (Covers 44 5/8" x 40 1/8" H) | 15 lbs. | \$ 444.00 | Υ |
| KFZCV42S2PFBL | Surround - Picture Frame 1 5/8" Wide (Covers 40 1/8" W x 35 5/8" H) | 15 lbs. | \$ 392.00 | Υ |

Kingsman Zero Clearance Direct Vent Gas Fireplaces



| KFZCV42 - Zero Clearance Clean View Direct Vent Gas Fireplace | | | | | |
|---|---|-------------|--------------|---------|--|
| 207 12 | zero dicarance cican frem birect fent cas i | . cp.acc | | | |
| Item Code | Item Name | Ship Weight | Retail Price | Stocked | |
| Fireplace Acce | ssories Options | | | | |
| KFZCV42RLT | Refractory Fiber Brick Liner (3PCE) - Traditional | 15 lbs. | \$ 428.00 | Υ | |
| KFZCV42RLH | Refractory Fiber Brick Liner (3PCE) - Herringbone | 15 lbs. | \$ 428.00 | Υ | |
| KFZCV42RRH | Refractory Fiber Brick Liner (3PCE) - Red Herringbone | 15 lbs. | \$ 428.00 | N | |
| KFZCV42RLS | Refractory Fiber Brick Liner (3PCE) - Stacked Brick | 15 lbs. | \$ 428.00 | Υ | |
| KFZCV42PL | Porcelain Reflective Panel Liner (3PCE) | 22 lbs. | \$ 520.00 | Y | |
| KFZ46FK | Fan Kit w/Variable Speed Wall Mount Control (Temperature Sensing) | 5 lbs. | \$ 348.00 | Υ | |
| KFZDVDFA | Duravent Fireplace Adapter - 23.5 Degree | 2.5 lbs. | \$ 119.00 | Y | |
| ICTM4AA4 | ICC Adapter | 2 lbs. | \$ 189.00 | Υ | |
| KFZCVTLK | Tile Lip Kit (for Finishing Materials - Tile and Brick) | 3 lbs. | \$ 68.00 | Υ | |
| Log Bit Decora | tions | | | | |
| KFVLBIT6 | Log Bits - Small Six Piece Kit | 2 lbs. | \$ 125.00 | Y | |
| Thermostats a | nd Remote Controls | | | | |
| KFZ2MT | Thermostat Digital - Vertical Wall Mount - MV/PF1 | 1 lbs. | \$ 108.00 | Υ | |
| KFZ80PT | Thermostat Programmable Digital Millivolt Wall Mount | 0.5 lbs. | \$ 169.00 | N | |
| ST1001A | Remote Control On/Off - Millivolt (Section 800 AES Hearth Catalog) | #N/A | CATALOG | Υ | |
| KFGTRC | Remote Control Millivolt - Thermostat | 1 lbs. | \$ 295.00 | Υ | |
| KFGTMRCN | Remote Control Millivolt - Thermostat/Modulating - NG | 1 lbs. | \$ 419.00 | Υ | |
| KFGTMRCP | Remote Control Millivolt - Thermostat/Modulating - LP | 1 lbs. | \$ 419.00 | Υ | |
| KFGTFRCN | Remote Control Millivolt - Thermostat/Modulating/Fan - NG | 1.3 lbs. | \$ 666.00 | Υ | |
| KFGTFRCP | Remote Control Millivolt - Thermostat/Modulating/Fan - LP | 1.3 lbs. | \$ 666.00 | Υ | |
| KFEGTRC | Remote Control IPI Proflame 1 - Thermostat | 1.3 lbs. | \$ 348.00 | Υ | |
| KFEGTMRCN | Remote Control IPI Proflame 1 - Thermostat/Modulating - NG | 1.3 lbs. | \$ 473.00 | Υ | |
| KFEGTMRCP | Remote Control IPI Proflame 1 - Thermostat/Modulating - LP | 1.3 lbs. | \$ 473.00 | Υ | |
| KFEGTFRCN | Remote Control IPI - Thermostat/Modulating/Fan - NG | 1.3 lbs. | \$ 699.00 | Y | |
| KFEGTFRCP | Remote Control IPI - Thermostat/Modulating/Fan - LP | 1.3 lbs. | \$ 699.00 | Y | |
| KFWMBH | Wall Mount Battery Holder - Includes Mounting Bracket and 16ft Wire Harness | 1 lbs. | \$ 208.00 | N | |

Kingsman

Multi-Sided Direct Vent Gas Fireplaces



KFZCV42H - Zero Clearance Clean View Direct Vent Gas Fireplace

Listed for USA/Canada as a Vented Gas Fireplace Heater, SIT Valve with Hi/Lo Flame Adjustment, Wall Switch, Ceramic Glass Viewing Area 33 5/8" W x 27 1/4" H, Safety Screen, Framing 42 1/2" W x 41" H x 18 1/2" D, Uses KFZDVDFA/ICTM4AA4 Adapter, 4/7" Angled Flue

FOR UNIT BODIES W/"VENTILATED CHASE COMPATIBLE" IN DESCRIPTION - The Fireplace Chase may be Vented for Cool Touch Walls and Reduced Mantel Clearances. Ventilation Plates Must be Removed from Top of Appliance. Minimum Enclosure Height for a Vented Chase is 72". See Installation Manual for Details.

Best Selling Package

ZCV42 Fireplace IPI, NG, Five Piece Log Set, Brick Herringbone Liner and Fan Kit (KFZCV42NHE, KFLOGF3, KFZCV42RLH and KFZ46FK) (Suggested Remote ST1001A)

\$ 5,018.00

| Unit KFZCV42NH-NONVC | | | | | | |
|--|---------------------------|--|-------------|----|-------------|---------|
| Fireplace, Millivolt Valve (as above) NG, 29,500 BTU LIMITED TO STOCK ON HAND N KFZCV42LPH- Fireplace, Millivolt Valve, (as above) LP, 29,000 BTU LIMITED TO STOCK ON HAND N KFZCV42LPH- Fireplace, Millivolt Valve, (as above) LP, 29,000 BTU LIMITED TO STOCK ON HAND N KFZCV42NH Fireplace, Millivolt Valve Ventilated Chase Compatible (as above) NG, 29,500 BTU WILL NOT SHIP UNTIL KFZCV42NH-NONVC STOCK DEPLETED 154 lbs. \$ 3,540.00 TBD | Item Code | Item Name | Ship Weight | Re | etail Price | Stocked |
| N | Unit | | | | | |
| NONVC ON HAND | KFZCV42NH-NONVC | ON HAND | #N/A | \$ | 3,540.00 | N |
| The Nonvector Time Nonvector Nonve | KFZCV42LPH- | Fireplace, Millivolt Valve, (as above) LP, 29,000 BTU LIMITED TO STOCK | #NI/A | خ | 2 617 00 | NI |
| 154 lbs. 154 lbs. | NONVC | ON HAND | #IN/A | ڔ | 3,017.00 | IN |
| RFZCV42LPH 29,000 BTU WILL NOT SHIP UNTIL KFZCV42LPH-NONVC STOCK DEPLETED 154 lbs. \$ 3,617.00 18D | KFZCV42NH | | 154 lbs. | \$ | 3,540.00 | TBD |
| STU | KFZCV42LPH | | 154 lbs. | \$ | 3,617.00 | TBD |
| N | KFZCV42NHE | вти | 154 lbs. | \$ | 3,849.00 | N |
| KF42ZCVCKNGH Conversion Kit - Millivolt - To NG 1 lbs. \$ 87.00 N KF42ZCVCKLPHI Conversion Kit - IPI - To LP 1 lbs. \$ 102.00 Y KF42ZCVCKNGHI Conversion Kit - IPI - To NG 1 lbs. \$ 102.00 N Ventilating Enclosure - Choose Grill or Other Chase Option Per Manual FOR VENTILATED UNITS ONLY - Grill - Enclosure Side (Pair) - Unfinished - (Opening 12 1/2" x 6 1/8") FOR VENTILATED UNITS ONLY - Grill - Enclosure Front - Unfinished - (Opening 36 1/2" x 3 5/8") Log Set, Rock Set, or Glass Set (One Required for Each Unit) KFLOGF3 Log Set - Five Piece - Fiber Split Oak Log Set - Five Piece - Glo-Cast (Concrete) Split Oak LIMITED TO STOCK ON HAND Log Set - Five Piece - Glo-Cast (Concrete) Split Oak LIMITED TO STOCK ON HAND KFZCV42GT Glass Tray for KFZCV42 - (Requires 20 lbs. of Glass Media) KFZSGC Glass Media - 1/2" Bronze - 5 lbs. \$ 174.00 Y KFRBCB1 Cannonballs - Assorted Size and Colors KFRUK2 Universal Light Kit - Two Lamps (for use with KFZCV39/42GT Glass Tray) Surrounds and Safety Screens KFZCV42S1BL Surround - Picture Frame 4" Wide (Covers 44 5/8" x 40 1/8" H) 1 lbs. \$ 444.00 Y KFZCV42S1PFBL Surround - Picture Frame 4" Wide (Covers 44 5/8" x 40 1/8" H) 1 lbs. \$ 444.00 Y | KFZCV42LPHE | | 154 lbs. | \$ | 3,926.00 | N |
| KF42ZCVCKLPHI Conversion Kit - IPI - To LP | KF42ZCVCKLPH | Conversion Kit - Millivolt - To LP | 1 lbs. | \$ | 87.00 | N |
| Ventilating Enclosure - Choose Grill or Other Chase Option Per Manual FOR VENTILATED UNITS ONLY - Grill - Enclosure Side (Pair) - Unfinished - (Opening 12 1/2" x 6 1/8") | KF42ZCVCKNGH | Conversion Kit - Millivolt - To NG | 1 lbs. | \$ | 87.00 | N |
| Ventilating Enclosure - Choose Grill or Other Chase Option Per Manual FOR VENTILATED UNITS ONLY - Grill - Enclosure Side (Pair) - Unfinished - (Opening 12 1/2" x 6 1/8") FOR VENTILATED UNITS ONLY - Grill - Enclosure Front - Unfinished - (Opening 36 1/2" x 3 5/8") Log Set, Rock Set, or Glass Set (One Required for Each Unit) KFLOGF3 Log Set - Five Piece - Fiber Split Oak KFLOGC3 Log Set - Five Piece - Glo-Cast (Concrete) Split Oak LIMITED TO STOCK ON HAND KFZCV42GT Glass Tray for KFZCV42 - (Requires 20 lbs. of Glass Media) KFZSGC Glass Media - 1/2" Bronze - 5 lbs. KFRBCB1 Cannonballs - Assorted Size and Colors KFULK2 Universal Light Kit - Two Lamps (for use with KFZCV39/42GT Glass Tray) Surrounds and Safety Screens KFZCV42S1BL Surround - Hearth Mount 4" Wide (Covers 44 5/8" W x 38 1/8" H) 11 lbs. \$ 444.00 Y KFZCV42S1PFBL Surround - Picture Frame 4" Wide (Covers 44 5/8" W x 40 1/8" H) 15 lbs. \$ 444.00 Y | KF42ZCVCKLPHI | Conversion Kit - IPI - To LP | 1 lbs. | \$ | 102.00 | Υ |
| FOR VENTILATED UNITS ONLY - Grill - Enclosure Side (Pair) - Unfinished - (Opening 12 1/2" x 6 1/8") | KF42ZCVCKNGHI | Conversion Kit - IPI - To NG | 1 lbs. | \$ | 102.00 | N |
| Copening 12 1/2" x 6 1/8" FOR VENTILATED UNITS ONLY - Grill - Enclosure Front - Unfinished - (Opening 36 1/2" x 3 5/8") Y | Ventilating Enclos | sure - Choose Grill or Other Chase Option Per Manual | | | | |
| Copening 36 1/2" x 3 5/8" - \$ 248.00 Y | KFV39EGS | · · · | - | \$ | 352.00 | Υ |
| KFLOGF3 Log Set - Five Piece - Fiber Split Oak 7 lbs. \$ 393.00 Y KFLOGC3 Log Set - Five Piece - Glo-Cast (Concrete) Split Oak LIMITED TO STOCK ON HAND 20 lbs. \$ 311.00 Y KFZCV42GT Glass Tray for KFZCV42 - (Requires 20 lbs. of Glass Media) 8 lbs. \$ 174.00 Y KFZSGC Glass Media - 1/2" Bronze - 5 lbs. 5 lbs. \$ 102.00 Y KFRBCB1 Cannonballs - Assorted Size and Colors 16.5 lbs. \$ 376.00 Y KFULK2 Universal Light Kit - Two Lamps (for use with KFZCV39/42GT Glass Tray) 5 lbs. \$ 295.00 Y Surrounds and Safety Screens KFZCV42S1BL Surround - Hearth Mount 4" Wide (Covers 44 5/8" w x 38 1/8" H) 11 lbs. \$ 444.00 Y KFZCV42S1PFBL Surround - Picture Frame 4" Wide (Covers 44 5/8" x 40 1/8" H) 15 lbs. \$ 444.00 Y | KFV39EG | | - | \$ | 248.00 | Υ |
| Log Set - Five Piece - Glo-Cast (Concrete) Split Oak LIMITED TO STOCK ON HAND 20 lbs. \$ 311.00 Y | Log Set, Rock Set, | or Glass Set (One Required for Each Unit) | | | | |
| KFLOGC3 HAND \$ 311.00 Y KFZCV42GT Glass Tray for KFZCV42 - (Requires 20 lbs. of Glass Media) 8 lbs. \$ 174.00 Y KFZSGC Glass Media - 1/2" Bronze - 5 lbs. 5 lbs. \$ 102.00 Y KFRBCB1 Cannonballs - Assorted Size and Colors 16.5 lbs. \$ 376.00 Y KFULK2 Universal Light Kit - Two Lamps (for use with KFZCV39/42GT Glass Tray) 5 lbs. \$ 295.00 Y Surrounds and Safety Screens KFZCV42S1BL Surround - Hearth Mount 4" Wide (Covers 44 5/8" w x 38 1/8" H) 11 lbs. \$ 444.00 Y KFZCV42S1PFBL Surround - Picture Frame 4" Wide (Covers 44 5/8" x 40 1/8" H) 15 lbs. \$ 444.00 Y | KFLOGF3 | Log Set - Five Piece - Fiber Split Oak | 7 lbs. | \$ | 393.00 | Υ |
| KFZ5GC Glass Media - 1/2" Bronze - 5 lbs. 5 lbs. \$ 102.00 Y KFRBCB1 Cannonballs - Assorted Size and Colors 16.5 lbs. \$ 376.00 Y KFULK2 Universal Light Kit - Two Lamps (for use with KFZCV39/42GT Glass Tray) 5 lbs. \$ 295.00 Y Surrounds and Safety Screens KFZCV42S1BL Surround - Hearth Mount 4" Wide (Covers 44 5/8" W x 38 1/8" H) 11 lbs. \$ 444.00 Y KFZCV42S1PFBL Surround - Picture Frame 4" Wide (Covers 44 5/8" x 40 1/8" H) 15 lbs. \$ 444.00 Y | KFLOGC3 | l - | 20 lbs. | \$ | 311.00 | Υ |
| KFRBCB1 Cannonballs - Assorted Size and Colors 16.5 lbs. \$ 376.00 Y KFULK2 Universal Light Kit - Two Lamps (for use with KFZCV39/42GT Glass Tray) 5 lbs. \$ 295.00 Y Surrounds and Safety Screens KFZCV42S1BL Surround - Hearth Mount 4" Wide (Covers 44 5/8" W x 38 1/8" H) 11 lbs. \$ 444.00 Y KFZCV42S1PFBL Surround - Picture Frame 4" Wide (Covers 44 5/8" x 40 1/8" H) 15 lbs. \$ 444.00 Y | KFZCV42GT | Glass Tray for KFZCV42 - (Requires 20 lbs. of Glass Media) | 8 lbs. | \$ | 174.00 | Υ |
| KFULK2 Universal Light Kit - Two Lamps (for use with KFZCV39/42GT Glass Tray) 5 lbs. \$ 295.00 Y Surrounds and Safety Screens KFZCV42S1BL Surround - Hearth Mount 4" Wide (Covers 44 5/8" W x 38 1/8" H) 11 lbs. \$ 444.00 Y KFZCV42S1PFBL Surround - Picture Frame 4" Wide (Covers 44 5/8" x 40 1/8" H) 15 lbs. \$ 444.00 Y | KFZ5GC | · | 5 lbs. | \$ | 102.00 | Υ |
| Surrounds and Safety Screens KFZCV42S1BL Surround - Hearth Mount 4" Wide (Covers 44 5/8" W x 38 1/8" H) 11 lbs. \$ 444.00 Y KFZCV42S1PFBL Surround - Picture Frame 4" Wide (Covers 44 5/8" x 40 1/8" H) 15 lbs. \$ 444.00 Y | KFRBCB1 | Cannonballs - Assorted Size and Colors | 16.5 lbs. | \$ | 376.00 | Υ |
| KFZCV42S1BL Surround - Hearth Mount 4" Wide (Covers 44 5/8" W x 38 1/8" H) 11 lbs. \$ 444.00 Y KFZCV42S1PFBL Surround - Picture Frame 4" Wide (Covers 44 5/8" x 40 1/8" H) 15 lbs. \$ 444.00 Y | KFULK2 | Universal Light Kit - Two Lamps (for use with KFZCV39/42GT Glass Tray) | 5 lbs. | \$ | 295.00 | Υ |
| KFZCV42S1PFBL Surround - Picture Frame 4" Wide (Covers 44 5/8" x 40 1/8" H) 15 lbs. \$ 444.00 Y | Surrounds and Sa | fety Screens | | | | |
| | KFZCV42S1BL | Surround - Hearth Mount 4" Wide (Covers 44 5/8" W x 38 1/8" H) | 11 lbs. | \$ | 444.00 | Υ |
| | KFZCV42S1PFBL | Surround - Picture Frame 4" Wide (Covers 44 5/8" x 40 1/8" H) | 15 lbs. | \$ | 444.00 | Υ |
| | KFZCV42S2PFBL | | 15 lbs. | \$ | 392.00 | Υ |

700

Fireplaces, Inserts & Stoves

Kingsman

Multi-Sided Direct Vent Gas Fireplaces



| KFZCV42H | - Zero Clearance Clean View Direct Vent Gas | Fireplace | | |
|----------------|---|-------------|--------------|---------|
| Item Code | Item Name | Ship Weight | Retail Price | Stocker |
| | ssories Options | omp troight | | |
| KFZCV42RLT | Refractory Fiber Brick Liner (3PCE) - Traditional | 15 lbs. | \$ 428.00 | Υ |
| KFZCV42RLH | Refractory Fiber Brick Liner (3PCE) - Herringbone | 15 lbs. | \$ 428.00 | Y |
| KFZCV42RRH | Refractory Fiber Brick Liner (3PCE) - Red Herringbone | 15 lbs. | \$ 428.00 | N |
| KFZCV42RLS | Refractory Fiber Brick Liner (3PCE) - Stacked Brick | 15 lbs. | \$ 428.00 | Υ |
| KFZCV42PL | Porcelain Reflective Panel Liner (3PCE) | 22 lbs. | \$ 520.00 | Υ |
| KFZ46FK | Fan Kit w/Variable Speed Wall Mount Control (Temperature Sensing) | 5 lbs. | \$ 348.00 | Υ |
| KFZDVDFA | Duravent Fireplace Adapter - 23.5 Degree | 2.5 lbs. | \$ 119.00 | Υ |
| ICTM4AA4 | ICC Adapter | 2 lbs. | \$ 189.00 | Υ |
| KFZCVTLK | Tile Lip Kit (for Finishing Materials - Tile and Brick) | 3 lbs. | \$ 68.00 | Υ |
| Log Bit Decora | tions | | | |
| KFVLBIT6 | Log Bits - Small Six Piece Kit | 2 lbs. | \$ 125.00 | Υ |
| Thermostats a | nd Remote Controls | | | |
| KFZ2MT | Thermostat Digital - Vertical Wall Mount - MV/PF1 | 1 lbs. | \$ 108.00 | Υ |
| KFZ80PT | Thermostat Programmable Digital Millivolt Wall Mount | 0.5 lbs. | \$ 169.00 | N |
| ST1001A | Remote Control On/Off - Millivolt (Section 800 AES Hearth Catalog) | #N/A | CATALOG | Υ |
| KFGTRC | Remote Control Millivolt - Thermostat | 1 lbs. | \$ 295.00 | Y |
| KFGTMRCN | Remote Control Millivolt - Thermostat/Modulating - NG | 1 lbs. | \$ 419.00 | Υ |
| KFGTMRCP | Remote Control Millivolt - Thermostat/Modulating - LP | 1 lbs. | \$ 419.00 | Υ |
| KFGTFRCN | Remote Control Millivolt - Thermostat/Modulating/Fan - NG | 1.3 lbs. | \$ 666.00 | Υ |
| KFGTFRCP | Remote Control Millivolt - Thermostat/Modulating/Fan - LP | 1.3 lbs. | \$ 666.00 | Υ |
| KFEGTRC | Remote Control IPI Proflame 1 - Thermostat | 1.3 lbs. | \$ 348.00 | Υ |
| KFEGTMRCN | Remote Control IPI Proflame 1 - Thermostat/Modulating - NG | 1.3 lbs. | \$ 473.00 | Υ |
| KFEGTMRCP | Remote Control IPI Proflame 1 - Thermostat/Modulating - LP | 1.3 lbs. | \$ 473.00 | Υ |
| KFEGTFRCN | Remote Control IPI - Thermostat/Modulating/Fan - NG | 1.3 lbs. | \$ 699.00 | Υ |
| KFEGTFRCP | Remote Control IPI - Thermostat/Modulating/Fan - LP | 1.3 lbs. | \$ 699.00 | Υ |
| KFWMBH | Wall Mount Battery Holder - Includes Mounting Bracket and 16ft Wire Harness | 1 lbs. | \$ 208.00 | N |

For Venting, please see Kingsman venting page or use one of the following adapters: KFZDVDFA - Dura-Vent // ICTM4AA5 - ICC

Kingsman

Multi-Sided Direct Vent Gas Fireplaces



KFMCVP42 - Multi-Sided Clean View Peninsula Direct Vent Gas Fireplace

Listed for USA/Canada as a Vented Gas Fireplace Includes: ANSI Z21.50, RH Burner, Three Sides Open, SIT Nova Valve with Hi/Lo Adjustment, Wall Switch, Safety Screens, Tempered Glass, Back, **Uses KFZ58DFA/ICTM5AA1 Adapter, 5/8" Angled Flue**For Complete Unit: Order Unit, Log Grate and Oak Log Set OR Glass Tray and Glass Media or Driftwood Log Set

Best Selling Package

MCVP42 Peninsula Fireplace IPI, NG, Log Grate and Oak Log Set (KFMCVP42NE, KFM42LG and KFM42LOG4)

\$ 5,944.00

| Item Code | Item Name | Ship Weight | Ret | ail Price | Stocked | |
|---------------------|---|-------------|------|-----------|---------|--|
| Unit | | | | | | |
| KFMCVP42N | Peninsula Fireplace, Millivolt (as above) NG, 30,250 BTU | 260 lbs. | | 4,608.00 | N | |
| KFMCVP42LP | Peninsula Fireplace, Millivolt (as above) LP, 28,500 BTU | 260 lbs. | \$ 4 | 4,684.00 | N | |
| KFMCVP42NE | Peninsula Fireplace, IPI (as above) NG, 30,250 BTU | 260 lbs. | \$ 4 | 4,917.00 | Υ | |
| KF42MPCKLP | Conversion Kit - Millivolt - To LP | 1 lbs. | \$ | 87.00 | Υ | |
| KF42MPCKNG | Conversion Kit - Millivolt - To NG | 1 lbs. | \$ | 87.00 | N | |
| KF42MPCKLPI | Conversion Kit - IPI - To LP | 1 lbs. | \$ | 102.00 | Υ | |
| KF42MPCKNGI | Conversion Kit - IPI - To NG | 1 lbs. | \$ | 102.00 | N | |
| Choose Log Gra | ate & Log Set or Glassy Tray & Media (Required for Each Unit) | | | | | |
| KFM42LG | Log Grate (need to choose log set) - Not for Use with LP | 28 lbs. | \$ | 174.00 | Υ | |
| KFM42LOG4 | Log Set - Oak - Not for Use with LP | 13 lbs. | \$ | 853.00 | Υ | |
| KFMP42GT | Glass Tray for MCPV42 (requires 10 lbs. of glass media) | 11 lbs. | \$ | 174.00 | Υ | |
| KFM42LOG3 | Log Set - Driftwood - This Log Set Can Only be Used with Glass Tray KFMST42GT | 16 lbs. | \$ | 853.00 | N | |
| KFZG5C | Glass Media - 1/2" Bronze - 5 lbs. | 5 lbs. | \$ | 102.00 | N | |
| KFRBCB1 | Cannonballs - Assorted size and colors | 16.5 lbs. | \$ | 376.00 | Υ | |
| KFULK3 | Universal Light Kit - Two Lamps (for use with Glass Tray) | 7 lbs. | \$ | 295.00 | Υ | |
| Fireplace Acces | ssories Options | | | | | |
| KFMP42RLT | Refractory Fiber Brick Liner - Traditional | 5 lbs. | \$ | 196.00 | N | |
| KFMP42PL | Porcelain Reflective Panel Liner | 6 lbs. | \$ | 198.00 | Υ | |
| KF42MCVPTLK | Tile Lip Kit - 8 Piece | #N/A | \$ | 91.00 | N | |
| KFVLBIT6 | Log Bits - Small Six Piece Kit | 2 lbs. | \$ | 119.00 | Υ | |
| KFZ58DFA | Dura-Vent Hard Pipe Adapter - REQUIRED WHEN USING RIGID VENTING ON MCVP42 | 3 lbs. | \$ | 150.00 | Υ | |
| ICTM5AA1 | ICC Adapter | 6 lbs. | \$ | 135.00 | Υ | |
| KFWMBH | Wall Mount Battery Holder - Includes Mounting Bracket and 16ft Wire Harness | 1 lbs. | \$ | 208.00 | N | |
| For Venting, please | or Venting, please see Kingsman venting page or use one of the following adapters: KFZ58DFA - Dura-Vent // ICTM5AA1 - ICC | | | | | |

300

Fireplaces, Inserts & Stoves

Kingsman

Index

Multi-Sided Direct Vent Gas Fireplaces



KFMCPV42H - Multi-Sided Clean View Peninsula Direct Vent Gas Fireplace

Listed for USA/Canada as a Vented Gas Fireplace Includes: ANSI Z21.88, RH Burner, Three Sides Open, SIT Nova Valve with Hi/Lo Adjustment, Wall Switch, Ceramic Glass, Safety Screens, Back, **Uses KFZ58DFA/ICTM5AA1 Adapter**, **5/8" Angled Flue**For Complete Unit: Order Unit, Log Grate and Oak Log Set OR Glass Tray and Glass Media or Driftwood Log Set

Best Selling Package Retail

MCVP42 Peninsula Fireplace IPI, NG, Log Grate, Oak Log Set and Remote Control w/Thermostat (KFMCVP42NHE, KFM42LG, KFM42LOG4 and KFEGTRC)

\$ 8,455.00

| Item Code | Item Name | Ship Weight | Retail Price | Stocked |
|-----------------------|---|-------------|--------------|---------|
| Unit | | | | |
| KFMCVP42NH | Peninsula Fireplace, Millivolt (as above) NG, 31,250 BTU | 260 lbs. | \$ 6,771.00 | N |
| KFMCVP42LPH | Peninsula Fireplace, Millivolt (as above) LP, 29,000 BTU | 260 lbs. | \$ 6,846.00 | N |
| KFMCVP42NHE | Peninsula Fireplace, IPI (as above) NG, 31,250 BTU | 260 lbs. | \$ 7,080.00 | N |
| KFMCVP42LPHE | Peninsula Fireplace, IPI (as above) LP, 29,000 BTU | 260 lbs. | \$ 7,156.00 | N |
| KF42MPCKLPH | Conversion Kit - Millivolt - To LP | 1 lbs. | \$ 87.00 | Υ |
| KF42MPCKNGH | Conversion Kit - Millivolt - To NG | 1 lbs. | \$ 87.00 | N |
| KF42MPCKLPHI | Conversion Kit - IPI - To LP | 1 lbs. | \$ 102.00 | Υ |
| KF42MPCKNGHI | Conversion Kit - IPI - To NG | 1 lbs. | \$ 102.00 | N |
| Choose Log Gra | te & Log Set or Glass Tray & Media (Required for Each Unit) | | | |
| KFM42LG | Log Grate (need to choose log set) - Not for Use with LP | 28 lbs. | \$ 174.00 | Y |
| KFM42LOG4 | Log Set - Oak - Not for Use with LP | 13 lbs. | \$ 853.00 | Y |
| KFMP42GT | Glass Tray for MCPV42 (requires 10 lbs. of glass media) | 11 lbs. | \$ 174.00 | Υ |
| KFM42LOG3 | Log Set - Driftwood - This Log Set Can Only be Used with Glass Tray KFMST42GT | 16 lbs. | \$ 853.00 | N |
| KFZG5C | Glass Media - 1/2" Bronze - 5 lbs. | 5 lbs. | \$ 102.00 | N |
| KFRBCB1 | Cannonballs - Assorted size and colors | 16.5 lbs. | \$ 376.00 | Υ |
| KFULK3 | Universal Light Kit - Two Lamps (for use with glass tray) | 7 lbs. | \$ 295.00 | Y |
| KF42MVB258 | Pilot Shield - for Glass Tray and Log Grate (replacement part) | N/A | \$ 55.00 | N |
| Fireplace Access | sories Options | | | |
| KFMP42RLT | Refractory Fiber Brick Liner - Traditional | 5 lbs. | \$ 196.00 | N |
| KFMP42PL | Porcelain Reflective Panel Liner | 6 lbs. | \$ 198.00 | Υ |
| KF42MCVPTLK | Tile Lip Kit - 8 Piece | #N/A | \$ 91.00 | N |
| KFVLBIT6 | Log Bits - Small Six Piece Kit | 2 lbs. | \$ 125.00 | Υ |
| KFZ58DFA | Dura-Vent Hard Pipe Adapter - REQUIRED WHEN USING RIGID VENTING ON MCVP42 | 3 lbs. | \$ 150.00 | Υ |
| ICTM5AA1 | ICC Adapter | 6 lbs. | \$ 135.00 | Υ |

Kingsman Multi-Sided Direct Vent Gas Fireplaces



| KFMCPV42H - Multi-Sided Clean View Peninsula Direct Vent Gas Fireplace | | | | | | | | |
|--|---|-----------------|--------------|---------|--|--|--|--|
| | | | | | | | | |
| Item Code | Item Name | Ship Weight | Retail Price | Stocked | | | | |
| Thermostats & R | Thermostats & Remote Controls | | | | | | | |
| KFZ2MT | Thermostat Digital - Vertical Wall Mount - MV/PF1 | 1 lbs. | \$ 108.00 | Υ | | | | |
| KFZ80PT | Thermostat Programmable Digital Millivolt Wall Mount | 0.5 lbs. | \$ 169.00 | N | | | | |
| ST1001A | Remote Control On/Off - Millivolt (Section 800 AES Hearth Catalog) | #N/A | CATALOG | Υ | | | | |
| KFGTRC | Remote Control Millivolt - Thermostat | 1 lbs. | \$ 295.00 | Υ | | | | |
| KFGTMRCN | Remote Control Millivolt - Thermostat/Modulating - NG | 1 lbs. | \$ 419.00 | Υ | | | | |
| KFGTMRCP | Remote Control Millivolt - Thermostat/Modulating - LP | 1 lbs. | \$ 419.00 | Υ | | | | |
| KFGTFRCN | Remote Control Millivolt - Thermostat/Modulating/Fan - NG | 1.3 lbs. | \$ 666.00 | Υ | | | | |
| KFGTFRCP | Remote Control Millivolt - Thermostat/Modulating/Fan - LP | 1.3 lbs. | \$ 666.00 | Υ | | | | |
| KFEGTRC | Remote Control IPI Proflame 1 - Thermostat | 1.3 lbs. | \$ 348.00 | Υ | | | | |
| KFEGTMRCN | Remote Control IPI Proflame 1 - Thermostat/Modulating - NG | 1.3 lbs. | \$ 473.00 | Υ | | | | |
| KFEGTMRCP | Remote Control IPI Proflame 1 - Thermostat/Modulating - LP | 1.3 lbs. | \$ 473.00 | Υ | | | | |
| KFEGTFRCN | Remote Control IPI - Thermostat/Modulating/Fan - NG | 1.3 lbs. | \$ 699.00 | Υ | | | | |
| KFEGTFRCP | Remote Control IPI - Thermostat/Modulating/Fan - LP | 1.3 lbs. | \$ 699.00 | Υ | | | | |
| KFWMBH | Wall Mount Battery Holder - Includes Mounting Bracket and 16ft Wire Harness | 1 lbs. | \$ 208.00 | N | | | | |
| For Venting, please se | e Kingsman venting page or use one of the following adapters: KFZ58DFA - Dura-V | ent // ICTM5AA1 | L - ICC | | | | | |

500

Kingsman

Index

Multi-Sided Direct Vent Gas Fireplaces

100



KFMCVST42 - Multi-Sided Clean View See-Through Direct Vent Fireplace

Listed for USA/Canada as a Vented Gas Fireplace Includes: ANSI Z21.50, RH Burner, SIT Nova Valve with Hi/Lo Adjustment, Wall Switch, Safety Screens, Tempered Glass, Back, Uses KFZ58FA/ICTM5AA1 Adapter, 5/8" Angled Flue For Complete Unit: Order Unit, Log Grate and Oak Log Set OR Glass Tray and Glass Media or Driftwood Log Set

| To complete onth order only 20% order and out 20% of the order of and order | |
|--|-------------|
| Best Selling Package | Retail |
| MCVST42 See-Through Fireplace IPI, NG, Log Grate, Oak Log Set and Remote Control | ¢ 6403.00 |
| w/Thermostat (KFMCVST42NE, KFM42LG, KFM42LOG4 and KFEGTRC) | \$ 6,403.00 |

| Item Code | Item Name | Ship Weight | Retail Price | Stocked |
|-------------------|---|-------------|--------------|---------|
| Unit | | | | |
| KFMCVST42N | See Through Fireplace, Millivolt (as above) NG, 31,000 BTU | 260 lbs. | \$ 4,716.00 | N |
| KFMCVST42LP | See Through Fireplace, Millivolt (as above) LP, 29,250 BTU | 260 lbs. | \$ 4,798.00 | N |
| KFMCVST42NE | See Through Fireplace, IPI (as above) NG, 31,000 BTU | 260 lbs. | \$ 5,028.00 | Y |
| KFMCVST42LPE | See Through Fireplace, IPI (as above) LP, 29,250 BTU | 260 lbs. | \$ 5,126.00 | N |
| KF42MSTCKLP | Conversion Kit - Millivolt - To LP | 1 lbs. | \$ 87.00 | Υ |
| KF42MSTCKNG | Conversion Kit - Millivolt - To NG | 1 lbs. | \$ 87.00 | N |
| KF42MSTCKLPI | Conversion Kit - IPI - To LP | 1 lbs. | \$ 102.00 | Υ |
| KF42MSTCKNGI | Conversion Kit - IPI - To NG | 1 lbs. | \$ 102.00 | N |
| Choose Log Grate | & Log Set or Glass Tray & Media (Required for Each Unit) | | | |
| KFM42LG | Log Grate (need to choose log set) | 28 lbs. | \$ 174.00 | Υ |
| KFM42LOG4 | Log Set - Oak | 13 lbs. | \$ 853.00 | Υ |
| KFMST42GT | Glass Tray for MCPV42 (requires 10 lbs. of glass media) | 10 lbs. | \$ 174.00 | Υ |
| KFM42LOG3 | Log Set - Driftwood - This Log Set Can Only be Used with Glass Tray KFMST42GT | 16 lbs. | \$ 853.00 | N |
| KFZG5C | Glass Media - 1/2" Bronze - 5 lbs. | 5 lbs. | \$ 102.00 | N |
| KFRBCB1 | Cannonballs - Assorted size and colors | 16.5 lbs. | \$ 376.00 | Υ |
| KFULK3 | Universal Light Kit - Two Lamps (for use with glass tray) | 7 lbs. | \$ 295.00 | Υ |
| KF42MVB258 | Pilot Shield - for Glass Tray and Log Grate (replacement part) | N/A | \$ 55.00 | N |
| Surrounds & Des | | | | |
| KFZCV42S1BL | Surround - Hearth Mount 4" Wide (Covers 44 5/8" W x 38 1/8" H) | 11 lbs. | \$ 444.00 | Υ |
| kFZCV42S1PFBL | Surround - Picture Frame 4" Wide (Covers 44 5/8" W x 40 1/8" H) | 15 lbs. | \$ 444.00 | Υ |
| kFZCV42S2PFBL | Surround - Picture Frame 1 5/8" Wide (Covers 40 1/8" W x 35 5/8" H) | 15 lbs. | \$ 392.00 | Υ |
| Fireplace Accesso | · · · · · · · · · · · · · · · · · · · | | | |
| KFZCVTLK | Tile Lip Kit - (for Finishing Materials - tile, brick) | 3 lbs. | \$ 68.00 | Υ |
| KFMST42RLT | Refractory Fiber Brick Liner (2 PCE) - Traditional | 12 lbs. | \$ 376.00 | Υ |
| KFMST42PL | Porcelain Reflective Panel Liner (2 PCE) | 15 lbs. | \$ 396.00 | Υ |
| KFZ46FK | Fan Kit w/Variable Speed Wall Mount Control (Temperature Sensing) | 5 lbs. | \$ 348.00 | Υ |
| KFVLBIT6 | Log Bits - Small Six Piece Kit | 2 lbs. | \$ 119.00 | Υ |
| KFZ58DFA | Dura-Vent Hard Pipe Adapter - REQUIRED WHEN USING RIGID VENTING ON MCVST42 | 3 lbs. | \$ 150.00 | Υ |
| ICTM5AA1 | ICC Adapter | 6 lbs. | \$ 135.00 | Y |
| Thermostats & R | • | 0 103. | ψ 133.00 | |
| KFZ2MT | Thermostat Digital - Vertical Wall Mount - MV/PF1 | 1 lbs. | \$ 108.00 | Υ |
| KFZ80PT | Thermostat Programmable Digital Millivolt Wall Mount | 0.5 lbs. | \$ 169.00 | N N |
| ST1001A | Remote Control On/Off - Millivolt (Section 800 AES Hearth Catalog) | #N/A | CATALOG | Y |
| KFGTRC | Remote Control Millivolt - Thermostat | 1 lbs. | \$ 295.00 | Y |
| KFGTMRCN | Remote Control Millivolt - Thermostat/Modulating - NG | 1 lbs. | \$ 419.00 | Υ |

Kingsman Multi-Sided Direct Vent Gas Fireplaces



| KFMCVST42 - Multi-Sided Clean View See-Through Direct Vent Fireplace | | | | | | |
|--|---|-----------------|--------------|---------|--|--|
| | | | | | | |
| Item Code | Item Name | Ship Weight | Retail Price | Stocked | | |
| Thermostats & R | emote Controls | | | | | |
| KFGTMRCP | Remote Control Millivolt - Thermostat/Modulating - LP | 1 lbs. | \$ 419.00 | Υ | | |
| KFGTFRCN | Remote Control Millivolt - Thermostat/Modulating/Fan - NG | 1.3 lbs. | \$ 666.00 | Υ | | |
| KFGTFRCP | Remote Control Millivolt - Thermostat/Modulating/Fan - LP | 1.3 lbs. | \$ 666.00 | Υ | | |
| KFEGTRC | Remote Control IPI Proflame 1 - Thermostat | 1.3 lbs. | \$ 348.00 | Υ | | |
| KFEGTMRCN | Remote Control IPI Proflame 1 - Thermostat/Modulating - NG | 1.3 lbs. | \$ 473.00 | Υ | | |
| KFEGTMRCP | Remote Control IPI Proflame 1 - Thermostat/Modulating - LP | 1.3 lbs. | \$ 473.00 | Υ | | |
| KFEGTFRCN | Remote Control IPI - Thermostat/Modulating/Fan - NG | 1.3 lbs. | \$ 699.00 | Υ | | |
| KFEGTFRCP | Remote Control IPI - Thermostat/Modulating/Fan - LP | 1.3 lbs. | \$ 699.00 | Υ | | |
| KFWMBH | Wall Mount Battery Holder - Includes Mounting Bracket and 16ft Wire Harness | 1 lbs. | \$ 208.00 | N | | |
| For Venting, please se | e Kingsman venting page or use one of the following adapters: KFZ58DFA - Dura-V | ent // ICTM5AA1 | - ICC | | | |

Kingsman

Multi-Sided Direct Vent Gas Fireplaces

100



KFMCVST42H - Multi-Sided Clean View See-Through Direct Vent Fireplace

Listed for USA/Canada as a Vented Gas Fireplace Includes: ANSI Z21.88, RH Burner, SIT Nova Valve with Hi/Lo Adjustment, Wall Switch, Safety Screens, Ceramic Glass, Back, Uses KFZ58DFA/ICTM5AA1 Adapter, 5/8" Angled Flue For Complete Unit: Order Unit, Log Grate and Oak Log Set OR Glass Tray and Glass Media or Driftwood Log Set

| | | | , | | • | U | , | , | · · |
|---------|-----------|------|---|---|---|------|------|---|--------|
| Best Se | lling Pac | kage | | | | | | | Retail |
| | | | | _ | | | | | |

MCVST42 See-Through Fireplace IPI, NG, Log Grate, Oak Log Set and Remote Control w/Thermostat (KFMCVST42NHE, KFM42LG, KFM42LOG4 and KFEGTRC)

\$ 8,391.00

| Item Code | Item Name | Ship Weight | Retail Price | Stocked | | | | |
|-------------------------|---|-------------|--------------|---------|--|--|--|--|
| Unit | | | | | | | | |
| KFMCVST42NH | See Through Fireplace, Millivolt (as above) NG, 31,000 BTU | 260 lbs. | \$ 6,708.00 | N | | | | |
| KFMCVST42LPH | See Through Fireplace, Millivolt (as above) LP, 29,250 BTU | 260 lbs. | \$ 6,783.00 | N | | | | |
| KFMCVST42NHE | See Through Fireplace, IPI (as above) NG, 31,000 BTU | 260 lbs. | \$ 7,016.00 | Υ | | | | |
| KFMCVST42LPHE | See Through Fireplace, IPI (as above) LP, 29,250 BTU | 260 lbs. | \$ 7,092.00 | N | | | | |
| KF42MSTCKLPH | Conversion Kit - Millivolt - To LP | 1 lbs. | \$ 87.00 | Υ | | | | |
| KF42MSTCKNGH | Conversion Kit - Millivolt - To NG | 1 lbs. | \$ 87.00 | N | | | | |
| KF42MSTCKLPHI | Conversion Kit - IPI - To LP | 1 lbs. | \$ 102.00 | Υ | | | | |
| KF42MSTCKNGHI | Conversion Kit - IPI - To NG | 1 lbs. | \$ 102.00 | N | | | | |
| Choose Log Grate | & Log Set or Glass Tray & Media (Required for Each Unit) | | | | | | | |
| KFM42LG | Log Grate (need to choose log set) | 28 lbs. | \$ 174.00 | Υ | | | | |
| KFM42LOG4 | Log Set - Oak | 13 lbs. | \$ 853.00 | Υ | | | | |
| KFMST42GT | Glass Tray for MCPV42 (requires 10 lbs. of glass media) | 10 lbs. | \$ 174.00 | Υ | | | | |
| KFM42LOG3 | Log Set - Driftwood - This Log Set Can Only be Used with Glass Tray | 16 lbs. | \$ 853.00 | N | | | | |
| KFIVI42LOG3 | KFMST42GT | 10 103. | · | IN | | | | |
| KFZG5C | Glass Media - 1/2" Bronze - 5 lbs. | 5 lbs. | \$ 102.00 | N | | | | |
| KFRBCB1 | Cannonballs - Assorted size and colors | 16.5 lbs. | \$ 376.00 | Υ | | | | |
| KFULK3 | Universal Light Kit - Two Lamps (for use with glass tray) | 7 lbs. | \$ 295.00 | Υ | | | | |
| KF42MVB258 | Pilot Shield - for Glass Tray and Log Grate (replacement part) | N/A | \$ 55.00 | N | | | | |
| Surrounds & Desi | gner Doors | | | | | | | |
| KFZCV42S1BL | Surround - Hearth Mount 4" Wide (Covers 44 5/8" W x 38 1/8" H) | 11 lbs. | \$ 444.00 | Υ | | | | |
| kFZCV42S1PFBL | Surround - Picture Frame 4" Wide (Covers 44 5/8" W x 40 1/8" H) | 15 lbs. | \$ 444.00 | Υ | | | | |
| kFZCV42S2PFBL | Surround - Picture Frame 1 5/8" Wide (Covers 40 1/8" W x 35 5/8" H) | 15 lbs. | \$ 392.00 | Υ | | | | |
| Fireplace Accesso | ries Options | | | | | | | |
| KFZCVTLK | Tile Lip Kit - (for Finishing Materials - tile, brick) | 3 lbs. | \$ 68.00 | Υ | | | | |
| KFMST42RLT | Refractory Fiber Brick Liner (2 PCE) - Traditional | 12 lbs. | \$ 376.00 | Υ | | | | |
| KFMST42PL | Porcelain Reflective Panel Liner (2 PCE) | 15 lbs. | \$ 396.00 | Υ | | | | |
| KFZ46FK | Fan Kit w/Variable Speed Wall Mount Control (Temperature Sensing) | 5 lbs. | \$ 348.00 | Υ | | | | |
| KFVLBIT6 | Log Bits - Small Six Piece Kit | 2 lbs. | \$ 119.00 | Υ | | | | |
| KFZ58DFA | Dura-Vent Hard Pipe Adapter - REQUIRED WHEN USING RIGID VENTING | 3 lbs. | \$ 150.00 | Υ | | | | |
| | ON MCVST42 | | · | ' | | | | |
| ICTM5AA1 | ICC Adapter | 6 lbs. | \$ 135.00 | Υ | | | | |

Kingsman Multi-Sided Direct Vent Gas Fireplaces



| KFMCVST42H - Multi-Sided Clean View See-Through Direct Vent Fireplace | | | | | | | | |
|--|---|-------------|--------------|---------|--|--|--|--|
| | | | | | | | | |
| Item Code | Item Name | Ship Weight | Retail Price | Stocked | | | | |
| Thermostats & Remote Controls | | | | | | | | |
| KFZ2MT | Thermostat Digital - Vertical Wall Mount - MV/PF1 | 1 lbs. | \$ 108.00 | Υ | | | | |
| KFZ80PT | Thermostat Programmable Digital Millivolt Wall Mount | 0.5 lbs. | \$ 169.00 | N | | | | |
| ST1001A | Remote Control On/Off - Millivolt (Section 800 AES Hearth Catalog) | #N/A | CATALOG | Υ | | | | |
| KFGTRC | Remote Control Millivolt - Thermostat | 1 lbs. | \$ 295.00 | Υ | | | | |
| KFGTMRCN | Remote Control Millivolt - Thermostat/Modulating - NG | 1 lbs. | \$ 419.00 | Υ | | | | |
| KFGTMRCP | Remote Control Millivolt - Thermostat/Modulating - LP | 1 lbs. | \$ 419.00 | Υ | | | | |
| KFGTFRCN | Remote Control Millivolt - Thermostat/Modulating/Fan - NG | 1.3 lbs. | \$ 666.00 | Υ | | | | |
| KFGTFRCP | Remote Control Millivolt - Thermostat/Modulating/Fan - LP | 1.3 lbs. | \$ 666.00 | Υ | | | | |
| KFEGTRC | Remote Control IPI Proflame 1 - Thermostat | 1.3 lbs. | \$ 348.00 | Υ | | | | |
| KFEGTMRCN | Remote Control IPI Proflame 1 - Thermostat/Modulating - NG | 1.3 lbs. | \$ 473.00 | Y | | | | |
| KFEGTMRCP | Remote Control IPI Proflame 1 - Thermostat/Modulating - LP | 1.3 lbs. | \$ 473.00 | Υ | | | | |
| KFEGTFRCN | Remote Control IPI - Thermostat/Modulating/Fan - NG | 1.3 lbs. | \$ 699.00 | Υ | | | | |
| KFEGTFRCP | Remote Control IPI - Thermostat/Modulating/Fan - LP | 1.3 lbs. | \$ 699.00 | Y | | | | |
| KFWMBH | Wall Mount Battery Holder - Includes Mounting Bracket and 16ft Wire Harness | 1 lbs. | \$ 208.00 | N | | | | |
| For Venting, please see Kingsman venting page or use one of the following adapters: KFZ58DFA - Dura-Vent // ICTM5AA1 - ICC | | | | | | | | |

800

Fireplaces, Inserts & Stoves

400

Kingsman Direct Vent Gas Insert



KFIDV24 - Direct Vent Gas Fireplace Insert

Listed for USA/Canada as a Vented Gas Fireplace, Includes Dual Burner with Glowing Embers, Ceramic Glass, Adjustable Valve, Blower, Two Three Inch Flues, 24,000 BTU/HR, Minimum Fireplace Opening (24 1/4" W x 18 1/2" H x 14" D)

For Complete Unit: Order Unit, Log Set or Glass Set and Clean View with Surround

| Best Selling Package | Retail |
|--|-------------|
| IDV24 Proflame 2 Insert, NG, Split Oak Log Set, Clean View Front and Surround (KFIDV24NE2, | ¢ 2.942.00 |
| KELOGE240AK KEL24CV1BL and KEL24S3827) | \$ 3,843.00 |

| Item Code | Item Name | Ship Weight | Retail Price | Stocked | | | | |
|-----------------------|--|-------------|--------------|---------|--|--|--|--|
| Unit | | | | | | | | |
| KFIDV24N | Insert Direct Vent - Millivolt - NG | - | \$ 1,960.00 | N | | | | |
| KFIDV24LP | Insert Direct Vent - Millivolt - LP | - | \$ 2,008.00 | N | | | | |
| KFIDV24NE | Insert Direct Vent - IPI PF1 - NG | - | \$ 2,240.00 | N | | | | |
| KFIDV24LPE | Insert Direct Vent - IPI PF1 - LP | - | \$ 2,288.00 | N | | | | |
| KFIDV24NE2 | Insert Direct Vent - IPI PF2 - Remote-Thermostat-Mod-Fan-Lights - NG | - | \$ 2,720.00 | Υ | | | | |
| KFIDV24LPE2 | Insert Direct Vent - IPI PF2 - Remote-Thermostat-Mod-Fan-Lights - LP | - | \$ 2,784.00 | N | | | | |
| KF24IDVCKLP | Conversion Kit - Millivolt - To LP | 1 lbs. | \$ 87.00 | Υ | | | | |
| KF24IDVCKNG | Conversion Kit - Millivolt - To NG | 1 lbs. | \$ 87.00 | N | | | | |
| KF24IDVCKLPI | Conversion Kit - IPI - To LP | 1 lbs. | \$ 102.00 | N | | | | |
| KF24IDVCKNGI | Conversion Kit - IPI - To NG | 1 lbs. | \$ 102.00 | N | | | | |
| KF24IDVCKLP2 | Conversion Kit - IPI Proflame 2 - To LP | 1 lbs. | \$ 188.00 | Y | | | | |
| KF24IDVCKNG2 | Conversion Kit - IPI Proflame 2 - To LP | 1 lbs. | \$ 188.00 | N | | | | |
| Choose Log Set | or Glass Media (Required) | | | | | | | |
| KFLOGF24OAK | Log Set - Fiber Split Oak | #N/A | \$ 467.00 | Υ | | | | |
| KFZ5GC | Glass Media - 1/2" Bronze - 5 lbs (Glass Media Tray NOT Required) | 5 lbs. | \$ 102.00 | Y | | | | |
| KFRBCB1 | Cannonballs - Assorted size and colors | 16.5 lbs. | \$ 376.00 | Y | | | | |
| Choose Clean V | iew Front and Appropriate Surround (Required) | | | | | | | |
| KFI24CV1BL | Clean View - Black - c/w Safety Screen - 35 1/4" W x 24 3/16" H x 13/16" D | #N/A | \$ 476.00 | Y | | | | |
| KFI24S3827 | Surround - Black (Covers 37 13/16" W x 27" H) | #N/A | \$ 180.00 | Υ | | | | |
| KFI24SPF3829 | Surround - Picture Frame - Black (Covers 37 13/16" W x 28 7/8" H) | #N/A | \$ 228.00 | N | | | | |
| KFI24SU4541 | Surround Universal - Black (Covers 45" W x 41" H) | #N/A | \$ 192.00 | Y | | | | |
| Options and Ac | cessories | | | | | | | |
| KFI34R40 | Riser For Surround (Raises Coverage Height 2 1/2") x 40" W | 1 lbs. | \$ 156.00 | N | | | | |
| KFIDV24RLT | Refractory Brick Liner (3 PCE) | #N/A | \$ 358.00 | N | | | | |

Kingsman Direct Vent Gas Insert



| KFIDV24 - D | irect Vent Gas Fireplace Insert | | | | | | | |
|------------------------|--|-------------|--------------|---------|--|--|--|--|
| | | | | | | | | |
| Item Code | Item Name | Ship Weight | Retail Price | Stocked | | | | |
| Thermostats and | Thermostats and Remote Controls | | | | | | | |
| KFZ2MT | Thermostat Digital - Vertical Wall Mount - MV/PF1 | 1 lbs. | \$ 108.00 | Υ | | | | |
| KFZ80PT | Thermostat Programmable Digital - Wall Mount - MV/PF1 | 0.5 lbs. | \$ 169.00 | N | | | | |
| KFGTRC | Remote Control Millivolt - Thermostat | 1 lbs. | \$ 295.00 | Υ | | | | |
| KFGTMRCP | Remote Control Millivolt - Thermostat/Modulating - LP | 1 lbs. | \$ 419.00 | Υ | | | | |
| KFGTMRCN | Remote Control Millivolt - Thermostat/Modulating - NG | 1 lbs. | \$ 419.00 | Υ | | | | |
| KFEGTRC | Remote Control IPI Proflame 1 - Thermostat | 1.3 lbs. | \$ 348.00 | Υ | | | | |
| KFEGTMRCN | Remote Control IPI Proflame 1 - Thermostat/Modulating - NG | 1.3 lbs. | \$ 473.00 | Υ | | | | |
| KFEGTMRCP | Remote Control IPI Proflame 1 - Thermostat/Modulating - LP | 1.3 lbs. | \$ 473.00 | Υ | | | | |
| Venting Compone | ents - 3"x3" | | | | | | | |
| KFIDVVT36 | Vertical Vent Termination - (3/3"), Mill Pac and Screws | 3.5 lbs. | \$ 198.00 | Υ | | | | |
| KFIDVFK25 | Flex Pipe Kit (2 x 3" Dia x 25' Gas Flex Liner) | 19 lbs. | \$ 432.00 | Υ | | | | |
| KFIDVLCP | Block Off Plate - For Lower Chase (11 3/4" x 14 3/4") | 5 lbs. | \$ 40.00 | N | | | | |
| KFZDV3FC | Flex Connector 3" Diameter | 1 lbs. | \$ 21.00 | N | | | | |
| Venting Compone | ents - 2"x3" | | | | | | | |
| KFIDVVT36 | Vertical Vent Termination - (3/3"), Mill Pac and Screws | 3.5 lbs. | \$ 198.00 | Υ | | | | |
| KFI23FK25 | Flex Pipe Kit (2"x 25' & 3" x 25' Gas Flex Liner) | #N/A | \$ 432.00 | N | | | | |
| KFI23FAK | Flue Adaptor Kit - 2 x 2" to 3" Increaser and 6" to 7" Increaser | #N/A | \$ 72.00 | N | | | | |
| KFIDVLCP | Block Off Plate - For Lower Chase (11 3/4" x 14 3/4") | 5 lbs. | \$ 40.00 | N | | | | |
| KFZDV2FC | Flex Connector 2" Diameter | #N/A | \$ 21.00 | N | | | | |
| KFZDV3FC | Flex Connector 3" Diameter | 1 lbs. | \$ 21.00 | N | | | | |

Kingsman Direct Vent Gas Insert

100



KFIDV26 - Direct Vent Gas Fireplace Insert

Listed for USA/Canada as a Vented Gas Fireplace Heater, Includes Dual Burner with Glowing Embers, Ceramic Glass, Safety Screen, Millivolt Valve, Variable Speed with Thermostat Controlled Blower, 30,000 BTU/HR NG, 28,500 BTU/HR LP, Efficiency of 75%, (Minimum Size of Fireplace for Component "Out" Installation 28" W x 19 1/2" H x 14 1/8"D. Minimum Size of Fireplace for Component "In" installation 31" W x 19 1/2" H x 14 1/8"D) 3" Intake 3" Exhaust

For Complete Unit: Order Unit, Log Set or Glass Set and Clean View or Grill Kit

| Best Selling Package | Retail |
|---|-------------|
| IDV26 Proflame 2 Insert, NG, Split Oak Log Set and Slim Clean View Front (KFIDV26NE2, | ¢ 4.049.00 |
| KFLOGF27 and KFI26CV1BL) | \$ 4,048.00 |

| Item Code | Item Name | Ship Weight | Retail Price | Stocked |
|-------------------------|---|-------------|--------------|---------|
| Unit | | | | |
| KFIDV26NE2 | Insert Direct Vent - Proflame 2 IPI - Remote-Thermostat-Mod-Fan - NG | 96 lbs. | \$ 3,308.00 | N |
| KFIDV26LPE2 | Insert Direct Vent - Proflame 2 IPI - Remote-Thermostat-Mod-Fan - LP | 96 lbs. | \$ 3,372.00 | N |
| KF26IDVCKLP2 | Conversion Kit - IPI Proflame 2 - To LP | N/A | \$ 188.00 | N |
| KF26IDVCKNG2 | Conversion Kit - IPI Proflame 2 - To NG | N/A | \$ 188.00 | N |
| KFIDV26N | Insert Direct Vent, Millivolt, NG | 109 lbs. | \$ 2,519.00 | Y |
| KFIDV26LP | Insert Direct Vent, Millivolt, LP | 109 lbs. | \$ 2,585.00 | N |
| KF26IDVCKLP | NG to LP Millivolt Conversion Kit | 1 lbs. | \$ 87.00 | Υ |
| Log Set or Glass S | Support Platform (One Required for Each Unit) | | | |
| KFLOGF27 | Log Set - Fiber Split Oak (IDV26) | 5.8 lbs. | \$ 457.00 | Υ |
| KFRSP10 | Glass Support Platform w/Bronze Decorative Glass for IDV26 | 21 lbs. | \$ 546.00 | Υ |
| Choose Your Clea | n View Kit (One Required) | | | |
| | Clean View Front - Slim - Measures 35 5/8"W x 22 3/4"H | | | |
| KFI26CV1BL | Clean View Front, Slim - Black - 1 3/4" Depth | 12 lbs. | \$ 283.00 | Υ |
| KFI26CV3BL | Clean View Front - Slim - Black - 3 1/2" Depth | 13 lbs. | \$ 328.00 | N |
| KFI26S1BL | Surround - Slim - Black - (Covers 42" W x 27 1/2"H) | 10 lbs. | \$ 188.00 | Υ |
| KFI26SUBL | Surround Universal - Black - (Picture Frame Size 47 1/2" W x 35 5/8"H, | 16 lbs. | \$ 269.00 | N |
| | Three Sided 47 1/2"W x 28 5/8" H) | 7/0111 | , | |
| | SERIES 1 - CLEAN VIEW FRONT - PICTURE FRAME 35 5/8"W X 25 | l e | | |
| KFI26CVPF1BL | Clean View Front - Slim - Picture Frame - Black | 12 lbs. | \$ 374.00 | N |
| KFI26SPF1BL | Surround Picture Frame - Slim - Black - (Covers 39 3/8"W x 29 3/4" H) | 10 lbs. | \$ 254.00 | N |
| KFI26SUBL | Surround Universal - Black - (Picture Frame Size 47 1/2" W x 35 5/8"H, Three Sided 47 1/2"W x 28 5/8" H) | 16 lbs. | \$ 269.00 | N |
| | SERIES 2 - CLEAN VIEW FRONT - WIDE - MEASURES 44 5/8"W X 2 | 6 5/8"H | | |
| KFI26CV2BL | Clean View Front - Wide - Black | 16 lbs. | \$ 322.00 | N |
| KFI26CV2BL | Clean View Front - Wide - Picture Frame - Black | 23 lbs. | \$ 426.00 | N |
| | Surround Universal - Black - (Picture Frame Size 47 1/2" W x 35 5/8"H, | | | |
| KFI26SUBL | Three Sided 47 1/2"W x 28 5/8" H) | 16 lbs. | \$ 269.00 | N |
| Accessories/Opti | ons | | | |
| KFI33R40 | Riser For Surround (2 1/2") - For Use on KFI33S4028B | 3 lbs. | \$ 156.00 | N |
| KFI33R44 | Riser For Surround (2 1/2") - For Use on KFI33S4430B | 3 lbs. | \$ 156.00 | N |
| SD3DFAFC | 3" Flex Connector - Normal SD discount applies - *Order 2* | N/A | \$ 25.96 | Y |
| KFIDV26RL | Refractory Brick Liner (3 Pce) | 6 lbs. | \$ 318.00 | N |
| KFIDV26PRL | Porcelain Reflective Panel Liner (3 Pce) | 10 lbs. | \$ 356.00 | Υ |
| KFI33CS | Mantel Clearance Shield | 7 lbs. | \$ 41.00 | N |

Kingsman Direct Vent Gas Insert



| KFIDV26 - Direct Vent Gas Fireplace Insert | | | | | | |
|--|---|-------------|--------------|---------|--|--|
| | | | | | | |
| Item Code | Item Name | Ship Weight | Retail Price | Stocked | | |
| Accessories/Option | ons | | | | | |
| KFZ2MT | Thermostat Digital - Vertical Wall Mount - MV/PF1 | 1 lbs. | \$ 108.00 | Υ | | |
| KFZ80PT | Thermostat Programmable Digital Millivolt Wall Mount | 0.5 lbs. | \$ 169.00 | N | | |
| KFGTRC | Remote Control Millivolt - Thermostat | 1 lbs. | \$ 295.00 | Υ | | |
| KFGTMRCN | Remote Control Millivolt - Thermostat/Modulating - NG | 1 lbs. | \$ 419.00 | Υ | | |
| KFGTMRCP | Remote Control Millivolt - Thermostat/Modulating - LP | 1 lbs. | \$ 419.00 | Υ | | |
| ST1001A | Remote Control On/Off - Millivolt (Section 800 AES Hearth Catalog) | #N/A | CATALOG | Υ | | |
| Venting Compone | ents ents | | | | | |
| KFIDVVT36 | Vertical Vent Termination - (3/3") | 3.5 lbs. | \$ 198.00 | Υ | | |
| KFIDVFK25 | Flex Pipe Kit (2 x 3" Dia x 25' Gas Flex Liner) | 19 lbs. | \$ 432.00 | Υ | | |
| KFIDVLCP | Block Off Plate - For Lower Chase (11 3/4" x 14 3/4") | 5 lbs. | \$ 40.00 | N | | |
| KFZDV3FC | Flex Connector 3" Diameter | 1 lbs. | \$ 21.00 | N | | |
| KFWMBH | Wall Mount Battery Holder - Includes Mounting Bracket and 16ft Wire Harness | 1 lbs. | \$ 208.00 | N | | |

Fireplaces, Inserts & Stoves

Kingsman Direct Vent Gas Insert



KFIDV34 - Direct Vent Gas Fireplace Inserts

Listed for USA/Canada as a Vented Gas Fireplace, Includes Dual Burner with Glowing Embers, Ceramic Glass, SIT Valve, Variable Controlled Blower, Two Three Inch Flues, 31,000 BTU/HR NG, 28,500 BTU/HR LP, Minimum Fireplace Opening Required 28 5/8" W x 21 1/2" H x 17 3/4" D

For Complete Unit: Order Unit, Log Set or Glass Set and Clean View Kit

| Best Selling Package | Retail |
|---|-------------|
| IDV34 Proflame 2 Insert, NG, Split Oak Log Set and Clean View Kit (KFIDV34NE2, KFLOGF35 and | ¢ 2.967.00 |
| KFI34CV1RI) | \$ 3,867.00 |

| Item Code | Item Name | Ship Weight | Retail Price | Stocked |
|--------------------------|--|-------------|--------------|---------|
| Unit | | | | |
| KFIDV34NE2 | Insert Direct Vent - Proflame 2 IPI - Remote-Thermostat-Mod-Fan - NG | N/A | \$ 2,972.00 | Υ |
| KFIDV34LPE2 | Insert Direct Vent - Proflame 2 IPI - Remote-Thermostat-Mod-Fan - LP | N/A | \$ 3,028.00 | N |
| KF33IDVCKLP2 | Conversion Kit - IPI Proflame 2 - To LP | #N/A | \$ 188.00 | N |
| KF33IDVCKNG2 | Conversion Kit - IPI Proflame 2 - To NG | N/A | \$ 188.00 | N |
| KFIDV34N | Insert Direct Vent (as above) - Millivolt - NG | N/A | \$ 2,184.00 | Υ |
| KFIDV34LP | Insert Direct Vent (as above) - Millivolt - LP | N/A | \$ 2,240.00 | N |
| KFIDV34NE | Insert Direct Vent (as above) - IPI - NG | 96 lbs. | \$ 2,496.00 | Υ |
| KFIDV34LPE | Insert Direct Vent (as above) - IPI - LP | N/A | \$ 2,552.00 | N |
| KF33IDVCKLP | Conversion Kit - Millivolt - To LP | 1 lbs. | \$ 87.00 | Υ |
| KF33IDVCKNG | Conversion Kit - Millivolt - To NG | 1 lbs. | \$ 87.00 | N |
| KF33IDVCKLPI | Conversion Kit - IPI - To LP | 1 lbs. | \$ 102.00 | Υ |
| KF33IDVCKNGI | Conversion Kit - IPI - To NG | 1 lbs. | \$ 102.00 | N |
| Log Set or Glass S | Support (Required for Each Unit) | | | |
| KFLOGF35 | Log Set - Fiber Split Oak | 12 lbs. | \$ 403.00 | Υ |
| KFRSP10 | Glass Support Platform - with Bronze Decorative Glass | 21 lbs. | \$ 546.00 | Υ |
| Clean View CV1 - | (Required for Each Unit) | | | |
| KFI34CV1BL | Clean View - Black - c/w Safety Screen - 35 1/4" W x 24 3/16" H x 13/16" D | N/A | \$ 492.00 | Υ |
| Surrounds (for A | dditional Coverage) | | | |
| KFI34S3927BL | Surround - Black (Covers 39" W x 27 5/16" H) | N/A | \$ 186.00 | Υ |
| KFI34SPF4131BL | Surround - Picture Frame - Black (Covers 41 1/8" W x 31 3/8" H) | N/A | \$ 240.00 | Υ |
| KFI34SU4541BL | Surround Universal - Black (Covers 45" W x 41" H) | N/A | \$ 198.00 | N |
| Clean View CV5/ | 6 - (Minimum Fireplace Opening - 26 1/4" W x 21 3/8"H x 14 3/8 | 3"D) | | |
| | Clean View w/ Backer Surround - Safety Screen - Black - (Covers 37 5/8"W | | | |
| KFI34CV6BL | x 26 15/16"H x 2 3/4"D) - Allows for an IDV 34 to fit in the Same Opening | N/A | \$ 686.00 | N |
| | as an IDV 33 | | | |
| Riser for Surroun | ds (Raises Coverage Height by 2 1/2") | | | |
| KFI34R40 | Riser For Surround (2 1/2") x 40" W | N/A | \$ 156.00 | N |
| KFI44R45 | Riser For Surround (2 1/2") x 45" W | N/A | \$ 156.00 | N |
| Fireplace Accesso | ory Options | | | |
| KFIDV33RL | Refractory Brick Liner (3 PCE) | 22 lbs. | \$ 188.00 | Υ |
| KFIDV33PRL | Porcelain Reflective Panel Liner (3 PCE) | 25 lbs. | \$ 415.00 | Y |

Kingsman Direct Vent Gas Insert



| KFIDV34 - Direct Vent Gas Fireplace Inserts | | | | | | |
|---|---|-------------|--------------|---------|--|--|
| | | | | | | |
| Item Code | Item Name | Ship Weight | Retail Price | Stocked | | |
| Thermostats, Remote Controls and Venting Components | | | | | | |
| KFZ2MT | Thermostat Digital - Vertical Wall Mount - MV/PF1 | 1 lbs. | \$ 108.00 | Υ | | |
| KFZ80PT | Thermostat Programmable Digital - Wall Mount - MV/PF1 | 0.5 lbs. | \$ 169.00 | N | | |
| ST1001A | Remote Control On/Off - Millivolt (Section 800 AES Hearth Catalog) | #N/A | CATALOG | Υ | | |
| KFGTRC | Remote Control Millivolt - Thermostat | 1 lbs. | \$ 295.00 | Y | | |
| KFGTMRCN | Remote Control Millivolt - Thermostat/Modulating - NG | 1 lbs. | \$ 419.00 | Υ | | |
| KFGTMRCP | Remote Control Millivolt - Thermostat/Modulating - LP | 1 lbs. | \$ 419.00 | Y | | |
| KFEGTRC | Remote Control IPI Proflame 1 - Thermostat | 1.3 lbs. | \$ 348.00 | Υ | | |
| KFEGTMRCN | Remote Control IPI Proflame 1 - Thermostat/Modulating - NG | 1.3 lbs. | \$ 473.00 | Υ | | |
| KFEGTMRCP | Remote Control IPI Proflame 1 - Thermostat/Modulating - LP | 1.3 lbs. | \$ 473.00 | Υ | | |
| KFWMBH | Wall Mount Battery Holder - Includes Mounting Bracket and 16ft Wire Harness | 1 lbs. | \$ 208.00 | N | | |
| KFIDVVT36 | Vertical Vent Termination - (3/3"), Mill Pac and Screws | 3.5 lbs. | \$ 198.00 | Y | | |
| KFIDVFK25 | Flex Pipe Kit (2 x 3" Dia x 25FTGas Flex Liner) | 19 lbs. | \$ 432.00 | Υ | | |
| KFIDVLCP | Block Off Plate - For Lower Chase (11 3/4" x 14 3/4") | 5 lbs. | \$ 40.00 | N | | |
| KFZDV3FC | Flex Connector 3" Diameter | 1 lbs. | \$ 21.00 | N | | |

Kingsman Direct Vent Gas Insert



KFIDV44 - Direct Vent Gas Fireplace Insert

Listed for USA/Canada as a Vented Gas Fireplace, Includes Dual Burner with Glowing Embers, Ceramic Glass, SIT Valve, Variable Speed Blower, 3" Air Intake 4" Exhaust, 34,250 BTU NG, 30,000 BTU LP, Minimum Fireplace Opening: 32 7/8" W x 25 3/4" H x 18"D

For Complete Unit: Order Unit, Log Set or Glass Set and Clean View Kit

| Best Selling Package | Retail |
|--|-------------|
| IDV44 Proflame 2 Insert, NG, Split Oak Log Set, Clean View Kit (KFIDV44NE2, KFLOGF36 and | ć 4.470.00 |
| KFI44CV1BL) | \$ 4,479.00 |

| Item Code | Item Name | Ship Weight | Retail Price | Stocked |
|-------------------------|--|-------------|--------------|---------|
| Unit | | | | |
| KFIDV44NE2 | Insert Direct Vent - Proflame 2 IPI - Remote-Thermostat-Mod-Fan - NG | N/A | \$ 3,461.00 | Y |
| KFIDV44LPE2 | Insert Direct Vent - Proflame 2 IPI - Remote-Thermostat-Mod-Fan - LP | N/A | \$ 3,520.00 | N |
| KF43IDVCKLP2 | Conversion Kit - IPI Proflame 2 - To LP | N/A | \$ 188.00 | N |
| KF43IDVCKNG2 | Conversion Kit - IPI Proflame 2 - To NG | N/A | \$ 188.00 | N |
| KFIDV44N | Insert Direct Vent (as above) - Millivolt - NG | N/A | \$ 2,674.00 | N |
| KFIDV44LP | Insert Direct Vent (as above) - Millivolt - LP | N/A | \$ 2,731.00 | N |
| KFIDV44NE | Insert Direct Vent (as above) - IPI - NG | N/A | \$ 2,986.00 | Υ |
| KFIDV44LPE | Insert Direct Vent (as above) - IPI - LP | N/A | \$ 3,041.00 | N |
| KF36IDVCKLP | Conversion Kit - Millivolt - To LP | 1 lbs. | \$ 87.00 | Υ |
| KF36IDVCKNG | Conversion Kit - Millivolt - To NG | 1 lbs. | \$ 87.00 | N |
| KF36IDVCKLPI | Conversion Kit - IPI - To LP | 1 lbs. | \$ 102.00 | Υ |
| KF36IDVCKNGI | Conversion Kit - IPI - To NG | 1 lbs. | \$ 102.00 | N |
| Log Set or Glass | Support Platform (Required for Each Unit) | | | |
| KFLOGF36 | Log Set - Fiber Split Oak | 12 lbs. | \$ 537.00 | Y |
| KFRSP10 | Glass Support Platform - with Bronze Decorative Glass - IDV26/33/43 | 21 lbs. | \$ 546.00 | Υ |
| Clean View (Red | uired for Each Unit) | | | |
| KFI44CV1BL | Clean View - Black - C/W Safety Screen - 39 9/16" W x 28 1/2"H x 13/16"D | N/A | \$ 481.00 | Υ |
| Surrounds (for A | Additional Coverage) | | | |
| KFI44S4432BL | Surround - Black (Covers 44" W x 32 1/16" H) | N/A | \$ 227.00 | Υ |
| KFI44SPF4436BL | Surround Picture Frame - Black (Covers 44" W x 36" H) | N/A | \$ 283.00 | Υ |
| KFI44SU4742BL | Surround Universal - Black (Covers 47" W x 42" H) | N/A | \$ 232.00 | N |
| Riser for Surrou | nds (Raises Coverage Height by 2 1/2") | | | |
| KFI44R45 | Riser For Surround (2 1/2") x 45" W | N/A | \$ 156.00 | N |
| Fireplace Access | ory Options | | | |
| KFIDV36RLT | Refractory Fiber Brick Liner (3 PCE) - Traditional | 22 lbs. | \$ 239.00 | Υ |
| KFIDV36RLH | Refractory Fiber Brick Liner (3 PCE) - Herringbone | 22 lbs. | \$ 239.00 | Υ |
| KFIDV36PRL | Porcelain Reflective Panel Liner (3 PCE) | 14 lbs. | \$ 532.00 | Υ |

Kingsman Direct Vent Gas Insert



| KFIDV44 - Direct Vent Gas Fireplace Insert | | | | | |
|--|---|-------------|--------------|---------|--|
| Item Code | Item Name | Ship Weight | Retail Price | Stocked | |
| Thermostats, R | Thermostats, Remote Controls and Venting Components | | | | |
| KFZ2MT | Thermostat Digital - Vertical Wall Mount - MV/PF1 | 1 lbs. | \$ 108.00 | Υ | |
| KFZ80PT | Thermostat Programmable Digital - Wall Mount - MV/PF1 | 0.5 lbs. | \$ 169.00 | N | |
| ST1001A | Remote Control On/Off - Millivolt (Section 800 AES Hearth Catalog) | #N/A | CATALOG | Υ | |
| KFGTRC | Remote Control Millivolt - Thermostat | 1 lbs. | \$ 295.00 | Υ | |
| KFGTMRCN | Remote Control Millivolt - Thermostat/Modulating - NG | 1 lbs. | \$ 419.00 | Υ | |
| KFGTMRCP | Remote Control Millivolt - Thermostat/Modulating - LP | 1 lbs. | \$ 419.00 | Y | |
| KFEGTRC | Remote Control IPI Proflame 1 - Thermostat | 1.3 lbs. | \$ 348.00 | Υ | |
| KFEGTMRCN | Remote Control IPI Proflame 1 - Thermostat/Modulating - NG | 1.3 lbs. | \$ 473.00 | Υ | |
| KFEGTMRCP | Remote Control IPI Proflame 1 - Thermostat/Modulating - LP | 1.3 lbs. | \$ 473.00 | Υ | |
| KFWMBH | Wall Mount Battery Holder - Includes Mounting Bracket and 16ft Wire Harness | 1 lbs. | \$ 208.00 | N | |
| KFIDVVT43 | Vertical Vent Termination - (4/3"), (Mill Pac and screws) | 4 lbs. | \$ 208.00 | N | |
| KFI43FK25 | Flex Pipe Kit (3&4" Dia x 25FT Gas Flex Liner) | 13 lbs. | \$ 442.00 | Y | |
| KFI43LCP | Block Off Plate - For Lower Chase (11 3/4" x 14 3/4") | 1 lbs. | \$ 40.00 | N | |
| KFZDV3FC | Flex Connector 3" Diameter | 1 lbs. | \$ 21.00 | N | |
| KFZDV4FC | Flex Connector 4" Diameter | 1 lbs. | \$ 21.00 | Υ | |

500

600

Kingsman 4/7" Venting Accesories



| Item Code | Item Name | Ship Weight | Re | tail Price | Stocked |
|-------------|---|-------------|----|------------|---------|
| KFZDVHSK | Horizontal Round Termination Vent Starter Kit - 3 FT Length | 10 lbs. | \$ | 276.00 | Y |
| | Horizontal Vent Termination, Wall Thimble, 36" Flex Pipe, Screws, Mill | Pac. | - | | |
| KFZDVHSKSQ | Horizontal Square Termination Vent Starter Kit - 3 FT Length | 10 lbs. | \$ | 325.00 | Y |
| | Horizontal Vent Termination, Wall Thimble, 36" Flex Pipe, Screws, Mill | Pac. | | | |
| KFZDVHSK5 | Horizontal Round Termination Vent Starter Kit - 5 FT Length | 11.5 lbs. | \$ | 341.00 | Y |
| | Horizontal Vent Termination, Wall Thimble, 60" Flex Pipe, Screws, Mill | Pac. | | | |
| KFZDVHSKSQ5 | Horizontal Square Termination Vent Starter Kit - 5 FT Length | 11.5 lbs. | \$ | 393.00 | Y |
| | Horizontal Vent Termination, Wall Thimble, 60" Flex Pipe, Screws, | Mill Pac. | | | • |
| KFZDVFK5 | Flex Kit (4" Stainless & 7" Aluminum - Dia.) 5 FT | 5 lbs. | \$ | 187.00 | Υ |
| KFZDVFK8 | Flex Kit (4" Stainless & 7" Aluminum - Dia.) 8 FT | 8.3 lbs. | \$ | 263.00 | Y |
| KFZDVFK20 | Flex Kit (4" Stainless & 7" Aluminum - Dia.) 20 FT | 19 lbs. | \$ | 497.00 | Y |
| | *Kits are complete with Springs, Screws, Mill Pac. | | | | |
| KFFDVVT40 | Vertical Vent Termination - Convertible Between 15' & 40' Vertical | 3.5 lbs. | \$ | 202.00 | Υ |
| KFFDVHT | Horizontal Vent Termination | 3 lbs. | \$ | 188.00 | Y |
| KFFDVHSQ | Horizontal Square Vent Termination | 3 lbs. | \$ | 232.00 | Υ |
| KFFDVHSS | Horizontal Stucco Shield | 3 lbs. | \$ | 61.00 | N |
| KFFDVHSCU | Safety Cage Universal for Horizontal Termination | 2 lbs. | \$ | 122.00 | N |
| KFZDV4FC | Flex Connector 4" Diameter | 1 lbs. | \$ | 21.00 | Y |
| KFZDV7FC | Flex Connector 7" Diameter | 1 lbs. | \$ | 31.00 | Υ |
| KFZDV4FCL | Flex Clamp 4" | 1 lbs. | \$ | 16.00 | Y |
| KFZDV7FCL | Flex Clamp 7" | 1 lbs. | \$ | 17.00 | Y |
| KFZDV4SS | Spring 4" Standoff Spacer | 0.1 lbs. | \$ | 16.00 | Y |
| KFMDV38IS* | Insulation Sleeve 3' - for Low Enclosures | 1 lbs. | \$ | 58.00 | N |
| KFZDVAIS | Attic Insulation Shield | 4.5 lbs. | \$ | 101.00 | Y |
| KFZDVVOS | Offset Support | 1 lbs. | \$ | 43.00 | Υ |
| KFZDVFS | Firestop Spacer | 1 lbs. | \$ | 43.00 | Υ |
| KFZDVRS | Roof Support | 3 lbs. | \$ | 62.00 | Y |
| KFZDVWT | Wall Thimble (Horizontal Venting) | 4.5 lbs. | \$ | 94.00 | Υ |
| KFZDVSS | Siding Shield - Heat Deflector for KFFDVHT Round Termination | 2 lbs. | \$ | 30.00 | Υ |
| KFZDVSSLR | Siding Shield - Large Return - 2003 | 1.5 lbs. | \$ | 72.00 | Υ |
| KFZ47GP36 | Galvanized Pipe 4/7"x 36" (Vertical Installations) | 5 lbs. | \$ | 199.00 | Υ |
| KFZDVAAF | Flashing 7" c/w Storm Collar (1/12 to 7/12) | 3 lbs. | \$ | 120.00 | Y |
| KFZDVAF2 | Flashing 7" c/w Storm Collar (8/12 to 12/12) | 3 lbs. | \$ | 136.00 | Υ |
| KFZDVAF3 | Flashing 7" c/w Storm Collar Flat | 3 lbs. | \$ | 159.00 | Υ |
| KFZDV7SC | Storm Collar 7" | 1 lbs. | \$ | 23.00 | Υ |
| KFZDVDKA | Dura-Vent Stove Adapter (for Direct Vent Stoves and ZCVRB47) | 2 lbs. | \$ | 76.00 | Y |
| KFZDVDFA | Dura-Vent/ICC Fireplace Adapter (for MDV31, HBZDV36/42/47, ZCV39/42, ZCV3622, ZCVRB3622 | 2.5 lbs. | \$ | 119.00 | Υ |
| KFZ58DFA | 5/8" Hard Pipe Adapter | 3 lbs. | \$ | 150.00 | Y |
| KFZDVDIA | Duravent Hard Pipe Adapter - Used to Connect 4x6-5/8" to 5/8" Hard Pipe | 1.3 lbs. | \$ | 178.00 | Y |

ICTM4AA4

ICTM4AA5

at Termination End

4" Angled Kingsman Adapter

4/7" Straight Kingsman Adapter

\$

\$

\$

178.00

189.00

71.00

Υ

2 lbs.

1.2 lbs.

Kingsman 5/8" Venting Accessories



| 5/8" Vent | ing Accessories | | | |
|------------|---|-------------|--------------|---------|
| | | | | |
| Item Code | Item Name | Ship Weight | Retail Price | Stocked |
| KFZ58HSK5 | Horizontal Vent Starter Kit - 5/8" X 5 FT Flex, Termination, Wall Thimble | 11.5 lbs. | \$ 392.00 | Υ |
| KFZ58HT | Horizontal Round Vent Termination - 5/8 | 4 lbs. | \$ 208.00 | N |
| KFZ58WTS | Horizontal Wall Thimble Shield (For Low Enclosures) | 4.5 lbs. | \$ 44.00 | N |
| KFFDVHSCU | Horizontal Safety Cage | 2 lbs. | \$ 122.00 | N |
| KFZ58WT | Horizontal Wall Thimble | 4.5 lbs. | \$ 94.00 | N |
| KFZ58SS | Siding Shield - Heat Deflector for Horizontal Round Termination | 1.5 lbs. | \$ 30.00 | N |
| KFZ58SSLR | Siding Shield - Large Return - for Square or Round Terminations | 1.5 lbs. | TBD | N |
| KFZ58VT | Vertical Vent Termination - 5/8 | 4 lbs. | \$ 228.00 | Υ |
| KFZ58AIS24 | Attic Insulation Shield - 24" | 8 lbs. | \$ 141.00 | Υ |
| KFZDVVOS | Offset Support | 1 lbs. | \$ 43.00 | Υ |
| KFZ58FS | Firestop Spacer | 1 lbs. | \$ 52.00 | Υ |
| KFZ58RS | Roof Support | 3 lbs. | \$ 80.00 | N |
| KFZ58GP36 | Galvanized Pipe 5/8" Dia. x 36" (Vertical Installations) | 5 lbs. | \$ 230.00 | Υ |
| KFZ58AAF | Flashing 8" c/w Storm Collar (1/12 to7/12) | 3 lbs. | \$ 176.00 | Υ |
| KFZ58AF2 | Flashing 8" c/w Storm Collar (8/12 to 12/12) | 3 lbs. | \$ 197.00 | N |
| KFZ58AF3 | Flashing 8" c/w Storm Collar - Flat | 3 lbs. | \$ 176.00 | N |
| KFZDV8SC | Storm Collar 8" | 1 lbs. | \$ 37.00 | N |
| KFZ58FK5 | Flex Kit (5" & 8" Dia.) x 5' Expanded (c/w Springs, Screws, Mill Pac) | 5 lbs. | \$ 200.00 | N |
| KFZ58FK8 | Flex Kit (5" & 8" Dia.) x 8' Expanded (c/w Springs, Screws, Mill Pac) | 8.25 lbs. | \$ 283.00 | Υ |
| KFZ58FK20 | Flex Kit (5" & 8" Dia.) x 20' Expanded (c/w Springs, Screws, Mill Pac) | 19 lbs. | \$ 543.00 | Υ |
| KFZDV5FC | Flex Connector 5" Diameter | 1 lbs. | \$ 26.00 | Υ |
| KFZDV8FC | Flex Connector 8" Diameter | 1 lbs. | \$ 35.00 | Υ |
| KFZDV5FCL | Flex Clamp 5" | 1 lbs. | \$ 17.00 | Υ |
| KFZDV8FCL | Flex Clamp 8" | 1 lbs. | \$ 19.00 | N |
| KFZDV4SS | Spring - Standoff Spacer for Inner Pipe | 0.1 lbs. | \$ 16.00 | Υ |
| KFZ58DFA | Hard Pipe Adapter - 5/8" - MCVST42/MCVP42 | 3 lbs. | \$ 150.00 | Υ |
| ICTM5AA1 | 5" Kingsman Adapter | 6 lbs. | \$ 135.00 | Υ |

4.5 lbs.

128.00

600

Kingsman 5/8" Power Venting



| 5/8" Powe | er Vent Accessories | | | |
|-----------------------|---|-------------------|--------------|---------|
| | Note: Must use a one foot section of 5/8 DV hard pipe connected to the power | vent on all insta | allations. | |
| | total must use a one root section of 5/0 by hard pipe connected to the power | verre on an moto | and croris: | |
| Item Code | Item Name | Ship Weight | Retail Price | Stocked |
| item code | Horizontal Power Vent Starter Kit - Termination, Wall Thimble, 20 Ft | Ship weight | Retail Price | Stocket |
| KFPVH58 | | 18 lbs. | \$ 1,851.00 | Υ |
| | Wiring Harness and Mill Pac - Control Module Required (not Included) Horizontal Power Vent Kit - Flush Mount - Termination, Wall Thimble, 20 | | | |
| KFPVH58FM | FT Harness, Mill Pac - Control Module Required (not Included) | N/A | \$ 2,173.00 | N |
| Must Choose I | Power Vent Control Module Type | | | |
| KFPVC58MV | Power Vent Control Module - Required for Millivolt models | 4.35 lbs. | \$ 1,440.00 | N |
| KFPVC58IPI | Power Vent Control Module - Required for IPI models | 2.75 lbs. | \$ 1,440.00 | N |
| KF584X12 | Harness for Proflame 2 IPI - Deluxe Models | N/A | \$ 121.00 | Y |
| Choose Appro | priate Length of Extension Harness | | | • |
| | (Distance from the power vent to the appliance) | | | |
| KFPVH20H | Harness Extension - 20 FT | 3 lbs. | \$ 572.00 | Υ |
| KFPVH50H | Harness Extension - 50 FT | N/A | \$ 869.00 | N |
| Choose Type o | of Venting - Hard Pipe or Flex Vent | | | |
| KFZ58DFA | Hard Pipe Adapter - 5/8" - MCVST42/MCVP42 | 3 lbs. | \$ 150.00 | Υ |
| | Flex Pipe Adapter Kit - (to adapt flex pipe to power vent to hard pipe. | | | |
| KFZ58PVA | (Must use a one foot section of 5/8 DV hard pipe connected to the power | 1.3 lbs. | \$ 61.00 | N |
| | vent on all installations.) | | | |
| Adapters | | | | |
| VEZDVDDA | Duravent - REDUCER - 5/8" TO 4x6 5/8" ADAPTER (Used at Flue of | N1/A | ć 170.00 | |
| KFZDVDRA | Fireplace) | N/A | \$ 178.00 | N |
| KFZDVDIA | Duravent Hard Pipe Adapter - (Used to Connect 4x6-5/8 to 5/8 Hard Pipe) | 1.3 lbs. | \$ 178.00 | Y |
| Flex Venting K | iits | | | |
| KFZ58FK5 | Flex Kit (5" & 8" Dia.) x 5' Expanded (c/w Springs, Screws, Mill Pac) | 5 lbs. | \$ 200.00 | N |
| KFZ58FK8 | Flex Kit (5" & 8" Dia.) x 8' Expanded (c/w Springs, Screws, Mill Pac) | 8.25 lbs. | \$ 283.00 | Υ |
| KFZ58FK20 | Flex Kit (5" & 8" Dia.) x 20' Expanded (c/w Springs, Screws, Mill Pac) | 19 lbs. | \$ 543.00 | Υ |
| KFZDV5FC | Flex Connector 5" Diameter | 1 lbs. | \$ 26.00 | Υ |
| KFZDV8FC | Flex Connector 8" Diameter | 1 lbs. | \$ 35.00 | Y |
| KFZDV5FCL | Flex Clamp 5" | 1 lbs. | \$ 17.00 | Υ |
| KFZDV8FCL | Flex Clamp 8" | 1 lbs. | \$ 19.00 | N |
| KFZDV4SS | Spring - Standoff Spacer for Inner Pipe | 0.1 lbs. | \$ 16.00 | Y |

KFPVH58WT

Wall Thimble for Power Vent

600

Fireplaces, Inserts & Stoves

True North

Wood Stoves & Inserts



True North TN10 Freestanding Wood Stove

Complete with cast iron door, side shields and legs ~ 0.8 cu/ft. firebox ~ 2020 EPA compliant ~ 1.4 grams/hour ~ 30,000 BTU's ~ Uses 6" chimney

| Item Code | Item Name | Ship Weight | Retail Price | Stocked |
|------------|--|-------------|--------------|---------|
| TN31010004 | TN10 Wood Stove with Legs | N/A | \$ 1,479.00 | N |
| Options | | | | |
| TN31140001 | (TNTRNO19BLOWA) Blower Kit | 6.4 lbs. | \$ 231.00 | Υ |
| TN11100008 | (PE11100008) Outside Air Adapter, Wood, 3" | N/A | \$ 53.00 | Υ |

True North TN20 Freestanding Wood Stoves

Complete with cast iron door and side shields ~ 2 cu/ft. firebox ~ 2020 EPA compliant ~ 1.6 grams/hour ~ 55,000 BTU's ~ Uses 6" chimney

| Item Code | Item Name | Ship Weight | Retail Price | Stocked |
|------------|--|-------------|--------------|---------|
| TN31010009 | TN20 Wood Stove with Legs, Met Black, Series B | 289 lbs. | \$ 1,829.00 | Υ |
| TN31010010 | TN20 Wood Stove with Pedestal, Met Black, Series B | 289 lbs. | \$ 1,829.00 | Υ |
| Options | | | | |
| TN31140001 | (TNTRNO19BLOWA) Blower Kit | 6.4 lbs. | \$ 231.00 | Υ |
| TN11100005 | (PE11100005) Outside Air Adapter, Starter Ring, Wood | N/A | \$ 126.00 | N |

True North TN25C Freestanding Wood Stoves

Complete with cast iron door, side shields and either legs or pedestal $^{\sim}$ Electronic combustion assist $^{\sim}$ Passive cat technology $^{\sim}$ No manual bypass (automated) ~ 2 cu/ft. firebox ~ EPA 2020 certified ~ Efficiency 76% HHV ~ 30% Biomass tax credit qualified ~ 1.1 grams/hour ~ 60,000 BTU's ~ Uses 6" chimney

| Item Code | Item Name | Ship Weight | Retail Price | Stocked |
|-------------|---|-------------|--------------|---------|
| TN31010016 | TN25 C Wood Stove with Legs, Met Black NEW | - | \$ 2,499.00 | Υ |
| TN31010017 | TN25 C Wood Stove with Pedestal, Met Black NEW | - | \$ 2,499.00 | Υ |
| Options | | | | |
| TN31490001 | Battery Pack for TN25C Electronic Combustion Assist (for use in | | \$ 51.00 | v |
| 11131490001 | power outages) | - | \$ 51.00 | ī |
| TN31140001 | (TNTRNO19BLOWA) Blower Kit | 6.4 lbs. | \$ 223.00 | Υ |
| TN11100005 | (PE11100005) Outside Air Adapter, Starter Ring, Wood | N/A | \$ 126.00 | N |

True North TN20 Wood Insert

Complete with cast iron door, surround 38"W x 27"H x 2"D and blower ~ 2 cu/ft. firebox ~ 2020 EPA compliant ~ 1.6 grams/hour 55,000 BTU's ~ Uses 6" chimney

| Item Code | Item Name | Ship Weight | Retail Price | Stocked |
|------------|--|-------------|--------------|---------|
| TN31040002 | TN20 Wood Insert, Met Black, Series B | N/A | \$ 2,029.00 | Y |
| Options | | | | |
| TN31120002 | (TN20BPMBKB) Backing Plate - 32"H x 48"W, Series B | N/A | \$ 153.00 | Υ |
| TN31250001 | Surround Extension - 31"H x 46"W x 2"D | N/A | \$ 153.00 | N |

True North Gas and Pellet Stoves



True North TN24 Freestanding Gas Stove

Ships complete with log burner & interior panels $^{\sim}$ Area mood lighting $^{\sim}$ 50% turndown with Proflame II SIT remote included $^{\sim}$ 24,000 BTU $^{\sim}$ 74.4% P.4 efficiency $^{\sim}$ AFUE 75% $^{\sim}$ 340 in2 glass size $^{\sim}$ Uses 4" x 6 5/8" venting (3" x 3" co-linear compatible with adapter)

| Item Code | Item Name | Ship Weight | Retail Price | Stocked |
|------------|---|-------------|--------------|---------|
| TN32010001 | (TN24BODYA) TN24 Freestanding Gas Stove | 198 lbs. | \$ 3,049.00 | N |
| Options | | | | |
| TN32180001 | (TN24LPKITA) TN24 LP Conversion Kit | N/A | \$ 153.00 | Υ |
| TN92270001 | Vent Adaptor, Vertical - Does <u>Not</u> Fit Serial Numbers Prior to 2130010755 | N/A | \$ 330.00 | Υ |





True North TN40 Freestanding Pellet Stoves

Comes complete with cast iron door and hopper \sim 80 lb. Hopper capacity \sim EPA 2020 certified \sim 1.3 g/hr \sim 40,000 BTU's \sim Uses 3" venting

| Item Code | Item Name | Ship Weight | Retail Price | Stocked |
|------------|---|-------------|--------------|---------|
| TN33010002 | (TN40PEDA) TN40 Freestanding Pellet Stove - Pedestal | 286 lbs. | \$ 3,649.00 | N |
| TN33010001 | (TN40LEGA) TN40 Freestanding Pellet Stove - Leg Model | 325 lbs. | \$ 3,649.00 | N |

True North TN40 Pellet Insert

Comes complete with cast iron door, surround 42"W x 29"H and hopper $^{\sim}$ 80 lb. Hopper capacity $^{\sim}$ EPA 2020 certified $^{\sim}$ 0.69 g/hr $^{\sim}$ 36,000 BTU's $^{\sim}$ Uses 3" venting

| Item Code | Item Name | Ship Weight | Retail Price | Stocked |
|------------|--|-------------|--------------|---------|
| TN33040001 | (TN40INSA) TN40 Pellet Insert | N/A | \$ 4,049.00 | N |
| Options | | | | |
| TN33120001 | (TN40BPMBKA) Oversized Backing Plate - 34"H x 48"W x 1 1/2"D | N/A | \$ 168.00 | Υ |

600

Fireplaces, Inserts & Stoves

Faber Gas Fireplaces



| MatriX Gas Fi | MatriX Gas Fireplace | | | | |
|----------------------|--|-------------|--------------|---------|--|
| | Landscape ~ Log burner 2.0 ~ LED bedlighting ~ Invisimesh screet | า | | | |
| | | | | | |
| Item Code | Item Name | Ship Weight | Retail Price | Stocked | |
| MatriX Gas Fireplac | ee | | | | |
| DXFMG3326F | MatriX Fireplace, Gas, 1 Sided, 33"x26" NG | N/A | \$ 10,239.99 | Υ | |
| DXFMG3726L | MatriX Fireplace, Gas, 2 Sided, Left Facing 37"x26" NG | N/A | \$ 12,019.99 | Y | |
| DXFMG3726R | MatriX Fireplace, Gas, 2 Sided, Right Facing 37"x26" NG | N/A | \$ 12,019.99 | Υ | |
| DXFMG4126B | MatriX Fireplace, Gas, 3 Sided, Bay Style 41"x26" NG | N/A | \$ 12,489.99 | Y | |
| DXFMG4326F | MatriX Fireplace, Gas, 1 Sided, 43"x26" NG | N/A | \$ 11,279.99 | Υ | |
| DXFMG4726L | MatriX Fireplace, Gas, 2 Sided, Left Facing 47"x26" NG | N/A | \$ 13,529.99 | N | |
| DXFMG4726R | MatriX Fireplace, Gas, 2 Sided, Right Facing 47"x26" NG | N/A | \$ 13,529.99 | N | |
| DXFMG5126B | MatriX Fireplace, Gas, 3 Sided, Bay Style 51"x26" NG | N/A | \$ 13,749.99 | N | |
| DXFMG3326FLP | MatriX Fireplace, Gas, 1 Sided, 33"x26" LP | N/A | \$ 10,239.99 | N | |
| DXFMG3726LLP | MatriX Fireplace, Gas, 2 Sided, Left Facing 37"x26" LP | N/A | \$ 12,019.99 | N | |
| DXFMG3726RLP | MatriX Fireplace, Gas, 2 Sided, Right Facing 37"x26" LP | N/A | \$ 12,019.99 | N | |
| DXFMG4126BLP | MatriX Fireplace, Gas, 3 Sided, Bay Style 41"x26" LP | N/A | \$ 12,489.99 | N | |
| DXFMG4326FLP | MatriX Fireplace, Gas, 1 Sided, 43"x26" LP | N/A | \$ 11,279.99 | N | |
| DXFMG4726LLP | MatriX Fireplace, Gas, 2 Sided, Left Facing 47"x26" LP | N/A | \$ 13,529.99 | N | |
| DXFMG4726RLP | MatriX Fireplace, Gas, 2 Sided, Right Facing 47"x26" NG | N/A | \$ 13,529.99 | N | |
| DXFMG5126BLP | MatriX Fireplace, Gas, 3 Sided, Bay Style 51"x26" NG | N/A | \$ 13,749.99 | N | |

| Engage Ga | s Fireplace | | | |
|------------------|--|------------|----------------|---------|
| | Landscape ~ Step burner ~ LED bedlighting ~ Log Set ~ Ir | nvisimesh | | |
| | | | | |
| Item Code | Item Name | Ship Weigh | t Retail Price | Stocked |
| Engage Gas Fire | eplace | | | |
| DXFEG4916F | Engage XL Gas Fireplace, 1 Sided, 49"x16" NG | N/A | \$ 8,679.99 | N |
| DXFEG5316L | Engage XL Gas Fireplace, 2 Sided, Left Facing, 53"x16" NG | N/A | \$ 9,369.99 | N |
| DXFEG5316R | Engage XL Gas Fireplace, 2 Sided, Right Facing, 53"x16" NG | N/A | \$ 9,369.99 | N |
| DXFEG5716B | Engage XL Gas Fireplace, 3 Sided, 57"x16" NG | N/A | \$ 10,149.99 | N |
| Options | | | | |
| DXFEGCB | Log Set and Charcoal Media | N/A | \$ 299.99 | N |
| DXFEGGS | Clear Beads | N/A | \$ 539.99 | N |
| DXFEGLS | Grey Stone Media | N/A | \$ 709.99 | N |
| DXFEGWP | White Pebble Media | N/A | \$ 179.99 | N |



Plaza

Gas Fireplaces



900

Plaza Luxury Fireplace - Single Sided Glass barrier ~ Single sided ~ Thermostat remote control w/six step variable flame height ~ LED lighting ~ 45,000 BTU's ~ 4 x 6 5/8 Venting ~ Requires power vent and decorative media SPECIAL ORDER ONLY - NO RETURNS OR EXCHANGES

| Item Code | Item Name | Ship Weight | Retail Price | Stocked |
|-------------------------|--|-------------|--------------|---------|
| Unit Body | | | | |
| EHDVLXG55BP90N | 55" Plaza Single Sided Fireplace | 430 lbs. | \$ 11,999.00 | N |
| Decorative Media | (Requires 8 Boxes of Crushed Glass or 1 Ember Kit) | | | |
| EHDG1CLF | Crushed Glass, Clear Frost, 8 Boxes Required | 2 lbs. | \$ 64.00 | N |
| EHDG1BCR | Crushed Glass, Copper Reflective, 8 Boxes Required | 2 lbs. | \$ 64.00 | N |
| EHDG1BZR | Crushed Glass, Bronze Reflective, 8 Boxes Required | 2 lbs. | \$ 64.00 | N |
| EHDG1BKP | Crushed Glass, Black Polished, 8 Boxes Required | 2 lbs. | \$ 64.00 | N |
| EHDG1BUC | Crushed Glass, Blue Clear, 8 Boxes Required | 2 lbs. | \$ 64.00 | N |
| EHEKBF | Blacksmith Forge Ember Kit | 25 lbs. | \$ 349.00 | N |
| EHEKCK | Kindling Crumble Ember Kit | 25 lbs. | \$ 349.00 | N |
| Log Set | | | | |
| EHLS55LTF | Log Set, Ceramic Fiber, Traditional Charred | 9 lbs. | \$ 499.00 | N |
| EHLS55CD | Log Set, Burncrete, Driftwood | 15 lbs. | \$ 649.00 | N |
| Liner | | | | |
| EHLND55LKR | Liner, Reflective, Black Ceramic Glass | 70 lbs. | \$ 999.00 | N |
| Conversion Kits | | | | |
| EHCKZ01 | NG to LP | 1 lb. | \$ 79.00 | N |
| EHCKZ02 | LP to NG | 1 lb. | \$ 79.00 | N |

Plaza Luxury Fireplace - Double Sided

Glass barrier ~ Double sided ~ Thermostat remote control w/six step variable flame height ~ LED lighting ~ 45,000 BTU's ~ 4 x 6 5/8 Venting ~ Requires power vent and decorative media

SPECIAL ORDER ONLY - NO RETURNS OR EXCHANGES

| Item Code | Item Name | Ship Weight | Retail Price | Stocked |
|------------------------|---|-------------|--------------|---------|
| Unit Body | | | | |
| EHDVLXG55SP90N | 55" Plaza Double Sided Fireplace | 457 lbs. | \$ 13,999.00 | N |
| Decorative Media | (Requires 10 Boxes of Crushed Glass or 1 Ember Kit) | | | |
| EHDG1CLF | Crushed Glass, Clear Frost, 8 Boxes Required | 2 lbs. | \$ 64.00 | N |
| EHDG1BCR | Crushed Glass, Copper Reflective, 8 Boxes Required | 2 lbs. | \$ 64.00 | N |
| EHDG1BZR | Crushed Glass, Bronze Reflective, 8 Boxes Required | 2 lbs. | \$ 64.00 | N |
| EHDG1BKP | Crushed Glass, Black Polished, 8 Boxes Required | 2 lbs. | \$ 64.00 | N |
| EHDG1BUC | Crushed Glass, Blue Clear, 8 Boxes Required | 2 lbs. | \$ 64.00 | N |
| EHEKBF | Blacksmith Forge Ember Kit | 25 lbs. | \$ 349.00 | N |
| EHEKCK | Kindling Crumble Ember Kit | 25 lbs. | \$ 349.00 | N |
| Log Set | | | | |
| EHLS55LTF | Log Set, Ceramic Fiber, Traditional Charred | 9 lbs. | \$ 499.00 | N |
| EHLS55CD | Log Set, Burncrete, Driftwood | 15 lbs. | \$ 649.00 | N |
| Liner | | | | |
| EHLND55LKR | Liner, Reflective, Black Ceramic Glass | 70 lbs. | \$ 999.00 | N |
| Conversion Kits | | | | |
| EHCKZ01 | NG to LP | 1 lb. | \$ 79.00 | N |
| EHCKZ02 | LP to NG | 1 lb. | \$ 79.00 | N |

200

600

800

Fireplaces, Inserts & Stoves

Plaza Gas Fireplaces



| Power Venting | | | | | |
|---------------|--|-------------|--------------|---------|--|
| | SPECIAL ORDER ONLY - NO RETURNS OR EXCHANGES | | | | |
| | | | | | |
| Item Code | Item Name | Ship Weight | Retail Price | Stocked | |
| EHDVKPMP | Horizontal Power Vent Termination for Plaza Series DV Fireplaces (Requires | 14.5 lbs. | \$ 1,099.00 | N | |
| LIIDVKFIVIF | Wire Harness and SD58DVAX46 Vent Adaptor) | 14.5 103. | \$ 1,099.00 | IN | |
| EHDVKCVP | Vertical Conversion Kit (fits Power Vent Module DVKPMP) | 10 lbs. | \$ 329.00 | N | |
| EHWHP25 | Wire Harness, 25 ft | 2 lbs. | \$ 264.00 | N | |
| EHWHP50 | Wire Harness, 50 ft | 4 lbs. | \$ 419.00 | N | |
| EHWHP75 | Wire Harness, 75 ft | 6 lbs. | \$ 524.00 | N | |
| EHWHP100 | Wire Harness, 100 ft | 8 lbs. | \$ 624.00 | N | |

Nectre Wood Appliances



Nectre N350/W Wood Fired Ovens

Combination cook stove and heater $^{\sim}$ Two wire cooking racks $^{\sim}$ Stay cool spring handle $^{\sim}$ Ceramic glass $^{\sim}$ 21 5/8"W x 34"H x 21"D $^{\sim}$ 30,000 BTU's $^{\sim}$ 1.49 Cubic foot firebox $^{\sim}$ 78% Efficiency $^{\sim}$ Heating area 750 - 1,000 square feet

| Item Code | Item Name | Ship Weight | Retail Price | Stocked |
|-----------|----------------------------|-------------|--------------|---------|
| DXN350 | Nectre 350 Wood Fired Oven | 265 lbs. | \$ 4,599.99 | Υ |

Nectre N550/W Wood Fired Ovens

Combination cook stove and heater ~ Two wire cooking racks ~ Stay cool spring handle ~ Ceramic glass ~ 26 5/8"W x 33"H x 19"D ~ 65,000 BTU's ~ 1.55 Cubic foot firebox ~ 78% Efficiency ~ Heating area 2,000 - 2,500 square feet

| Item Code | Item Name | Ship Weight | Retail Price | Stocked |
|-----------|----------------------------|-------------|--------------|---------|
| DXN550 | Nectre 550 Wood Fired Oven | 465 lbs. | \$ 6,149.99 | Υ |

Nectre N65 Wood Stove

67% Efficiency ~ 2020 EPA certified ~ 68,500 BTU's ~ 12.5" Log size ~ Heating area 2,150 square feet ~ 1.67 Cubic foot firebox ~ Ceramic glass ~ Steel baffle with steel brick liner

| Item Code | Item Name | Ship Weight | Retail Price | Stocked |
|-----------|-----------------------|-------------|--------------|---------|
| DXN65 | Nectre N65 Wood Stove | 419 lbs. | \$ 5,999.99 | Y |



Fireplaces, Inserts & Stoves

Empire Gas Fireplaces

Download All Empire Gas Products Pricing

www.aes4home.com/dl/AES_Empire_Gas_All_Products_Pricing.pdf

800

Rushmore 36" Fireplace

100

40,000 BTU's ~ Ceramic Glass ~ 5 x 8 Venting ~ Fine Mesh Barrier ~ Multi-Function Remote ~ Front and Rear Burner ~ Accent Lighting ~ Liner and Log Set Required (not included)

| Item Code | Item Name | Ship Weight | Re | etail Price | Stocked |
|--------------------|--|-----------------|----------|-------------|---------|
| Body | | | | | |
| EHDVCT36CBP95N | Rushmore 36" Clean Face Direct Vent Gas | 200 lbs | ċ | 5 800 00 | Υ |
| LIIDVCIOUCDPSON | Rushmore 36" Clean Face Direct Vent Gas 300 lbs. \$ 5,899.00 | ſ | | | |
| EHDVCT36CBP95P | Rushmore 36" Clean Face Direct Vent Gas | 300 lbs | ¢ | 5 899 00 | N |
| LIID VC130CDF33P | Fireplace - LP | J00 103. | ڔ | 3,033.00 | IN |
| Log Set (One Requ | uired) | | | | |
| EHLS36DINF | Driftwood Log Set | 20 lbs. | | 589.00 | Y |
| EHLS36TINF | Traditional Charred Log Set | 19 lbs. | \$ | 559.00 | Y |
| EHLS36CBB | Birch Log Set | #N/A | \$ | 719.00 | N |
| Liner (One Require | ed) | | | | |
| EHDVP36CPWH | Whitewashed Herringbone Brick | 24 lbs. | \$ | 499.00 | N |
| EHDVP36CPMB | Rustic Brick Liner | 24 lbs. | \$ | 519.00 | N |
| EHDVP36CPWS | Old World Stone Liner | 29 lbs. | \$ | 539.00 | Y |
| EHDVP36CPKR | Black Porcelain Liner | 41 lbs. | \$ | 959.00 | Y |
| Heat Managemen | | | | | |
| FHHMGW36 | Gravity Heat Management (Includes 36" | #N1/A | ۲ | 620.00 | NI |
| EUUINION 20 | Plenum and 10' Flex) | #IN/A | Þ | 039.00 | N |
| EHHMFA | External Forced Air Heat Management | #NI/A | ċ | 000 00 | N |
| LITITIVIFA | (Requires Flex Kit) | #IN/ <i>F</i> A | ڔ | 333.00 | IN |
| Accessories | | | | | |
| EHFBB21 | Twin Blower | 6.3 lbs. | \$ | 419.00 | Υ |
| Fronts and Insets | | | | | |
| EHDFF36BL | Forged Iron Frame, Black | 20 lbs. | \$ | 999.00 | N |
| ELIDEE3CDDI | Forged Iron Inset, Arch, Black (Requires | 7 16 0 | ۲ | 200.00 | NI |
| EHDFF36RBL | Matching Frame) | / IDS. | \ | 389.00 | N |
| EUDEE3CCDI | · | 0 lbs | ۲ | 260.00 | N.I |
| EHDFF36CBL | Matching Frame) | o ids. | Ş | 309.00 | N |
| EHDFF36FPD | Forged Iron Frame, Distressed Pewter | 20 lbs. | \$ | 1,339.00 | Υ |

Empire Gas Fireplaces

Download All Empire Gas Products Pricing

 $www.aes4home.com/dI/AES_Empire_Gas_AII_Products_Pricing.pdf$



| Rushmore | 36" Fireplace | | | | |
|------------------------|---|-------------|--------------|----------|---------|
| Item Code | Item Name | Ship Weight | Retail Price | | Stocked |
| Fronts and Inse | ets | | | | |
| EHDFF36RPD | Forged Iron Inset, Arch, Distressed Pewter (Requires Matching Frame) | 9 lbs. | \$ | 509.00 | N |
| EHDFF36CPD | Forged Iron Inset, Rectangle, Distressed Pewter (Requires Matching Frame) | 9 lbs. | \$ | 489.00 | N |
| EHDFF36BZT | Forged Iron Frame, Oil-Rubbed Bronze | 20 lbs. | \$ | 1,339.00 | N |
| EHDFF36RBZT | Forged Iron Inset, Arch, Oil-Rubbed Bronze (Requires Matching Frame) | 7 lbs. | \$ | 509.00 | N |
| EHDFF36FBZT | Forged Iron Inset, Rectangle, Oil-Rubbed Bronze (Requires Matching Frame) | 8 lbs. | \$ | 489.00 | N |
| Beveled Frames | s | | | | |
| EHDF362BLX | Beveled Frame, 1.5-in., Textured Black | 20 lbs. | \$ | 1,099.00 | N |
| EHDF362CNB | Beveled Frame, 1.5-in., Brushed Nickel | 20 lbs. | \$ | 1,189.00 | N |
| EHDF362BZT | Beveled Frame, 1.5-in., Oil-Rubbed Bronze | 20 lbs. | \$ | 1,189.00 | N |
| Conversion Kits | | | | | |
| EH37506 | NG to LP Conversion Kit | 2 lbs. | \$ | 97.00 | Υ |
| EH37507 | LP to NG Conversion Kit | 2 lbs. | \$ | 97.00 | N |

Empire Gas Fireplaces

Download All Empire Gas Products Pricing www.aes4home.com/dl/AES_Empire_Gas_All_Products_Pricing.pdf

Rushmore 40" Fireplace

100

47,500 BTU's ~ Ceramic Glass ~ 5 x 8 Venting ~ Fine Mesh Barrier ~ Multi-Function Remote ~ Front and Rear Burner ~ Accent Lighting ~ Liner and Log Set Required (not included)

| Item Code | Item Name | Ship Weight | Retail Price | Stocked |
|-----------------------|---|-------------|--------------|---------|
| Body | | | | |
| EHDVCT40CBP95N | Rushmore 40" Clean Face Direct Vent Gas Fireplace - NG | 300 lbs. | \$ 6,329.00 | Y |
| EHDVCT40CBP95P | Rushmore 40" Clean Face Direct Vent Gas Fireplace - LP | 300 lbs. | \$ 6,329.00 | N |
| Log Set (One Requ | iired) | | | |
| EHLS40DINF | Driftwood Log Set | 21.5 lbs. | \$ 599.00 | Υ |
| EHLS40TINF | Traditional Charred Log Set | N/A | \$ 569.00 | Υ |
| EHLS40CBB | Birch Log Set | TBD | \$ 829.00 | N |
| Liner (One Require | ed) | | | |
| EHDVP40CPWH | Whitewashed Herringbone Brick | 29 lbs. | \$ 539.00 | N |
| EHDVP40PMB | Rustic Brick Liner | 29 lbs. | \$ 559.00 | N |
| EHDVP40PWS | Old World Stone Liner | 37 lbs. | \$ 579.00 | Υ |
| EHDVP40PKR | Black Porcelain Liner | 53 lbs. | \$ 1,029.00 | Υ |
| Heat Managemen | t | | | |
| EHHMGW36 | Gravity Heat Management (Includes 36" Plenum and 10' Flex) | #N/A | \$ 639.00 | N |
| ЕННМҒА | External Forced Air Heat Management (Requires Flex Kit) | #N/A | \$ 999.00 | N |
| Accessories | | | | |
| EHFBB21 | Twin Blower | 6.3 lbs. | \$ 419.00 | Υ |
| Fronts and Insets | | | | |
| EHDFF40BL | Forged Iron Frame, Black | 24 lbs. | \$ 1,249.00 | N |
| EHDFF40RBL | Forged Iron Inset, Arch, Black (Requires Matching Frame) | 8 lbs. | \$ 409.00 | N |
| EHDFF40CBL | Forged Iron Inset, Rectangle, Black (Requires Matching Frame) | 9 lbs. | \$ 389.00 | N |
| EHDFF40FPD | Forged Iron Frame, Distressed Pewter | 24 lbs. | \$ 1,459.00 | Υ |
| EHDFF40RPD | Forged Iron Inset, Arch, Distressed Pewter (Requires Matching Frame) | 8 lbs. | \$ 519.00 | N |
| EHDFF40CPD | Forged Iron Inset, Rectangle, Distressed Pewter (Requires Matching Frame) | 9 lbs. | \$ 499.00 | N |
| EHDFF40BZT | Forged Iron Frame, Oil-Rubbed Bronze | 24 lbs. | \$ 1,459.00 | N |
| EHDFF40RBZT | Forged Iron Inset, Arch, Oil-Rubbed Bronze (Requires Matching Frame) | 8 lbs. | \$ 519.00 | N |

Empire Gas Fireplaces

Download All Empire Gas Products Pricing

 $www.aes4home.com/dl/AES_Empire_Gas_All_Products_Pricing.pdf$



| Rushmore 40 | O" Fireplace | | | | |
|------------------------|---|-------------|----|-------------|---------|
| Item Code | Item Name | Ship Weight | Re | etail Price | Stocked |
| Fronts and Insets | | | | | |
| EHDFF40FBZT | Forged Iron Inset, Rectangle, Oil-Rubbed Bronze (Requires Matching Frame) | 9 lbs. | \$ | 499.00 | N |
| Beveled Frames | | | | | |
| EHDF402BLX | Beveled Frame, 1.5-in., Textured Black | 24 lbs. | \$ | 1,159.00 | N |
| EHDF402NB | Beveled Frame, 1.5-in., Brushed Nickel | 24 lbs. | \$ | 1,239.00 | N |
| EHDF402BZT | Beveled Frame, 1.5-in., Oil-Rubbed Bronze | 24 lbs. | \$ | 1,239.00 | N |
| Conversion Kits | | | | | |
| EH36884 | NG to LP Conversion Kit | 2 lbs. | \$ | 97.00 | Υ |
| EH36885 | LP to NG Conversion Kit | 2 lbs. | \$ | 97.00 | N |

500

Empire Gas Fireplaces

Index

Download All Empire Gas Products Pricing www.aes4home.com/dl/AES_Empire_Gas_All_Products_Pricing.pdf

800

Rushmore 40" See Through Fireplace

60,000 BTU's ~ Ceramic Glass ~ 5 x 8 Venting ~ Fine Mesh Barrier ~ Multi-Function Remote ~ Front and Rear Burner ~ Accent Lighting ~ Liner and Log Set Required (not included)

| Item Code | Item Name | Ship Weight | Re | etail Price | Stocked |
|-----------------------|---|-------------|----|-------------|---------|
| Body | | | | | |
| EHDVCT40CSP95N | Rushmore 40" See Through Clean Face Direct Vent Gas Fireplace - NG | 525 lbs. | \$ | 9,199.00 | Y |
| EHDVCT40CSP95P | Rushmore 40" See Through Clean Face Direct Vent Gas Fireplace - LP | 525 lbs. | \$ | 9,199.00 | N |
| Log Set (Required) | | | | | |
| EHLS40STB | Traditional Charred Log Set | N/A | \$ | 889.00 | N |
| Liners (One Requi | | , | | | |
| EHDVP40PSWS | Old World Stone Liner | N/A | \$ | 449.00 | N |
| EHDVP40PSFB | Fired Brick Liner | N/A | \$ | 429.00 | N |
| EHDVP40PSWH | Whitewashed Herringbone Brick Liner | N/A | \$ | 439.00 | N |
| EHDVP40PSKR | Black Reflective Liner | 35 lbs. | \$ | 749.00 | N |
| Fronts | | | · | | |
| EHDFF40BL | Forged Iron Frame, Black | 24 lbs. | \$ | 1,249.00 | N |
| EHDFF40RBL | Forged Iron Inset, Arch, Black (Requires Matching Frame) | 8 lbs. | \$ | 409.00 | N |
| EHDFF40CBL | Forged Iron Inset, Rectangle, Black (Requires Matching Frame) | 9 lbs. | \$ | 389.00 | N |
| EHDFF40FPD | Forged Iron Frame, Distressed Pewter | 24 lbs. | \$ | 1,459.00 | Υ |
| EHDFF40RPD | Forged Iron Inset, Arch, Distressed Pewter (Requires Matching Frame) | 8 lbs. | \$ | 519.00 | N |
| EHDFF40CPD | Forged Iron Inset, Rectangle, Distressed Pewter (Requires Matching Frame) | 9 lbs. | \$ | 499.00 | N |
| EHDFF40BZT | Forged Iron Frame, Oil-Rubbed Bronze | 24 lbs. | \$ | 1,459.00 | N |
| EHDFF40RBZT | Forged Iron Inset, Arch, Oil-Rubbed Bronze (Requires Matching Frame) | 8 lbs. | \$ | 519.00 | N |
| EHDFF40FBZT | Forged Iron Inset, Rectangle, Oil-Rubbed Bronze (Requires Matching Frame) | 9 lbs. | \$ | 499.00 | N |
| Beveled Frames | | | | | |
| EHDF402BLX | Beveled Frame, 1.5-in., Textured Black | 24 lbs. | \$ | 1,159.00 | N |
| EHDF402NB | Beveled Frame, 1.5-in., Brushed Nickel | 24 lbs. | \$ | 1,239.00 | N |
| EHDF402BZT | Beveled Frame, 1.5-in., Oil-Rubbed Bronze | 24 lbs. | \$ | 1,239.00 | N |
| EHDFED409SS | Frame, Stainless Steel, for Exterior Installation | 215 lbs. | \$ | 2,849.00 | Υ |

Empire Gas Fireplaces

Download All Empire Gas Products Pricing

 $www.aes4home.com/dl/AES_Empire_Gas_All_Products_Pricing.pdf$



| Rushmore | 40" See Through Fireplace | | | | |
|-----------------------|--|-------------|----|------------|---------|
| Item Code | Item Name | Ship Weight | Re | tail Price | Stocked |
| Heat Managen | nent | | | | |
| EHHMGW36 | Gravity Heat Management (Includes 36" Plenum and 10' Flex) | #N/A | \$ | 639.00 | N |
| ЕННМҒА | External Forced Air Heat Management (Requires Flex Kit) | #N/A | \$ | 999.00 | N |
| Conversion Kit | s | | | | |
| EH36884 | NG to LP Conversion Kit | 2 lbs. | \$ | 97.00 | Υ |
| EH36885 | LP to NG Conversion Kit | 2 lbs. | \$ | 97.00 | N |

600

Fireplaces, Inserts & Stoves

Empire Gas Fireplaces

Index

Download All Empire Gas Products Pricing www.aes4home.com/dl/AES_Empire_Gas_All_Products_Pricing.pdf

Rushmore 50" Fireplace

56,500 BTU's ~ Ceramic Glass ~ 5 x 8 Venting ~ Fine Mesh Barrier ~ Multi-Function Remote ~ Front and Rear Burner ~ Accent Lighting ~ Liner and Log Set Required (not included)

| Burner ~ Accent Lighting ~ Liner and Log Set Required (not included) | | | | | |
|--|---|-------------|----|-------------|---------|
| | | | | | |
| Item Code | Item Name | Ship Weight | Re | etail Price | Stocked |
| Body | | | | | |
| EHDVCT50CBP95N | Rushmore 50" Clean Face Direct Vent Gas Fireplace - NG | 397 lbs. | \$ | 8,649.00 | Y |
| EHDVCT50CBP95P | Rushmore 50" Clean Face Direct Vent Gas Fireplace - LP | 397 lbs. | \$ | 8,649.00 | N |
| Log Set (One Req | uired) | | | | |
| EHLS50TINF | Forest Timber Log Set | 52.3 lbs. | \$ | 979.00 | Y |
| Liner (One Requir | red) | | | | |
| EHDVP50CPWH | Whitewashed Herringbone Brick | 44 lbs. | \$ | 749.00 | N |
| EHDVP50PFB | Fire Cracked Brick Liner | 44 lbs. | \$ | 749.00 | Y |
| EHDVP50PWS | Old World Stone Liner | 50 lbs. | \$ | 749.00 | Υ |
| EHDVP50PKR | Black Porcelain Liner | 56 lbs. | \$ | 1,259.00 | Υ |
| Fronts and Insets | | | | | |
| EHDFF50BL | Forged Iron Frame, Black | 32 lbs. | \$ | 1,359.00 | Υ |
| EHDFF50RBL | Forged Iron Inset, Arch, Black (Requires Matching Frame) | 12 lbs. | \$ | 559.00 | N |
| EHDFF50CBL | Forged Iron Inset, Rectangle, Black (Requires Matching Frame) | 9 lbs. | \$ | 539.00 | N |
| EHDFF50FPD | Forged Iron Frame, Distressed Pewter | 32 lbs. | \$ | 1,529.00 | Υ |
| EHDFF50RPD | Forged Iron Inset, Arch, Distressed Pewter (Requires Matching Frame) | 12 lbs. | \$ | 629.00 | N |
| EHDFF50CPD | Forged Iron Inset, Rectangle, Distressed Pewter (Requires Matching Frame) | 12 lbs. | \$ | 629.00 | N |
| EHDFF50BZT | Forged Iron Frame, Oil-Rubbed Bronze | 32 lbs. | \$ | 1,529.00 | N |
| EHDFF50RBZT | Forged Iron Inset, Arch, Oil-Rubbed Bronze (Requires Matching Frame) | 12 lbs. | \$ | 629.00 | N |
| EHDFF50FBZT | Forged Iron Inset, Rectangle, Oil-Rubbed Bronze (Requires Matching Frame) | 12 lbs. | \$ | 629.00 | N |
| Beveled Frames | | | | | |
| EHDF502BLX | Beveled Frame, 1.5-in., Textured Black | N/A | \$ | 1,299.00 | N |
| EHDF502BZT | Beveled Frame, 1.5-in., Oil-Rubbed Bronze | N/A | \$ | 1,569.00 | N |
| EHDF502NB | Beveled Frame, 1.5-in., Brushed Nickel | N/A | \$ | 1,569.00 | N |

Empire Gas Fireplaces

Download All Empire Gas Products Pricing

 $www.aes4home.com/dl/AES_Empire_Gas_All_Products_Pricing.pdf$



| Rushmore | 50" Fireplace | | | | |
|-----------------------|--|-------------|----|------------|---------|
| Item Code | Item Name | Ship Weight | Re | tail Price | Stocked |
| Heat Managen | nent | | | | |
| EHHMGW48 | Gravity Heat Management (Includes 36" Plenum and 10' Flex) | #N/A | \$ | 689.00 | N |
| ЕННМҒА | External Forced Air Heat Management (Requires Flex Kit) | #N/A | \$ | 999.00 | N |
| Accessories | | | | | |
| EHFBB21 | Twin Blower | 6.3 lbs. | \$ | 419.00 | Υ |
| Conversion Kit | s | | | | |
| EH38226 | NG to LP Conversion Kit | 2 lbs. | \$ | 97.00 | Υ |
| EH38227 | LP to NG Conversion Kit | 2 lbs. | \$ | 97.00 | N |

900

Fireplaces, Inserts & Stoves

500

Empire Gas Fireplaces

Download All Empire Gas Products Pricing www.aes4home.com/dl/AES_Empire_Gas_All_Products_Pricing.pdf

800

McKinley 60" Linear Fireplace

58,000 BTU's ~ Ceramic Glass ~ 4 x 6-5/8" Venting ~ Top Vent Only ~ Includes Fine Mesh Barrier, Non-Combustible Board, Multi-Function Remote, Front/Rear Burner, Accent Lighting, TruFlame Technology ~ Requires Liner, Log Set and Power Vent

| Item Code | Item Name | Ship Weight | Re | etail Price | Stocked |
|------------------------|---|-------------|----|-------------|---------|
| Body | | | | | |
| EHDVCTL60CFP95N | McKinley 60" Linear Fireplace NEW AVAILABE TO ORDER | N/A | \$ | 9,299.00 | Υ |
| Log Set (One Requ | ıired) | | | | |
| EHLS60LTF | Log Set, Ceramic Fiber Traditional Maple | N/A | \$ | 699.00 | Υ |
| EHLS60LBF | Log Set, Burncrete® Birch | N/A | \$ | 699.00 | N |
| Liner (One Require | ed) | | | | |
| EHDVP60PRFB | Liner, Red Fire Brick | N/A | \$ | 989.00 | Υ |
| EHDVP60PGFB | Liner, Grey Fire Brick | N/A | \$ | 989.00 | N |
| EHDVP60TLKR | Liner, Black Reflective | N/A | \$ | 1,199.00 | Y |
| Power Vent (Requ | iired) | | | | |
| SEE END OF PRICE PA | GES FOR VENTING OPTIONS | | | | |
| Heat Managemen | t | | | | |
| EHHMFA | External Forced Air Heat Management (Requires | N/A | \$ | 999.00 | Υ |
| Accessories | | | | | |
| EHFBB21 | Twin Blower, Auto Variable Speed | 6 lbs. | \$ | 419.00 | Υ |
| Conversion Kits | | | | | |
| EH43772 | NG to LP | 2 lbs. | \$ | 95.00 | N |
| Forged Fronts and | Inserts | | | | |
| EHDFF60TLBL | Decorative Forged Front, Black | N/A | \$ | 1,599.00 | N |
| EHDFF60TLBZT | Decorative Forged Front, Oil-Rubbed Bronze | N/A | \$ | 1,679.00 | N |
| EHDFF60TLHP | Decorative Forged Front, Hammered Pewter | N/A | \$ | 1,579.00 | N |
| EHDF60T2LBBZ | Beveled Frame, 1.5-in., Oil-Rubbed Bronze | N/A | \$ | 1,549.00 | N |
| EHDF60T2LBLX | Beveled Frame, 1.5-in., Textured Black | N/A | \$ | 1,409.00 | N |
| EHDF60T2LBNB | Beveled Frame, 1.5-in., Brushed Nickel | N/A | \$ | 1,469.00 | N |

EmpireGas Fireplaces

Download All Empire Gas Products Pricing

 $www.aes4home.com/dl/AES_Empire_Gas_All_Products_Pricing.pdf$



900

Boulevard 48" Contemporary Fireplace

38,000 BTU's \sim 4 x 6 5/8 Venting \sim Multi-Function Remote \sim Matte Black Liner Included \sim Requires 6 Boxes of Crushed Glass (not included)

| Item Code | Item Name | Ship Weight | Re | etail Price | Stocked |
|------------------------|--|-------------|----|-------------|---------|
| Body | | | | | |
| EHDVLL48BP92N | Boulevard 48" Direct Vent Linear Fireplace - NG | 330 lbs. | \$ | 5,159.00 | Υ |
| EHDVLL48BP92P | Boulevard 48" Direct Vent Linear Fireplace - LP | 330 lbs. | \$ | 5,159.00 | N |
| Heat Managemer | it | | | | |
| EHHMGW48 | Gravity Heat Management (Includes 48" Plenum and 10' Flex) | #N/A | \$ | 689.00 | N |
| EHHMFA | External Forced Air Heat Management (Requires Flex Kit) | #N/A | \$ | 999.00 | N |
| Log Set | | | | | |
| EHLSM1THF | Rustic Log Set w/11 Rocks and 5 S/S Coils | 11.5 lbs. | \$ | 395.00 | Y |
| Accessories | | | | | |
| EHFBB20 | Blower | 10 lbs. | \$ | 399.00 | Υ |
| EHLK9 | Lighting Kit | 3.5 lbs. | \$ | 419.00 | Y |
| Optional Liners | | | | | |
| EHDVP48LKR | Liner, Black Porcelain | 30 lbs. | \$ | 519.00 | Y |
| EHDVP48LPZ | Liner, Ridgeback, Bronze | 15 lbs. | \$ | 489.00 | Υ |
| Conversion Kits | | | | | |
| EH36434 | NG to LP Conversion Kit | 1 lbs. | \$ | 97.00 | Y |
| EH36435 | LP to NG Conversion Kit | 1 lbs. | \$ | 97.00 | N |
| Fronts | | | | | |
| EHDF482LBLX | Beveled Frame, 1.5-in., Textured Black | #N/A | \$ | 1,159.00 | N |
| EHDF482NB | Beveled Frame, 1.5-in., Brushed Nickel | 30 lbs. | \$ | 1,239.00 | N |
| EHDF482LBZT | Beveled Frame, 1.5-in., Oil-Rubbed Bronze | #N/A | \$ | 1,469.00 | N |
| EHDFF48LBL | Forged Iron Frame, Black | #N/A | \$ | 1,359.00 | N |
| EHDFF48FPD | Forged Iron Frame, Distressed Pewter | 39 lbs. | \$ | 1,439.00 | Y |
| EHDFF48LBZT | Forged Iron Frame, Oil-Rubbed Bronze | #N/A | \$ | 1,439.00 | N |
| EHDF48BL | Trim Kit, Beveled, Adjustable, 1-in., Matte Black | 8 lbs. | \$ | 264.00 | Y |
| EHDF48HP | Trim Kit, Beveled, Adjustable, 1-in., Hammered Pewter | 8 lbs. | \$ | 264.00 | N |

600

Fireplaces, Inserts & Stoves

Empire Gas Fireplaces

Download All Empire Gas Products Pricing

www.aes4home.com/dl/AES_Empire_Gas_All_Products_Pricing.pdf

EMPIRE

| Boulevard | d 48" Contemporary Fireplac | e | | | |
|----------------------|----------------------------------|-------------|----|------------|---------|
| Item Code | Item Name | Ship Weight | Re | tail Price | Stocked |
| Crushed Glass | (6 Boxes Required) | | | | |
| EHDG1CLF | Crushed Glass, Clear Frost | 2.5 lbs. | \$ | 78.00 | N |
| EHDG1BCR | Crushed Glass, Copper Reflective | 2.5 lbs. | \$ | 78.00 | N |
| EHDG1BZR | Crushed Glass, Bronze Reflective | 2.5 lbs. | \$ | 78.00 | N |
| EHDG1BUC | Crushed Glass, Blue Clear | 2.5 lbs. | \$ | 78.00 | N |
| EHDG1BKP | Crushed Glass, Black Polished | 2.5 lbs. | \$ | 78.00 | N |
| Decorative M | edia | | | | |
| EHDG1GC | 1/2" Glacier Ice | 3 lbs. | \$ | 46.00 | N |
| EHDR1FMA | Decorative Rocks | 1.8 lbs. | \$ | 169.00 | N |
| EHDRFPA | Decorative Pebbles | 0.5 lbs. | \$ | 169.00 | N |

Empire
Gas Fireplaces

Download All Empire Gas Products Pricing www.aes4home.com/dl/AES_Empire_Gas_All_Products_Pricing.pdf



Boulevard See Thru 48" Contemporary Fireplace

37,000 BTU's $^{\sim}$ 5 x 8 Venting $^{\sim}$ Multi-Function Remote Control $^{\sim}$ Accent Lighting $^{\sim}$ Installs as a Conventional See Thru or Indoor/Outdoor See Thru $^{\sim}$ Requires Liner and 8 Boxes of Decorative Crushed Glass

| Item Code Item Name | Ship Weight | Retail Price | | Stocked |
|--|-------------|--------------|----------|---------|
| Body | | | | |
| EHDVLL48SP90N Boulevard See Thru 48" Direct Vent Contemporary Fireplace - NG | 434 lbs. | \$ | 8,119.00 | Y |
| EHDVLL48SP90P Boulevard See Thru 48" Direct Vent Contemporary Fireplace - LP | 434 lbs. | \$ | 8,119.00 | N |
| Log Set | | | | |
| EHLSM1THF Rustic Log Set w/11 Rocks and 5 S/S Coils | 11.5 lbs. | \$ | 395.00 | Υ |
| Liner (One Required) | | | | |
| EHDVP48SLKR Liner, Black Porcelain | 9.3 lbs. | \$ | 409.00 | Υ |
| EHDVP48SLG Liner, Ledge Stone, Ceramic Fiber | N/A | \$ | 334.00 | Υ |
| Conversion Kits | | | | |
| EH36434 NG to LP Conversion Kit | 1 lbs. | \$ | 97.00 | Υ |
| EH36435 LP to NG Conversion Kit | 1 lbs. | \$ | 97.00 | N |
| Fronts | | | | |
| EHDF482LBLX Beveled Frame, 1.5-in., Textured Black | #N/A | \$ | 1,159.00 | N |
| EHDF482NB Beveled Frame, 1.5-in., Brushed Nickel | 30 lbs. | \$ | 1,239.00 | N |
| EHDF482LBZT Beveled Frame, 1.5-in., Oil-Rubbed Bronze | #N/A | \$ | 1,469.00 | N |
| EHDFF48LBL Forged Iron Frame, Black | #N/A | \$ | 1,359.00 | N |
| EHDFF48FPD Forged Iron Frame, Distressed Pewter | 39 lbs. | \$ | 1,439.00 | Υ |
| EHDFF48LBZT Forged Iron Frame, Oil-Rubbed Bronze | #N/A | \$ | 1,439.00 | N |
| EHDF48BL Trim Kit, Beveled, Adjustable, 1-in., Matte Black | 8 lbs. | \$ | 264.00 | Υ |
| EHDF48HP Trim Kit, Beveled, Adjustable, 1-in., Hammered Pewter | 8 lbs. | \$ | 264.00 | N |
| Exterior Frame | | | | |
| EHDFED489SS Frame, Stainless Steel, for Exterior Installation | 212 lbs. | \$ | 2,099.00 | N |
| Crushed Glass (8 Boxes Required) | | | | |
| EHDG1CLF Crushed Glass, Clear Frost | 2.5 lbs. | \$ | 78.00 | N |
| EHDG1BCR Crushed Glass, Copper Reflective | 2.5 lbs. | \$ | 78.00 | N |
| EHDG1BZR Crushed Glass, Bronze Reflective | 2.5 lbs. | \$ | 78.00 | N |
| EHDG1BUC Crushed Glass, Blue Clear | 2.5 lbs. | \$ | 78.00 | N |
| EHDG1BKP Crushed Glass, Black Polished | 2.5 lbs. | \$ | 78.00 | N |
| Decorative Media | | | | |
| EHDG1GC 1/2" Glacier Ice | 3 lbs. | \$ | 46.00 | N |
| EHDR1FMA Decorative Rocks | 1.8 lbs. | \$ | 169.00 | N |
| | | - | | |

Fireplaces, Inserts & Stoves

Empire Gas Fireplaces

Index

Download All Empire Gas Products Pricing www.aes4home.com/dl/AES_Empire_Gas_All_Products_Pricing.pdf

Boulevard 60" Contemporary Fireplace

46,000 BTU's ~ 5 x 8 Venting ~ Multi-Function Remote Control ~ Accent Lighting ~ Requires Liner and 7 Boxes of Crushed Glass (not included)

| Item Code | Item Name | Ship Weight | Re | etail Price | Stocked |
|------------------------|---|-------------|----|-------------|---------|
| Body | | | | | |
| EHDVLL60BP90N | Boulevard 60" Direct Vent Contemporary Fireplace - NG | 360 lbs. | \$ | 6,659.00 | Υ |
| EHDVLL60BP90P | Boulevard 60" Direct Vent Contemporary Fireplace - LP | 360 lbs. | \$ | 6,659.00 | N |
| Liners (One Requi | red) | | | | |
| EHDVP60LKR | Liner, Black Porcelain | 35 lbs. | \$ | 629.00 | Y |
| EHDVP60LPZ | Liner, Ridgeback, Bronze | 18 lbs. | \$ | 529.00 | N |
| Heat Managemen | it | | | | |
| EHHMGW60 | Gravity Heat Management (Includes 60" Plenum and 10' Flex) | #N/A | \$ | 739.00 | N |
| ЕННМҒА | External Forced Air Heat Management (Requires Flex Kit) | #N/A | \$ | 999.00 | N |
| Log Set | | | | | |
| EHLSM1THF | Rustic Log Set w/11 Rocks and 5 S/S Coils | 11.5 lbs. | \$ | 395.00 | Y |
| Blower | | | | | |
| EHFBB20 | Blower | 10 lbs. | \$ | 399.00 | Υ |
| Conversion Kits | | | | | |
| EH35469 | NG to LP Conversion Kit | 1 lbs. | \$ | 97.00 | Υ |
| EH35470 | LP to NG Conversion Kit | 1 lbs. | \$ | 97.00 | N |
| Fronts | | | | | |
| EHDF602LBLX | Beveled Frame, 1.5-in., Textured Black | #N/A | \$ | 1,269.00 | N |
| EHDF602NB | Beveled Frame, 1.5-in., Brushed Nickel | 28 lbs. | \$ | 1,389.00 | N |
| EHDF602LBZT | Beveled Frame, 1.5-in., Oil-Rubbed Bronze | #N/A | \$ | 1,639.00 | N |
| EHDFF60LBL | Forged Iron Frame, Black | #N/A | \$ | 1,519.00 | N |
| EHDFF60FPD | Forged Iron Frame, Distressed Pewter | 46 lbs. | \$ | 1,619.00 | N |
| EHDFF60LBZT | Forged Iron Frame, Oil-Rubbed Bronze | #N/A | \$ | 1,619.00 | N |
| EHDF60BL | Trim Kit, Beveled, Adjustable, 1-in., Matte Black | 8 lbs. | \$ | 274.00 | Υ |
| EHDF60HP | Trim Kit, Beveled, Adjustable, 1-in., Hammered Pewter | 15 lbs. | \$ | 274.00 | Y |
| Crushed Glass (7 E | Boxes Required) | | | | |
| EHDG1CLF | Crushed Glass, Clear Frost | 2.5 lbs. | \$ | 78.00 | N |
| EHDG1BCR | Crushed Glass, Copper Reflective | 2.5 lbs. | \$ | 78.00 | N |
| EHDG1BZR | Crushed Glass, Bronze Reflective | 2.5 lbs. | \$ | 78.00 | N |
| EHDG1BUC | Crushed Glass, Blue Clear | 2.5 lbs. | \$ | 78.00 | N |
| EHDG1BKP | Crushed Glass, Black Polished | 2.5 lbs. | \$ | 78.00 | N |

Empire Gas Fireplaces

Download All Empire Gas Products Pricing

 $www.aes4home.com/dI/AES_Empire_Gas_AII_Products_Pricing.pdf$



| Boulevard | 60" Contemporary Fireplace | | | | |
|---------------|----------------------------|-------------|----|------------|---------|
| Item Code | Item Name | Ship Weight | Re | tail Price | Stocked |
| Decorative Me | edia | | | | |
| EHDG1GC | 1/2" Glacier Ice | 3 lbs. | \$ | 46.00 | N |
| EHDR1FMA | Decorative Rocks | 1.8 lbs. | \$ | 169.00 | N |
| EHDRFPA | Decorative Pebbles | 0.5 lbs. | \$ | 169.00 | N |

300

200

Fireplaces, Inserts & Stoves

Empire Gas Fireplaces

Download All Empire Gas Products Pricing www.aes4home.com/dl/AES_Empire_Gas_All_Products_Pricing.pdf

800

Boulevard 72" Contemporary Fireplace

52,500 BTU's ~ 5 x 8 Venting ~ Multi-Function Remote Control ~ Requires Liner and 8 Boxes of Crushed Glass (not included)

| Item Code | Item Name | Ship Weight | R | etail Price | Stocked |
|-------------------------|--|-------------|----|-------------|---------|
| Body | | | | | |
| EHDVLL72BP90N | Boulevard 72" Direct Vent Contemporary | 483 lbs. | \$ | 10,499.00 | Y |
| ENDVLL/2DP90N | Fireplace - NG | 403 103. | Ą | 10,433.00 | T |
| EHDVLL72BP90P | Boulevard 72" Direct Vent Contemporary | 483 lbs. | \$ | 10,499.00 | N |
| ETIDVEE7 ZDI 301 | Fireplace - LP | 405 103. | ٦ | 10,433.00 | 14 |
| Liners (One Requi | ired) | | | | |
| EHDVP72LKR | Liner, Reflective, Black Ceramic Glass | 70 lbs. | \$ | 1,109.00 | Υ |
| EHDVP72LPZ | Liner, Ridgeback, Bronze | 17 lbs. | \$ | 609.00 | Υ |
| Heat Managemer | nt | | | | |
| EUUN/CV//72 | Gravity Heat Management (Includes 72" | #N1/A | ۲ | 789.00 | N |
| EHHMGW72 | Plenum and 10' Flex) | #N/A | \$ | 789.00 | N |
| EHHMFA | External Forced Air Heat Management | #N/A | \$ | 999.00 | N |
| ЕППІЛІГА | (Requires Flex Kit) | #IN/A | Ş | 333.00 | IN |
| Log Sets | | | | | |
| EHLSM1THF | Rustic Log Set w/11 Rocks and 5 S/S Coils | 11.5 lbs. | \$ | 395.00 | Υ |
| EHLS72DC | Driftwood Log Set | 27 lbs. | \$ | 629.00 | Υ |
| Blower | | | | | |
| EHFBB20 | Blower | 10 lbs. | \$ | 399.00 | Y |
| Conversion Kits | | | | | |
| EH38157 | NG to LP Conversion Kit | 1 lbs. | \$ | 97.00 | Υ |
| EH38156 | LP to NG Conversion Kit | 1 lbs. | \$ | 97.00 | N |
| Fronts | | | | | |
| EHDF722LBLX | Beveled Frame, 1.5-in., Textured Black | #N/A | \$ | 1,609.00 | N |
| DFF72LBL | Forged Iron Frame, Black | #N/A | \$ | 1,679.00 | N |
| DFF72FPD | Forged Iron Frame, Distressed Pewter | #N/A | \$ | 1,759.00 | N |
| DF72BL | Trim Kit, Beveled, Adjustable, 1-in., Mat. Blk. | #N/A | \$ | 324.00 | N |
| DF72HP | Trim Kit, Beveled, Adjustable, 1-in., Ham. Pwtr. | #N/A | \$ | 324.00 | N |
| Crushed Glass (8 | Boxes Required) | | | | |
| EHDG1CLF | Crushed Glass, Clear Frost | 2.5 lbs. | \$ | 78.00 | N |
| EHDG1BCR | Crushed Glass, Copper Reflective | 2.5 lbs. | \$ | 78.00 | N |
| EHDG1BZR | Crushed Glass, Bronze Reflective | 2.5 lbs. | \$ | 78.00 | N |
| EHDG1BUC | Crushed Glass, Blue Clear | 2.5 lbs. | \$ | 78.00 | N |
| EHDG1BKP | Crushed Glass, Black Polished | 2.5 lbs. | \$ | 78.00 | N |
| Decorative Media | 1 | | | | |
| EHDG1GC | 1/2" Glacier Ice | 3 lbs. | \$ | 46.00 | N |
| EHDRFPA | Decorative Pebbles | 0.5 lbs. | \$ | 169.00 | N |

Empire Gas Fireplaces

Download All Empire Gas Products Pricing

as Fireplaces www.aes4home.com/dl/AES_Empire_Gas_All_Products_Pricing.pdf



900

| Tahoe 36" I | Deluxe Fireplace | | | |
|------------------------|---|------------------|--|-----------|
| | 4 x 6 5/8 Venting ~ Log Set Included ~ Requires Barr | rier or Door Set | and Frame w | ı/Barrier |
| , | | | | |
| Item Code | Item Name | Ship Weight | Retail Price | Stocked |
| Body | | | | |
| EHDVD36FP30N | Tahoe 36 Deluxe Direct Vent Fireplace - NG - Millivolt w/On/Off Switch | 102 lbs. | \$ 1,679.0 | 0 Y |
| EHDVD36FP30P | Tahoe 36 Deluxe Direct Vent Fireplace - LP - Millivolt w/On/Off Switch | 102 lbs. | \$ 1,679.0 | 0 N |
| EHDVD36FP31N | Tahoe 36 Deluxe Direct Vent Fireplace - NG - Millivolt w/On/Off Switch and Blower | 105 lbs. | \$ 1,989.0 | 0 N |
| EHDVD36FP31P | Tahoe 36 Deluxe Direct Vent Fireplace - LP - Millivolt w/On/Off Switch and Blower | 105 lbs. | \$ 1,989.0 | 0 N |
| EHDVD36FP70N | Tahoe 36 Deluxe Direct Vent Fireplace - NG - IPI w/On/Off Switch | 102 lbs. | \$ 1,929.0 | 0 Y |
| EHDVD36FP70P | Tahoe 36 Deluxe Direct Vent Fireplace - LP - IPI w/On/Off Switch | 102 lbs. | \$ 1,929.0 | 0 N |
| EHDVD36FP71N | Tahoe 36 Deluxe Direct Vent Fireplace - NG - IPI w/On/Off Switch and Blower | 105 lbs. | \$ 2,219.0 | 0 N |
| EHDVD36FP71P | Tahoe 36 Deluxe Direct Vent Fireplace - LP - IPI w/On/Off Switch and Blower | 105 lbs. | \$ 2,219.0 | 0 N |
| Liners | | | | |
| EHDVP2SA | Liner, Aged Brick | 11 lbs. | \$ 264.0 | 0 Y |
| EHDVP2SG | Liner, Stacked Limestone | 12 lbs. | \$ 244.0 | 0 Y |
| EHDVP2SH | Liner, Herringbone Brick | 11 lbs. | \$ 254.0 | 0 Y |
| EHDVP2SKR | Liner, Black Porcelain | 17 lbs. | \$ 359.0 | |
| Accessories | | | | |
| EHFBB4 | Blower, Auto | 6 lbs. | \$ 329.0 | 0 Y |
| EHGF24 | Flex Gas Line, 24-in. Stainless Steel | 1 lbs. | \$ 40.0 | _ |
| EHPE20 | Platinum Embers | 0.2 lbs. | \$ 31.0 | |
| EHEK1 | Ember Kit | 7 lbs. | \$ 89.0 | |
| Control Options | | | , John State of the Control of the C | |
| EHFRBC | Remote, Battery Receiver/Remote, On/Off | 1 lbs. | \$ 199.0 | 0 Y |
| EHFRBTC2 | Remote, Battery Receiver/Remote, OnyOn | 1 lbs. | \$ 254.0 | |
| EHFREC | Remote, Electric Receiver/Battery Remote, On/Q | | \$ 234.0 | |
| EHFRBTPS | Remote, Battery Receiver/Remote, TouchScreen, Programmable | 1 lbs. | \$ 329.0 | |
| EHFWS1 | Wall Switch, On/Off | 1 lbs. | \$ 32.0 | 0 N |
| EHTMV | Wall Thermostat, Reed Switch | 2 lbs. | \$ 45.0 | _ |
| EHTRW | Wall Thermostat, Wireless | 2 lbs. | \$ 249.0 | |
| LIIII\ V V | vvan Hierinostat, vvireless | ۷ ۱۵۵۰ | 243.0 | U IN |

NG to LP Conversion Kit - IPI

LP to NG Conversion Kit - IPI

500

1 lbs.

1 lbs.

\$

\$

77.00

77.00

Ν

Ν

Fireplaces, Inserts & Stoves

Empire Gas Fireplaces

Download All Empire Gas Products Pricing

www.aes4home.com/dl/AES_Empire_Gas_All_Products_Pricing.pdf

EMPIRE

| Item Code | Item Name | Ship Weight | Re | tail Price | Stocked |
|------------------------|---|-------------|----|------------|---------|
| Variable Remo | te for IPI | | | | |
| EHRVKN | Variable Remote Kit - NG - Includes Stepper Motor, Thermostat Remote and Wiring | 5 lbs. | \$ | 344.00 | Υ |
| EHRVKP | Variable Remote Kit - LP - Includes Stepper Motor, Thermostat Remote and Wiring | 5 lbs. | \$ | 344.00 | N |
| Select a Barrier | or a Door Frame and Doors | | | | |
| EHDVFB36SBL | Barrier, Black | 9 lbs. | \$ | 219.00 | Υ |
| EHDVWB2BL | Door Frame with Barrier, Black | 8 lbs. | \$ | 234.00 | N |
| Door Set (Requ | ires Door Frame with Barrier) | | | | |
| EHDVDB2CBL | Door Set, Black, Rectangle | 9 lbs. | \$ | 509.00 | N |
| EHDVDB2MBL | Door Set, Black, Mission Rectangle | 10.5 lbs. | \$ | 509.00 | N |
| EHDVRB2CBL | Door Set, Black, Arch | 9.8 lbs. | \$ | 509.00 | N |
| EHDVRB2MBL | Door Set, Black, Mission Arch | 10.9 lbs. | \$ | 509.00 | N |
| Outer Frame ar | nd Bottom Trim | | | | |
| EHDVF2BL | Steel Frame, Black | 4 lbs. | \$ | 129.00 | N |
| EHDVF2HP | Steel Frame, Hammered Pewter | 4 lbs. | \$ | 129.00 | N |
| EHFBS2HP | Trim Kit, Bottom, Hammered Pewter | 1 lbs. | \$ | 61.00 | N |
| Louvers | | | | | |
| EHDVG2MBL | Louvers, Black, Mission | 6 lbs. | \$ | 374.00 | N |
| EHDVG2MHP | Louvers, Hammered Pewter, Mission | 6 lbs. | \$ | 374.00 | N |
| EHDVG2ABL | Louvers, Black, Arch | 6 lbs. | \$ | 374.00 | N |
| EHDVG2AHP | Louvers, Hammered Pewter, Arch | 6 lbs. | \$ | 374.00 | N |
| Conversion Kits | ; | | | | |
| EH18456 | NG to LP Conversion Kit - Millivolt | 1 lbs. | \$ | 67.00 | N |
| EH18816 | LP to NG Conversion Kit - Millivolt | 1 lbs. | \$ | 67.00 | N |

EH32880

EH32881

Empire
Gas Fireplaces

Download All Empire Gas Products Pricing www.aes4home.com/dl/AES_Empire_Gas_All_Products_Pricing.pdf



900

800

| Tahoe 42" (| Deluxe Fireplace | | | |
|------------------------|---|-----------------|---------------|---------|
| 25,000 BTU's ~ | 4 x 6 5/8 Venting ~ Log Set Included ~ Requires Barr | ier or Door Set | and Frame w/E | arrier |
| | | | | |
| Item Code | Item Name | Ship Weight | Retail Price | Stocked |
| Body | | , , | | |
| EHDVD42FP30N | Tahoe 42 Deluxe Direct Vent Fireplace - NG - Millivolt w/On/Off Switch | 121 lbs. | \$ 2,019.00 | N |
| EHDVD42FP30P | Tahoe 42 Deluxe Direct Vent Fireplace - LP - Millivolt w/On/Off Switch | 121 lbs. | \$ 2,019.00 | N |
| EHDVD42FP31N | Tahoe 42 Deluxe Direct Vent Fireplace - NG - Millivolt w/On/Off Switch and Blower | 121 lbs. | \$ 2,339.00 | N |
| EHDVD42FP31P | Tahoe 42 Deluxe Direct Vent Fireplace - LP - Millivolt w/On/Off Switch and Blower | 121 lbs. | \$ 2,339.00 | N |
| EHDVD42FP70N | Tahoe 42 Deluxe Direct Vent Fireplace - NG - IPI w/On/Off Switch | 121 lbs. | \$ 2,279.00 | Υ |
| EHDVD42FP70P | Tahoe 42 Deluxe Direct Vent Fireplace - LP - IPI w/On/Off Switch | 121 lbs. | \$ 2,279.00 | N |
| EHDVD42FP71N | Tahoe 42 Deluxe Direct Vent Fireplace - NG - IPI w/On/Off Switch and Blower | 121 lbs. | \$ 2,569.00 | N |
| EHDVD42FP71P | Tahoe 42 Deluxe Direct Vent Fireplace - LP - IPI w/On/Off Switch and Blower | 121 lbs. | \$ 2,569.00 | N |
| Liners | | | | |
| EHDVP3SA | Liner, Aged Brick | 7 lbs. | \$ 284.00 | N |
| EHDVP3SG | Liner, Stacked Limestone | 14 lbs. | \$ 264.00 | N |
| EHDVP3SH | Liner, Herringbone Brick | 8 lbs. | \$ 274.00 | N |
| EHDVP3SKR | Liner, Black Porcelain | 17 lbs. | \$ 369.00 | N |
| Accessories | | | | |
| EHFBB4 | Blower, Auto | 6 lbs. | \$ 329.00 | Y |
| EHGF24 | Flex Gas Line, 24-in. Stainless Steel | 1 lbs. | \$ 40.00 | N |
| EHPE20 | Platinum Embers | 0.2 lbs. | \$ 31.00 | Υ |
| EHEK1 | Ember Kit | 7 lbs. | \$ 89.00 | Υ |
| Control Options | | | | |
| EHFRBC | Remote, Battery Receiver/Remote, On/Off | 1 lbs. | \$ 199.00 | Υ |
| EHFRBTC2 | Remote, Battery Receiver/Remote, Thermostat | 1 lbs. | \$ 254.00 | Υ |
| EHFREC | Remote, Electric Receiver/Battery Remote, On/C | 1 lbs. | \$ 194.00 | N |
| EHFRBTPS | Remote, Battery Receiver/Remote, TouchScreen, Programmable | 1 lbs. | \$ 329.00 | N |
| EHFWS1 | Wall Switch, On/Off | 1 lbs. | \$ 32.00 | N |
| EHTMV | Wall Thermostat, Reed Switch | 2 lbs. | \$ 45.00 | N |
| EHTRW | Wall Thermostat, Wireless | 2 lbs. | \$ 249.00 | N |

800

Fireplaces, Inserts & Stoves

Empire Gas Fireplaces

Download All Empire Gas Products Pricing www.aes4home.com/dl/AES_Empire_Gas_All_Products_Pricing.pdf

| Tahoe 42" | Deluxe Fireplace | | | | |
|-----------------------|--|-------------|----|-------------|---------|
| Item Code | Item Name | Ship Weight | Re | etail Price | Stocked |
| Variable Remot | e for IPI | | | | |
| EHRVKN | Variable Remote Kit - NG - Includes Stepper Motor, Thermostat Remote and Wiring | 5 lbs. | \$ | 344.00 | Υ |
| EHRVKP | Variable Remote Kit - LP - Includes Stepper Motor, Thermostat Remote and Wiring | 5 lbs. | \$ | 344.00 | N |
| Standard Cabin | et and Corner Cabinet Mantels | | | | |
| EHEMBF4SC | Cherry | 177 lbs. | \$ | 1,329.00 | N |
| EHEMBF4SDO | Dark Oak | 177 lbs. | \$ | 1,329.00 | N |
| EHEMBF4SO | Oak | 177 lbs. | \$ | 1,329.00 | N |
| EHEMBF4SUH | Unfinished Hardwood | 177 lbs. | \$ | 1,099.00 | N |
| EHEMBF4SW | White | 177 lbs. | \$ | 1,329.00 | N |
| EHEMBC4SC | Cherry, Corner | 147 lbs. | \$ | 1,269.00 | N |
| EHEMBC4SDO | Dark Oak, Corner | 147 lbs. | \$ | 1,269.00 | N |
| EHEMBC4SO | Oak, Corner | 147 lbs. | \$ | 1,269.00 | N |
| EHEMBC4SUH | Unfinished Hardwood, Corner | 147 lbs. | \$ | 1,089.00 | N |
| EHEMBC4SW | White, Corner | 147 lbs. | \$ | 1,269.00 | N |
| Select a Barrier | or a Door Frame and Doors | | | | |
| EHDVFB42TBL | Barrier, Black | 10 lbs. | \$ | 234.00 | Y |
| EHDVWB3BL | Door Frame with Barrier, Black | 9 lbs. | \$ | 249.00 | N |
| Door Set (Requ | ires Door Frame with Barrier) | | | | |
| EHDVDB3CBL | Door Set, Black, Rectangle | 10 lbs. | \$ | 519.00 | N |
| EHDVDB3MBL | Door Set, Black, Mission Rectangle | 11.7 lbs. | \$ | 519.00 | N |
| EHDVRB3CBL | Door Set, Black, Arch | 10.6 lbs. | \$ | 519.00 | N |
| EHDVRB3MBL | Door Set, Black, Mission Arch | 12.2 lbs. | \$ | 519.00 | N |
| Outer Frame an | nd Bottom Trim | | | | |
| EHDVF3BL | Steel Frame, Black | 5 lbs. | \$ | 134.00 | N |
| EHDVF3HP | Steel Frame, Hammered Pewter | 5 lbs. | \$ | 134.00 | N |
| EHFBS3HP | Trim Kit, Bottom, Hammered Pewter | 1 lbs. | \$ | 67.00 | N |
| Louvers | | | | | |
| EHDVG3MBL | Louvers, Black, Mission | 6 lbs. | \$ | 404.00 | N |
| EHDVG3MHP | Louvers, Hammered Pewter, Mission | 6 lbs. | \$ | 404.00 | N |
| EHDVG3ABL | Louvers, Black, Arch | 6 lbs. | \$ | 404.00 | N |
| EHDVG3AHP | Louvers, Hammered Pewter, Arch | 6 lbs. | \$ | 404.00 | N |
| Conversion Kits | | | | | |
| EH18814 | NG to LP Conversion Kit - Millivolt | 1 lbs. | \$ | 67.00 | N |
| EH18818 | LP to NG Conversion Kit - Millivolt | 1 lbs. | \$ | 67.00 | N |
| EH31760 | NG to LP Conversion Kit - IPI | 1 lbs. | \$ | 77.00 | N |
| EH31761 | LP to NG Conversion Kit - IPI | 1 lbs. | \$ | 77.00 | N |

Empire Gas Fireplaces

Download All Empire Gas Products Pricing www.aes4home.com/dl/AES_Empire_Gas_All_Products_Pricing.pdf



| Tahoe 36" C | lean Face Deluxe Fireplace | | | | |
|-----------------------|---|-----------------|----------|-------------|---------|
| | 20,000 BTU's ~ 4 x 6 5/8 Venting ~ Log Set and | Barrier Include | d | | |
| | | | | | |
| Item Code | Item Name | Ship Weight | Re | etail Price | Stocked |
| Body | | | | | |
| • | Tahoe 36" Clean Face Deluxe Direct Vent | | | | |
| EHDVCD36FP30N | Fireplace - NG - Millivolt w/On/Off Switch | 123 lbs. | \$ | 1,929.00 | Y |
| ELIDVICE 2 CERSOR | Tahoe 36" Clean Face Deluxe Direct Vent | 422.11 | , | 4 020 00 | |
| EHDVCD36FP30P | Fireplace - LP - Millivolt w/On/Off Switch | 123 lbs. | \$ | 1,929.00 | N |
| | Tahoe 36" Clean Face Deluxe Direct Vent | | | | |
| EHDVCD36FP31N | Fireplace - NG - Millivolt w/On/Off Switch and | 126 lbs. | \$ | 2,219.00 | N |
| | Blower | | | | |
| | Tahoe 36" Clean Face Deluxe Direct Vent | | | | |
| EHDVCD36FP31P | Fireplace - LP - Millivolt w/On/Off Switch and | 126 lbs. | \$ | 2,219.00 | N |
| | Blower | | | | |
| EHDVCD36FP70N | Tahoe 36" Clean Face Deluxe Direct Vent | 123 lbs. | \$ | 2,189.00 | Υ |
| LIID V CD30II 70IV | Fireplace - NG - IPI w/On/Off Switch | 123 103. | ۲ | 2,103.00 | ' |
| EHDVCD36FP70P | Tahoe 36" Clean Face Deluxe Direct Vent | 123 lbs. | \$ | 2,189.00 | N |
| 2115 7 65 5 61 1 7 61 | Fireplace - LP - IPI w/On/Off Switch | 123 103. | ۲ | 2,103.00 | |
| | Tahoe 36" Clean Face Deluxe Direct Vent | | | | |
| EHDVCD36FP71N | Fireplace - NG - IPI w/On/Off Switch and Blower | 126 lbs. | \$ | 2,469.00 | Υ |
| | | | | | |
| EHDVCD36FP71P | Tahoe 36" Clean Face Deluxe Direct Vent | 126 lbs. | \$ | 2,469.00 | N |
| | Fireplace - LP - IPI w/On/Off Switch and Blower | | <u>'</u> | , | |
| Liners | | | | | |
| EHDVP2SA | Liner, Aged Brick | 11 lbs. | \$ | 264.00 | Υ |
| EHDVP2SH | Liner, Herringbone Brick | 11 lbs. | \$ | 254.00 | Υ |
| EHDVP2SG | Liner, Stacked Limestone | 12 lbs. | \$ | 244.00 | Υ |
| EHDVP2SKR | Liner, Black Porcelain | 17 lbs. | \$ | 359.00 | Υ |
| Accessories | | | | | |
| EHFBB4 | Blower | 6 lbs. | \$ | 329.00 | Υ |
| EHGF24 | Flex Gas Line, 24 in. | 1 lbs. | \$ | 40.00 | N |
| EHPE20 | Platinum Embers | 0.2 lbs. | \$ | 31.00 | Υ |
| EHEK1 | Ember Kit | 7 lbs. | \$ | 89.00 | Υ |

600

Fireplaces, Inserts & Stoves

Empire
Gas Fireplaces

Download All Empire Gas Products Pricing

www.aes4home.com/dl/AES_Empire_Gas_All_Products_Pricing.pdf

EMPIRE

| | ' Clean Face Deluxe Fireplace | | | | |
|-----------------------|--|-------------|-----|------------|---------|
| Item Code | Item Name | Ship Weight | Ret | tail Price | Stocked |
| Control Option | ns | | | | |
| EHFRBC | Remote, Battery Receiver/Remote, On/Off | 1 lbs. | \$ | 199.00 | Υ |
| EHFRBTC2 | Remote, Battery Receiver/Remote, Thermostat | 1 lbs. | \$ | 254.00 | Υ |
| EHFREC | Remote, Electric Receiver/Battery Remote, On/C | 1 lbs. | \$ | 194.00 | N |
| EHFRBTPS | Remote, Battery Receiver/Remote, TouchScreen, Programmable | 1 lbs. | \$ | 329.00 | N |
| EHFWS1 | Wall Switch, On/Off | 1 lbs. | \$ | 32.00 | N |
| EHTMV | Wall Thermostat, Reed Switch | 2 lbs. | \$ | 45.00 | N |
| EHTRW | Wall Thermostat, Wireless | 2 lbs. | \$ | 249.00 | N |
| Variable Remo | ote for IPI | | | | |
| EHRVKN | for NG - Includes Stepper Motor, Thermostat Remote and Wiring | 5 lbs. | \$ | 344.00 | Y |
| EHRVKP | for LP - Includes Stepper Motor, Thermostat Remote and Wiring | 5 lbs. | \$ | 344.00 | N |
| Conversion Ki | ts | | | | |
| EH18442 | NG to LP - Millivolt | 1 lbs. | \$ | 67.00 | N |
| EH18817 | LP to NG - Millivolt | 1 lbs. | \$ | 67.00 | N |
| EH32882 | NG to LP - IPI | 1 lbs. | \$ | 77.00 | N |
| EH31759 | LP to NG - IPI | 1 lbs. | \$ | 77.00 | N |

785

01/25

Empire Gas Fireplaces

Download All Empire Gas Products Pricing www.aes4home.com/dl/AES_Empire_Gas_All_Products_Pricing.pdf



900

| Tahoe 42" Clean Face Deluxe Fireplace | | | | | |
|---------------------------------------|--|-----------------|----|-------------|---------|
| | 25,000 BTU's ~ 4 x 6 5/8 Venting ~ Log Set and | Barrier Include | d | | |
| | | | | | |
| Item Code | Item Name | Ship Weight | R | etail Price | Stocked |
| Body | | | | | |
| EHDVCD42FP30N | Tahoe 42 Clean Face Deluxe Direct Vent Fireplace - NG - Millivolt w/On/Off Switch | 142 lbs. | \$ | 2,279.00 | N |
| EHDVCD42FP30P | Tahoe 42 Clean Face Deluxe Direct Vent Fireplace - LP - Millivolt w/On/Off Switch | 142 lbs. | \$ | 2,279.00 | Υ |
| EHDVCD42FP31N | Tahoe 42 Clean Face Deluxe Direct Vent Fireplace - NG - Millivolt w/On/Off Switch and Blower | 145 lbs. | \$ | 2,569.00 | N |
| EHDVCD42FP31P | Tahoe 42 Clean Face Deluxe Direct Vent Fireplace - LP - Millivolt w/On/Off Switch and Blower | 145 lbs. | \$ | 2,569.00 | N |
| EHDVCD42FP70N | Tahoe 42 Clean Face Deluxe Direct Vent Fireplace - NG - IPI w/On/Off Switch | 142 lbs. | \$ | 2,539.00 | N |
| EHDVCD42FP70P | Tahoe 42 Clean Face Deluxe Direct Vent Fireplace - LP - IPI w/On/Off Switch | 142 lbs. | \$ | 2,539.00 | N |
| EHDVCD42FP71N | Tahoe 42 Clean Face Deluxe Direct Vent Fireplace - NG - IPI w/On/Off Switch and Blower | 145 lbs. | \$ | 2,819.00 | N |
| EHDVCD42FP71P | Tahoe 42 Clean Face Deluxe Direct Vent Fireplace - LP - IPI w/On/Off Switch and Blower | 145 lbs. | \$ | 2,819.00 | N |
| Liners | | | | | |
| EHDVP3SA | Liner, Aged Brick | 7 lbs. | \$ | 284.00 | N |
| EHDVP3SH | Liner, Herringbone Brick | 8 lbs. | \$ | 274.00 | N |
| EHDVP3SG | Liner, Stacked Limestone | 14 lbs. | \$ | 264.00 | N |
| EHDVP3SKR | Liner, Black Porcelain | 17 lbs. | \$ | 369.00 | N |
| Accessories | | | | | |
| EHFBB4 | Blower, Auto | 6 lbs. | \$ | 329.00 | Υ |
| EHGF24 | Flex Gas Line, 24-in. Stainless Steel | 1 lbs. | \$ | 40.00 | N |
| EHPE20 | Platinum Embers | 0.2 lbs. | \$ | 31.00 | Υ |
| EHEK1 | Ember Kit | 7 lbs. | \$ | 89.00 | Υ |

600

Fireplaces, Inserts & Stoves

Empire
Gas Fireplaces

Download All Empire Gas Products Pricing

www.aes4home.com/dl/AES_Empire_Gas_All_Products_Pricing.pdf



| Tahoe 42" C | lean Face Deluxe Fireplace | | | | |
|------------------------|--|-------------|-----|-----------|---------|
| Item Code | Item Name | Ship Weight | Ret | ail Price | Stocked |
| Control Options | | | | | |
| EHFRBC | Remote, Battery Receiver/Remote, On/Off | 1 lbs. | \$ | 199.00 | Υ |
| EHFRBTC2 | Remote, Battery Receiver/Remote, Thermostat | 1 lbs. | \$ | 254.00 | Υ |
| EHFREC | Remote, Electric Receiver/Battery Remote, On/C | 1 lbs. | \$ | 194.00 | N |
| EHFRBTPS | Remote, Battery Receiver/Remote, TouchScreen, Programmable | 1 lbs. | \$ | 329.00 | N |
| EHFWS1 | Wall Switch, On/Off | 1 lbs. | \$ | 32.00 | N |
| EHTMV | Wall Thermostat, Reed Switch | 2 lbs. | \$ | 45.00 | N |
| EHTRW | Wall Thermostat, Wireless | 2 lbs. | \$ | 249.00 | N |
| Variable Remote | for IPI | | | | |
| EHRVKN | for NG - Includes Stepper Motor, Thermostat | 5 lbs. | \$ | 344.00 | Υ |
| EHRVKP | for LP - Includes Stepper Motor, Thermostat Remote and Wiring | 5 lbs. | \$ | 344.00 | N |
| Conversion Kits | | | | | |
| EH18814 | NG to LP Conversion Kit - Millivolt | 1 lbs. | \$ | 67.00 | N |
| EH18818 | LP to NG Conversion Kit - Millivolt | 1 lbs. | \$ | 67.00 | N |
| EH31760 | NG to LP Conversion Kit - IPI | 1 lbs. | \$ | 77.00 | N |
| EH31761 | LP to NG Conversion Kit - IPI | 1 lbs. | \$ | 77.00 | N |

Fireplaces, Inserts & Stoves

Empire Gas Fireplaces

Download All Empire Gas Products Pricing www.aes4home.com/dl/AES_Empire_Gas_All_Products_Pricing.pdf



Tahoe 36" Clean Face Peninsula and ST Premium Fireplaces

34,000 BTU's ~ 5 x 8 Venting ~ Includes Barriers (2 for See Through, 3 for Peninsula) ~ Requires Log Set or Mixed Logs and Stones Kit, and 45 Degree Vent Elbow (SD58DVAE45)

| Item Code | Item Name | Ship Weight | Re | tail Price | Stocked |
|-----------------------|--|-------------|----|------------|---------|
| Body | | | | | |
| | Tahoe 36 Clean Face Peninsula Direct Vent | | | | |
| EHDVCP36PP30N | Premium Fireplace - NG - Millivolt | 316 lbs. | \$ | 4,609.00 | N |
| | w/On/Off/Switch | | | | |
| | Tahoe 36 Clean Face Peninsula Direct Vent | | | | |
| EHDVCP36PP30P | Premium Fireplace - LP - Millivolt | 316 lbs. | \$ | 4,609.00 | N |
| | w/On/Off/Switch | | | | |
| | Tahoe 36 Clean Face See Through Direct Vent | | | | |
| EHDVCP36SP30N | Premium Fireplace - NG - Millivolt | 308 lbs. | \$ | 4,609.00 | N |
| | w/On/Off/Switch | | | | |
| | Tahoe 36 Clean Face See Through Direct Vent | | | | |
| EHDVCP36SP30P | Premium Fireplace - LP - Millivolt | 308 lbs. | \$ | 4,609.00 | Y |
| | w/On/Off/Switch | | | | |
| EHDVCP36PP70N | Tahoe 36 Clean Face Peninsula Direct Vent | 247 11- | , | 4 000 00 | N. |
| EHDVCP36PP/UN | Premium Fireplace - NG - IPI w/On/Off/Switch | 317 lbs. | \$ | 4,869.00 | N |
| | + | | | | |
| EHDVCP36PP70P | Tahoe 36 Clean Face Peninsula Direct Vent | 317 lbs. | \$ | 4,869.00 | N |
| 2.1.5 7 6. 66. 1 7 6. | Premium Fireplace - LP - IPI w/On/Off/Switch | 027 .001 | * | .,000.00 | |
| | Tahoe 36 Clean Face See Through Direct Vent | | | | |
| EHDVCP36SP70N | Premium Fireplace - NG - Multi Function | 309 lbs. | \$ | 4,869.00 | N |
| | Thermostat Remote Control and Blower | | | | |
| | Tahoe 36 Clean Face See Through Direct Vent | | | | |
| EHDVCP36SP70P | Premium Fireplace - LP - Multi Function | 309 lbs. | \$ | 4,869.00 | N |
| | Thermostat Remote Control and Blower | | | | |
| Logs and Media (| One Required) | | | | |
| EHLSU24SPF | Campfire Log Set | 11 lbs. | \$ | 499.00 | N |
| EHDG36MX | Mixed Logs and Stones | 4 lbs. | \$ | 499.00 | N |
| Liners (Order One | for Peninsula, Order Two for See | | | | |
| EHDVP36PKR | Liner, Black Porcelain | 22 lbs. | \$ | 304.00 | N |
| EHDVP36PFLKR | Liner, Fluted Black | 16 lbs. | \$ | 279.00 | N |
| EHDVP36PRB | Liner, Rustic Brick with Soldier Course | 16 lbs. | \$ | 304.00 | N |
| Accessories | | | | | |
| EHFBB14 | Blower, Variable-Speed | 6 lbs. | \$ | 354.00 | N |
| EHLK7 | Lighting Kit, 120 V, Incl Rheostat | 2 lbs. | \$ | 274.00 | N |
| EHEK1 | Ember Kit | 7 lbs. | \$ | 89.00 | Υ |
| EHGF24 | Flex Gas Line, 24-in. Stainless Steel | 1 lbs. | \$ | 40.00 | N |

600

500

Fireplaces, Inserts & Stoves

Empire
Gas Fireplaces

Download All Empire Gas Products Pricing www.aes4home.com/dl/AES_Empire_Gas_All_Products_Pricing.pdf

| Tahoe 36" Clean Face Peninsula and ST Premium Fireplaces | | | | | | | | |
|--|--|-------------|----|-------------|---------|--|--|--|
| Item Code | Item Name | Ship Weight | Re | etail Price | Stocked | | | |
| Decorative Fronts | | | | | | | | |
| EHDF362PBZ | Beveled Window Frame, Oil-Rubbed Bronze | 20 lbs. | \$ | 1,169.00 | N | | | |
| EHDF362PNB | Beveled Window Frame, Brushed Nickel | 18 lbs. | \$ | 1,149.00 | N | | | |
| EHDF242BZ | Rectangle, Oil-Rubbed Bronze | 18 lbs. | \$ | 1,029.00 | N | | | |
| EHDF242NB | Rectangle, Brushed Nickel | 18 lbs. | \$ | 989.00 | N | | | |
| Control Options | | | | | | | | |
| EHFRBC | Remote, Battery Receiver/Remote, On/Off | 1 lbs. | \$ | 199.00 | Υ | | | |
| EHFRBTC2 | Remote, Battery Receiver/Remote, Thermostat | 1 lbs. | \$ | 254.00 | Υ | | | |
| EHFREC | Remote, Electric Receiver/Battery Remote, On/O | 1 lbs. | \$ | 194.00 | N | | | |
| EHFRBTPS | Remote, Battery Receiver/Remote, TouchScreen, Programmable | 1 lbs. | \$ | 329.00 | N | | | |
| EHFWS1 | Wall Switch, On/Off | 1 lbs. | \$ | 32.00 | N | | | |
| EHTMV | Wall Thermostat, Reed Switch | 2 lbs. | \$ | 45.00 | N | | | |
| EHTRW | Wall Thermostat, Wireless | 2 lbs. | \$ | 249.00 | N | | | |
| Variable Remote | for IPI | | | | | | | |
| EHRVKN | for NG - Includes Stepper Motor, Thermostat Remote and Wiring | 5 lbs. | \$ | 344.00 | Y | | | |
| EHRVKP | for LP - Includes Stepper Motor, Thermostat Remote and Wiring | 5 lbs. | \$ | 344.00 | N | | | |
| Conversion Kits | | | | | | | | |
| EH35396 | NG to LP Conversion Kit - Millivolt | 1 lbs. | \$ | 67.00 | N | | | |
| EH35395 | LP to NG Conversion Kit - Millivolt | 1 lbs. | \$ | 67.00 | N | | | |
| EH35398 | NG to LP Conversion Kit - IPI | 1 lbs. | \$ | 77.00 | N | | | |
| EH35397 | LP to NG Conversion Kit - IPI | 1 lbs. | \$ | 77.00 | N | | | |

Empire Gas Inserts

Download All Empire Gas Products Pricing www.aes4home.com/dl/AES_Empire_Gas_All_Products_Pricing.pdf



| Durch manya 2 | | | | | |
|--------------------|---|----------------|------|-------------|---------|
| Rushmore 3 | | B | 6 1 | | |
| 30,000 BTU's ~ 3 x | 4 Flex Venting ~ Lighting ~ Blower ~ Multi-Function | n Remote ~ Log | Set, | Liner and S | urround |
| | Required (not included) | | | | |
| | | | | - | |
| Item Code | Item Name | Ship Weight | Re | etail Price | Stocked |
| Body | | | | | |
| EHDVCT30CBN95N | Rushmore 30" Direct Vent Insert - NG | 98 lbs. | \$ | 4,059.00 | Υ |
| EHDVCT30CBN95P | Rushmore 30" Direct Vent Insert - LP | 98 lbs. | \$ | 4,059.00 | Y |
| Log Sets (One Red | quired) | | | | |
| EHLS30DINF | Driftwood Log Set | 10 lbs. | \$ | 409.00 | Υ |
| EHLS30TINF | Traditional Charred Log Set | 11 lbs. | \$ | 349.00 | Υ |
| Liners (One Requ | ired) | | | | |
| EHDVP30CPWH | Liner, Whitewashed Herringbone Brick | 11 lbs. | \$ | 339.00 | N |
| EHDVP30CPMB | Liner, Rustic Brick | 11 lbs. | \$ | 329.00 | N |
| EHDVP30CPWS | Liner, Old World Stone | 12 lbs. | \$ | 349.00 | Υ |
| ELIDVIDAGEDKD | Liner, Black Ceramic Glass with Matte Black | 12 lbs | ڔ | F14.00 | V |
| EHDVP30CPKR | Ceiling & Floor | 13 lbs. | \$ | 514.00 | Y |
| Conversion Kits | | | | | |
| EH38289 | NG to LP Conversion Kit - Multi Function | 1 lbs. | \$ | 97.00 | N |
| EH38290 | LP to NG Conversion Kit - Multi Function | 1 lbs. | \$ | 97.00 | N |
| Fronts and Insets | | | | | |
| EHDFF30BL | Forged Iron Frame, Black | 25 lbs. | \$ | 1,409.00 | N |
| | Forged Iron Inset, Arch, Black (Requires | | | | |
| EHDFF30RBL | Matching Frame) | 10 lbs. | \$ | 399.00 | N |
| | Forged Iron Inset, Rectangle, Black (Requires | | | | |
| EHDFF30CBL | Matching Frame) | 10 lbs. | \$ | 359.00 | N |
| EHDFF30FBZT | Forged Iron Frame, Oil-Rubbed Bronze | 25 lbs. | \$ | 1,419.00 | N |
| | Forged Iron Inset, Arch, Oil-Rubbed Bronze | | | | |
| EHDFF30RBZT | (Requires Matching Frame) | 10 lbs. | \$ | 439.00 | N |
| | Forged Iron Inset, Rectangle, Oil-Rubbed Bronze | | | | |
| EHDFF30CBZT | (Requires Matching Frame) | 10 lbs. | \$ | 409.00 | N |
| | Front, Forged Iron, Distress Pewter - Inset | | | | |
| EHDFF30FPD | Required | 25 lbs. | \$ | 1,379.00 | N |
| | Inset, Forged Iron, Distress Pewter, Arch | | | | |
| EHDFF30RPD | (Requires Matching Frame) | 10 lbs. | \$ | 439.00 | N |
| EHDFF30CPD | Inset, Forged Iron, Distress Pewter, Rectangular | 10 lbs. | \$ | 409.00 | N |
| Beveled Frames | | | | | |
| EHDF302BNB | Beveled Frame, 1.5-in., Brushed Nickel | N/A | \$ | 1,169.00 | N |
| EHDF302BLX | Beveled Frame, 1.5-in., Textured Black | N/A | \$ | 1,129.00 | N |
| EHDF302BZT | Beveled Frame, 1.5-in., Oil-Rubbed Bronze | N/A | \$ | 1,169.00 | N |

600

Fireplaces, Inserts & Stoves

Empire Gas Inserts

Download All Empire Gas Products Pricing www.aes4home.com/dl/AES_Empire_Gas_All_Products_Pricing.pdf

EMPIRE

| Rushmore 30" Insert | | | | | | | | |
|---------------------|--|-------------|-----|-----------|---------|--|--|--|
| Item Code | Item Name | Ship Weight | Ret | ail Price | Stocked | | | |
| Surrounds (One R | equired) | | | | | | | |
| EHDS30631BL | Surround, 3-Sided, 1-Pc., (6x3x1), Black (36 W x 24 H x 1 D) | 9 lbs. | \$ | 299.00 | Y | | | |
| EHDS30961BL | Surround, 3-Sided, 1-Pc., (9x6x1), Black (40 W x 27 H x 1 D) | 13 lbs. | \$ | 309.00 | Y | | | |
| EHDS301071BL | Surround, 3-Sided, 1-Pc., (10x7x1), Black (42 W x 29 H x 1 D) | 16 lbs. | \$ | 319.00 | Y | | | |
| EHDS301271BL | Surround, 3-Sided, 1-Pc., (12x7.5x1), Black (44 W x 31 H x 1 D) | 17 lbs. | \$ | 329.00 | N | | | |
| EHDS3063BL | Surround, Flush 3-Sided, 1-Pc., (6x3), Black (36 W x 24 H) | 9 lbs. | \$ | 319.00 | Υ | | | |
| EHDS30107BL | Surround, Flush 3-Sided, 1-Pc., (10x7), Black (42 W x 29 H) | 15 lbs. | \$ | 329.00 | Υ | | | |
| EHCS3SIDED | Custom Surround, 3-Sided, Black | 80 lbs. | \$ | 859.00 | N | | | |
| EHCS4SIDED | Custom Surround, 4-Sided, Black | 80 lbs. | \$ | 909.00 | N | | | |
| EHSH1BL | Shroud, Black (48-in W x 35 3/4-in H, plus 2-in Bottom panel. Opening 36-in x 23 3/4-in) | 11 lbs. | \$ | 219.00 | Υ | | | |

Empire Gas Inserts

Download All Empire Gas Products Pricing www.aes4home.com/dl/AES_Empire_Gas_All_Products_Pricing.pdf



Rushmore 35" Insert

39,000 BTU's ~ 3 x 4 Flex Venting ~ Lighting ~ Blower ~ Multi-Function Remote Control ~ Requires Log Set, Liner and Surround (not included)

| and Surround (not included) | | | | | | | |
|-----------------------------|--|-------------|----|-------------|---------|--|--|
| | | | | | | | |
| Item Code | Item Name | Ship Weight | Re | etail Price | Stocked | | |
| Body | | | | | | | |
| EHDVCT35CBN95N | Rushmore 35" Direct Vent Insert - NG | 124 lbs. | \$ | 4,479.00 | Υ | | |
| EHDVCT35CBN95P | Rushmore 35" Direct Vent Insert - LP | 124 lbs. | \$ | 4,479.00 | N | | |
| Log Sets (One Rec | uired) | | | | | | |
| EHLS35DINF | Driftwood Log Set | 13 lbs. | \$ | 419.00 | Υ | | |
| EHLS35TINF | Traditional Charred Log Set | 14 lbs. | \$ | 359.00 | Υ | | |
| Liners (One Requi | red) | | | | | | |
| EHDVP35CPWH | Liner, Whitewashed Herringbone Brick | 15 lbs. | \$ | 359.00 | N | | |
| EHDVP35CPMB | Liner, Rustic Brick | 15 lbs. | \$ | 349.00 | N | | |
| EHDVP35CPWS | Liner, Old World Stone | 17 lbs. | \$ | 369.00 | Υ | | |
| EHDVP35CPKR | Liner, Black Ceramic Glass with Matte Black Ceiling & Floor | 21 lbs. | \$ | 669.00 | Y | | |
| Conversion Kits | | | | | | | |
| EH38499 | NG to LP Conversion Kit - Multi Function | 1 lbs. | \$ | 98.00 | N | | |
| EH38500 | LP to NG Conversion Kit - Multi Function | 1 lbs. | \$ | 98.00 | N | | |
| Fronts and Insets | | | | | | | |
| EHDFF35BL | Forged Iron Frame, Black | 28 lbs. | \$ | 1,259.00 | N | | |
| EHDFF35RBL | Forged Iron Inset, Arch, Black | 10 lbs. | \$ | 404.00 | N | | |
| EHDFF35CBL | Forged Iron Inset, Rectangle, Black | 10 lbs. | \$ | 369.00 | N | | |
| EHDFF35FBZT | Forged Iron Frame, Oil-Rubbed Bronze | 28 lbs. | \$ | 1,499.00 | N | | |
| EHDFF35RBZT | Forged Iron Inset, Arch, Oil-Rubbed Bronze | 11 lbs. | \$ | 449.00 | N | | |
| EHDFF35CBZT | Forged Iron Inset, Rectangle, Oil-Rubbed Bronze | 10 lbs. | \$ | 419.00 | N | | |
| EHDFF35FPD | Front, Forged Iron, Distress Pewter - Inset Required | 28 lbs. | \$ | 1,499.00 | Υ | | |
| EHDFF35RPD | Inset, Forged Iron, Distress Pewter, Arch | 11 lbs. | \$ | 449.00 | Υ | | |
| EHDFF35CPD | Inset, Forged Iron, Distress Pewter, Rectangular | 10 lbs. | \$ | 399.00 | N | | |
| Beveled Frames | | | | | | | |
| EHDF352BNB | Beveled Frame, 1.5-in., Brushed Nickel | N/A | \$ | 1,189.00 | N | | |
| EHDF352BLX | Beveled Frame, 1.5-in., Textured Black | N/A | \$ | 1,089.00 | N | | |
| EHDF352BZT | Beveled Frame, 1.5-in., Oil-Rubbed Bronze | N/A | \$ | 1,189.00 | N | | |

500

900

Fireplaces, Inserts & Stoves

Empire Gas Inserts

Download All Empire Gas Products Pricing www.aes4home.com/dl/AES_Empire_Gas_All_Products_Pricing.pdf

| Rushmore 3 | 35" Insert | | | | |
|--------------|--|-------------|------|-----------|---------|
| Item Code | Item Name | Ship Weight | Reta | ail Price | Stocked |
| Surrounds | | | | | |
| EHDS35631BL | Surround, 3-Sided, 1-Pc., (6x3x1), Black (40 W x 29 H x 1 D) | 11 lbs. | \$ | 329.00 | Y |
| EHDS35961BL | Surround, 3-Sided, 1-Pc., (9x6x1), Black (44 W x 31 H x 1 D) | 13 lbs. | \$ | 339.00 | Y |
| EHDS351071BL | Surround, 3-Sided, 1-Pc., (10x7x1), Black (48 W x 33 H x 1 D) | 23 lbs. | \$ | 359.00 | Y |
| EHDS351271BL | Surround, 3-Sided, 1-Pc., (12x7.5x1), Black (52 W x 36 H x 1 D) | 27 lbs. | \$ | 379.00 | N |
| EHDS3563BL | Surround, Flush 3-Sided, 1-Pc., (6x3), Black (40 W x 29 H) | 11 lbs. | \$ | 359.00 | Y |
| EHDS35107BL | Surround, Flush 3-Sided, 1-Pc., (10x7), Black (48 W x 33 H) | 23 lbs. | \$ | 379.00 | Y |
| EHCS3SIDED | Custom Surround, 3-Sided, Black | 80 lbs. | \$ | 859.00 | N |
| EHCS4SIDED | Custom Surround, 4-Sided, Black | 80 lbs. | \$ | 909.00 | N |
| EHSH1BL | Shroud, Black (48-in W x 35 3/4-in H, plus 2-in Bottom panel. Opening 36-in x 23 3/4-in) | 11 lbs. | \$ | 219.00 | Y |

Empire Gas Inserts

Download All Empire Gas Products Pricing www.aes4home.com/dl/AES_Empire_Gas_All_Products_Pricing.pdf



900

| Insbrook Clean Face Traditional Small Insert | | | | | | |
|--|---|-------------|------|---------------|---------|--|
| | U's $^{\sim}$ 3" Flex Venting $^{\sim}$ Includes Log Set and Blower $^{\sim}$ | | ound | l (not includ | led) | |
| | | | | | | |
| Item Code | Item Name | Ship Weight | Re | etail Price | Stocked | |
| Body | | | | | | |
| EHDVC20IN31N | Insbrook Clean Face Traditional Direct Vent Small Insert - NG - Millivolt w/On/Off Switch | 89 lbs. | \$ | 2,529.00 | Y | |
| EHDVC20IN31P | Insbrook Clean Face Traditional Direct Vent Small Insert - LP - Millivolt w/On/Off Switch | 89 lbs. | \$ | 2,529.00 | Y | |
| EHDVC20IN71N | Insbrook Clean Face Traditional Direct Vent Small Insert - NG - IPI w/On/Off Switch | 89 lbs. | \$ | 2,769.00 | Y | |
| EHDVC20IN71P | Insbrook Clean Face Traditional Direct Vent Small Insert - LP - IPI w/On/Off Switch | 89 lbs. | \$ | 2,769.00 | Y | |
| Liners | | | | | | |
| EHDVP20DF | Liner, Traditional Brick | 15 lbs. | \$ | 204.00 | Υ | |
| EHDVP20AE | Liner, Banded Brick | 15 lbs. | \$ | 214.00 | Υ | |
| EHDVP20BW | Liner, Washed Brick | 15 lbs. | \$ | 234.00 | Υ | |
| EHDVP20KR | Liner, Black Porcelain | 34 lbs. | \$ | 269.00 | Υ | |
| Control Options | | | | | | |
| EHFRBC | Remote, Battery Receiver/Remote, On/Off | 1 lbs. | \$ | 199.00 | Υ | |
| EHFRBTC2 | Remote, Battery Receiver/Remote, Thermostat | 1 lbs. | \$ | 254.00 | Υ | |
| EHFREC | Remote, Electric Receiver/Battery Remote, On/O | 1 lbs. | \$ | 194.00 | N | |
| EHFRBTPS | Remote, Battery Receiver/Remote, TouchScreen | | \$ | 329.00 | N | |
| EHFWS1 | Wall Switch, On/Off | 1 lbs. | \$ | 32.00 | N | |
| EHTMV | Wall Thermostat, Reed Switch | 2 lbs. | \$ | 45.00 | N | |
| EHTRW | Wall Thermostat, Wireless | 2 lbs. | \$ | 249.00 | N | |
| Variable Remot | e for IPI | | | | | |
| EHRVKN | NG Remote - Includes Stepper Motor, Thermostat Remote and Wiring | 5 lbs. | \$ | 344.00 | Y | |
| EHRVKP | LP Remote - Includes Stepper Motor, Thermostat Remote and Wiring | 5 lbs. | \$ | 344.00 | N | |
| Conversion Kits | | | | | | |
| EH36395 | LP to NG Conversion Kit - Millivolt | 2 lbs. | \$ | 67.00 | N | |
| EH36396 | NG to LP Conversion Kit - Millivolt | 2 lbs. | \$ | 67.00 | N | |
| EH36722 | LP to NG Conversion Kit - IPI | 2 lbs. | \$ | 77.00 | N | |
| EH36723 | NG to LP Conversion Kit - IPI | 2 lbs. | \$ | 77.00 | N | |
| Cast Iron Surrou | | | | . , | ., | |
| EHSC256BL | Cast Iron Surround - Black - Adapter Required | 86 lbs. | \$ | 449.00 | N | |
| EHSAK20 | Surround Adapter | 3 lbs. | \$ | 129.00 | N | |

600

Fireplaces, Inserts & Stoves

Empire Gas Inserts

| Insbrook Clean Face Traditional Small Insert | | | | | | | |
|--|---|-------------|-----|-----------|---------|--|--|
| Item Code | Item Name | Ship Weight | Ret | ail Price | Stocked | | |
| Steel Surrounds (C | One Required) and Bottom Covers | | | | | | |
| EHDS2063BL | Surround, Black (6x3x1) | 3.8 lbs. | \$ | 214.00 | Υ | | |
| EHDS2066BL | Surround, Black (6x6x1) | 4 lbs. | \$ | 239.00 | Υ | | |
| EHDS2096BL | Surround, Black (9x6x1) | 5.5 lbs. | \$ | 259.00 | Υ | | |
| EHDS2063DBL | Surround, Deep, Black (6x3x2.2) | 4 lbs. | \$ | 239.00 | Υ | | |
| EHDS2066DBL | Surround, Deep, Black (6x6x2.2) | 4.5 lbs. | \$ | 259.00 | Υ | | |
| EHDS2096DBL | Surround, Deep, Black (9x6x2.2) | 6 lbs. | \$ | 279.00 | Υ | | |
| EHDS2063BZ | Surround, Bronze (6x3x1) | 3.8 lbs. | \$ | 224.00 | N | | |
| EHDS2066BZ | Surround, Bronze (6x6x1) | 4 lbs. | \$ | 254.00 | N | | |
| EHDS2096BZ | Surround, Bronze (9x6x1) | 5.5 lbs. | \$ | 269.00 | N | | |
| EHDS2063DBZ | Surround, Deep, Bronze (6x3x2.2) | 4 lbs. | \$ | 269.00 | N | | |
| EHDS2066DBZ | Surround, Deep, Bronze (6x6x2.2) | 4.5 lbs. | \$ | 279.00 | N | | |
| EHDS2096DBZ | Surround, Deep, Bronze (9x6x2.2) | 6 lbs. | \$ | 289.00 | N | | |
| EHCS3SIDED | Custom Surround, 3-Sided, Black | 80 lbs. | \$ | 859.00 | N | | |
| EHCS4SIDED | Custom Surround, 4-Sided, Black | 80 lbs. | \$ | 909.00 | N | | |
| EHSH1BL | Shroud, Black (48-in W x 35 3/4-in H, plus 2-in | 11 lbs. \$ | \$ | 219.00 | Υ | | |
| EUSUIPL | Bottom panel. Opening 36-in x 23 3/4-in) | 11 105. | Ą | 219.00 | ī | | |
| EHC203BL | Surround Bottom Cover for DS2063BL | 3 lbs. | \$ | 114.00 | Υ | | |
| EHC206BL | Surround Bottom Cover for DS2066BL, DS2096Bl | 3 lbs. | \$ | 114.00 | Υ | | |
| EHC203DBL | Surround Bottom Cover for DS2063DBL | 3 lbs. | \$ | 114.00 | Υ | | |
| EHC206DBL | Surround Bottom Cover for DS2066DBL, DS2096 | 3 lbs. | \$ | 114.00 | Υ | | |
| EHC203BZ | Surround Bottom Cover for DS2063BZ | 3 lbs. | \$ | 129.00 | N | | |
| EHC206BZ | Surround Bottom Cover for DS2066BZ, DS2096B. | 3 lbs. | \$ | 129.00 | N | | |
| EHC203DBZ | Surround Bottom Cover for DS2063DBZ | 3 lbs. | \$ | 129.00 | N | | |
| EHC206DBZ | Surround Bottom Cover for DS2066DBZ, DS2096 | 3 lbs. | \$ | 139.00 | N | | |
| Fronts (Surround | Required) | | | | | | |
| EHDVF20HBL | Front, Black, Lancaster | 17 lbs. | \$ | 359.00 | N | | |
| EHDFD20DBL | Doors, Black, Transom (non-operable) | 14 lbs. | \$ | 439.00 | N | | |
| EHDFD20HBL | Front, Horizon (non-operable doors), Black | 14 lbs. | \$ | 439.00 | N | | |
| EHDVF20HBZ | Front, Bronze, Lancaster | 17 lbs. | \$ | 389.00 | N | | |

Empire Gas Inserts



| Insbrook Clean Face Traditional Medium Insert | | | | | | | |
|---|---|--------------|--------------|---------|--|--|--|
| 26,000 BTU's ~ 3" Flex Venting ~ Includes Log Set and Blower ~ Surround Required (not included) | | | | | | | |
| | Ü | • | · · | , | | | |
| Item Code | Item Name | Ship Weight | Retail Price | Stocked | | | |
| Body | | omp tronging | | | | | |
| Jouy | Insbrook Clean Face Traditional Direct Vent | | | | | | |
| EHDVC26IN31N | Medium Insert - NG - Millivolt w/On/Off Switch | 109 lbs. | \$ 2,679.00 | Υ | | | |
| | Insbrook Clean Face Traditional Direct Vent | | | | | | |
| EHDVC26IN31P | | 109 lbs. | \$ 2,679.00 | Υ | | | |
| | Medium Insert - LP - Millivolt w/On/Off Switch | | | | | | |
| EHDVC26IN71N | Insbrook Clean Face Traditional Direct Vent | 109 lbs. | \$ 2,909.00 | Υ | | | |
| | Medium Insert - NG - IPI w/On/Off Switch | | | | | | |
| EHDVC26IN71P | Insbrook Clean Face Traditional Direct Vent | 109 lbs. | \$ 2,909.00 | Υ | | | |
| | Medium Insert - LP - IPI w/On/Off Switch | | , , | | | | |
| Liners | | | | | | | |
| EHDVP26DF | Liner, Traditional Brick | 18 lbs. | \$ 224.00 | Υ | | | |
| EHDVP26AE | Liner, Banded Brick | 18 lbs. | \$ 224.00 | Υ | | | |
| EHDVP26BW | Liner, Washed Brick | 18 lbs. | \$ 239.00 | Υ | | | |
| EHDVP26KR | Liner, Black Porcelain | 22 lbs. | \$ 334.00 | Υ | | | |
| Control Options | | | | | | | |
| EHFRBC | Remote, Battery Receiver/Remote, On/Off | 1 lbs. | \$ 199.00 | Υ | | | |
| EHFRBTC2 | Remote, Battery Receiver/Remote, Thermostat | 1 lbs. | \$ 254.00 | | | | |
| EHFREC | Remote, Electric Receiver/Battery Remote, On/O | | \$ 194.00 | | | | |
| | Remote, Battery Receiver/Remote, | | | | | | |
| EHFRBTPS | TouchScreen, Programmable | 1 lbs. | \$ 329.00 | N | | | |
| EHFWS1 | Wall Switch, On/Off | 1 lbs. | \$ 32.00 | N | | | |
| EHTMV | Wall Thermostat, Reed Switch | 2 lbs. | \$ 45.00 | | | | |
| EHTRW | Wall Thermostat, Wireless | 2 lbs. | \$ 249.00 | | | | |
| Variable Remote | | 2 103. | φ 2 13.00 | 1 | | | |
| Variable Remote | NG Remote - Includes Stepper Motor, | | | 1 | | | |
| EHRVKN | • | 5 lbs. | \$ 344.00 | Υ | | | |
| | Thermostat Remote and Wiring LP Remote - Includes Stepper Motor. | | | | | | |
| EHRVKP | ш изменения по | 5 lbs. | \$ 344.00 | N | | | |
| | Thermostat Remote and Wiring | | | | | | |
| Conversion Kits | | | | , | | | |
| EH36397 | LP to NG Conversion Kit - Millivolt | 1 lbs. | \$ 67.00 | | | | |
| EH36398 | NG to LP Conversion Kit - Millivolt | 1 lbs. | \$ 67.00 | | | | |
| EH36724 | LP to NG Conversion Kit - IPI | 1 lbs. | \$ 77.00 | | | | |
| EH36725 | NG to LP Conversion Kit - IPI | 1 lbs. | \$ 77.00 | Υ | | | |
| Cast Iron Surrou | nd | | | | | | |
| EHSC336BL | Cast Iron Surround - Black - Adapter Required | 86 lbs. | \$ 519.00 | | | | |
| EHSAK26 | Surround Adapter | 3 lbs. | \$ 129.00 | N | | | |

600

Fireplaces, Inserts & Stoves

Empire Gas Inserts

| Insbrook Clean Face Traditional Medium Insert | | | | | | | | |
|---|---|-------------|--------|------------|---------|--|--|--|
| Item Code | Item Name | Ship Weight | Ref | tail Price | Stocked | | | |
| Steel Surrounds (| One Required) and Bottom Covers | | | | | | | |
| EHDS2663BL | Surround, Black (6x3x1) | 4 lbs. | \$ | 234.00 | Υ | | | |
| EHDS2666BL | Surround, Black (6x6x1) | 5 lbs. | \$ | 254.00 | Υ | | | |
| EHDS2696BL | Surround, Black (9x6x1) | 6.5 lbs. | \$ | 264.00 | Υ | | | |
| EHDS2663BZ | Surround, Bronze (6x3x1) | 4 lbs. | \$ | 254.00 | N | | | |
| EHDS2666BZ | Surround, Bronze (6x6x1) | 5 lbs. | \$ | 264.00 | Υ | | | |
| EHDS2696BZ | Surround, Bronze (9x6x1) | 6.5 lbs. | \$ | 274.00 | N | | | |
| EHCS3SIDED | Custom Surround, 3-Sided, Black | 80 lbs. | \$ | 859.00 | N | | | |
| EHCS4SIDED | Custom Surround, 4-Sided, Black | 80 lbs. | \$ | 909.00 | N | | | |
| EHSH1BL | Shroud, Black (48-in W x 35 3/4-in H, plus 2-in | 11 lbs. | \$ | 219.00 | Υ | | | |
| LIISIIIDL | Bottom panel. Opening 36-in x 23 3/4-in) | 11 105. | | | ī | | | |
| EHC263BL | Surround Bottom Cover for DS2663BL | 3 lbs. | \$ | 109.00 | Υ | | | |
| EHC266BL | Surround Bottom Cover for DS2666BL, | 3 lbs. \$ | 114.00 | Υ | | | | |
| LITCZOOBL | DS2696BL | 3 103. | ۲ | 114.00 | ľ | | | |
| EHC263BZ | Surround Bottom Cover for DS2663BZ | 3 lbs. | \$ | 124.00 | N | | | |
| EHC266BZ | Surround Bottom Cover for DS2666BZ, | 3 lbs. | \$ | 129.00 | N | | | |
| ENCZOOBZ | DS2696BZ | 5 105. | Ş | 129.00 | IN | | | |
| Fronts (Surround | Required) | | | | | | | |
| EHDVF26HBL | Front, Black, Lancaster | 17 lbs. | \$ | 389.00 | N | | | |
| EHDFD26DBL | Doors, Black, Transom (non-operable) | 15 lbs. | \$ | 479.00 | Υ | | | |
| EHDFD26HBL | Front, Horizon (non-operable doors), Black | 15 lbs. | \$ | 479.00 | N | | | |
| EHDVF26HBZ | Front, Bronze, Lancaster | 17 lbs. | \$ | 404.00 | N | | | |

Empire Gas Inserts



| Insbrook Cle | ean Face Traditional Large Inse | ert | | | |
|------------------------|---|----------------|------------------|--------------|---------|
| | s ~ 3" Flex Venting ~ Includes Log Set and Blower ~ 5 | | ired | (not include | ed) |
| 20,300 510 3 | 3 Thex venting includes 20g set and blower | sarrouna ricqu | irea | (Hot melaat | -47 |
| Item Code | Item Name | Ship Weight | R | etail Price | Stocked |
| Body | Term rame | Simp weight | | etan i ricc | Stocked |
| Бойу | Inchreat Clean Face Traditional Direct Vant | | | | |
| EHDVC28IN31N | Insbrook Clean Face Traditional Direct Vent | 119 lbs. | \$ | 2,979.00 | Υ |
| | Large Insert - NG - Millivolt w/On/Off Switch | | | | |
| EHDVC28IN31P | Insbrook Clean Face Traditional Direct Vent | 119 lbs. | \$ | 2,979.00 | Υ |
| | Large Insert - LP - Millivolt w/On/Off Switch | | · · | | |
| EHDVC28IN71N | Insbrook Clean Face Traditional Direct Vent | 119 lbs. | \$ | 3,219.00 | Υ |
| | Large Insert - NG - IPI w/On/Off Switch | | т. | -, | · |
| EHDVC28IN71P | Insbrook Clean Face Traditional Direct Vent | 119 lbs. | \$ | 3,219.00 | Υ |
| 2115 7 0201177 21 | Large Insert - LP - IPI w/On/Off Switch | 113 123. | Υ | 3,213.00 | · |
| Liners | | | | | |
| EHDVP28DF | Liner, Traditional Brick | 20 lbs. | \$ | 239.00 | Υ |
| EHDVP28AE | Liner, Banded Brick | 20 lbs. | \$ | 239.00 | Υ |
| EHDVP28BW | Liner, Washed Brick | 20 lbs. | \$ | 249.00 | Υ |
| EHDVP28KR | Liner, Black Porcelain | 25 lbs. | \$ | 394.00 | Υ |
| Control Options | | | | | |
| EHFRBC | Remote, Battery Receiver/Remote, On/Off | 1 lbs. | \$ | 199.00 | Υ |
| EHFRBTC2 | Remote, Battery Receiver/Remote, Thermostat | 1 lbs. | \$ | 254.00 | Υ |
| EHFREC | Remote, Electric Receiver/Battery Remote, On/C | 1 lbs. | \$ | 194.00 | N |
| ELIED DEDC | Remote, Battery Receiver/Remote, | 4 11 | 1 lbs. \$ 329.00 | | |
| EHFRBTPS | TouchScreen, Programmable | 1 lbs. | | 329.00 | N |
| EHFWS1 | Wall Switch, On/Off | 1 lbs. | \$ | 32.00 | N |
| EHTMV | Wall Thermostat, Reed Switch | 2 lbs. | \$ | 45.00 | N |
| EHTRW | Wall Thermostat, Wireless | 2 lbs. | \$ | 249.00 | N |
| Variable Remote | for IPI | | | | |
| | NG Remote - Includes Stepper Motor, | | | | |
| EHRVKN | Thermostat Remote and Wiring | 5 lbs. | \$ | 344.00 | Υ |
| | LP Remote - Includes Stepper Motor, | | | | |
| EHRVKP | Thermostat Remote and Wiring | 5 lbs. | \$ | 344.00 | N |
| Conversion Kits | Thermostat Nemote and Willing | | | | |
| EH36399 | LP to NG Conversion Kit - Millivolt | 1 lbs. | \$ | 67.00 | N |
| EH36400 | NG to LP Conversion Kit - Millivolt | 1 lbs. | ۶ \$ | 67.00 | N |
| EH36726 | LP to NG Conversion Kit - IPI | 1 lbs. | \$ \$ | 77.00 | N |
| EH36727 | NG to LP Conversion Kit - IPI | 1 lbs. | ۶ \$ | 77.00 | N |
| Cast Iron Surrour | | 1 103. | ب | , , .00 | 1 V |
| | | 96 lbs | Ċ | E40.00 | N.I |
| EHSC356BL | Cast Iron Surround - Black - Adapter Required | 86 lbs. | \$ | 549.00 | N |
| EHSAK28 | Surround Adapter | 3 lbs. | \$ | 129.00 | N |

Fireplaces, Inserts & Stoves

Empire Gas Inserts

| Insbrook Traditional Large Insert | | | | | | | |
|-----------------------------------|---|-------------|-------|------------|---------|--|--|
| Item Code | Item Name | Ship Weight | Re | tail Price | Stocked | | |
| Steel Surrounds (C | One Required) and Bottom Covers | | | | | | |
| EHDS2863BL | Surround, Black (6x3x1) | 4.8 lbs. | \$ | 249.00 | Υ | | |
| EHDS2866BL | Surround, Black (6x6x1) | 5.5 lbs. | \$ | 249.00 | Υ | | |
| EHDS2896BL | Surround, Black (9x6x1) | 7 lbs. | \$ | 274.00 | Υ | | |
| EHDS2863BZ | Surround, Bronze (6x3x1) | 4.8 lbs. | \$ | 259.00 | N | | |
| EHDS2866BZ | Surround, Bronze (6x6x1) | 5.5 lbs. | \$ | 274.00 | N | | |
| EHDS2896BZ | Surround, Bronze (9x6x1) | 7 lbs. | \$ | 289.00 | N | | |
| EHCS3SIDED | Custom Surround, 3-Sided, Black | 80 lbs. | \$ | 859.00 | N | | |
| EHCS4SIDED | Custom Surround, 4-Sided, Black | 80 lbs. | \$ | 909.00 | N | | |
| EHSH1BL | Shroud, Black (48-in W x 35 3/4-in H, plus 2-in | 11 lbs. | \$ 21 | 219.00 | Υ | | |
| EUSUIDL | Bottom panel. Opening 36-in x 23 3/4-in) | 11 105. | Ą | 219.00 | Ť | | |
| EHC283BL | Surround Bottom Cover for DS2863BL | 3 lbs. | \$ | 114.00 | N | | |
| EHC286BL | Surround Bottom Cover for DS2866BL, DS2896Bl | 3 lbs. | \$ | 129.00 | N | | |
| EHC283BZ | Surround Bottom Cover for DS2863BZ | 3 lbs. | \$ | 129.00 | N | | |
| EHC286BZ | Surround Bottom Cover for DS2866BZ, DS2896B | 3 lbs. | \$ | 144.00 | N | | |
| Fronts (Surround Required) | | | | | | | |
| EHDFD28DBL | Doors, Black, Transom (non-operable) | 16 lbs. | \$ | 514.00 | N | | |
| EHDFD28HBL | Front, Horizon (non-operable doors), Black | 16 lbs. | \$ | 514.00 | Υ | | |
| EHDVF28HBL | Front, Black, Lancaster | 17 lbs. | \$ | 419.00 | N | | |
| EHDVF28HBZ | Front, Bronze, Lancaster | 17 lbs. | \$ | 419.00 | N | | |

Empire Gas Stoves



| • | Steel Stove w/Slope Glaze Bui | | | Doguina 4 | C docus |
|------------------------|--|------------------|-------|-------------|----------|
| venting 4 x 6 5/8 ' | ~ 19,500 BTU's ~ Includes fireplace barrier screen ar elbow | na 4-piece log s | set ~ | Requires 45 | o degree |
| | wodie | | | | |
| | | | | | |
| Item Code | Item Name | Ship Weight | Re | tail Price | Stocked |
| Body | | | | | |
| EHDVP20MS30FP | Spirit Small Steel Stove, Millivolt w/On/Off Switch, LP | 148 lbs. | \$ | 2,519.00 | Y |
| EHDVP20MS30FN | Spirit Small Steel Stove, Millivolt w/On/Off Switch, NG | 148 lbs. | \$ | 2,519.00 | Y |
| EHDVP20MS70FP | Spirit Small Steel Stove, IPI w/On/Off Switch, LP | 148 lbs. | \$ | 2,639.00 | Y |
| EHDVP20MS70FN | Spirit Small Steel Stove, IPI w/On/Off Switch, NG | 148 lbs. | \$ | 2,639.00 | Y |
| Liner | | | | | |
| EHDVP20CCKR | Liner, Black Porcelain | 14 lbs. | \$ | 269.00 | Υ |
| Accessories | | | | | |
| EHCIB4 | Blower, Auto | 8 lbs. | \$ | 404.00 | Υ |
| EHGF24 | Flex Gas Line, 24-in. Stainless Steel | 1 lbs. | \$ | 40.00 | N |
| Control Options | | | | | |
| EHFRBC | Remote, Battery Receiver/Remote, On/Off | 1 lbs. | \$ | 199.00 | Υ |
| EHFRBTC2 | Remote, Battery Receiver/Remote, Thermostat | 1 lbs. | \$ | 254.00 | Y |
| EHFREC | Remote, Electric Receiver/Battery Remote, On/C | 1 lbs. | \$ | 194.00 | N |
| EHFRBTPS | Remote, Battery Receiver/Remote, TouchScreen, Programmable | 1 lbs. | \$ | 329.00 | N |
| EHFWS1 | Wall Switch, On/Off | 1 lbs. | \$ | 32.00 | N |
| EHTMV | Wall Thermostat, Reed Switch | 2 lbs. | \$ | 45.00 | N |
| EHTRW | Wall Thermostat, Wireless | 2 lbs. | \$ | 249.00 | N |
| Variable Remote | for IPI (Includes Stepper Motor, | | | | |
| Thermostat Rem | ote and Wiring | | | | |
| EHRVKN | Remote, Var Flame Kit, Nat | 5 lbs. | \$ | 344.00 | Υ |
| EHRVKP | Remote, Var Flame Kit, Propane | 5 lbs. | \$ | 344.00 | N |
| EHRCK20 | Replacement Control Cover - req. for RVK(N/P) | 3 lbs. | \$ | 119.00 | N |
| Conversion Kits | | | | | |
| EH31051 | LP to NG - MV | 1 lbs. | \$ | 67.00 | N |
| EH31052 | NG to LP - MV | 1 lbs. | \$ | 67.00 | N |
| EH31053 | LP to NG - IPI | 1 lbs. | \$ | 77.00 | N |
| EH31054 | NG to LP - IPI | 1 lbs. | \$ | 77.00 | Υ |

100

600

500

800

Fireplaces, Inserts & Stoves

Empire Gas Stoves

Index

| | i |
|------|---|
| | |
| | |
| | |
| | |
| cked | |
| ckeu | |
| | |
| Υ | |
| Υ | |
| | |
| Υ | |
| | |
| Υ | |
| | |
| N | |
| | |
| Υ | |
| N | |
| IV | |
| v | |
| Υ | |
| Υ | |
| N | |
| N | |
| N | |
| N | |
| N | |
| | |
| | |
| V | |

| Spirit Steel | Medium Stove | | | | |
|------------------------|---|------------------|-------|--------------|---------|
| 26,500 BTU's | $^{\sim}$ 4 x 6 5/8 Venting $^{\sim}$ Includes barrier and 4-piece le | og set ~ Require | es 4! | 5 degree elb | ow |
| | | | | | |
| Item Code | Item Name | Ship Weight | R | etail Price | Stocked |
| Body | | | | | |
| EHDVP30MS30FP | Spirit Medium Steel Stove, Millivolt w/On/Off Switch, LP | 162 lbs. | \$ | 2,549.00 | Y |
| EHDVP30MS30FN | Spirit Medium Steel Stove, Millivolt w/On/Off Switch, NG | 162 lbs. | \$ | 2,549.00 | Υ |
| EHDVP30MS70FP | Spirit Medium Steel Stove, IPI w/On/Off Switch, LP | 162 lbs. | \$ | 2,679.00 | Υ |
| EHDVP30MS70FN | Spirit Medium Steel Stove, IPI w/On/Off Switch, NG | 162 lbs. | \$ | 2,679.00 | Υ |
| Liner | | | | | |
| EHDVP30CCKR | Liner, Black Porcelain | 14 lbs. | \$ | 289.00 | N |
| Accessories | | | | | |
| EHCIB3 | Blower, Auto | 8 lbs. | \$ | 404.00 | Υ |
| EHGF24 | Flex Gas Line, 24-in. Stainless Steel | 1 lbs. | \$ | 40.00 | N |
| Control Options | | | | | |
| EHFRBC | Remote, Battery Receiver/Remote, On/Off | 1 lbs. | \$ | 199.00 | Y |
| EHFRBTC2 | Remote, Battery Receiver/Remote, Thermostat | 1 lbs. | \$ | 254.00 | Υ |
| EHFREC | Remote, Electric Receiver/Battery Remote, On/O | 1 lbs. | \$ | 194.00 | N |
| EHFRBTPS | Remote, Battery Receiver/Remote, TouchScreen, Programmable | 1 lbs. | \$ | 329.00 | N |
| EHFWS1 | Wall Switch, On/Off | 1 lbs. | \$ | 32.00 | N |
| EHTMV | Wall Thermostat, Reed Switch | 2 lbs. | \$ | 45.00 | N |
| EHTRW | Wall Thermostat, Wireless | 2 lbs. | \$ | 249.00 | N |
| Variable Remote | for IPI (Includes Stepper Motor, | | | | |
| Thermostat Rem | ote and Wiring | | | | |
| EHRVKN | Remote, Var Flame Kit, NG | 5 lbs. | \$ | 344.00 | Υ |
| EHRVKP | Remote, Var Flame Kit, LP | 5 lbs. | \$ | 344.00 | N |
| EHRCK20 | Replacement Control Cover - req. for RVK(N/P) | 3 lbs. | \$ | 119.00 | N |

Empire Vented Log Sets & Burners



| Vented Lo | g Sets and Slope Glaze Burner | | | |
|------------------------|---|-------------|--------------|---------|
| | | | | |
| Item Code | Item Name | Ship Weight | Retail Price | Stocked |
| | s for Slope Glaze Burner | , p | | |
| EHLS18SRAO | Stacked Age Oak 18" | 29 lbs. | \$ 194.00 | Υ |
| EHLS24SRAO | Stacked Age Oak 24" | 35 lbs. | \$ 244.00 | Y |
| EHLS30SRAO | Stacked Age Oak 30" | 40 lbs. | \$ 249.00 | Y |
| EHLS18RS | Sassafras 18" | 37 lbs. | \$ 204.00 | Υ |
| EHLS24RS | Sassafras 24" | 40 lbs. | \$ 244.00 | Y |
| EHLS30RS | Sassafras 30" | 50 lbs. | \$ 269.00 | Y |
| EHLS18RSS | Super Sassafras 18" | 52 lbs. | \$ 309.00 | Y |
| EHLS24RSS | Super Sassafras 24" | 56 lbs. | \$ 359.00 | Υ |
| EHLS30RSS | Super Sassafras 30" | 66 lbs. | \$ 404.00 | Υ |
| EHLS18P | Ponderosa 18" | 47 lbs. | \$ 309.00 | Υ |
| EHLS24P | Ponderosa 24" | 51 lbs. | \$ 364.00 | Υ |
| EHLS30P | Ponderosa 30" | 64 lbs. | \$ 404.00 | Υ |
| EHLS18CD | Driftwood 18" | 27 lbs. | \$ 324.00 | Υ |
| EHLS24CD | Driftwood 24" | 33 lbs. | \$ 384.00 | Υ |
| EHLS30CD | Driftwood 30" | 39 lbs. | \$ 419.00 | Υ |
| | Driftwood Log Chunk, Requires On/Off Switch | | | |
| EHSWLD | (Replaces the charred log piece that conceals | 1 lbs. | \$ 114.00 | N |
| | the on/off switch for millivolt) | | · | |
| EHLS18CB | Birch 18" | #N/A | \$ 324.00 | N |
| EHLS24CB | Birch 24" | #N/A | \$ 394.00 | N |
| EHLS30CB | Birch 30" | #N/A | \$ 419.00 | N |
| EHLS18WRR | Stacked Wildwood 18" | 35 lbs. | \$ 204.00 | Υ |
| EHLS24WRR | Stacked Wildwood 24" | 42 lbs. | \$ 244.00 | Υ |
| EHLS30WRR | Stacked Wildwood 30" | 51 lbs. | \$ 269.00 | Y |
| EHLS18WRS | Super Stacked Wildwood 18" | 39 lbs. | \$ 304.00 | Υ |
| EHLS24WRS | Super Stacked Wildwood 24" | 52 lbs. | \$ 359.00 | Y |
| EHLS30WRS | Super Stacked Wildwood 30" | 57 lbs. | \$ 399.00 | Υ |
| Ceramic Fiber L | og Sets for Slope Glaze Burner | | | |
| EHLS18B2 | Birch 18" | 7 lbs. | \$ 184.00 | Υ |
| EHLS24B2 | Birch 24" | 10 lbs. | \$ 204.00 | Υ |
| EHLS30B2 | Birch 30" | 10 lbs. | \$ 234.00 | Υ |
| EHLS16C | Charred Oak 16" | 4 lbs. | \$ 174.00 | Υ |
| EHLS18C2 | Charred Oak 18" | 6 lbs. | \$ 184.00 | Υ |
| EHLS24C2 | Charred Oak 24" | 9 lbs. | \$ 204.00 | Y |
| EHLS30C2 | Charred Oak 30" | 9 lbs. | \$ 224.00 | Y |
| EHLS18C2S | Super Charred Oak 18" | 7 lbs. | \$ 289.00 | Υ |
| EHLS24C2S | Super Charred Oak 24" | 13 lbs. | \$ 319.00 | Y |
| EHLS30C2S | Super Charred Oak 30" | 13 lbs. | \$ 349.00 | Υ |

Fireplaces, Inserts & Stoves

Empire Vented Log Sets & Burners

100

EMPIRE

| Vented Log Sets and Slope Glaze Burner | | | | | | | |
|--|---|-------------|-----|------------|---------|--|--|
| Item Code | Item Name | Ship Weight | Ret | tail Price | Stocked | | |
| Vented Slope Glaz | e Burners (Requires Log Set Above) | | | | | | |
| Includes Burner, Emb | ers, Lava Rock, Flex Line and Fittings | | | | | | |
| EHVSR18NAT | 18-in., Millivolt w/On/Off Switch, 65,000 BTU's N | 25 lbs. | \$ | 859.00 | N | | |
| EHVSR18LP | 18-in., Millivolt w/On/Off Switch, 65,000 BTU's L | 25 lbs. | \$ | 859.00 | N | | |
| EHVSR24NAT | 18-in., Millivolt w/On/Off Switch, 75,000 BTU's N | 29 lbs. | \$ | 889.00 | N | | |
| EHVSR24LP | 18-in., Millivolt w/On/Off Switch, 75,000 BTU's L | 29 lbs. | \$ | 889.00 | N | | |
| EHVSR30NAT | 30-in., Millivolt w/On/Off Switch, 75,000 BTU's N | N/A | \$ | 909.00 | N | | |
| EHVSR30LP | 30-in., Millivolt w/On/Off Switch, 75,000 BTU's L | 32 lbs. | \$ | 909.00 | N | | |
| Accessories | | | | | | | |
| EHDCG24BL | Decorative Grate, Black | 10 lbs. | \$ | 204.00 | N | | |
| EHEK1 | Ember Kit | 7 lbs. | \$ | 89.00 | Υ | | |
| EHGF24 | Flex Gas Line, 24-in. Stainless Steel | 1 lbs. | \$ | 40.00 | N | | |
| EHLR18 | Riser, 2-in. (Fits 18-in) | 5 lbs. | \$ | 71.00 | N | | |
| EHLR24 | Riser, 2-in. (Fits 24-in) | 6 lbs. | \$ | 77.00 | N | | |
| EHLR30 | Riser, 2-in. (Fits 30-in) | 6 lbs. | \$ | 81.00 | N | | |
| EHPE20 | Platinum Embers | 0.2 lbs. | \$ | 31.00 | Υ | | |
| EHFRBC | Remote, Battery Receiver/Remote, On/Off | 1 lbs. | \$ | 199.00 | Υ | | |
| EHFREC | Remote, Electric Receiver/Battery Remote, On/C | 1 lbs. | \$ | 194.00 | N | | |
| EHFWS1 | Wall Switch, On/Off | 1 lbs. | \$ | 32.00 | N | | |

EmpireVent Free Log Sets & Burners



| Log Sets and Vent Free Slope Glaze Burners | | | | | | |
|--|--|-------------|----|------------|---------|--|
| | | | | | | |
| Item Code | Item Name | Ship Weight | Re | tail Price | Stocked | |
| Vent Free Log Se | ts (Requires Slope Glaze Burner) | | | | | |
| EHLS18SRAO | 7-pc., 18-in., Stacked Aged Oak Refractory Log Set | 29 lbs. | \$ | 194.00 | Y | |
| EHLS24SRAO | 7-pc., 24-in., Stacked Aged Oak Refractory Log Set | 35 lbs. | \$ | 244.00 | Y | |
| EHLS30SRAO | 7-pc., 30-in., Stacked Aged Oak Refractory Log Set | 40 lbs. | \$ | 249.00 | Υ | |
| EHLS18RS | 6-pc., 18-in., Sassafras Refractory Log Set | 37 lbs. | \$ | 204.00 | Υ | |
| EHLS24RS | 6-pc., 24-in., Sassafras Refractory Log Set | 40 lbs. | \$ | 244.00 | Υ | |
| EHLS30RS | 6-pc., 24-in., Sassafras Refractory Log Set | 50 lbs. | \$ | 269.00 | Υ | |
| EHLS18RSS | 7-pc., 18-in., Super Sassafras Refractory Log Set | 52 lbs. | \$ | 309.00 | Υ | |
| EHLS24RSS | 7-pc., 24-in., Super Sassafras Refractory Log Set | 56 lbs. | \$ | 359.00 | Υ | |
| EHLS30RSS | 7-pc., 30-in., Super Sassafras Refractory Log Set | 66 lbs. | \$ | 404.00 | Υ | |
| EHLS18P | 13-pc., 18-in., Ponderosa Refractory Log Set | 47 lbs. | \$ | 309.00 | Υ | |
| EHLS24P | 13-pc., 24-in., Ponderosa Refractory Log Set | 51 lbs. | \$ | 364.00 | Υ | |
| EHLS30P | 13-pc., 30-in., Ponderosa Refractory Log Set | 64 lbs. | \$ | 404.00 | Υ | |
| EHLS18CT | Fallen Timber Log Set, 8-piece, 18-inch, Burncrete NEW ETA APRIL 2024 | N/A | \$ | 529.00 | TBD | |
| EHLS24CT | Fallen Timber Log Set, 8-piece, 24-inch, Burncrete NEW ETA APRIL 2024 | N/A | \$ | 559.00 | TBD | |
| EHLS30CT | Fallen Timber Log Set,, 8-piece, 30-inch, Burncrete NEW ETA APRIL 2024 | N/A | \$ | 599.00 | TBD | |
| EHLS18CBS | Super Birch Log Set, 6-piece, 18-inch, Burncrete NEW ETA MARCH 2024 | N/A | \$ | 404.00 | TBD | |
| EHLS24CBS | Super Birch Log Set, 6-piece, 24-inch, Burncrete NEW ETA MARCH 2024 | N/A | \$ | 474.00 | TBD | |
| EHLS30CBS | Super Birch Log Set, 6-piece, 30-inch, Burncrete NEW ETA MARCH 2024 | N/A | \$ | 499.00 | TBD | |
| EHLS18CB | 6-pc., 18-in., Birch, Burncrete Log Set | N/A | \$ | 324.00 | N | |
| EHLS24CB | 6-pc., 24-in., Birch, Burncrete Log Set | N/A | \$ | 394.00 | N | |

Fireplaces, Inserts & Stoves

Empire

Vent Free Log Sets & Burners

EMPIRE 2

| Item Code | Item Name | Ship Weight | Re | etail Price | Stocked |
|-----------------|---|-------------|----|-------------|---------|
| Vent Free Log S | Sets (Requires Slope Glaze Burner) | | | | |
| EHLS30CB | 6-pc., 30-in., Birch, Burncrete Log Set | N/A | \$ | 419.00 | N |
| EHLS18CD | 8-pc., 18-in., Burncrete, Driftwood Log Set | 27 lbs. | \$ | 324.00 | Υ |
| EHLS24CD | 10-pc., 24-in., Burncrete, Driftwood Log Set | 33 lbs. | \$ | 384.00 | Υ |
| EHLS30CD | 10-pc., 30-in., Burncrete, Driftwood Log Set | 39 lbs. | \$ | 419.00 | Υ |
| | Driftwood Log Chunk (Requires On/Off Switch) | 1 lbs. | | | |
| EHSWLD | Replaces the Charred Log Piece that Conceals | | \$ | 114.00 | N |
| | the On/Off Switch for Millivolt Burners | | · | | |
| EHLS18WRR | 5-pc., 18-in., Stacked Wildwood Refractory Log S | 35 lbs. | \$ | 204.00 | Υ |
| EHLS24WRR | 5-pc., 24-in., Stacked Wildwood Refractory Log S | 42 lbs. | \$ | 244.00 | Y |
| EHLS30WRR | 5-pc., 30-in., Stacked Wildwood Refractory Log S | 51 lbs. | \$ | 269.00 | Y |
| | 7-pc., 18-in., Super Stacked Wildwood | 39 lbs. | | | |
| EHLS18WRS | Refractory Log Set | | \$ | 304.00 | Y |
| | 7-pc., 24-in., Super Stacked Wildwood | 52 lbs. | | 359.00 | |
| EHLS24WRS | Refractory Log Set | | \$ | | Y |
| | 7-pc., 30-in., Super Stacked Wildwood | 57 lbs. | \$ | | |
| EHLS30WRS | Refractory Log Set | | | 399.00 | Υ |
| EHLS18B2 | 4-pc., 18-in., Birch Ceramic Fiber Log Set | 7 lbs. | \$ | 184.00 | Y |
| EHLS24B2 | 4-pc., 24-in., Birch Ceramic Fiber Log Set | 10 lbs. | \$ | 204.00 | Y |
| EHLS30B2 | 4-pc., 30-in., Birch Ceramic Fiber Log Set | 10 lbs. | \$ | 234.00 | Y |
| EHLS16C | 4-pc., 16-in., Charred Oak Ceramic Fiber Log Set | 4 lbs. | \$ | 174.00 | Y |
| EHLS18C2 | 4-pc., 18-in., Charred Oak Ceramic Fiber Log Set | 6 lbs. | \$ | 184.00 | Y |
| EHLS24C2 | 4-pc., 24-in., Charred Oak Ceramic Fiber Log Set | 9 lbs. | \$ | 204.00 | Y |
| EHLS30C2 | 4-pc., 30-in., Charred Oak Ceramic Fiber Log Set | 9 lbs. | \$ | 224.00 | Y |
| EHLS18C2S | 6-pc., 18-in., Super Charred Oak Ceramic Fiber Lo | 7 lbs. | \$ | 289.00 | Y |
| EHLS24C2S | 6-pc., 24-in., Super Charred Oak Ceramic Fiber Lo | 13 lbs. | \$ | 319.00 | Y |
| EHLS30C2S | 6-pc., 30-in., Super Charred Oak Ceramic Fiber Lo | 13 lbs. | \$ | 349.00 | Y |
| | e Glaze Burners (Requires Log Set Above) | 13 103. | 7 | 3 13.00 | ' |
| vent rice slop | 18" Vent-Free Slope Glaze Burner - NG - 32,000 | | | | |
| EHVFSE18N | BTU's | 25 lbs. | \$ | 1,509.00 | N |
| | | | | | |
| EHVFSE18P | 18" Vent-Free Slope Glaze Burner - LP - 32,000 | 25 lbs. | \$ | 1,509.00 | Υ |
| ELIVECES AND | BTU's | 20 H | Ċ | 4 520 00 | |
| EHVFSE24N | 24" Vent-Free Slope Glaze Burner - NG - 36,000 E | 28 lbs. | \$ | 1,529.00 | Y |
| EHVFSE24P | 24" Vent-Free Slope Glaze Burner - LP - 36,000 B | 28 lbs. | \$ | 1,529.00 | Y |
| EHVFSE30N | 30" Vent-Free Slope Glaze Burner - NG - 38,000 E | 31 lbs. | \$ | 1,579.00 | Y |
| EHVFSE30P | 30" Vent-Free Slope Glaze Burner - LP - 38,000 B | 31 lbs. | \$ | 1,579.00 | Y |
| Non-Thermost | at Battery Operated Remote Transmitter | | | | |
| EHR10815 | Remote Control Transmitter, On/Off - Required | N/A | \$ | 51.00 | N |
| | for Vented Application | , , , | Ĭ | 31.00 | ., |

Empire Vent Free Log Sets & Burners



| Log Sets and Vent Free Slope Glaze Burners | | | | | | | |
|--|---------------------------------------|-------------|--------------|--------|---------|--|--|
| Item Code | Item Name | Ship Weight | Retail Price | | Stocked | | |
| Accessories | | | | | | | |
| EHR10419 | AC/DC Adaptor | N/A | \$ | 22.00 | N | | |
| EHDCG24BL | Decorative Grate, Black | 10 lbs. | \$ | 204.00 | N | | |
| EHEK1 | Ember Kit | 7 lbs. | \$ | 89.00 | Υ | | |
| EHELH1 | Hood, Black, adj | 5 lbs. | \$ | 95.00 | N | | |
| EHGF24 | Flex Gas Line, 24-in. Stainless Steel | 1 lbs. | \$ | 40.00 | N | | |
| EHLR18 | Riser, 2-in. (fits 18-in) | 5 lbs. | \$ | 71.00 | N | | |
| EHLR24 | Riser, 2-in. (fits 24-in) | 6 lbs. | \$ | 77.00 | N | | |
| EHLR30 | Riser, 2-in. (fits 30-in) | 6 lbs. | \$ | 81.00 | N | | |
| EHPE20 | Platinum Embers | 0.2 lbs. | \$ | 31.00 | Υ | | |

Fireplaces, Inserts & Stoves

Empire Vent Free Log Sets & Burners

Index

| | _ | |
|---|---------|--|
| | | |
| | | |
| | | |
| | Stocked | |
| | | |
|)))) | N | |
| <u>, </u> | N N | |
|)) | N | |
|) | N | |
|) | N | |
|) | N | |
|) | Υ | |
|) | Υ | |
|) | Υ | |
|) | Υ | |
|) | Y | |
|) | Υ | |
|) | Y | |
|) | N | |
|) | Y | |
|) | N | |
|) | N | |
|) | N | |

| Log Set Required (not included) | | | | | | |
|---------------------------------|---|-------------|--------------|---------|--|--|
| | | | | | | |
| Item Code | Item Name | Ship Weight | Retail Price | Stocked | | |
| Burner | | | | | | |
| EHVFSM18NAT | 18-in., Manual, NG 32,000 BTU's | 22 lbs. | \$ 789.00 | N | | |
| EHVFSM18LP | 18-in., Manual, LP 32,000 BTU's | 22 lbs. | \$ 789.00 | N | | |
| EHVFSM24NAT | 24-in., Manual, NG 36,000 BTU's | 25 lbs. | \$ 839.00 | N | | |
| EHVFSM24LP | 24-in., Manual, LP 36,000 BTU's | 25 lbs. | \$ 839.00 | N | | |
| EHVFSM30NAT | 30-in., Manual, NG 38,000 BTU's | 32 lbs. | \$ 929.00 | N | | |
| EHVFSM30LP | 30-in., Manual, LP 38,000 BTU's | 32 lbs. | \$ 929.00 | N | | |
| EHVFSR16NAT | 16-in., Millivolt w/On/Off/Switch, NG 25,000 BTU's | 18 lbs. | \$ 969.00 | N | | |
| EHVFSR16LP | 16-in., Millivolt w/On/Off/Switch, LP 25,000 BTU's | 18 lbs. | \$ 969.00 | Y | | |
| EHVFSR18NAT | 18-in., Millivolt w/On/Off/Switch, NG 32,000 BTU's | 24 lbs. | \$ 979.00 | Y | | |
| EHVFSR18LP | 18-in., Millivolt w/On/Off/Switch, LP 32,000 BTU's | 24 lbs. | \$ 979.00 | Y | | |
| EHVFSR24NAT | 24-in., Millivolt w/On/Off/Switch, NG 36,000 BTU's | 27 lbs. | \$ 1,019.00 | Y | | |
| EHVFSR24LP | 24-in., Millivolt w/On/Off/Switch, LP 36,000 BTU's | 27 lbs. | \$ 1,019.00 | Y | | |
| EHVFSR30NAT | 30-in., Millivolt w/On/Off/Switch, NG 38,000 BTU's | 30 lbs. | \$ 1,129.00 | Y | | |
| EHVFSR30LP | 30-in., Millivolt w/On/Off/Switch, LP 38,000 BTU's | 30 lbs. | \$ 1,129.00 | Υ | | |
| EHVFSV16NAT | 16-in., Variable Flame w/Remote, NG 25,000 BTU's | 18 lbs. | \$ 1,189.00 | N | | |
| EHVFSV16LP | 16-in., Variable Flame w/Remote, LP 25,000 BTU's | 18 lbs. | \$ 1,189.00 | Y | | |
| EHVFSV18NAT | 18-in., Variable Flame w/Remote, NG 32,000 BTU's | 24 lbs. | \$ 1,289.00 | N | | |
| EHVFSV18LP | 18-in., Variable Flame w/Remote, LP 32,000 BTU's | 24 lbs. | \$ 1,289.00 | N | | |
| EHVFSV24NAT | 24-in., Variable Flame w/Remote, NG 36,000 BTU's | 27 lbs. | \$ 1,359.00 | N | | |
| EHVFSV24LP | 24-in., Variable Flame w/Remote, LP 36,000 BTU's | 27 lbs. | \$ 1,359.00 | Y | | |
| EHVFSV30NAT | 30-in., Variable Flame w/Remote, NG 38,000 BTU's | 30 lbs. | \$ 1,419.00 | N | | |
| EHVFSV30LP | 30-in., Variable Flame w/Remote, LP 38,000 BTU's | 30 lbs. | \$ 1,419.00 | N | | |

Empire Vent Free Log Sets & Burners



| Vented/Vent-Free Slope Glaze Burners | | | | | | | |
|--------------------------------------|--|-------------|----|------------|---------|--|--|
| Item Code | Item Name | Ship Weight | Re | tail Price | Stocked | | |
| Accessories | | | | | | | |
| EHDCG24BL | Decorative Grate, Black | 10 lbs. | \$ | 204.00 | N | | |
| EHEK1 | Ember Kit | 7 lbs. | \$ | 89.00 | Υ | | |
| EHGF24 | Flex Gas Line, 24-in. Stainless Steel | 1 lbs. | \$ | 40.00 | N | | |
| EHLR18 | Riser, 2-in. (fits 18-in) | 5 lbs. | \$ | 71.00 | N | | |
| EHLR24 | Riser, 2-in. (fits 24-in) | 6 lbs. | \$ | 77.00 | N | | |
| EHLR30 | Riser, 2-in. (fits 30-in) | 6 lbs. | \$ | 81.00 | N | | |
| EHPE20 | Platinum Embers | 0.2 lbs. | \$ | 31.00 | Υ | | |
| Control Options (| Millivolt Only) | | | | | | |
| EHFRBC | Remote, Battery Receiver/Remote, On/Off | 1 lbs. | \$ | 199.00 | Υ | | |
| EHFRBTC2 | Remote, Battery Receiver/Remote, Thermostat | 1 lbs. | \$ | 254.00 | Υ | | |
| EHFREC | Remote, Electric Receiver/Battery Remote, On/C | 1 lbs. | \$ | 194.00 | N | | |
| EHFRBTPS | Remote, Battery Receiver/Remote, TouchScreen | 1 lbs. | \$ | 329.00 | N | | |
| EHFWS1 | Wall Switch, On/Off | 1 lbs. | \$ | 32.00 | N | | |
| EHTMV | Wall Thermostat, Reed Switch | 2 lbs. | \$ | 45.00 | N | | |
| EHTRW | Wall Thermostat, Wireless | 2 lbs. | \$ | 249.00 | N | | |

\$

\$

\$

\$

\$

1,119.00

1,119.00

1,119.00

1,119.00

929.00

Ν

Ν

Ν

Ν

Ν

122 lbs.

122 lbs.

122 lbs.

122 lbs.

122 lbs.

Fireplaces, Inserts & Stoves

400

Empire Vent Free Fireplaces

EMPIRE

800

| Breckenridge Deluxe 32" Vent-Free Firebox | | | | | | |
|---|--|-------------|------|-------------|--------|--|
| | Includes Junction Box ~ Requires Burner and I | | led) | | | |
| | | | | | | |
| Item Code | Item Name | Ship Weight | R | etail Price | Stocke | |
| Body | | | | | | |
| EHVFD32FB0F | Breckenridge 32" Vent-Free Firebox - Circulating, Flush Front | 76 lbs. | \$ | 629.00 | N | |
| EHVFD32FB0L | Breckenridge 32" Vent-Free Firebox - Circulating, Louver | 76 lbs. | \$ | 629.00 | Υ | |
| EHVFD32FB2MF | Breckenridge 32" Vent-Free Firebox - Circulating, Flush Front, Refractory Liner | 110 lbs. | \$ | 769.00 | N | |
| EHVFD32FB2ML | Breckenridge 32" Vent-Free Firebox - Circulating, Louver, Refractory Liner | 110 lbs. | \$ | 769.00 | Υ | |
| Liners | | | | | | |
| EHVBP32SA | Liner, Aged Brick | 8 lbs. | \$ | 239.00 | Y | |
| EHVBP32SE | Liner, Banded Brick | 8 lbs. | \$ | 239.00 | Υ | |
| EHVBP32SF | Liner, Traditional Brick | 8 lbs. | \$ | 249.00 | Y | |
| EHVBP32SG | Liner, Stacked Limestone | 9 lbs. | \$ | 289.00 | Y | |
| EHVBP32SKR | Liner, Black Porcelain | 13 lbs. | \$ | 369.00 | Υ | |
| Accessories | | | | | | |
| EHEK1 | Ember Kit | 7 lbs. | \$ | 89.00 | Υ | |
| EHFBB5 | Blower, Auto, 1-spd | 6 lbs. | \$ | 259.00 | Υ | |
| EHSCV1 | Speed Cont, Var, FBB5 | 1 lbs. | \$ | 51.00 | Υ | |
| EHVFA2 | Fresh Air Kit | 7 lbs. | \$ | 88.00 | Υ | |
| Extended Hood | - Required for Surround Materials Thicke | r | | | | |
| EHVB4H32BL | Hood, Extended, Black | 3 lbs. | \$ | 109.00 | Υ | |
| Cabinet and Cor | ner Mantels with Bases | | | | | |
| 3-Piece Frame Requ | uired for all Mantels | | | | | |
| EHEMBF1SC | Cherry | 144 lbs. | \$ | 1,169.00 | N | |
| EHEMBF1SDO | Dark Oak | 144 lbs. | \$ | 1,169.00 | N | |
| EHEMBF1SO | Oak | 144 lbs. | \$ | 1,169.00 | N | |
| EHEMBF1SUH | Unfinished Hardwood | 144 lbs. | \$ | 969.00 | N | |
| EHEMBF1SW | White | 144 lbs. | \$ | 1,169.00 | N | |
| | | | | | | |

EHEMBC1SC

EHEMBC1SDO

EHEMBC1SUH

EHEMBC1SW

EHEMBC1SO

Cherry, Corner

Oak, Corner

White, Corner

Dark Oak, Corner

Unfinished Hardwood, Corner

Empire Vent Free Fireplaces



| Breckenridge Deluxe 32" Vent-Free Firebox | | | | | | | | | |
|---|---|-------------|--------------|--------|---------|--|--|--|--|
| Item Code | Item Name | Ship Weight | Retail Price | | Stocked | | | | |
| Louvers (for Louve | ered Fireboxes Only) | | | | | | | | |
| EHDVG1MBL | Louvers, Black, Mission | 6 lbs. | \$ | 349.00 | N | | | | |
| EHDVG1MHP | Louvers, Hammered Pewter, Mission | 6 lbs. | \$ | 349.00 | N | | | | |
| EHDVG1ABL | Louvers, Black, Arch | 6 lbs. | \$ | 349.00 | N | | | | |
| EHDVG1AHP | Louvers, Hammered Pewter, Arch | 6 lbs. | \$ | 349.00 | N | | | | |
| Door Set - Require | es Door Frame | | | | | | | | |
| EHVFY32SBL | Door Frame, Black, Arch - Required for Door Set | 8 lbs. | \$ | 769.00 | N | | | | |
| EHVFR32SMBL | Door Set, Black, Mission Arch | 18 lbs. | \$ | 769.00 | N | | | | |
| EHVFR32SMHP | Door Set, Hammered Pewter, Mission Arch | 18 lbs. | \$ | 769.00 | N | | | | |
| EHVFR32SCBL | Door Set, Black, Arch | 18 lbs. | \$ | 769.00 | N | | | | |
| EHVFR32SCHP | Door Set, Hammered Pewter, Arch | 18 lbs. | \$ | 249.00 | N | | | | |
| Outer Frame | | | | | | | | | |
| EHVBS32SBL | Steel Frame, EZ Attach, Black | 5 lbs. | \$ | 169.00 | N | | | | |
| EHVBS32SHP | Steel Frame, EZ Attach, Hammered Pewter | 5 lbs. | \$ | 169.00 | N | | | | |
| EHFBS1HP | Trim Kit, Bottom, Hammered Pewter | 1 lbs. | \$ | 61.00 | N | | | | |

Empire Vent Free Fireplaces

| mpire nt Free Firepla | ces | | E | MP | IRE | | |
|--|---|-------------|-----|--------------|---------|--|--|
| Breckenridge Deluxe 36" Vent-Free Firebox Includes Junction Box ~ Requires Burner and Log Set (not included) | | | | | | | |
| Item Code | Item Name | Ship Weight | D. | etail Price | Stocked | | |
| Body | item value | Ship Weight | IXX | ctair i rice | Stocked | | |
| EHVFD36FB0F | Breckenridge 36" Vent-Free Firebox - Circulating, Flush Front | 96 lbs. | \$ | 689.00 | Y | | |
| EHVFD36FB0L | Breckenridge 36" Vent-Free Firebox - Circulating, Louver | 96 lbs. | \$ | 689.00 | N | | |
| EHVFD36FB2MF | Breckenridge 36" Vent-Free Firebox - Circulating, Louver | 150 lbs. | \$ | 829.00 | Υ | | |
| EHVFD36FB2ML | Breckenridge 36" Vent-Free Firebox - Circulating, Refractory Liner | 150 lbs. | \$ | 829.00 | Υ | | |
| Liners | | | | | | | |
| EHVBP36SA | Liner, Aged Brick | 8 lbs. | \$ | 249.00 | Υ | | |
| EHVBP36SE | Liner, Banded Brick | 8 lbs. | \$ | 259.00 | Υ | | |
| EHVBP36SF | Liner, Traditional Brick | 8 lbs. | \$ | 259.00 | Υ | | |
| HVBP36SG | Liner, Stacked Limestone | 9 lbs. | \$ | 309.00 | Y | | |
| EHVBP36SKR | Liner, Black Porcelain | 15 lbs. | \$ | 409.00 | Y | | |
| Accessories | | | | | | | |
| EHEK1 | Ember Kit | 7 lbs. | \$ | 89.00 | Υ | | |
| EHFBB5 | Blower, Auto, 1-spd | 6 lbs. | \$ | 259.00 | Υ | | |
| EHSCV1 | Speed Cont, Var, FBB5 | 1 lbs. | \$ | 51.00 | Y | | |
| EHVFA2 | Fresh Air Kit | 7 lbs. | \$ | 88.00 | Υ | | |
| Extended Hood | - Required for Surround Materials Thick | ker | | | | | |
| EHVB4H36BL | Hood, Extended, Black | 3 lbs. | \$ | 119.00 | N | | |
| | ner Mantels with Bases | | | | | | |
| | uired for all Mantels | | | | | | |
| EHEMBF3SC | Cherry | 164 lbs. | \$ | 1,299.00 | N | | |
| EHEMBF3SDO | Dark Oak | 164 lbs. | \$ | 1,299.00 | N | | |
| EHEMBF3SO | Oak | 164 lbs. | \$ | 1,299.00 | N | | |
| EHEMBF3SUH | Unfinished Hardwood | 164 lbs. | \$ | 1,099.00 | N | | |
| EHEMBF3SW | White | 164 lbs. | \$ | 1,299.00 | N | | |
| EHEMBC3SC | Cherry, Corner | 137 lbs. | \$ | 1,229.00 | N | | |
| EHEMBC3SDO | Dark Oak, Corner | 137 lbs. | \$ | 1,229.00 | N | | |
| EHEMBC3SO | Oak, Corner | 137 lbs. | \$ | 1,229.00 | N | | |
| EHEMBC3SUH | Unfinished Hardwood, Corner | 137 lbs. | \$ | 1,059.00 | N | | |
| EHEMBC3SW | White, Corner | 137 lbs. | \$ | 1,229.00 | N | | |

Empire Vent Free Fireplaces



| Breckenridge Deluxe 36" Vent-Free Firebox | | | | | | | | | |
|---|---|-------------|--------------|--------|---------|--|--|--|--|
| Item Code | Item Name | Ship Weight | Retail Price | | Stocked | | | | |
| Louvers (for Lou | vered Fireboxes Only) | | | | | | | | |
| EHFBG36MBL | Louvers, Black, Mission | 6 lbs. | \$ | 369.00 | N | | | | |
| EHFBG36MHP | Louvers, Hammered Pewter, Mission | 6 lbs. | \$ | 369.00 | N | | | | |
| EHFBG36ABL | Louvers, Black, Arch | 6 lbs. | \$ | 369.00 | N | | | | |
| EHFBG36AHP | Louvers, Hammered Pewter, Arch | 6 lbs. | \$ | 369.00 | N | | | | |
| Door Set - Requi | res Door Frame | | | | | | | | |
| EHVFR36SMBL | Door Set, Black, Mission Arch | 19 lbs. | \$ | 789.00 | N | | | | |
| EHVFR36SMHP | Door Set, Hammered Pewter, Mission Arch | 19 lbs. | \$ | 789.00 | N | | | | |
| EHVFR36SCBL | Door Set, Black, Arch | 19 lbs. | \$ | 789.00 | N | | | | |
| EHVFR36SCHP | Door Set, Hammered Pewter, Arch | 19 lbs. | \$ | 789.00 | N | | | | |
| EHVFY36SBL | Door Frame, Black, Arch | 9 lbs. | \$ | 279.00 | N | | | | |
| Outer Frame | | | | | | | | | |
| EHVBS36SBL | Steel Frame, EZ Attach, Black | 5 lbs. | \$ | 179.00 | N | | | | |
| EHVBS36SHP | Steel Frame, EZ Attach, Hammered Pewter | 5 lbs. | \$ | 179.00 | N | | | | |
| EHFBS36HP | Trim Kit, Bottom, Hammered Pewter | 1 lbs. | \$ | 61.00 | N | | | | |

800

Fireplaces, Inserts & Stoves

Empire Vent Free Fireplaces

| | ge Deluxe 42" Vent-Free Fire Includes Junction Box ~ Requires Burner and | | led) | | |
|-----------------------|--|--------------------|------|------------|---------|
| | melades function box Requires burner and | Log Set (Hot melde | cuj | | |
| Item Code | Item Name | Ship Weight | Re | tail Price | Stocked |
| Body | | , , | | | |
| EHVFD42FB0F | Breckenridge 42" Vent-Free Firebox - Circulating, Flush Front | 102 lbs. | \$ | 809.00 | Υ |
| EHVFD42FB0L | Breckenridge 42" Vent-Free Firebox - Circulating, Louver | 102 lbs. | \$ | 809.00 | N |
| EHVFD42FB2MF | Breckenridge 42" Vent-Free Firebox - Circulating, Flush Front, Refractory Liner | 160 lbs. | \$ | 969.00 | Y |
| EHVFD42FB2ML | Breckenridge 42" Vent-Free Firebox - Circulating, Louver, Refractory Liner | 160 lbs. | \$ | 969.00 | Y |
| Liners | | | | | |
| EHVBP42SA | Liner, Aged Brick | 9 lbs. | \$ | 259.00 | Υ |
| EHVBP42SE | Liner, Banded Brick | 10 lbs. | \$ | 279.00 | Υ |
| EHVBP42SF | Liner, Traditional Brick | 10 lbs. | \$ | 269.00 | Υ |
| EHVBP42SG | Liner, Stacked Limestone | 18 lbs. | \$ | 329.00 | Υ |
| EHVBP42SKR | Liner, Black Porcelain | 16 lbs. | \$ | 429.00 | Υ |
| Accessories | | | | | |
| EHEK1 | Ember Kit | 7 lbs. | \$ | 89.00 | Υ |
| EHFBB5 | Blower, Auto, 1-spd | 6 lbs. | \$ | 259.00 | Υ |
| EHSCV1 | Speed Cont, Var, FBB5 | 1 lbs. | \$ | 51.00 | Υ |
| EHVFA2 | Fresh Air Kit | 7 lbs. | \$ | 88.00 | Υ |
| Extended Hood | - Required for Surround Materials Thicke | r | | | |
| EHVB4H42BL | Hood, Extended, Black | 4 lbs. | \$ | 139.00 | N |
| Cabinet and Co | rner Mantels with Bases | | | | |
| 3-Piece Frame Rea | uired for all Mantels | | | | |
| EHEMBF4SC | Cherry | 177 lbs. | \$ | 1,329.00 | N |
| EHEMBF4SDO | Dark Oak | 177 lbs. | \$ | 1,329.00 | N |
| EHEMBF4SO | Oak | 177 lbs. | \$ | 1,329.00 | N |
| EHEMBF4SUH | Unfinished Hardwood | 177 lbs. | \$ | 1,099.00 | N |
| EHEMBF4SW | White | 177 lbs. | \$ | 1,329.00 | N |
| EHEMBC4SC | Cherry, Corner | 147 lbs. | \$ | 1,269.00 | N |
| EHEMBC4SDO | Dark Oak, Corner | 147 lbs. | \$ | 1,269.00 | N |
| EHEMBC4SO | Oak, Corner | 147 lbs. | \$ | 1,269.00 | N |
| EHEMBC4SUH | Unfinished Hardwood, Corner | 147 lbs. | \$ | 1,089.00 | N |
| EHEMBC4SW | White, Corner | 147 lbs. | \$ | 1,269.00 | N |

Empire Vent Free Fireplaces



| Breckenridge Deluxe 42" Vent-Free Firebox | | | | | | | | | |
|---|---|-------------|--------------|--------|---------|--|--|--|--|
| Item Code | Item Name | Ship Weight | Retail Price | | Stocked | | | | |
| Louvers (for Lou | vered Fireboxes Only) | | | | | | | | |
| EHDVG3MBL | Louvers, Black, Mission | 6 lbs. | \$ | 404.00 | N | | | | |
| EHDVG3MHP | Louvers, Hammered Pewter, Mission | 6 lbs. | \$ | 404.00 | N | | | | |
| EHDVG3ABL | Louvers, Black, Arch | 6 lbs. | \$ | 404.00 | N | | | | |
| EHDVG3AHP | Louvers, Hammered Pewter, Arch | 6 lbs. | \$ | 404.00 | N | | | | |
| Door Set - Requi | res Door Frame | | | | | | | | |
| EHVBR42SMBL | Door Set, Black, Mission Arch | 19 lbs. | \$ | 849.00 | N | | | | |
| EHVBR42SMHP | Door Set, Hammered Pewter, Mission Arch | 19 lbs. | \$ | 849.00 | N | | | | |
| EHVBR42SCBL | Door Set, Black, Arch | 19 lbs. | \$ | 849.00 | N | | | | |
| EHVBR42SCHP | Door Set, Hammered Pewter, Arch | 19 lbs. | \$ | 849.00 | N | | | | |
| EHVBY42SBL | Door Frame, Black, Arch | 9 lbs. | \$ | 279.00 | N | | | | |
| Outer Frame | | | | | | | | | |
| EHVBS42SBL | Steel Frame, EZ Attach, Black | 6 lbs. | \$ | 189.00 | N | | | | |
| EHVBS42SHP | Steel Frame, EZ Attach, Hammered Pewter | 6 lbs. | \$ | 189.00 | N | | | | |
| EHFBS3HP | Trim Kit, Bottom, Hammered Pewter | 1 lbs. | \$ | 67.00 | N | | | | |

Empire Vent Free Fireplaces

EMPIRE

Boulevard 36" Vent-Free Linear Fireplace

28,000 BTU's ~ Includes On/Off Remote (Millivolt Models) ~ Includes Thermostat Variable Remote (IPI Models) ~ Crushed Glass May Be Installed With or Without Log Set

| Item Code | Item Name | Ship Weight | Retail Price | | Stocked |
|--------------------------|---|-------------|--------------|----------|---------|
| Body | | · | | | |
| EHVFLB36FP30N | Boulevard 36" Vent-Free Linear Fireplace - NG - Millivolt | 100 lbs. | \$ | 2,699.00 | Y |
| EHVFLB36FP30P | Boulevard 36" Vent-Free Linear Fireplace - LP - Millivolt | 100 lbs. | \$ | 2,699.00 | N |
| EHVFLB36FP90N | Boulevard 36" Vent-Free Linear Fireplace - NG - IPI | 100 lbs. | \$ | 2,899.00 | Y |
| EHVFLB36FP90P | Boulevard 36" Vent-Free Linear Fireplace - LP - IPI | 100 lbs. | \$ | 2,899.00 | N |
| Heat Managemen | t | | | | |
| ЕННМҒА | External Forced Air Heat Management (Requires Flex Kit) | N/A | \$ | 999.00 | Y |
| EHHMFA36P | Vent Free Heat Transfer Kit 36-in | N/A | \$ | 589.00 | N |
| EHHMFAF36BL | Beveled Frame Black | N/A | \$ | 264.00 | N |
| EHHMFATV | Vent Free Heat Transfer TV Kit | N/A | \$ | 289.00 | N |
| Liners | | | | | |
| EHVBP36LSS | Liner, Stainless Steel (liner only) | 9.5 lbs. | \$ | 279.00 | Υ |
| EHVBP36LKR | Liner with Burner Cover, Black Porcelain | 16 lbs. | \$ | 589.00 | Υ |
| EHVBP36LWR | Liner with Burner Cover, White Porcelain | 16 lbs. | \$ | 589.00 | N |
| Log Set | | | | | |
| EHLS60SHF | Log Set, Ceramic Fiber with Rock Set, 22-pc., Driftwood | 11 lbs. | \$ | 419.00 | Y |
| Accessories | | | | | |
| EHLK5 | Lighting Kit, 120 V, Req switch or rheostat | 2 lbs. | \$ | 179.00 | Υ |
| Crushed Glass (Re | quires 2 Boxes) | | | | |
| EHDG1BKP | Crushed Glass, Black Polished | 2.5 lbs. | \$ | 78.00 | N |
| EHDG1BUC | Crushed Glass, Blue Clear | 2.5 lbs. | \$ | 78.00 | N |
| EHDG1CLF | Crushed Glass, Clear Frost | 2.5 lbs. | \$ | 78.00 | N |
| EHDG1BCR | Crushed Glass, Copper Reflective | 2.5 lbs. | \$ | 78.00 | N |
| EHDG1BZR | Crushed Glass, Bronze Reflective | 2.5 lbs. | \$ | 78.00 | N |
| Glass Drops and D | Proplets | | | | |
| EHDG1NXS | Drops 1-in., Onyx Solid | 3.8 lbs. | \$ | 64.00 | N |
| EHDR1FMA | Decorative Rocks Assortment | 1.8 lbs. | \$ | 169.00 | N |
| EHDRFPA | Decorative Pebble Assortment | 0.5 lbs. | \$ | 169.00 | N |

Empire Vent Free Fireplaces



| Boulevard 30 | 6" Vent-Free Linear Fireplace | | | | | | | |
|--------------------------------------|--|-------------|----|------------|---------|--|--|--|
| Item Code | Item Name | Ship Weight | Re | tail Price | Stocked | | | |
| Control Options for Millivolt Models | | | | | | | | |
| EHFRBTC2 | Remote, Battery Receiver/Remote, Thermostat | 1 lbs. | \$ | 254.00 | Υ | | | |
| EHFRBTPS | Remote, Battery Receiver/Remote, TouchScreen | 1 lbs. | \$ | 329.00 | N | | | |
| EHTMV | Wall Thermostat, Reed Switch | 2 lbs. | \$ | 45.00 | N | | | |
| EHTRW | Wall Thermostat, Wireless | 2 lbs. | \$ | 249.00 | N | | | |
| Decorative Fronts | Decorative Fronts | | | | | | | |
| EHDF361VBL | Front, Beveled, 3/4-in., Black | 5.5 lbs. | \$ | 309.00 | N | | | |
| EHDF362VBL | Front, Beveled, 1 1/2-in., Black | 7 lbs. | \$ | 329.00 | N | | | |

Fireplaces, Inserts & Stoves

Empire Vent Free Fireplaces

EMPIRE

800

Boulevard 48" Vent-Free Linear Fireplace

32,000 BTU's ~ Includes On/Off Remote (Millivolt Models) ~ Includes Thermostat Variable Remote (IPI Models) ~ Crushed Glass May Be Installed With or Without Log Set

| Item Code | Item Name | Ship Weight | Retail Price | | Stocked |
|-----------------------|--|-------------|--------------|----------|---------|
| Body | | | | | |
| EHVFLB48FP30N | Boulevard 48" Vent-Free Linear Fireplace - NG - Millivolt | 105 lbs. | \$ | 3,249.00 | Y |
| EHVFLB48FP30P | Boulevard 48" Vent-Free Linear Fireplace - LP - Millivolt | 105 lbs. | \$ | 3,249.00 | N |
| EHVFLB48FP90N | Boulevard 48" Vent-Free Linear Fireplace - NG - IPI | 124 lbs. | \$ | 3,249.00 | Y |
| EHVFLB48FP90P | Boulevard 48" Vent-Free Linear Fireplace - LP - IPI | 124 lbs. | \$ | 3,249.00 | N |
| Heat Managemen | t | | | | |
| ЕННМҒА | External Forced Air Heat Management (Requires Flex Kit) | N/A | \$ | 999.00 | Y |
| EHHMFA48P | Vent Free Heat Transfer Kit 48-in | N/A | \$ | 639.00 | N |
| EHHMFAF48BL | Beveled Frame Black | N/A | \$ | 279.00 | N |
| EHHMFATV | Vent Free Heat Transfer TV Kit | N/A | \$ | 289.00 | N |
| Liners | | | | | |
| EHVBP48LBKR | Liner with Burner Cover, Black Porcelain | 24 lbs. | \$ | 614.00 | Y |
| EHVBP48LBWR | Liner with Burner Cover, White Porcelain | 24 lbs. | \$ | 614.00 | N |
| EHVBP48LSS | Liner, Stainless Steel (liner only) | 12 lbs. | \$ | 309.00 | Υ |
| Log Set | | | | | |
| EHLS60SHF | Log Set, Ceramic Fiber with Rock Set, 22-pc., Drif | 11 lbs. | \$ | 419.00 | Υ |
| Accessories | | | | | |
| EHLK5 | Lighting Kit, 120 V, Req switch or rheostat | 2 lbs. | \$ | 179.00 | Υ |
| Crushed Glass (Re | quires About 3 Boxes) | | | | |
| EHDG1BKP | Crushed Glass, Black Polished | 2.5 lbs. | \$ | 78.00 | N |
| EHDG1BUC | Crushed Glass, Blue Clear | 2.5 lbs. | \$ | 78.00 | N |
| EHDG1CLF | Crushed Glass, Clear Frost | 2.5 lbs. | \$ | 78.00 | N |
| EHDG1BCR | Crushed Glass, Copper Reflective | 2.5 lbs. | \$ | 78.00 | N |
| EHDG1BZR | Crushed Glass, Bronze Reflective | 2.5 lbs. | \$ | 78.00 | N |
| Glass Drops and R | ocks | | | | |
| EHDG1NXS | Drops 1-in., Onyx Solid | 3.8 lbs. | \$ | 64.00 | N |
| EHDR1FMA | Decorative Rocks Assortment | 1.8 lbs. | \$ | 169.00 | N |
| EHDRFPA | Decorative Pebble Assortment | 0.5 lbs. | \$ | 169.00 | N |

Empire Vent Free Fireplaces



| Boulevard 48" Vent-Free Linear Fireplace | | | | | | | | |
|--|---|-------------|----|------------|---------|--|--|--|
| Item Code | Item Name | Ship Weight | Re | tail Price | Stocked | | | |
| Control Options f | Control Options for Millivolt Models | | | | | | | |
| EHFRBTC2 | Remote, Battery Receiver/Remote, Thermostat | 1 lbs. | \$ | 254.00 | Υ | | | |
| EHFRBTPS | Remote, Battery Receiver/Remote, | 1 lbs. | \$ | 329.00 | N | | | |
| LIII KUIT 3 | TouchScreen, Programmable | | | | 14 | | | |
| EHTMV | Wall Thermostat, Reed Switch | 2 lbs. | \$ | 45.00 | N | | | |
| EHTRW | Wall Thermostat, Wireless | 2 lbs. | \$ | 249.00 | N | | | |
| Decorative Front | 5 | | | | | | | |
| EHDF481VBL | Front, Beveled, 3/4-in., Black | 7 lbs. | \$ | 324.00 | N | | | |
| EHDF482VBL | Front, Beveled, 1 1/2-in., Black | 8.5 lbs. | \$ | 344.00 | N | | | |

200

500

Fireplaces, Inserts & Stoves

Empire Vent Free Fireplaces

Index

| Boulevard 48" Vent-Free See Through Linear Fireplace | | | | | | | | | |
|--|---|-------------|----|-------------|----------|--|--|--|--|
| | 36,000 BTU's ~ Includes Thermostat Remte ~ Crushed Glass May Be Installed With or Without Log Set | | | | | | | | |
| | , | | | | <u> </u> | | | | |
| Item Code | Item Name | Ship Weight | R | etail Price | Stocked | | | | |
| Body | | | | | | | | | |
| EHVFLB48SP90N | Boulevard 48" Vent-Free See Through Linear Fireplace - NG - IPI | 152 lbs. | \$ | 3,639.00 | Υ | | | | |
| EHVFLB48SP90P | Boulevard 48" Vent-Free See Through Linear Fireplace - LP - IPI | 152 lbs. | \$ | 3,639.00 | N | | | | |
| Liners | | | | | | | | | |
| EHVBP48BLKR | Liner with Burner Cover, Black Porcelain | 21 lbs. | \$ | 614.00 | Y | | | | |
| Log Set | | | | | | | | | |
| EHLS60SHF | Log Set, Ceramic Fiber with Rock Set, 22-pc., Driftwood | 11 lbs. | \$ | 419.00 | Υ | | | | |
| Accessories | | | | | | | | | |
| EHLK5 | Lighting Kit, 120 V, Req switch or rheostat | 2 lbs. | \$ | 179.00 | Υ | | | | |
| Crushed Glass (F | Requires 3 Boxes) | | | | | | | | |
| EHDG1BKP | Crushed Glass, Black Polished | 2.5 lbs. | \$ | 78.00 | N | | | | |
| EHDG1BUC | Crushed Glass, Blue Clear | 2.5 lbs. | \$ | 78.00 | N | | | | |
| EHDG1CLF | Crushed Glass, Clear Frost | 2.5 lbs. | \$ | 78.00 | N | | | | |
| EHDG1BCR | Crushed Glass, Copper Reflective | 2.5 lbs. | \$ | 78.00 | N | | | | |
| EHDG1BZR | Crushed Glass, Bronze Reflective | 2.5 lbs. | \$ | 78.00 | N | | | | |
| Glass Drops and | Rocks | | | | | | | | |
| EHDG1NXS | Drops 1-in., Onyx Solid | 3.8 lbs. | \$ | 64.00 | N | | | | |
| EHDR1FMA | Decorative Rocks Assortment | 1.8 lbs. | \$ | 169.00 | N | | | | |
| EHDRFPA | Decorative Pebble Assortment | 0.5 lbs. | \$ | 169.00 | N | | | | |
| Decorative Fron | ts | | | | | | | | |
| EHDF481VBL | Front, Beveled, 3/4-in., Black | 7 lbs. | \$ | 324.00 | N | | | | |
| EHDF482VBL | Front, Beveled, 1 1/2-in., Black | 8.5 lbs. | \$ | 344.00 | N | | | | |

Empire Vent Free Fireplaces



900

Boulevard 60" Vent-Free Linear Fireplace

40,000 BTU's \sim Multicolor Programmable LED Lighting \sim Thermostat Variable Remote Control \sim In-Wall Lighting Control

| Item Code | Item Name | Ship Weight | Re | etail Price | Stocked |
|--------------------------|---|-------------|----|-------------|---------|
| Body | | | | | |
| EHVFLB60FP90P | Boulevard 60" Vent Free Linear Firpeplace - LP - IPI | 230 lbs. | \$ | 5,119.00 | Υ |
| EHVFLB60FP90N | Boulevard 60" Vent Free Linear Firpeplace - NG - IPI | 230 lbs. | \$ | 5,119.00 | Υ |
| Heat Managemen | t | | | | |
| ЕННМҒА | External Forced Air Heat Management (Requires Flex Kit) | N/A | \$ | 999.00 | Y |
| EHHMFA60P | Vent Free Heat Transfer Kit 60-in | N/A | \$ | 699.00 | N |
| EHHMFAF60BL | Beveled Frame Black | N/A | \$ | 309.00 | N |
| EHHMFATV | Vent Free Heat Transfer TV Kit | N/A | \$ | 289.00 | N |
| Liners | | | | | |
| EHVBP60LKR | Liner, Reflective, Black Ceramic Glass | 50 lbs. | \$ | 939.00 | Υ |
| EHVBP60LSS | Liner, Stainless Steel | 16 lbs. | \$ | 509.00 | Y |
| Log Set | | | | | |
| EHLS60DF | Log Set, Ceramic Fiber, 6 Logs, 6 stones with locator pins, Driftwood | 9 lbs. | \$ | 404.00 | Y |
| Crushed Glass (5 E | Boxes Required) | | | | |
| EHDG1CLF | Crushed Glass, Clear Frost | 2.5 lbs. | \$ | 78.00 | N |
| EHDG1BCR | Crushed Glass, Copper Reflective | 2.5 lbs. | \$ | 78.00 | N |
| EHDG1BZR | Crushed Glass, Bronze Reflective | 2.5 lbs. | \$ | 78.00 | N |
| Crushed Glass, Gla | ass Drops, Droplets and Rocks | | | | |
| EHDG1BKP | Crushed Glass, Black Polished | 2.5 lbs. | \$ | 78.00 | N |
| EHDG1BUC | Crushed Glass, Blue Clear | 2.5 lbs. | \$ | 78.00 | N |
| EHDG1NXS | Drops 1-in., Onyx Solid | 3.8 lbs. | \$ | 64.00 | N |
| EHDG1GC | Droplets, 1/2-in., Glacier Ice | 3 lbs. | \$ | 46.00 | N |
| EHDR1FMA | Decorative Rocks Assortment | 1.8 lbs. | \$ | 169.00 | N |
| EHDRFPA | Decorative Pebble Assortment | 0.5 lbs. | \$ | 169.00 | N |
| Decorative Fronts | | | | | |
| EHDF601VBL | Front, Beveled, 3/4-in., Black | 7 lbs. | \$ | 329.00 | N |
| EHDF602VBL | Front, Beveled, 1 1/2-in., Black | 9 lbs. | \$ | 349.00 | N |

500

Fireplaces, Inserts & Stoves

Empire Vent Free Fireplaces

Index

EMPIRE 2

2,349.00

Υ

180 lbs.

800

| Boulevard 6 | 50" Vent-Free See Through Lin | ear Firen | lace | |
|-------------------------|---|-----------------|---------------|---------|
| | J's ~ Multicolor Programmable LED Lighting ~ Ther | <u>.</u> | | N. |
| 40,000 811 | 5.5 Multicolor Programmable LED Lighting Ther | mostat variable | Remote Contro |)I |
| | | | | |
| Item Code | Item Name | Ship Weight | Retail Price | Stocked |
| Body | | | | |
| EHVFLB60SP90N | Boulevard 60" Vent-Free See Through Linear | 260 lbs. | \$ 5,899.00 | Y |
| | Fireplace - NG - IPI | 260 108. | ς 5,699.00 | ī |
| EHVFLB60SP90P | Boulevard 60" Vent-Free See Through Linear | 260 lbs. | \$ 5,899.00 | N |
| | Fireplace - LP - IPI | 260 108. | \$ 5,699.00 | IN |
| Accessories | | | | |
| EHLS60SHF | Log Set, Ceramic Fiber with Rock Set, 22-pc., | 11 lbs. | \$ 419.00 | Υ |
| | Driftwood | 11 105. | Ş 419.00 | Ĭ |
| EHVBP60SLKR | Liner, Reflective, Black Ceramic Glass | 9 lbs. | \$ 299.00 | Y |
| Crushed Glass (4 | Boxes Required) | | | |
| EHDG1CLF | Crushed Glass, Clear Frost | 2.5 lbs. | \$ 78.00 | N |
| EHDG1BCR | Crushed Glass, Copper Reflective | 2.5 lbs. | \$ 78.00 | N |
| EHDG1BZR | Crushed Glass, Bronze Reflective | 2.5 lbs. | \$ 78.00 | N |
| Crushed Glass, G | lass Drops, Droplets and Rocks | | | |
| EHDG1BKP | Crushed Glass, Black Polished | 2.5 lbs. | \$ 78.00 | N |
| EHDG1BUC | Crushed Glass, Blue Clear | 2.5 lbs. | \$ 78.00 | N |
| EHDG1NXS | Drops 1-in., Onyx Solid | 3.8 lbs. | \$ 64.00 | N |
| EHDG1GC | Droplets, 1/2-in., Glacier Ice | 3 lbs. | \$ 46.00 | N |
| EHDR1FMA | Decorative Rocks Assortment | 1.8 lbs. | \$ 169.00 | N |
| EHDRFPA | Decorative Pebble Assortment | 0.5 lbs. | \$ 169.00 | N |
| Decorative Front | s and Exterior Frame | | | |
| EHDF601VBL | Front, Beveled, 3/4-in., Black | 7 lbs. | \$ 329.00 | N |
| EHDF602VBL | Front, Beveled, 1 1/2-in., Black | 9 lbs. | \$ 349.00 | N |
| FHDEEV60LSS | Frame, with Glass Window, Stainless Steel, for | 180 lbs | \$ 2349.00 | ٧ |

EHDFEV60LSS

Exterior Installation

Empire Vent Free Fireplaces



900

Boulevard 72" Vent-Free Linear Fireplace

40,000 BTU's \sim Multicolor Programmable LED Lighting \sim Thermostat Variable Remote Control \sim In-Wall Lighting Control Module

| | Control Widdaic | | | | | | | |
|--|--|-------------|----|-------------|---------|--|--|--|
| | | | | | | | | |
| Item Code | Item Name | Ship Weight | Re | etail Price | Stocked | | | |
| Body | | | | | | | | |
| EHVFLB72FP90P | Boulevard 72" Vent-Free Linear Fireplace - LP - | 256 lbs. | \$ | 6,829.00 | Υ | | | |
| EHVFLB72FP90N | Boulevard 72" Vent-Free Linear Fireplace - NG - IPI | 256 lbs. | \$ | 6,829.00 | Y | | | |
| Heat Management | | | | | | | | |
| ЕННМҒА | External Forced Air Heat Management (Requires Flex Kit) | N/A | \$ | 999.00 | Υ | | | |
| EHHMFA72P | Vent Free Heat Transfer Kit 72-in | N/A | \$ | 749.00 | N | | | |
| EHHMFAF72BL | Beveled Frame Black | N/A | \$ | 319.00 | N | | | |
| EHHMFATV | Vent Free Heat Transfer TV Kit | N/A | \$ | 289.00 | N | | | |
| Liners | | | | | | | | |
| EHVBP72LKR | Liner, Reflective, Black Ceramic Glass | 60 lbs. | \$ | 999.00 | Y | | | |
| EHVBP72LSS | Liner, Stainless Steel | 17 lbs. | \$ | 569.00 | Υ | | | |
| Log Set | | | | | | | | |
| EHLS72DF | Log Set, Ceramic Fiber, 6 stones, with locator pins, Driftwood | 10.5 lbs. | \$ | 459.00 | Y | | | |
| Crushed Glass (6 Boxes Required) | | | | | | | | |
| EHDG1CLF | Crushed Glass, Clear Frost | 2.5 lbs. | \$ | 78.00 | N | | | |
| EHDG1BCR | Crushed Glass, Copper Reflective | 2.5 lbs. | \$ | 78.00 | N | | | |
| EHDG1BZR | Crushed Glass, Bronze Reflective | 2.5 lbs. | \$ | 78.00 | N | | | |
| Crushed Glass, Glass Drops, Droplets and Rocks | | | | | | | | |
| EHDG1BKP | Crushed Glass, Black Polished | 2.5 lbs. | \$ | 78.00 | N | | | |
| EHDG1BUC | Crushed Glass, Blue Clear | 2.5 lbs. | \$ | 78.00 | N | | | |
| EHDG1NXS | Drops 1-in., Onyx Solid | 3.8 lbs. | \$ | 64.00 | N | | | |
| EHDG1GC | Droplets, 1/2-in., Glacier Ice | 3 lbs. | \$ | 46.00 | N | | | |
| EHDR1FMA | Decorative Rocks Assortment | 1.8 lbs. | \$ | 169.00 | N | | | |
| EHDRFPA | Decorative Pebble Assortment | 0.5 lbs. | \$ | 169.00 | N | | | |
| Decorative Fronts | | | | | | | | |
| EHDF721VBL | Front, Beveled, 3/4-in., Black | 8.5 lbs. | \$ | 354.00 | N | | | |
| EHDF722VBL | Front, Beveled, 1 1/2-in., Black | 10.5 lbs. | \$ | 384.00 | N | | | |
| | | | | | | | | |

600

Fireplaces, Inserts & Stoves

Empire Vent Free Stove

EMPIRE 2

| Spirit Small Steel Vent Free Stove | | | | | | |
|------------------------------------|--|-------------|----|------------|---------|--|
| | 20,000 BTU's ~ Includes 6-piece lo | g set | | | | |
| | | | | | | |
| Item Code | Item Name | Ship Weight | Re | tail Price | Stocked | |
| Body | | | | | | |
| EHVFD20MS30FN | Spirit Steel Vent Free Stove, Millivolt, NG | 127 lbs. | \$ | 1,789.00 | Υ | |
| EHVFD20MS30FP | Spirit Steel Vent Free Stove, Millivolt, LP | 127 lbs. | \$ | 1,789.00 | Υ | |
| EHVFD20MS70FN | Spirit Steel Vent Free Stove, IPI, NG | 127 lbs. | \$ | 1,889.00 | Υ | |
| EHVFD20MS70FP | Spirit Steel Vent Free Stove, IPI, LP | 127 lbs. | \$ | 1,889.00 | Υ | |
| Accessories | | | | | | |
| EHCIB4 | Blower, Auto | 8 lbs. | \$ | 404.00 | Υ | |
| EHGF24 | Flex Gas Line, 24-in. Stainless Steel | 1 lbs. | \$ | 40.00 | N | |
| Control Options | | | | | | |
| EHFRBC | Remote, Battery Receiver/Remote, On/Off | 1 lbs. | \$ | 199.00 | Υ | |
| EHFRBTC2 | Remote, Battery Receiver/Remote, Thermostat | 1 lbs. | \$ | 254.00 | Υ | |
| EHFREC | Remote, Electric Receiver/Battery Remote, On/Off | 1 lbs. | \$ | 194.00 | N | |
| EHFRBTPS | Remote, Battery Receiver/Remote, TouchScreen, Programmable | 1 lbs. | \$ | 329.00 | N | |
| EHFWS1 | Wall Switch, On/Off | 1 lbs. | \$ | 32.00 | N | |
| EHTMV | Wall Thermostat, Reed Switch | 2 lbs. | \$ | 45.00 | N | |
| EHTRW | Wall Thermostat, Wireless | 2 lbs. | \$ | 249.00 | N | |
| Variable Remote | for IP (Incl Stepper Motor, Thermostat | | | | | |
| EHRVKN | Remote, Var Flame Kit, NG | 5 lbs. | \$ | 344.00 | Υ | |
| EHRVKP | Remote, Var Flame Kit, LP | 5 lbs. | \$ | 344.00 | N | |
| EHRCK20 | Replacement Control Cover - req. for RVK(N/P) | 3 lbs. | \$ | 119.00 | N | |

Empire Vent Free Stove



| Spirit Medium Steel Vent Free Stove | | | | | | | |
|-------------------------------------|---|-------------|----|-------------|---------|--|--|
| 25,000 BTU's ~ Includes Log Set | | | | | | | |
| | | | | | | | |
| Item Code | Item Name | Ship Weight | Re | etail Price | Stocked | | |
| Body | | | | | | | |
| EHVFD30MS30FN | Spirit Steel Vent Free Stove, Millivolt, NG | 144 lbs. | \$ | 1,829.00 | Y | | |
| EHVFD30MS30FP | Spirit Steel Vent Free Stove, Millivolt, LP | 144 lbs. | \$ | 1,829.00 | Y | | |
| EHVFD30MS70FN | Spirit Steel Vent Free Stove, IPI, NG | 144 lbs. | \$ | 1,969.00 | Υ | | |
| EHVFD30MS70FP | Spirit Steel Vent Free Stove, IPI, NG | 144 lbs. | \$ | 1,969.00 | Y | | |
| Control Options | | | | | | | |
| EHFRBC | Remote, Battery Receiver/Remote, On/Off | 1 lbs. | \$ | 199.00 | Υ | | |
| EHFRBTC2 | Remote, Battery Receiver/Remote, Thermostat | 1 lbs. | \$ | 254.00 | Υ | | |
| EHFREC | Remote, Electric Receiver/Battery Remote, On/Off | 1 lbs. | \$ | 194.00 | N | | |
| EHFRBTPS | Remote, Battery Receiver/Remote, TouchScreen, Programmable | 1 lbs. | \$ | 329.00 | N | | |
| EHFWS1 | Wall Switch, On/Off | 1 lbs. | \$ | 32.00 | N | | |
| EHTMV | Wall Thermostat, Reed Switch | 2 lbs. | \$ | 45.00 | N | | |
| EHTRW | Wall Thermostat, Wireless | 2 lbs. | \$ | 249.00 | N | | |
| Variable Remote | for IPI | | | | | | |
| EHRVKN | Remote, Variable Flame Kit, NG (Includes Stepper Motor, Thermostat Remote and Wiring) | 5 lbs. | \$ | 344.00 | Y | | |
| EHRVKP | Remote, Variable Flame Kit, LP (Includes Stepper Motor, Thermostat Remote and Wiring) | 5 lbs. | \$ | 344.00 | N | | |
| EHRCK20 | Replacement Control Cover (Required for RVKN/P) | 3 lbs. | \$ | 124.00 | N | | |
| Accessories | | | | | | | |
| EHCIB3 | Blower, Auto, Variable-Speed | 8 lbs. | \$ | 404.00 | N | | |
| EHGF24 | Flex Gas Line, 24-in. Stainless Steel | 1 lbs. | \$ | 40.00 | N | | |

Empire Wood Stove

Index



Gateway Series 1700 Wood Stove

EPA 2020 Certified ~ Heating Area 500-1,800 Sq. Ft. ~ 65,000 BTU's ~ Max Log Length 18" ~ 1.9 Cu. Ft. Firebox ~ 29 1/2"H x 24 1/8"W x 18 3/4"D

Most Common Package

Retail

Gateway Series 1700 Wood Stove, Black Door Overlay and Pedestal (AGWB17FS,

\$2,475.00

AGWD1BL and AGWP1BL)

| Item Code | Item Name | Ship Weight | Re | etail Price | Stocked |
|---------------------|---|-------------|----|-------------|---------|
| Body | | | | | |
| AGWB17FS | Freestanding Wood Stove, 1.9 Cu. Ft. Firebox, Metallic Black | 318 lbs. | \$ | 2,009.00 | Υ |
| Door Overlay | Options (Choose 1) | | | | |
| Black door inclu | ided, but requires an overlay option below | | | | |
| AGWD1BL | Black Door Overlay | 2 lbs. | \$ | 67.00 | Y |
| AGWD1NB | Nickel Door Overlay | 2 lbs. | \$ | 254.00 | Υ |
| Base Options | s (Choose 1) | | | | |
| AGWP1BL | Pedestal w/Ash Drawer | 38 lbs. | \$ | 399.00 | Y |
| AGWLS1BL | Black Straight Legs w/Ash Drawer | 55 lbs. | \$ | 479.00 | Υ |
| AGWLS1NB | Nickel Straight Legs w/Ash Drawer | 55 lbs. | \$ | 784.00 | Υ |
| AGWLQ1BL | Black Queen Anne Legs w/Ash Drawer | 44 lbs. | \$ | 449.00 | Υ |
| AGWLQ1NB | Nickel Queen Anne Legs w/Ash Drawer | 42 lbs. | \$ | 744.00 | Υ |
| Accessories | | | | | |
| AGWT1BL | Step Top Add-On | 20 lbs. | \$ | 199.00 | Y |
| AGWB1V | Blower, Variable Speed (Thermodisc Kit Required for Fan Automation) | 7 lbs. | \$ | 319.00 | Υ |
| AGWT1QC | Thermodisc Kit, Quick Disconnect | 1.3 lbs. | \$ | 92.00 | Υ |
| AGWBS1BL | Fire Screen | 5.5 lbs. | \$ | 174.00 | Y |
| AGWA1L | Fresh Air Kit for Leg Model | 9 lbs. | \$ | 209.00 | Υ |
| AGWA5PD | Fresh Air Kit for Pedestal Model | 2.5 lbs. | \$ | 119.00 | Υ |

Empire Wood Stove



| | | | | 010 | V L |
|--------------------|--|----------------|------|---------------|------------------|
| Gateway | y Series 2300 Wood Stove | | | | |
| EPA 2020 Cer | tified $^{\sim}$ Heating Area 500-2,100 Sq. Ft. $^{\sim}$ 75,000 BTU's $^{\sim}$ Max 1/4"H x 26 1/4"W x 20 7/8"D | Log Length 20" | ~ 2. | 4 Cu. Ft. Fir | ebox ~ 32 |
| Most Comm | on Package | | | | Retail |
| Gateway Serie | s 2300 Wood Stove, Black Door Overlay and Pedestal (AGWE | 323FS, | | | \$3,225.00 |
| AGWD2BL and | I AGWP2BL) | | | | 33,223.00 |
| | | | | | |
| Item Code | Item Name | Ship Weight | R | etail Price | Stocked |
| Body | | | | | |
| AGWB23FS | Freestanding Wood Stove, 2.4 Cu. Ft. Firebox, Metallic Black | 376 lbs. | \$ | 2,729.00 | Y |
| Door Overla | y Options (Choose 1) | | | | |
| Black door inc | uded, but requires an overlay option below | | | | |
| AGWD2BL | Black Door Overlay | 2.5 lbs. | \$ | 67.00 | Υ |
| AGWD2NB | Nickel Door Overlay | 2.5 lbs. | \$ | 259.00 | Υ |
| Base Option | s (Choose 1) | | | | |
| AGWP2BL | Pedestal w/Ash Drawer | 47 lbs. | \$ | 429.00 | Υ |
| AGWLS2BL | Black Straight Legs w/Ash Drawer | 58 lbs. | \$ | 479.00 | Υ |
| AGWLS2NB | Nickel Straight Legs w/Ash Drawer | 58 lbs. | \$ | 784.00 | Υ |
| AGWLQ2BL | Black Queen Anne Legs w/Ash Drawer | 47 lbs. | \$ | 459.00 | Υ |
| AGWLQ2NB | Nickel Queen Anne Legs w/Ash Drawer | 46 lbs. | \$ | 764.00 | Υ |
| Accessories | | | | | |
| AGWT2BL | Step Top Add-On | 21.5 lbs. | \$ | 234.00 | Υ |
| AGWB1V | Blower, Variable Speed (Thermodisc Kit Required for Fan Automation) | 7 lbs. | \$ | 319.00 | Y |
| AGWT1QC | Thermodisc Kit, Quick Connect | 1.3 lbs. | \$ | 92.00 | Υ |
| AGWBS2BL | Fire Screen | 5.7 lbs. | \$ | 189.00 | Υ |
| AGWA2L | Fresh Air Kit for Leg Model | 10 lbs. | \$ | 209.00 | Υ |
| | | | | | |

2.5 lbs.

\$

119.00

AGWA5PD

Fresh Air Kit for Pedestal Model

Fireplaces, Inserts & Stoves

Empire Wood Stove



800

Gateway Series 3500 Wood Stove

EPA 2020 Certified ~ Heating Area 1,000-2,700 Sq. Ft. ~ 110,000 BTU's ~ Max Log Length 22" ~ 3.5 Cu. Ft. Firebox ~ 34"H x 28 1/8"W x 24 5/8"D

Most Common Package

Retail

Gateway Series 3500 Wood Stove, Black Door Overlay and Pedestal (AGWB35FS, AGWD3BL and AGWP3BL)

\$3,635.00

| Item Code | Item Name | Ship Weight | Re | etail Price | Stocked |
|---------------------|---|-------------|----|-------------|---------|
| Body | | | | | |
| AGWB35FS | Freestanding Wood Stove, 3.5 Cu. Ft. Firebox, Metallic | 466 lbs. | \$ | 3,119.00 | Y |
| AGVVB3313 | Black | 400 103. | ٧ | 3,113.00 | ' |
| Door Overlay | Options (Choose 1) | | | | |
| Black door inclu | ded, but requires an overlay option below | | | | |
| AGWD3BL | Black Door Overlay | 2 lbs. | \$ | 67.00 | Υ |
| AGWD3NB | Nickel Door Overlay | 2 lbs. | \$ | 264.00 | Υ |
| Base Options | (Choose 1) | | | | |
| AGWP3BL | Pedestal w/Ash Drawer | 56 lbs. | \$ | 449.00 | Υ |
| AGWLS3BL | Black Straight Legs w/Ash Drawer | 59 lbs. | \$ | 479.00 | Υ |
| AGWLS3NB | Nickel Straight Legs w/Ash Drawer | 58 lbs. | \$ | 784.00 | Υ |
| AGWLQ3BL | Black Queen Anne Legs w/Ash Drawer | 49 lbs. | \$ | 459.00 | Υ |
| AGWLQ3NB | Nickel Queen Anne Legs w/Ash Drawer | 47 lbs. | \$ | 764.00 | Υ |
| Accessories | | | | | |
| AGWT3BL | Step Top | 27 lbs. | \$ | 284.00 | Υ |
| AGWB1V | Blower, Variable Speed (Thermodisc Kit Required for Fan | 7 lbs. | \$ | 319.00 | Υ |
| AGVVBIV | Automation) | 7 103. | ٧ | 319.00 | ' |
| AGWT1QC | Thermodisc Kit, Quick Connect | 1.3 lbs. | \$ | 92.00 | Y |
| AGWBS3BL | Fire Screen | 10 lbs. | \$ | 209.00 | Y |
| AGWA5PD | Fresh Air Kit for Pedestal Model | 2.5 lbs. | \$ | 119.00 | Υ |

Empire Wood Insert

AGWBS1BL

Fire Screen



\$

174.00

Υ

5.5 lbs.

| Archway | Series 1700 Wood Insert | | | | | | |
|---|---|-------------|----|-------------|------------|--|--|
| EPA 2020 Ce | EPA 2020 Certified ~ Heating Area 500-1,800 Sq. Ft. ~ 65,000 BTU's ~ Max Log Length 18" ~ 1.9 Cu. Ft. Firebox ~ Includes Blower ~ Min. Fireplace 21 1/2"H x 27 1/2"W x 12 5/8"D | | | | | | |
| Most Comm | on Package | | | | Retail | | |
| Archway Series 1700 Wood Insert, Black Door Overlay and 29" x 44" Surround (AGWB17IN, AGWD1BL and AGWS1744BL) \$ | | | | | \$2,905.00 | | |
| | | | | | | | |
| Item Code | Item Name | Ship Weight | R | etail Price | Stocked | | |
| Body | | | | | | | |
| AGWB17IN | Wood Insert, 1.9 Cu. Ft. Firebox, Metallic Black | 365 lbs. | \$ | 2,689.00 | Υ | | |
| Door Overlay | y Options (Choose 1) | | | | | | |
| Black door incl | uded, but requires an overlay option below | | | | | | |
| AGWD1BL | Black Door Overlay | 2 lbs. | \$ | 67.00 | Υ | | |
| AGWD1NB | Nickel Door Overlay | 2 lbs. | \$ | 254.00 | Υ | | |
| Surround Op | tions (Choose 1) | | | | | | |
| AGWS1744BL | Surround - 29" x 44" | 11 lbs. | \$ | 149.00 | Υ | | |
| AGWS1750BL | Surround - 32" x 50" | 15 lbs. | \$ | 169.00 | Υ | | |
| Accessories | | | | | | | |
| AGWA5IN | Fresh Air Kit | 2 lbs. | \$ | 81.00 | Υ | | |

600

Fireplaces, Inserts & Stoves

Empire Wood Insert



| Archway | V Series | 2300 W | /ood | Insert |
|---------|-----------------|--------|------|--------|
| | | | | |

EPA 2020 Certified ~ Heating Area 500-2,100 Sq. Ft. ~ 75,000 BTU's ~ Max Log Length 20" ~ 2.4 Cu. Ft. Firebox ~ Includes Blower ~ Min. Fireplace 24"H x 29 1/2"W x 19"D

Most Common Package

Retail

Archway Series 2300 Wood Insert, Black Door Overlay and 29" x 44" Surround (AGWB23IN, AGWD2BL and AGWS2344BL)

\$3,330.00

| Item Code | Item Name | Ship Weight | Re | etail Price | Stocked |
|---------------------|---|-------------|----|-------------|---------|
| Body | | | | | |
| AGWB23IN | Wood Insert, 2.4 Cu. Ft. Firebox, Metallic Black | 439 lbs. | \$ | 3,109.00 | Υ |
| Door Overlay | Options (Choose 1) | | | | |
| Black door inclu | ded, but requires an overlay option below | | | | |
| AGWD2BL | Black Door Overlay | 2.5 lbs. | \$ | 67.00 | Υ |
| AGWD2NB | Nickel Door Overlay | 2.5 lbs. | \$ | 259.00 | Υ |
| Surround Opt | ions (Choose 1) | | | | |
| AGWS2344BL | Surround - 29" x 44" | 11 lbs. | \$ | 154.00 | Υ |
| AGWS2350BL | Surround - 32" x 50" | 14 lbs. | \$ | 169.00 | Υ |
| AGWS2350TBL | Surround - Cuttable - 32" x 50" (2300 Model Only) | 19 lbs. | \$ | 179.00 | Υ |
| Accessories | | | | | |
| AGWA5IN | Fresh Air Kit | 2 lbs. | \$ | 81.00 | Υ |
| AGWBS1BL | Fire Screen | 5.5 lbs. | \$ | 174.00 | Υ |

Empire Wood Fireplace



| St. Claire | e 3000 Fireplace | | | | |
|--------------------------------|---|-------------|----|-------------------|------------|
| EPA 2020 Cert | tified ~ Heating Area 750 - 2,500 Sq. Ft. ~ 3 Cu. Ft. Firebox ~ 3 9-Hour Burn Time ~ 6" Flue ~ Max. 18" Log Length | | | 4"D ~ 80,0 | 00 BTU's ~ |
| Most Comm | on Package | | | | Retail |
| St Clair 3000 F AGWD4BL and | ireplace, Black Door Overlay and Traditional Faceplate (AGW d AGWF4TBL) | /B30FP, | | | \$5,157.00 |
| | | | | | |
| Item Code | Item Name | Ship Weight | Re | etail Price | Stocked |
| Body | | | | | |
| AGWB30FP | St Clair 3000 Fireplace with Blower, Metallic Black | 575 lbs. | \$ | 4,499.00 | TBD |
| Door Overla | y Options (Choose 1) | | | | |
| Black door inc | luded, but requires an overlay option below | | | | |
| AGWD4BL | Door Overlay, Black | 3 lbs. | \$ | 139.00 | TBD |
| AGWD4NB | Door Overlay, Nickel | 3 lbs. | \$ | 389.00 | TBD |
| Faceplate O | ptions (Required) | | | | |
| AGWF4TBL | Traditional Faceplate | 31 lbs. | \$ | 519.00 | TBD |
| Accessories | | | | | |
| AGWBS4BL | Firescreen, Black | 7 lbs. | \$ | 199.00 | TBD |
| AGWB2FA | Forced Air Distribution Kit | 18 lbs. | \$ | 719.00 | TBD |
| AGWB2G | Gravity Air Distribution Kit | 12 lbs. | \$ | 459.00 | TBD |
| AGWA4FP | Fresh Air Kit - 5" | 3 lbs. | \$ | 199.00 | TBD |

Fireplaces, Inserts & Stoves

Empire Wood Fireplace



St. Claire 4300 Fireplace

EPA 2020 Certified $^\sim$ Heating Area 1,000 - 2,800 Sq. Ft. $^\sim$ 4.28 Cu. Ft. Firebox $^\sim$ 49 1/2"H x 38"W x 27"D $^\sim$ 95,000 BTU's $^\sim$ 10-Hour Burn Time $^\sim$ 8" Flue $^\sim$ Max. 25" Log Length $^\sim$ Includes Blower

Most Common Package

Retail

St Clair 4300 Fireplace, Black Door Overlay, Traditional Faceplate and Classic Brick Refractory (AGWB43FP, AGWD5BL, AGWF5TBL and AGWR5C)

\$7,131.00

| Item Code | Item Name | Ship Weight | Re | etail Price | Stocked |
|-----------------|---|-------------|----|-------------|---------|
| Body | | | | | |
| AGWB43FP | St Clair 4300 Fireplace with Blower, Metallic Black | 545 lbs. | \$ | 5,429.00 | TBD |
| Door Overlay | y Options (Choose 1) | | | | |
| Black door incl | uded, but requires an overlay option below | | | | |
| AGWD5BL | Door Overlay, Black | 4 lbs. | \$ | 199.00 | TBD |
| AGWD5NB | Door Overlay, Nickel | 4 lbs. | \$ | 449.00 | TBD |
| Faceplate Op | otions (Required) | | | | |
| AGWF5TBL | Traditional Faceplate | 40 lbs. | \$ | 779.00 | TBD |
| Refractory O | ptions (Required) | | | | |
| AGWR5C | Classic Brick Refractory | 132 lbs. | \$ | 724.00 | TBD |
| Accessories | | | | | |
| AGWB2FA | Forced Air Distribution Kit | 18 lbs. | \$ | 719.00 | TBD |
| AGWB2WG | Gravity Air Distribution Kit | 12 lbs. | \$ | 344.00 | TBD |
| AGWA5FP | Fresh Air Kit - 5" | 3 lbs. | \$ | 199.00 | TBD |

Section 800

| Page Number | Vendor | Product | Sold Regionally | Publish Date |
|----------------|--|--|--------------------|-----------------|
| 801-802 | Forrest Paint | Appliance Paint, Hi-Temp | 1 | 04/24 |
| 802-803 | Forrest Paint | Appliance Paint, Gas-Vent | 1 | 04/24 |
| 803-804 | Forrest Paint | Appliance Paint, Pellet Vent & Chimney | 1 | 04/24 |
| 804-805 | Forrest Paint | Paint Accessories & Cleaners | 1 | 04/24 |
| 806 | Meeco | Cleaners, Paints, Polishes & Firestarters | 1 | 06/23 |
| 807 | Meeco | Gasket, Cement & Silicone Sealants | 1 | 06/23 |
| 808-810 | Meeco | Thermometers, Ash Cleanup, Glass, Rope & Tape | 1 | 06/23 |
| 810-811 | Meeco | Brushes & Rods | 1 | 06/23 |
| 812 | Condar Products | Thermometers & Draft Matches | | 08/24 |
| 813 | Condar Products | Combustors & Air Supply Ventilator | | 08/24 |
| 814 | HY-C | Stoveboard & Wall Spacing Kit | | 04/24 |
| 814 | Permachink | Mortar Sealant | | 01/16 |
| 814 | Flitz | Metal Polish | | 12/10 |
| 815 | Speedy White | Hearth & Stove Cleaner | | 11/21 |
| 815 | Forrest Paint | Gasket, Door & Window Sealants | 1 | 04/24 |
| 816 | AES | Gasket Spools | | 01/24 |
| 816-817 | Rutland | Gasket Spools and Cement | 1 | 05/24 |
| 818-820 | Rutland | Maintenance Products & Firestarters | 1 | 05/24 |
| 821-824 | Rutland | Chimney Brushes & Accessories | 1 | 05/24 |
| 824 | Sooteater (HY-C) | Sooteater Chimney Cleaning & Accessories | | 04/24 |
| 825-826 | Saver Systems LIMITED TO STOCK ON HAND | Chimney Maintenance Supplies | | 02/22 |
| 827-828 | Skytech | Remote Controls | | 02/23 |
| 828-829 | Skytech | Display, Accessories & Gas Log Valve Kits | | 02/23 |
| 830 | Flame Tec | Controls and Receivers | | 08/20 |
| 831-832 | Robertshaw | Thermostats, Thermocouples & Connectors | | 08/24 |
| 833-834 | SIT | Gas Regulators & Controls | | 03/24 |
| 835 | TIF, Dwyer & Ritchie | Service Products & Testing Equipment | | 01/23 |
| 836-837 | AES Service Products | Installation Screws, Drill Bits, & Rivets | | 01/23 |
| 838 | Malco Tools LIMITED TO STOCK ON HAND | Installation Tools | | 08/22 |
| Continued o | n next page | | | |

For same day shipping, place order by: 1pm (CO), 2pm (CA, WA) and 11am (MN, TX). Give us a call at 1-800-682-9722

Associated Energy Systems - Serving you with distribution centers in: Kent, WA | West Sacramento, CA | Denver, CO | Dallas, TX | Rogers, MN

Section 800

| Page Number | Vendor | Product | Sold Regionally | Publish Date |
|----------------|----------|-----------------------------------|--------------------|-----------------|
| 839-841 | Enervex | Chimney Fans & Adapters | | 01/25 |
| 842 | Skamol | Skamolex Liner Replacement Panels | 1 | 02/22 |
| 843-845 | Greenfan | Replacement Fireplace Fans | | 01/22 |

Or by visiting...



































Maintenance, Installation & Testing Equipment

500

Forrest Paint

Stove Bright Products



| Forrest Pa | int - Stove Bright Products | | | | |
|----------------------|--|--------------------|-------------------|------------------|---------|
| | | | | | |
| Item Code | Item Name | UPC Code | Ship Weight | Retail Price | Stocked |
| High-Temperat | ure Appliance Spray Paint (1200°F) | | | | |
| Easy, fas | t-drying, rust and scratch resistant. Silicone formula retai | ns color with ext | ended exposure | e to 1200°F. Sto | ve |
| | Bright Paint is used by many of the leading stove manufa | cturers as their f | actory finish. 12 | 2 oz. can. | |
| FP1990 | Satin Black | 31956119904 | 1.17 lbs. | \$ 19.99 | Y |
| FP6304 | Flat Black | 31956163044 | 1.17 lbs. | \$ 19.99 | Y |
| FP6302 | Gold | 31956163020 | 1.17 lbs. | \$ 26.99 | N |
| FP6306 | Hi-Temp Primer | 31956163068 | 1.17 lbs. | \$ 23.79 | Y |
| FP1A262H227 | Gas Firebox Paint | 31956512088 | 1.17 lbs. | \$ 22.19 | Υ |
| FP1A262H209A1 | Travis Industries Metallic Black | Unavailable | 1.17 lbs. | TBD | Y |
| Brown Tones | | | | | |
| FP6283 | Almond | 31956162832 | 1.17 lbs. | \$ 23.79 | Y |
| FP6307 | Sand | 31956163075 | 1.17 lbs. | \$ 23.79 | Y |
| FP6159 | Metallic Brown | 31956161590 | 1.17 lbs. | \$ 21.19 | Y |
| FP6192 | Russet | 31956161927 | 1.17 lbs. | \$ 23.79 | Y |
| FP6195 | Mahogany Metallic | 31956161958 | 1.17 lbs. | \$ 21.19 | Y |
| FP6199 | Redwood | 31956161996 | 1.17 lbs. | \$ 21.19 | Υ |
| FP6230 | Goldenfire Brown | 31956162306 | 1.17 lbs. | \$ 21.19 | Y |
| FP6298 | Rich Brown | 31956162986 | 1.17 lbs. | \$ 21.19 | Υ |
| FP6310 | Bark Brown | 31956163105 | 1.17 lbs. | \$ 23.79 | Υ |
| FP6311 | Honey-Glo Brown | 31956163112 | 1.17 lbs. | \$ 21.19 | Υ |
| FP6324 | Sunset | 31956044787 | 1.17 lbs. | \$ 21.19 | Υ |
| FP6325 | Surf Sand | 31956044794 | 1.17 lbs. | \$ 21.19 | Y |
| FP6224 | Adobe Tan | 31956162245 | N/A | \$ 21.19 | Y |
| Black Tones | | | | | |
| FP6201 | Charcoal/Travis New Iron | 31956162016 | 1.17 lbs. | \$ 21.19 | Y |
| FP6193 | Gray Metallic | 31956161934 | 1.17 lbs. | \$ 21.19 | Y |
| FP6309 | Metallic Black | 31956163099 | 1.17 lbs. | \$ 21.19 | Υ |
| FP6265 | Silver | 31956162658 | 1.17 lbs. | \$ 23.79 | Υ |
| Blue Tones | | | | | |
| FP6194 | Sky Blue | 31956161941 | 1.17 lbs. | \$ 23.79 | Y |
| FP6196 | Blue Metallic | 31956318031 | 1.17 lbs. | \$ 23.79 | Y |
| FP6318 | Patriot Blue | 31956163181 | 1.17 lbs. | \$ 21.19 | Y |
| Metal Tones | | | | | |
| FP6320 | Copper | 31956044800 | 1.17 lbs. | \$ 23.79 | Y |
| FP6321 | Pewter | 31956044763 | 1.17 lbs. | \$ 21.19 | Y |
| FP6332 | Bronze | 31956320553 | 1.17 lbs. | \$ 23.79 | Y |
| Green Tones | · | | | | |
| FP6197 | Moss Green | 31956161972 | 1.17 lbs. | \$ 23.79 | Υ |
| FP6198 | Forest Green | 31956161989 | 1.17 lbs. | \$ 23.79 | Y |
| 5156 | i orest oreen | 31330101303 | 1.17 103. | y 23.73 | |

Forrest Paint

Stove Bright Products



Forrest Paint - Stove Bright Products Item Code **Item Name UPC Code Ship Weight Retail Price** Stocked **Green Tones** FP6223 **Emerald Green** 1.17 lbs. 23.79 31956162238 FP6327 Green Illusion 31956044770 1.17 lbs. \$ 23.79 Υ **Red Tones** FP6313 31956163136 1.17 lbs. 23.79 Mauve Υ FP6319 Mojave Red 1.17 lbs. \$ 21.19 31956163198 FP6329 Shimmering Rose 31956044756 1.17 lbs. \$ 23.79 Υ FP6224 Adobe Tan N/A \$ 21.19 Υ 31956162245 **High-Temperature Brush-On Paint** Stove Bright High-Temp Paint (1200°F) is available in Pint and Quart sizes as listed below. Sold in case quantities only. ~ Special Order Only ~ UPS SHIPMENTS MUST COME FACTORY DIRECT, HAZARDOUS FEES APPLY. Satin Black FP62M290PL 31956612900 1.17 lbs. \$ 29.79 FP62M290QL Satin Black 31956622909 1.17 lbs. \$ 45.19 Υ FP62M209PL Metallic Black 31956612092 1.17 lbs. \$ 31.19 Υ FP62M209QL Metallic Black 1.17 lbs. \$ 47.19 Ν Unavailable \$ FP62M201PL Charcoal 31956612016 1.17 lbs. 31.79 Ν FP62M201QL Charcoal 31956622015 48.99 Ν 1.17 lbs. \$ FP62M059PL Metallic Brown Unavailable 1.17 lbs. \$ 31.79 Ν FP62M059QL Metallic Brown 31956620592 1.17 lbs. \$ 48.99 Υ \$ FP62M830PL Goldenfire Brown Unavailable 1.17 lbs. 31.79 Ν

Gas Vent Stovepipe Paint (250°F)

Goldenfire Brown

FP62M830QL

Forrest's Gas Vent Pipe Paint has been formulated for gloss and color with temperature resistance up to 250°F.

The colors are designed to colorize gas vent pipes to match the porcelain finish on gas stoves in the color indicated on the label.

This is a single step coating. No other top coating for gloss is required. The purpose is to offer an alternative to black or galvanized gas stove vent pipe. 12 oz. can.

Unavailable

1.17 lbs.

\$

47.19

Ν

| Item Code | Itam Nama | UPC Code | Chin Waight | Retail Price | Stocked |
|------------|---|-------------|-------------|--------------|---------|
| | Item Name | OPC Code | Ship Weight | Retail Price | Stocked |
| Enviro | | | | | |
| FP64E200 | (FP1A64E200) Black | 31956402006 | 1.17 lbs. | \$ 22.19 | Υ |
| FP64EN9001 | (FP1A64EN9001) Antique White (Westport) | 31956310059 | 1.17 lbs. | \$ 22.19 | Υ |
| FP64EN9002 | (FP1A64EN9002) Diamond Black (Westport) | Unavailable | 1.17 lbs. | \$ 23.99 | N |
| FP64EN9004 | (FP1A64EN9004) Pearl Gray (Westport) | Unavailable | 1.17 lbs. | \$ 22.19 | Υ |
| FP64EN9005 | (FP1A64EN9005) Wedgwood Blue (Westport) | Unavailable | 1.17 lbs. | \$ 22.19 | N |
| FP64E816 | (FP1A64E816) Antique Chestnut | 31956310042 | 1.17 lbs. | \$ 22.19 | Υ |
| FPI Cast | | | | | |
| FP64E815 | (FP1A64E815) WI Brown | 31956408152 | 1.17 lbs. | \$ 22.19 | Υ |

Forrest Paint Stove Bright Products



| Forrest Pa | int - Stove Bright Products | | | | |
|-----------------------|---------------------------------|-------------|-------------|--------------|---------|
| | | | | | |
| Item Code | Item Name | UPC Code | Ship Weight | Retail Price | Stocked |
| Hearthstone | | | | | |
| FP64EN9583 | (FP1A64EN9583) Seafoam Majolica | 31956495831 | 1.17 lbs. | \$ 22.19 | N |
| Napoleon | | | | | |
| FP64E816 | (FP1A64E816) Majolica Brown | 31956310042 | 1.17 lbs. | \$ 22.19 | Υ |
| Pacific Energy | | | | | |
| FP64E200 | (FP1A64E200) Black | 31956402006 | 1.17 lbs. | \$ 22.19 | Υ |
| Quadrafire Cas | t | | | | |
| FP1A53H115 | Crème | 31956531157 | N/A | \$ 23.99 | N |
| FP64E200 | (FP1A64E200) Black | 31956402006 | 1.17 lbs. | \$ 22.19 | Υ |
| FP64EN9213 | (FP1A64EN9213) Mahogany | 31956492137 | 1.17 lbs. | \$ 22.19 | Υ |
| Travis/Travis B | erkshire | | | | |
| FP1A62H202 | New Iron | 31956162016 | 1.17 lbs. | \$ 19.99 | Υ |
| FP64E816 | (FP1A64E816) Oxford Brown | 31956310042 | 1.17 lbs. | \$ 22.19 | Υ |
| FP64EN9869 | (FP1A64EN9869) Taupe | Unavailable | 1.17 lbs. | \$ 22.19 | N |
| FP64ER90006 | (FP1A64ER90006) Cashmere | 31956317652 | 1.17 lbs. | \$ 22.19 | N |
| FP1A64ER80148 | (FP1A64ER80148) Antique Willow | 31956320126 | 1.17 lbs. | \$ 22.19 | N |
| Vermont Castin | ngs | | | | |
| FP64EN9779 | (FP1A64EN9779) Suede Brown | Unavailable | 1.17 lbs. | \$ 22.19 | Y |
| Waterford | | | | | |
| FP64E815 | (FP1A64E815) Brown | 31956408152 | 1.17 lbs. | \$ 22.19 | Υ |
| FP64EN9779 | (FP1A64EN9779) Suede Brown | Unavailable | 1.17 lbs. | \$ 22.19 | Υ |

Forrest Paint

Stove Bright Products



| Pellet Vent Paint (550°F) Medium temperature paint for use on pellet stove vent pipes. High quality fast drying formula with color stability to 550°F. 12 oz. can. PPIAA53H001 Clear Coat (375°) 31956330013 N/A \$ 23.79 Y Miscellaneous Paints PPIAA54H222 Dura-Vent Black Pipe Touch-Up 31956308551 1.17 lbs. \$ 22.19 Y Chimney and Roof Flashing Paint For exterior use on galvanized, aluminum and steel chimney and roof flashings. Paint is formulated to retain color up to 350°F. 12 oz. each. PPIAA64E204 Teak 31956308162 1.17 lbs. \$ 19.99 Y PPIAA64E206 Charcoal 31956308162 1.17 lbs. \$ 19.99 Y PPIAA64E206 Charcoal 31956308162 1.17 lbs. \$ 19.99 Y PPIAA64E206 Charcoal 31956308165 1.17 lbs. \$ 19.99 Y PPIAA64E305 Terracotta 31956308155 1.17 lbs. \$ 19.99 Y PPIAA64E310 Driftwood 31956308179 1.17 lbs. \$ 19.99 Y PPIAA64E811 Coffee Brown 31956308179 1.17 lbs. \$ 19.99 Y PPIAA64E81 | Forrest Pa | aint - Stove Bright Products | | | | |
|--|----------------------|---|-------------------|-------------------|---------------------------------------|--------------|
| Pellet Vent Paint (550°F) Medium temperature paint for use on pellet stove vent pipes. High quality fast drying formula with color stability to 550°F. 12 oz. can. PP1A53H001 Clear Coat (375°) 3195630013 N/A \$ 23.79 Y Miscellaneous Paints PP1A54H222 Dura-Vent Black Pipe Touch-Up 31956308551 1.17 lbs. \$ 22.19 Y Chimney and Roof Flashing Paint For exterior use on galvanized, aluminum and steel chimney and roof flashings. Paint is formulated to retain color up to 350°F. 12 oz. each. PP1A464E204 Teak 31956308148 1.17 lbs. \$ 19.99 Y PP1A464E206 Charcoal 31956308162 1.17 lbs. \$ 19.99 Y PP1A464E305 Terracotta 31956308155 1.17 lbs. \$ 19.99 Y PP1A464E305 Terracotta 31956308165 1.17 lbs. \$ 19.99 Y PP1A464E300 Driftwood 31956308165 1.17 lbs. \$ 19.99 Y PP1A464E10 Coffee Brown 31956308186 1.17 lbs. \$ 19.99 Y PP1A464E11 Coffee Brown 31956308186 1.17 lbs. \$ 19.99 Y PP1A464E11 Coffee Brown 31956308187 1.17 lbs. \$ 19.99 Y PP1A464E11 Coffee Brown 31956308187 1.17 lbs. \$ 19.99 Y PP1A464E11 Coffee Brown 31956308193 1.17 lbs. \$ 19.99 Y PP1A464E11 Coffee Brown 31956308193 1.17 lbs. \$ 19.99 Y PP1A464E11 Coffee Brown 31956308193 1.17 lbs. \$ 19.99 Y PP1A464E11 Coffee Brown 31956308193 1.17 lbs. \$ 19.99 Y PP1A464E11 Coffee Brown 31956308193 1.17 lbs. \$ 19.99 Y PP1A464E11 Coffee Brown 31956308193 1.17 lbs. \$ 19.99 Y PP1A464E11 Coffee Brown 31956308193 1.17 lbs. \$ 19.99 Y PP1A464E11 Coffee Brown 31956308193 1.17 lbs. \$ 19.99 Y PP1A464E11 Coffee Brown 31956308193 1.17 lbs. \$ 19.99 Y PP1A464E11 Coffee Brown 31956308193 1.17 lbs. \$ 19.99 Y PP1A464E11 Coffee Brown 31956308193 1.17 lbs. \$ 19.99 Y PP1A464E11 Coffee Brown 31956308193 1.17 lbs. \$ 19.99 Y PP1A464E11 Coffee Brown 31956308193 1.17 lbs. \$ 19.99 Y PP1A5000008 | Item Code | Item Name | UPC Code | Ship Weight | Retail Price | Stocked |
| Medium temperature paint for use on pellet stove vent pipes. High quality fast drying formula with color stability to 550°F. 12 oz. can. FP1A53H001 Clear Coat (375°) 31956330013 N/A \$ 23.79 Y Miscellaneous Paints FP1A54H222 Dura-Vent Black Pipe Touch-Up 31956308551 1.17 lbs. \$ 22.19 Y Chimney and Roof Flashing Paint For exterior use on galvanized, aluminum and steel chimney and roof flashings. Paint is formulated to retain color up to 350°F. 12 oz. each. FP1A464E204 Teak 31956308162 1.17 lbs. \$ 19.99 Y FP1A464E206 Charcoal 31956308162 1.17 lbs. \$ 19.99 Y FP1A464E206 Charcoal 31956308162 1.17 lbs. \$ 19.99 Y FP1A464E207 Sea Green 31956308162 1.17 lbs. \$ 19.99 Y FP1A464E210 Diritwood 31956308162 1.17 lbs. \$ 19.99 Y FP1A464E210 Diritwood 31956308163 1.17 lbs. \$ 19.99 Y FP1A464E210 Diritwood 31956308193 1.17 lbs. \$ 19.99 Y FP1A464E210 Diritwood 31956308193 1.17 lbs. \$ 19.99 Y FP1A464E210 Trigger Spray Handle 38965116504 N/A \$ 6.79 N FP1A464E210 Trigger Spray Handle 38965116504 N/A \$ 1.29 Y FP1A464E210 Trigger Spray Handle 38965116504 N/A \$ 1.29 Y FP1A4604E210 Paint-Prep Degreaser Solvent, 12.02. Aerosol 31956800017 13 lbs. \$ 1.579 Y Multi-purpose cleaner for use prior to painting or priming to clean surface of dirt and oils. FF1E454TEE An alcohol based material, formulated in a highly flammable gel so it stays where you put it. For use in pellet, coal or woodburning stoves, fireplaces, barbecues or campfires. This firestarter can be used inside or outside the house. Does NOT contain methyl alcohol. Doesn't produce toxic gases and won't affect catalytic converter. FP80M400B32 Gelled Firestarter, 16 oz. 31956804084 1 lbs. \$ 18.79 Y FP80M400B32 Gelled Firestarter, 30 oz. 31956804084 1 lbs. \$ 18.99 Y FP80M400B33 Gelled Firestarter, 6 oz. 31956804084 1 lbs. \$ 18.99 Y FP80M400B3 Gelled Firest | | int (550°F) | | | | |
| Miscellaneous Paints PPIA54H222 Dura-Vent Black Pipe Touch-Up 31956308551 1.17 lbs. \$ 22.19 Y | | erature paint for use on pellet stove vent pipes. High qualit | y fast drying for | mula with color | stability to 550 | °F. 12 oz. |
| PF1A46H222 Dura-Vent Black Pipe Touch-Up 31956308551 1.17 lbs. \$ 22.19 Y | FP1A53H001 | Clear Coat (375°) | 31956530013 | N/A | \$ 23.79 | Υ |
| FP1A464E204 Teak 31956308148 1.17 lbs. \$ 19.99 Y FP1A464E206 Charcoal 31956308162 1.17 lbs. \$ 19.99 Y FP1A464E206 Charcoal 31956308155 1.17 lbs. \$ 19.99 Y FP1A464E200 Sea Green 31956308186 1.17 lbs. \$ 19.99 Y FP1A464E210 Driftwood 31956308179 1.17 lbs. \$ 19.99 Y FP1A464E210 Driftwood 31956308179 1.17 lbs. \$ 19.99 Y FP1A464E210 Coffee Brown 31956308193 1.17 lbs. \$ 19.99 Y FP1A464E211 Coffee Brown 31956308193 1.17 lbs. \$ 19.99 Y FP1A464E211 Coffee Brown 31956308193 1.17 lbs. \$ 19.99 Y FP1A464E211 Coffee Brown 31956308193 1.17 lbs. \$ 19.99 Y FP1A464E211 Coffee Brown 31956308193 1.17 lbs. \$ 19.99 Y FP1A464E210 Coffee Brown 31956308193 1.17 lbs. \$ 19.99 Y FP1A464E210 Coffee Brown 31956308193 1.17 lbs. \$ 19.99 Y FP1A464E210 Coffee Brown 31956308193 1.17 lbs. \$ 19.99 Y FP1A464E210 Coffee Brown 31956308193 1.17 lbs. \$ 19.99 Y FP1A464E210 Coffee Brown 31956308193 1.17 lbs. \$ 19.99 Y FP1A464E210 Coffee Brown 31956308193 1.17 lbs. \$ 19.99 Y FP1A464E210 Coffee Brown 31956308193 1.17 lbs. \$ 19.99 Y FP1A464E210 Coffee Brown 31956308193 1.17 lbs. \$ 19.99 Y FP1A464E210 Coffee Brown 31956308193 1.17 lbs. \$ 19.99 Y FP1A464E210 Coffee Brown 31956308193 1.17 lbs. \$ 10.99 Y FP1A464E210 Coffee Brown 31956308193 1.17 lbs. \$ 10.99 Y FP1A464E210 Coffee Brown 31956308193 1.17 lbs. \$ 10.99 Y FP1A464E210 Coffee Brown 31956308193 1.17 lbs. \$ 10.99 Y FP1A464E210 Coffee Brown 3195630819 1.17 lbs. \$ 10.99 Y FP1A464E210 Coffee Brown 31956308193 1.17 lbs. \$ 10.99 Y FP1A464E210 Coffee Brown 3195630819 1.17 lbs. \$ 10.99 Y FP1A464E210 Coffee Brown 3195630819 1.17 lbs. \$ 10.99 Y FP1A464E210 Coffee Brown 3195630819 1.17 lbs. \$ 10.99 Y FP1A464E210 Coffee Brown 3195630819 1.17 lbs. \$ 10.99 Y FP1A464E210 Coffee Brown 3195630819 1.17 lbs. \$ 10.99 Y FP1A464E210 Coffee Brown 3195630819 1.17 lbs. \$ 10.99 Y FP1A464E210 Coffee Brown 3195630819 1.17 lbs. \$ 10.99 Y FP1A464E210 Coffee Brown 3195630819 1.1 | Miscellaneous | Paints | | | | |
| Paint is formulated to retain color up to 350°F. 12 oz. each. Paint is formulated to retain color up to 350°F. 12 oz. each. PF14A64E204 Teak 31956308148 1.17 lbs. \$ 19.99 Y. PF14A64E206 Charcoal 31956308162 1.17 lbs. \$ 19.99 Y. PF14A64E305 Terracotta 31956308165 1.17 lbs. \$ 19.99 Y. PF14A64E305 Terracotta 31956308155 1.17 lbs. \$ 19.99 N. PF14A64E301 Driftwood 31956308179 1.17 lbs. \$ 19.99 Y. PF14A64E810 Driftwood 31956308179 1.17 lbs. \$ 19.99 Y. PF14A64E811 Coffee Brown 31956308179 1.17 lbs. \$ 19.99 Y. PF14A64E811 Coffee Brown 31956308193 1.17 lbs. \$ 19.99 Y. PF14A64E811 Coffee Brown 31956308193 1.17 lbs. \$ 19.99 Y. PF14A64E811 Coffee Brown 31956308193 1.17 lbs. \$ 19.99 Y. PF14A64E811 Coffee Brown 31956308193 1.17 lbs. \$ 19.99 Y. PF14A64E811 Coffee Brown 31956308193 1.17 lbs. \$ 19.99 Y. PAINT Accessories PFHANDLE Trigger Spray Handle 38965116504 N/A \$ 6.79 N. A pump handle that attaches to aerosol can. Makes application easier and keeps paint off hands. PF14A80Y10 Pint-Prep Degreaser Solvent, 12.0z. Aerosol 31956800017 13 lbs. \$ 15.79 Y. Multi-purpose cleaner for use prior to painting or priming to clean surface of dirt and oils. PF14A80Y10 Paint-Prep Degreaser Solvent, 12.0z. Aerosol 31956800017 13 lbs. \$ 15.79 Y. Multi-purpose cleaner for use prior to painting or priming to clean surface of dirt and oils. PF14B0M400812 Gelled Firestarter, 32 oz. N/A 1 lbs. \$ 18.79 Y. PF80M400832 Gelled Firestarter, 32 oz. N/A 1 lbs. \$ 18.79 Y. PF80M40084 Gelled Firestarter, 8 oz. 31956804046 1 lbs. \$ 18.49 Y. PF80M40086 Gelled Firestarter, 8 oz. 31956804046 1 lbs. \$ 5.79 Y. PF80M40086 Gelled Firestarter, 8 oz. 31956804046 1 lbs. \$ 5.79 Y. PF80M40086 Glass Cleaner is a concentrated liquid specially formulated to cut through baked on carbon and creosote deposits. This spray-on cleaner for tempered glass, porcelain and baked on enamel is a non-streaking formula which will quickly remove layers of smoke stains from your wood, coal or pellet burning stoves. Also, Stove Bright Glass Cleaner is an excellent | FP1A54H222 | Dura-Vent Black Pipe Touch-Up | 31956308551 | 1.17 lbs. | \$ 22.19 | Y |
| Paint is formulated to retain color up to 350°F. 12 oz. each. Paint is formulated to retain color up to 350°F. 12 oz. each. PF14A64E204 Teak 31956308148 1.17 lbs. \$ 19.99 Y. PF14A64E206 Charcoal 31956308162 1.17 lbs. \$ 19.99 Y. PF14A64E305 Terracotta 31956308165 1.17 lbs. \$ 19.99 Y. PF14A64E305 Terracotta 31956308155 1.17 lbs. \$ 19.99 N. PF14A64E301 Driftwood 31956308179 1.17 lbs. \$ 19.99 Y. PF14A64E810 Driftwood 31956308179 1.17 lbs. \$ 19.99 Y. PF14A64E811 Coffee Brown 31956308179 1.17 lbs. \$ 19.99 Y. PF14A64E811 Coffee Brown 31956308193 1.17 lbs. \$ 19.99 Y. PF14A64E811 Coffee Brown 31956308193 1.17 lbs. \$ 19.99 Y. PF14A64E811 Coffee Brown 31956308193 1.17 lbs. \$ 19.99 Y. PF14A64E811 Coffee Brown 31956308193 1.17 lbs. \$ 19.99 Y. PF14A64E811 Coffee Brown 31956308193 1.17 lbs. \$ 19.99 Y. PAINT Accessories PFHANDLE Trigger Spray Handle 38965116504 N/A \$ 6.79 N. A pump handle that attaches to aerosol can. Makes application easier and keeps paint off hands. PF14A80Y10 Pint-Prep Degreaser Solvent, 12.0z. Aerosol 31956800017 13 lbs. \$ 15.79 Y. Multi-purpose cleaner for use prior to painting or priming to clean surface of dirt and oils. PF14A80Y10 Paint-Prep Degreaser Solvent, 12.0z. Aerosol 31956800017 13 lbs. \$ 15.79 Y. Multi-purpose cleaner for use prior to painting or priming to clean surface of dirt and oils. PF14B0M400812 Gelled Firestarter, 32 oz. N/A 1 lbs. \$ 18.79 Y. PF80M400832 Gelled Firestarter, 32 oz. N/A 1 lbs. \$ 18.79 Y. PF80M40084 Gelled Firestarter, 8 oz. 31956804046 1 lbs. \$ 18.49 Y. PF80M40086 Gelled Firestarter, 8 oz. 31956804046 1 lbs. \$ 5.79 Y. PF80M40086 Gelled Firestarter, 8 oz. 31956804046 1 lbs. \$ 5.79 Y. PF80M40086 Glass Cleaner is a concentrated liquid specially formulated to cut through baked on carbon and creosote deposits. This spray-on cleaner for tempered glass, porcelain and baked on enamel is a non-streaking formula which will quickly remove layers of smoke stains from your wood, coal or pellet burning stoves. Also, Stove Bright Glass Cleaner is an excellent | Chimney and | Roof Flashing Paint | | | | |
| FP1A464E305 Charcoal 131956308162 1.17 lbs. \$ 19.99 Y FP1A464E305 Terracotta 31956308155 1.17 lbs. \$ 19.99 N FP1A464E305 Terracotta 31956308186 1.17 lbs. \$ 19.99 N FP1A464E310 Driftwood 31956308186 1.17 lbs. \$ 19.99 Y FP1A464E810 Driftwood 31956308189 1.17 lbs. \$ 19.99 Y FP1A464E810 Driftwood 31956308189 1.17 lbs. \$ 19.99 Y FP1A464E811 Coffee Brown 31956308193 1.17 lbs. \$ 19.99 Y FP1A464E811 Coffee Brown 31956308193 1.17 lbs. \$ 19.99 Y FP1A464E811 Coffee Brown 31956308193 1.17 lbs. \$ 19.99 Y FP1A464E811 Coffee Brown 31956308193 1.17 lbs. \$ 19.99 Y FP1A464E811 Coffee Brown 31956308193 1.17 lbs. \$ 19.99 Y FP1A464E811 Coffee Brown 31956308193 1.17 lbs. \$ 19.99 Y FP1A464E811 Coffee Brown A pump handle that attaches to aerosol can. Makes application easier and keeps paint off hands. FP1A400810 Paint-Prep Degreaser Solvent, 12.02. Aerosol Unavailable N/A \$ 1.29 Y Cleans out dried paint inside inner tube. FP1A80Y010 Paint-Prep Degreaser Solvent, 12.02. Aerosol 31956800017 13 lbs. \$ 15.79 Y Multi-purpose cleaner for use prior to painting or priming to clean surface of dirt and oils. Firestarter An alcohol based material, formulated in a highly flammable gel so it stays where you put it. For use in pellet, coal or woodburning stoves, fireplaces, barbecues or campfires. This firestarter can be used inside or outside the house. Does NOT contain methyl alcohol. Doesn't produce toxic gases and won't affect catalytic converter. FP80M400812 Gelled Firestarter, 22 oz. N/A 11bs. \$ 18.79 Y FP80M40084 Gelled Firestarter, 82 oz. N/A 11bs. \$ 18.79 Y FP80M40084 Gelled Firestarter, 80 oz. 3195680469 1 lbs. \$ 3.89 Y FP80M40084 Gelled Firestarter, 80 oz. 31956804046 1 lbs. \$ 5.79 Y Glass Cleaner Stove Bright Glass Cleaner is a concentrated liquid specially formulated to cut through baked on carbon and creosote deposits. This spray-on cleaner for tempered glass, porcelain and baked on enamel is a non-streaking formula which will quickly remove layers of smoke stains from your wood, coal or pellet burning stoves. Also, Stove Bright Gla | | | | _ | | |
| FP1A464E305 Terracotta 31956308155 1.17 lbs. \$ 19.99 N FP1A464E720 Sea Green 31956308186 1.17 lbs. \$ 19.99 Y FP1A464E810 Driftwood 31956308179 1.17 lbs. \$ 19.99 Y FP1A464E811 Coffee Brown 31956308179 1.17 lbs. \$ 19.99 Y FP1A464E811 Coffee Brown 31956308179 1.17 lbs. \$ 19.99 Y FP1A464E811 Coffee Brown 31956308193 1.17 lbs. \$ 19.99 Y FP1A464E811 Coffee Brown 31956308193 1.17 lbs. \$ 19.99 Y FP1A464E811 Coffee Brown 31956308193 1.17 lbs. \$ 19.99 Y FP1A464E811 Coffee Brown 31956308193 1.17 lbs. \$ 19.99 Y FP1A464E811 Coffee Brown A pump handle that attaches to aerosol can. Makes application easier and keeps paint off hands. FPCLEANTIP Clean-Out Tip Unavailable N/A \$ 0.79 Y Cleans out dried paint inside inner tube. FP1A80Y010 Paint-Prep Degreaser Solvent, 12.02. Aerosol 31956800017 13 lbs. \$ 15.79 Y Multi-purpose cleaner for use prior to painting or priming to clean surface of dirt and oils. Firestarter An alcohol based material, formulated in a highly flammable gel so it stays where you put it. For use in pellet, coal or woodburning stoves, fireplaces, barbecues or campfires. This firestarter can be used inside or outside the house. Does NOT contain methyl alcohol. Doesn't produce toxic gases and won't affect catalytic converter. FP80M400832 Gelled Firestarter, 32 oz. N/A 1 lbs. \$ 18.79 Y FP80M40084 Gelled Firestarter, 6 oz. 31956804084 1 lbs. \$ 12.99 Y FP80M40088 Gelled Firestarter, 8 oz. 31956804084 1 lbs. \$ 3.49 Y Y FP80M40084 Gelled Firestarter, 8 oz. 31956804084 1 lbs. \$ 3.49 Y Y FP80M40084 Gelled Firestarter, 8 oz. 31956804084 1 lbs. \$ 5.79 Y Y FP80M40086 Gelled Firestarter, 8 oz. 31956804084 1 lbs. \$ 5.79 Y Y FP80M40086 Gelled Firestarter, 8 oz. 31956804084 1 lbs. \$ 5.79 Y Y FP80M40086 Gelled Firestarter, 8 oz. 31956804086 1 lbs. \$ 5.79 Y Y FP80M40086 Gelled Firestarter, 8 oz. 31956804086 1 lbs. \$ 5.79 Y Y FP80M40086 Gelled Firestarter, 8 oz. 31956804086 1 lbs. \$ 5.79 Y Y FP80M40086 Gelled Firestarter, 8 oz. 31956804086 1 lbs. \$ 5.79 Y Y FP80M40086 Gelled Firestarter, 8 oz. 31956804086 1 lbs. \$ 5.79 Y Y F | FP1A464E204 | Teak | 31956308148 | 1.17 lbs. | \$ 19.99 | Υ |
| FP1A464E810 Driftwood 31956308186 1.17 lbs. \$ 19.99 Y FP1A464E810 Driftwood 31956308179 1.17 lbs. \$ 19.99 Y FP1A464E810 Coffee Brown 31956308179 1.17 lbs. \$ 19.99 Y FP1A464E811 Coffee Brown 31956308193 1.17 lbs. \$ 19.99 Y FP1A464E811 Coffee Brown 31956308193 1.17 lbs. \$ 19.99 Y FP1A464E811 Coffee Brown 31956308193 1.17 lbs. \$ 19.99 Y FP1A464E811 Coffee Brown 31956308193 1.17 lbs. \$ 19.99 Y FP1A464E811 Coffee Brown 31956308193 1.17 lbs. \$ 19.99 Y FP1A460E81 Colorable Brown State Bro | FP1A464E206 | Charcoal | 31956308162 | 1.17 lbs. | | Υ |
| FP1A464E810 Oriftwood 31956308179 1.17 lbs. \$ 19.99 Y FP1A464E811 Coffee Brown 31956308193 1.17 lbs. \$ 19.99 Y FP1A464E811 Coffee Brown 31956308193 1.17 lbs. \$ 19.99 Y FP1A464E811 Coffee Brown 31956308193 1.17 lbs. \$ 19.99 Y FP1AMDLE Trigger Spray Handle 38965116504 N/A \$ 6.79 N A pump handle that attaches to aerosol can. Makes application easier and keeps paint off hands. FFCLEANTIP Clean-Out Tip Unavailable N/A \$ 1.29 Y Cleans out dried paint inside inner tube. FP1A80Y010 Paint-Prep Degreaser Solvent, 12.02. Aerosol 31956800017 13 lbs. \$ 15.79 Y Multi-purpose cleaner for use prior to painting or priming to clean surface of dirt and oils. Firestarter An alcohol based material, formulated in a highly flammable gel so it stays where you put it. For use in pellet, coal or woodburning stoves, fireplaces, barbecues or campfires. This firestarter can be used inside or outside the house. Does NOT contain methyl alcohol. Doesn't produce toxic gases and won't affect catalytic converter. FP80M400812 Gelled Firestarter, 32 oz. FP80M400813 Gelled Firestarter, 3 oz. JNA 1 lbs. \$ 18.79 Y FP80M40081 Gelled Firestarter, 3 oz. 31956804081 1 lbs. \$ 12.99 Y FP80M40084 Gelled Firestarter, 4 oz. 31956804084 1 lbs. \$ 8.49 Y FP80M40084 Gelled Firestarter, 4 oz. 31956804084 1 lbs. \$ 5.79 Y Glass Cleaner Stove Bright Glass Cleaner is a concentrated liquid specially formulated to cut through baked on carbon and creosote deposits. This spray-on cleaner for tempered glass, porcelain and baked on enamel is a non-streaking formula which will quickly remove layers of smoke stains from your wood, coal or pellet burning stoves. Also, Stove Bright Glass Cleaner is an excellent choice for preparing your wood stove for painting and a good general cleaner. FP03M00316 Thick Glass Cleaner, 16 oz. 31956222055 1.5 lbs. \$ 11.29 Y Gas Appliance Glass Cleaner Stove Bright Gas Stove & Fireplace Glass Cleaner is designed for use on gas appliance glass doors to remove most white deposits the develop. Leaves a film that resists the white build-up during fu | FP1A464E305 | Terracotta | 31956308155 | 1.17 lbs. | | |
| PPIA464E811 Coffee Brown 31956308193 1.17 lbs. \$ 19.99 Y Paint Accessories FPHANDLE Trigger Spray Handle 38965116504 N/A \$ 6.79 N A pump handle that attaches to aerosol can. Makes application easier and keeps paint off hands. FPCLEANTIP Clean-Out Tip Unavailable N/A \$ 1.29 Y Cleans out dried paint inside inner tube. FP1A80Y010 Paint-Prep Degreaser Solvent, 12.02. Aerosol 31956800017 13 lbs. \$ 15.79 Y Multi-purpose cleaner for use prior to painting or priming to clean surface of dirt and oils. Firestarter An alcohol based material, formulated in a highly flammable gel so it stays where you put it. For use in pellet, coal or woodburning stoves, fireplaces, barbecues or campfires. This firestarter can be used inside or outside the house. Does NOT contain methyl alcohol. Doesn't produce toxic gases and won't affect catalytic converter. FP80M400832 Gelled Firestarter, 32 oz. N/A 1 lbs. \$ 18.79 Y FP80M400816 Gelled Firestarter, 4 oz. 31956804169 1 lbs. \$ 12.99 Y FP80M40084 Gelled Firestarter, 8 oz. 31956804169 1 lbs. \$ 8.49 Y FP80M40084 Gelled Firestarter, 4 oz. 3195680406 1 lbs. \$ 5.79 Y Glass Cleaner Stove Bright Glass Cleaner is a concentrated liquid specially formulated to cut through baked on carbon and creosote deposits. This spray-on cleaner for tempered glass, porcelain and baked on enamel is a non-streaking formula which will quickly remove layers of smoke stains from your wood, coal or pellet burning stoves. Also, Stove Bright Glass Cleaner is an excellent choice for preparing your wood stove for painting and a good general cleaner. FP03M00316 Thick Glass Cleaner Stove Bright Gass Stove & Fireplace Glass Cleaner is designed for use on gas appliance glass doors to remove most white deposits the develop. Leaves a film that resists the white build-up during future appliance use. Formulated with a thick, creamy, no scratch consistency that is designed to cling. Apply to glass and allow to stand 3-5 minutes before buffing with a soft cloth to restore clarity Frequent use will prevent hard baked on d | FP1A464E720 | Sea Green | 31956308186 | 1.17 lbs. | | |
| Paint Accessories FPHANDLE Trigger Spray Handle 38965116504 N/A \$ 6.79 N A pump handle that attaches to aerosol can. Makes application easier and keeps paint off hands. FPCLEANTIP Clean-Out Tip Unavailable N/A \$ 1.29 Y Cleans out dried paint inside inner tube. FP1A80Y010 Paint-Prep Degreaser Solvent, 12.0z. Aerosol 31956800017 13 lbs. \$ 15.79 Y Multi-purpose cleaner for use prior to painting or priming to clean surface of dirt and oils. Firestarter An alcohol based material, formulated in a highly flammable gel so it stays where you put it. For use in pellet, coal or woodburning stoves, fireplaces, barbecues or campfires. This firestarter can be used inside or outside the house. Does NOT contain methyl alcohol. Doesn't produce toxic gases and won't affect catalytic converter. FP80M400B32 Gelled Firestarter, 32 oz. N/A 1 lbs. \$ 18.79 Y FP80M400B36 Gelled Firestarter, 36 oz. 31956804169 1 lbs. \$ 12.99 Y FP80M400B4 Gelled Firestarter, 4 oz. 31956804084 1 lbs. \$ 8.49 Y FP80M400B4 Gelled Firestarter, 4 oz. 31956804084 1 lbs. \$ 5.79 Y Glass Cleaner Stove Bright Glass Cleaner is a concentrated liquid specially formulated to cut through baked on carbon and creosote deposits. This spray-on cleaner for tempered glass, porcelain and baked on enamel is a non-streaking formula which will quickly remove layers of smoke stains from your wood, coal or pellet burning stoves. Also, Stove Bright Glass Cleaner is an excellent choice for preparing your wood stove for painting and a good general cleaner. FP03M00316 Thick Glass Cleaner, 16 oz. 31956222055 1.5 lbs. \$ 11.29 Y Gas Appliance Glass Cleaner Stove Bright Gas Stove & Fireplace Glass Cleaner is designed for use on gas appliance glass doors to remove most white deposits the develop. Leaves a film that resists the white build-up during future appliance use. Formulated with a thick, creamy, no scratch consistency that is designed to cling. Apply to glass and allow to stand 3-5 minutes before buffing with a soft cloth to restore clarity Frequent use will prevent h | FP1A464E810 | Driftwood | | 1.17 lbs. | | |
| FPHANDLE Trigger Spray Handle A pump handle that attaches to aerosol can. Makes application easier and keeps paint off hands. FPCLEANTIP Clean-Out Tip Unavailable N/A \$ 1.29 Y Cleans out dried paint inside inner tube. FP1A80Y010 Paint-Prep Degreaser Solvent, 12.0z. Aerosol 31956800017 13 lbs. \$ 15.79 Y Multi-purpose cleaner for use prior to painting or priming to clean surface of dirt and oils. Firestarter An alcohol based material, formulated in a highly flammable gel so it stays where you put it. For use in pellet, coal or woodburning stoves, fireplaces, barbecues or campfires. This firestarter can be used inside or outside the house. Does NOT contain methyl alcohol. Doesn't produce toxic gases and won't affect catalytic converter. FP80M400B32 Gelled Firestarter, 32 oz. N/A 1 lbs. \$ 18.79 Y FP80M400B16 Gelled Firestarter, 16 oz. 31956804084 1 lbs. \$ 12.99 Y FP80M400B4 Gelled Firestarter, 4 oz. 31956804084 1 lbs. \$ 5.79 Y Glass Cleaner Stove Bright Glass Cleaner is a concentrated liquid specially formulated to cut through baked on carbon and creosote deposits. This spray-on cleaner for tempered glass, porcelain and baked on enamel is a non-streaking formula which will quickly remove layers of smoke stains from your wood, coal or pellet burning stoves. Also, Stove Bright Glass Cleaner is an excellent choice for preparing your wood, coal or pellet burning stoves. Also, Stove Bright Glass Cleaner is an excellent choice for preparing your wood stove for painting and a good general cleaner. FP03M00316 Thick Glass Cleaner, 16 oz. 3195622055 1.5 lbs. \$ 11.29 Y Gas Appliance Glass Cleaner, 16 oz. 31956031022 N/A \$ 7.79 Y | FP1A464E811 | Coffee Brown | 31956308193 | 1.17 lbs. | \$ 19.99 | Υ |
| A pump handle that attaches to aerosol can. Makes application easier and keeps paint off hands. FPCLEANTIP Clean-Out Tip Unavailable N/A \$ 1.29 Y Cleans out dried paint inside inner tube. FP1A80Y010 Paint-Prep Degreaser Solvent, 12.0z. Aerosol 31956800017 13 lbs. \$ 15.79 Y Multi-purpose cleaner for use prior to painting or priming to clean surface of dirt and oils. Firestarter An alcohol based material, formulated in a highly flammable gel so it stays where you put it. For use in pellet, coal or woodburning stoves, fireplaces, barbecues or campfires. This firestarter can be used inside or outside the house. Does NOT contain methyl alcohol. Doesn't produce toxic gases and won't affect catalytic converter. FP80M400B32 Gelled Firestarter, 32 oz. N/A 1 lbs. \$ 18.79 Y FP80M400B16 Gelled Firestarter, 16 oz. 31956804169 1 lbs. \$ 12.99 Y FP80M400B8 Gelled Firestarter, 8 oz. 31956804084 1 lbs. \$ 8.49 Y FP80M400B4 Gelled Firestarter, 4 oz. 31956804066 1 lbs. \$ 5.79 Y Glass Cleaner Stove Bright Glass Cleaner is a concentrated liquid specially formulated to cut through baked on carbon and creosote deposits. This spray-on cleaner for tempered glass, porcelain and baked on enamel is a non-streaking formula which will quickly remove layers of smoke stains from your wood, coal or pellet burning stoves. Also, Stove Bright Glass Cleaner is an excellent choice for preparing your wood stove for painting and a good general cleaner. FP03M00316 Thick Glass Cleaner, 16 oz. 31956222055 1.5 lbs. \$ 11.29 Y Gas Appliance Glass Cleaner Stove Bright Gas Stove & Fireplace Glass Cleaner is designed for use on gas appliance glass doors to remove most white deposits the develop. Leaves a film that resists the white build-up during future appliance use. Formulated with a thick, creamy, no scratch consistency that is designed to cling. Apply to glass and allow to stand 3-5 minutes before buffing with a soft cloth to restore clarity Frequent use will pr | Paint Accesso | ries | | | | |
| Clean-Out Tip Clean-Out Tip Cleans out dried paint inside inner tube. FP1A80Y010 Paint-Prep Degreaser Solvent, 12.0z. Aerosol 31956800017 13 lbs. \$ 15.79 Y Multi-purpose cleaner for use prior to painting or priming to clean surface of dirt and oils. Firestarter An alcohol based material, formulated in a highly flammable gel so it stays where you put it. For use in pellet, coal or woodburning stoves, fireplaces, barbecues or campfires. This firestarter can be used inside or outside the house. Does NOT contain methyl alcohol. Doesn't produce toxic gases and won't affect catalytic converter. FP80M400B32 Gelled Firestarter, 32 oz. N/A 1 lbs. \$ 18.79 Y FP80M400B16 Gelled Firestarter, 16 oz. 31956804169 1 lbs. \$ 12.99 Y FP80M400B8 Gelled Firestarter, 8 oz. 31956804169 1 lbs. \$ 12.99 Y FP80M400B4 Gelled Firestarter, 4 oz. 31956804064 1 lbs. \$ 5.79 Y Glass Cleaner Stove Bright Glass Cleaner is a concentrated liquid specially formulated to cut through baked on carbon and creosote deposits. This spray-on cleaner for tempered glass, porcelain and baked on enamel is a non-streaking formula which will quickly remove layers of smoke stains from your wood, coal or pellet burning stoves. Also, Stove Bright Glass Cleaner is an excellent choice for preparing your wood stove for painting and a good general cleaner. FP03M00316 Thick Glass Cleaner, 16 oz. 31956222055 1.5 lbs. \$ 11.29 Y Gas Appliance Glass Cleaner Stove Bright Gas Stove & Fireplace Glass Cleaner is designed for use on gas appliance glass doors to remove most white deposits the develop. Leaves a film that resists the white build-up during future appliance use. Formulated with a thick, creamy, no scratch consistency that is designed to cling. Apply to glass and allow to stand 3-5 minutes before buffing with a soft cloth to restore clarity Frequent use will prevent hard baked on deposits. Always wear rubber gloves before applying or removing. Immediately discard al cleaning rags and newspaper into the garbage. Glass must be free of all cleaning agent materials | FPHANDLE | | | | | N |
| Cleans out dried paint inside inner tube. FP1A80Y010 Paint-Prep Degreaser Solvent, 12.oz. Aerosol 31956800017 13 lbs. \$ 15.79 Y Multi-purpose cleaner for use prior to painting or priming to clean surface of dirt and oils. Firestarter An alcohol based material, formulated in a highly flammable gel so it stays where you put it. For use in pellet, coal or woodburning stoves, fireplaces, barbecues or campfires. This firestarter can be used inside or outside the house. Does NOT contain methyl alcohol. Doesn't produce toxic gases and won't affect catalytic converter. FP80M400B32 Gelled Firestarter, 32 oz. N/A 1 lbs. \$ 18.79 Y FP80M400B16 Gelled Firestarter, 16 oz. 31956804169 1 lbs. \$ 12.99 Y FP80M400B8 Gelled Firestarter, 8 oz. 31956804084 1 lbs. \$ 5.79 Y Glass Cleaner Stove Bright Glass Cleaner is a concentrated liquid specially formulated to cut through baked on carbon and creosote deposits. This spray-on cleaner for tempered glass, porcelain and baked on enamel is a non-streaking formula which will quickly remove layers of smoke stains from your wood, coal or pellet burning stoves. Also, Stove Bright Glass Cleaner is an excellent choice for preparing your wood stove for painting and a good general cleaner. FP03M00316 Thick Glass Cleaner is designed for use on gas appliance glass doors to remove most white deposits that develop. Leaves a film that resists the white build-up during future appliance use. Formulated with a thick, creamy, no scratch consistency that is designed to cling. Apply to glass and allow to stand 3-5 minutes before buffing with a soft cloth to restore clarity Frequent use will prevent hard baked on deposits. Always wear rubber gloves before applying or removing. Immediately discard al cleaning rags and newspaper into the garbage. Glass must be free of all cleaning agent materials before lighting fire. FP03M1014 Gas Appliance Glass Cleaner, 4.oz. 31956031022 N/A \$ 7.79 Y | | A pump handle that attaches to aerosol can. Makes appli | cation easier an | d keeps paint o | ff hands. | |
| FP1A80Y010 Paint-Prep Degreaser Solvent, 12.oz. Aerosol 31956800017 13 lbs. \$ 15.79 Y Multi-purpose cleaner for use prior to painting or priming to clean surface of dirt and oils. Firestarter An alcohol based material, formulated in a highly flammable gel so it stays where you put it. For use in pellet, coal or woodburning stoves, fireplaces, barbecues or campfires. This firestarter can be used inside or outside the house. Does NOT contain methyl alcohol. Doesn't produce toxic gases and won't affect catalytic converter. FP80M400B32 Gelled Firestarter, 32 oz. N/A 1 lbs. \$ 18.79 Y FP80M400B16 Gelled Firestarter, 16 oz. 31956804169 1 lbs. \$ 12.99 Y FP80M400B8 Gelled Firestarter, 8 oz. 31956804084 1 lbs. \$ 8.49 Y FP80M400B4 Gelled Firestarter, 4 oz. 31956804046 1 lbs. \$ 5.79 Y Glass Cleaner Stove Bright Glass Cleaner is a concentrated liquid specially formulated to cut through baked on carbon and creosote deposits. This spray-on cleaner for tempered glass, porcelain and baked on enamel is a non-streaking formula which will quickly remove layers of smoke stains from your wood, coal or pellet burning stoves. Also, Stove Bright Glass Cleaner is an excellent choice for preparing your wood stove for painting and a good general cleaner. FP03M00316 Thick Glass Cleaner; 16 oz. 31956222055 1.5 lbs. \$ 11.29 Y Gas Appliance Glass Cleaner Stove Bright Gas Stove & Fireplace Glass Cleaner is designed for use on gas appliance glass doors to remove most white deposits the develop. Leaves a film that resists the white build-up during future appliance use. Formulated with a thick, creamy, no scratch consistency that is designed to cling. Apply to glass and allow to stand 3-5 minutes before buffing with a soft cloth to restore clarity Frequent use will prevent hard baked on deposits. Always wear rubber gloves before applying or removing. Immediately discard al cleaning rags and newspaper into the garbage. Glass must be free of all cleaning agent materials before lighting fire. | FPCLEANTIP | | | N/A | \$ 1.29 | Υ |
| Multi-purpose cleaner for use prior to painting or priming to clean surface of dirt and oils. Firestarter An alcohol based material, formulated in a highly flammable gel so it stays where you put it. For use in pellet, coal or woodburning stoves, fireplaces, barbecues or campfires. This firestarter can be used inside or outside the house. Does NOT contain methyl alcohol. Doesn't produce toxic gases and won't affect catalytic converter. FP80M400B32 Gelled Firestarter, 32 oz. N/A 1 lbs. \$ 18.79 Y. FP80M400B16 Gelled Firestarter, 16 oz. 31956804169 1 lbs. \$ 12.99 Y. FP80M400B8 Gelled Firestarter, 8 oz. 31956804084 1 lbs. \$ 3.49 Y. FP80M400B4 Gelled Firestarter, 4 oz. 31956804046 1 lbs. \$ 5.79 Y. Glass Cleaner Stove Bright Glass Cleaner is a concentrated liquid specially formulated to cut through baked on carbon and creosote deposits. This spray-on cleaner for tempered glass, porcelain and baked on enamel is a non-streaking formula which will quickly remove layers of smoke stains from your wood, coal or pellet burning stoves. Also, Stove Bright Glass Cleaner is an excellent choice for preparing your wood stove for painting and a good general cleaner. FP03M00316 Thick Glass Cleaner, 16 oz. 31956222055 1.5 lbs. \$ 11.29 Y. Gas Appliance Glass Cleaner Stove Bright Gas Stove & Fireplace Glass Cleaner is designed for use on gas appliance glass doors to remove most white deposits the develop. Leaves a film that resists the white build-up during future appliance use. Formulated with a thick, creamy, no scratch consistency that is designed to cling. Apply to glass and allow to stand 3-5 minutes before buffing with a soft cloth to restore clarity Frequent use will prevent hard baked on deposits. Always wear rubber gloves before applying or removing. Immediately discard al cleaning rags and newspaper into the garbage. Glass must be free of all cleaning agent materials before lighting fire. FP03M1014 Gas Appliance Glass Cleaner, 4.oz. 31956031022 N/A \$ 7.79 Y | | | inner tube. | | | |
| An alcohol based material, formulated in a highly flammable gel so it stays where you put it. For use in pellet, coal or woodburning stoves, fireplaces, barbecues or campfires. This firestarter can be used inside or outside the house. Does NOT contain methyl alcohol. Doesn't produce toxic gases and won't affect catalytic converter. FP80M400B32 Gelled Firestarter, 32 oz. N/A 1 lbs. \$ 18.79 Y. FP80M400B16 Gelled Firestarter, 16 oz. 31956804169 1 lbs. \$ 12.99 Y. FP80M400B8 Gelled Firestarter, 8 oz. 31956804084 1 lbs. \$ 8.49 Y. FP80M400B4 Gelled Firestarter, 4 oz. 31956804084 1 lbs. \$ 5.79 Y. Glass Cleaner Stove Bright Glass Cleaner is a concentrated liquid specially formulated to cut through baked on carbon and creosote deposits. This spray-on cleaner for tempered glass, porcelain and baked on enamel is a non-streaking formula which will quickly remove layers of smoke stains from your wood, coal or pellet burning stoves. Also, Stove Bright Glass Cleaner is an excellent choice for preparing your wood stove for painting and a good general cleaner. FP03M00316 Thick Glass Cleaner, 16 oz. 31956222055 1.5 lbs. \$ 11.29 Y. Gas Appliance Glass Cleaner Stove Bright Gas Stove & Fireplace Glass Cleaner is designed for use on gas appliance glass doors to remove most white deposits the develop. Leaves a film that resists the white build-up during future appliance use. Formulated with a thick, creamy, no scratch consistency that is designed to cling. Apply to glass and allow to stand 3-5 minutes before buffing with a soft cloth to restore clarity Frequent use will prevent hard baked on deposits. Always wear rubber gloves before applying or removing. Immediately discard al cleaning rags and newspaper into the garbage. Glass must be free of all cleaning agent materials before lighting fire. FP03M1014 Gas Appliance Glass Cleaner, 4.oz. 31956031022 N/A \$ 7.79 Y | FP1A80Y010 | | | | • | Y |
| An alcohol based material, formulated in a highly flammable gel so it stays where you put it. For use in pellet, coal or woodburning stoves, fireplaces, barbecues or campfires. This firestarter can be used inside or outside the house. Does NOT contain methyl alcohol. Doesn't produce toxic gases and won't affect catalytic converter. FP80M400B32 Gelled Firestarter, 32 oz. N/A 1 lbs. \$ 18.79 Y FP80M400B16 Gelled Firestarter, 16 oz. 31956804169 1 lbs. \$ 12.99 Y FP80M400B8 Gelled Firestarter, 8 oz. 31956804084 1 lbs. \$ 8.49 Y FP80M400B4 Gelled Firestarter, 4 oz. 31956804084 1 lbs. \$ 5.79 Y Glass Cleaner Stove Bright Glass Cleaner is a concentrated liquid specially formulated to cut through baked on carbon and creosote deposits. This spray-on cleaner for tempered glass, porcelain and baked on enamel is a non-streaking formula which will quickly remove layers of smoke stains from your wood, coal or pellet burning stoves. Also, Stove Bright Glass Cleaner is an excellent choice for preparing your wood stove for painting and a good general cleaner. FP03M00316 Thick Glass Cleaner, 16 oz. 31956222055 1.5 lbs. \$ 11.29 Y Gas Appliance Glass Cleaner Stove Bright Gas Stove & Fireplace Glass Cleaner is designed for use on gas appliance glass doors to remove most white deposits the develop. Leaves a film that resists the white build-up during future appliance use. Formulated with a thick, creamy, no scratch consistency that is designed to cling. Apply to glass and allow to stand 3-5 minutes before buffing with a soft cloth to restore clarity Frequent use will prevent hard baked on deposits. Always wear rubber gloves before applying or removing. Immediately discard al cleaning rags and newspaper into the garbage. Glass must be free of all cleaning agent materials before lighting fire. FP03M1014 Gas Appliance Glass Cleaner, 4.oz. 31956031022 N/A \$ 7.79 Y | | Multi-purpose cleaner for use prior to painting or pri | ming to clean sui | rface of dirt and | l oils. | |
| woodburning stoves, fireplaces, barbecues or campfires. This firestarter can be used inside or outside the house. Does NOT contain methyl alcohol. Doesn't produce toxic gases and won't affect catalytic converter. FP80M400B32 Gelled Firestarter, 32 oz. N/A 1 lbs. \$ 18.79 Y FP80M400B16 Gelled Firestarter, 16 oz. 31956804169 1 lbs. \$ 12.99 Y FP80M400B8 Gelled Firestarter, 8 oz. 31956804084 1 lbs. \$ 8.49 Y FP80M400B4 Gelled Firestarter, 4 oz. 31956804046 1 lbs. \$ 5.79 Y Glass Cleaner Stove Bright Glass Cleaner is a concentrated liquid specially formulated to cut through baked on carbon and creosote deposits. This spray-on cleaner for tempered glass, porcelain and baked on enamel is a non-streaking formula which will quickly remove layers of smoke stains from your wood, coal or pellet burning stoves. Also, Stove Bright Glass Cleaner is an excellent choice for preparing your wood stove for painting and a good general cleaner. FP03M00316 Thick Glass Cleaner, 16 oz. 31956222055 1.5 lbs. \$ 11.29 Y Gas Appliance Glass Cleaner Stove Bright Gas Stove & Fireplace Glass Cleaner is designed for use on gas appliance glass doors to remove most white deposits the develop. Leaves a film that resists the white build-up during future appliance use. Formulated with a thick, creamy, no scratch consistency that is designed to cling. Apply to glass and allow to stand 3-5 minutes before buffing with a soft cloth to restore clarity Frequent use will prevent hard baked on deposits. Always wear rubber gloves before applying or removing. Immediately discard al cleaning rags and newspaper into the garbage. Glass must be free of all cleaning agent materials before lighting fire. FP03M1014 Gas Appliance Glass Cleaner, 4.oz. 31956031022 N/A \$ 7.79 Y | | | | | | |
| contain methyl alcohol. Doesn't produce toxic gases and won't affect catalytic converter. FP80M400B32 Gelled Firestarter, 32 oz. N/A 1 lbs. \$ 18.79 Y FP80M400B16 Gelled Firestarter, 16 oz. 31956804169 1 lbs. \$ 12.99 Y FP80M400B8 Gelled Firestarter, 8 oz. 31956804084 1 lbs. \$ 8.49 Y FP80M400B4 Gelled Firestarter, 4 oz. 31956804084 1 lbs. \$ 5.79 Y Glass Cleaner Stove Bright Glass Cleaner is a concentrated liquid specially formulated to cut through baked on carbon and creosote deposits. This spray-on cleaner for tempered glass, porcelain and baked on enamel is a non-streaking formula which will quickly remove layers of smoke stains from your wood, coal or pellet burning stoves. Also, Stove Bright Glass Cleaner is an excellent choice for preparing your wood stove for painting and a good general cleaner. FP03M00316 Thick Glass Cleaner, 16 oz. 31956222055 1.5 lbs. \$ 11.29 Y Gas Appliance Glass Cleaner Stove Bright Gas Stove & Fireplace Glass Cleaner is designed for use on gas appliance glass doors to remove most white deposits the develop. Leaves a film that resists the white build-up during future appliance use. Formulated with a thick, creamy, no scratch consistency that is designed to cling. Apply to glass and allow to stand 3-5 minutes before buffing with a soft cloth to restore clarity Frequent use will prevent hard baked on deposits. Always wear rubber gloves before applying or removing. Immediately discard all cleaning rags and newspaper into the garbage. Glass must be free of all cleaning agent materials before lighting fire. FP03M1014 Gas Appliance Glass Cleaner, 4.oz. 31956031022 N/A \$ 7.79 Y | | | | • | · · · · · · · · · · · · · · · · · · · | |
| FP80M400B32 Gelled Firestarter, 32 oz. N/A 1 lbs. \$ 18.79 Y FP80M400B16 Gelled Firestarter, 16 oz. 31956804169 1 lbs. \$ 12.99 Y FP80M400B8 Gelled Firestarter, 8 oz. 31956804084 1 lbs. \$ 8.49 Y FP80M400B4 Gelled Firestarter, 4 oz. 31956804046 1 lbs. \$ 5.79 Y Glass Cleaner Stove Bright Glass Cleaner is a concentrated liquid specially formulated to cut through baked on carbon and creosote deposits. This spray-on cleaner for tempered glass, porcelain and baked on enamel is a non-streaking formula which will quickly remove layers of smoke stains from your wood, coal or pellet burning stoves. Also, Stove Bright Glass Cleaner is an excellent choice for preparing your wood stove for painting and a good general cleaner. FP03M00316 Thick Glass Cleaner, 16 oz. 31956222055 1.5 lbs. \$ 11.29 Y Gas Appliance Glass Cleaner Stove Bright Gas Stove & Fireplace Glass Cleaner is designed for use on gas appliance glass doors to remove most white deposits the develop. Leaves a film that resists the white build-up during future appliance use. Formulated with a thick, creamy, no scratch consistency that is designed to cling. Apply to glass and allow to stand 3-5 minutes before buffing with a soft cloth to restore clarity Frequent use will prevent hard baked on deposits. Always wear rubber gloves before applying or removing. Immediately discard al cleaning rags and newspaper into the garbage. Glass must be free of all cleaning agent materials before lighting fire. FP03M1014 Gas Appliance Glass Cleaner, 4.oz. 31956031022 N/A \$ 7.79 Y | woodburnii | | | | | s NOT |
| FP80M400B16 Gelled Firestarter, 16 oz. 31956804169 1 lbs. \$ 12.99 Y FP80M400B8 Gelled Firestarter, 8 oz. 31956804084 1 lbs. \$ 8.49 Y FP80M400B4 Gelled Firestarter, 4 oz. 31956804086 1 lbs. \$ 5.79 Y Glass Cleaner Stove Bright Glass Cleaner is a concentrated liquid specially formulated to cut through baked on carbon and creosote deposits. This spray-on cleaner for tempered glass, porcelain and baked on enamel is a non-streaking formula which will quickly remove layers of smoke stains from your wood, coal or pellet burning stoves. Also, Stove Bright Glass Cleaner is an excellent choice for preparing your wood stove for painting and a good general cleaner. FP03M00316 Thick Glass Cleaner, 16 oz. 31956222055 1.5 lbs. \$ 11.29 Y Gas Appliance Glass Cleaner Stove Bright Gas Stove & Fireplace Glass Cleaner is designed for use on gas appliance glass doors to remove most white deposits the develop. Leaves a film that resists the white build-up during future appliance use. Formulated with a thick, creamy, no scratch consistency that is designed to cling. Apply to glass and allow to stand 3-5 minutes before buffing with a soft cloth to restore clarity Frequent use will prevent hard baked on deposits. Always wear rubber gloves before applying or removing. Immediately discard al cleaning rags and newspaper into the garbage. Glass must be free of all cleaning agent materials before lighting fire. FP03M1014 Gas Appliance Glass Cleaner, 4.oz. 31956031022 N/A \$ 7.79 Y | | | | | | |
| FP80M400B8 Gelled Firestarter, 8 oz. 31956804084 1 lbs. \$ 8.49 Y FP80M400B4 Gelled Firestarter, 4 oz. 31956804046 1 lbs. \$ 5.79 Y Glass Cleaner Stove Bright Glass Cleaner is a concentrated liquid specially formulated to cut through baked on carbon and creosote deposits. This spray-on cleaner for tempered glass, porcelain and baked on enamel is a non-streaking formula which will quickly remove layers of smoke stains from your wood, coal or pellet burning stoves. Also, Stove Bright Glass Cleaner is an excellent choice for preparing your wood stove for painting and a good general cleaner. FP03M00316 Thick Glass Cleaner, 16 oz. 31956222055 1.5 lbs. \$ 11.29 Y Gas Appliance Glass Cleaner Stove Bright Gas Stove & Fireplace Glass Cleaner is designed for use on gas appliance glass doors to remove most white deposits the develop. Leaves a film that resists the white build-up during future appliance use. Formulated with a thick, creamy, no scratch consistency that is designed to cling. Apply to glass and allow to stand 3-5 minutes before buffing with a soft cloth to restore clarity Frequent use will prevent hard baked on deposits. Always wear rubber gloves before applying or removing. Immediately discard al cleaning rags and newspaper into the garbage. Glass must be free of all cleaning agent materials before lighting fire. FP03M1014 Gas Appliance Glass Cleaner, 4.0z. 31956031022 N/A \$ 7.79 Y | | | | | • | |
| FP80M400B4 Gelled Firestarter, 4 oz. 31956804046 1 lbs. \$ 5.79 Y Glass Cleaner Stove Bright Glass Cleaner is a concentrated liquid specially formulated to cut through baked on carbon and creosote deposits. This spray-on cleaner for tempered glass, porcelain and baked on enamel is a non-streaking formula which will quickly remove layers of smoke stains from your wood, coal or pellet burning stoves. Also, Stove Bright Glass Cleaner is an excellent choice for preparing your wood stove for painting and a good general cleaner. FP03M00316 Thick Glass Cleaner, 16 oz. 31956222055 1.5 lbs. \$ 11.29 Y Gas Appliance Glass Cleaner Stove Bright Gas Stove & Fireplace Glass Cleaner is designed for use on gas appliance glass doors to remove most white deposits the develop. Leaves a film that resists the white build-up during future appliance use. Formulated with a thick, creamy, no scratch consistency that is designed to cling. Apply to glass and allow to stand 3-5 minutes before buffing with a soft cloth to restore clarity Frequent use will prevent hard baked on deposits. Always wear rubber gloves before applying or removing. Immediately discard all cleaning rags and newspaper into the garbage. Glass must be free of all cleaning agent materials before lighting fire. FP03M1014 Gas Appliance Glass Cleaner, 4.0z. 31956031022 N/A \$ 7.79 Y | | | | | | |
| Stove Bright Glass Cleaner is a concentrated liquid specially formulated to cut through baked on carbon and creosote deposits. This spray-on cleaner for tempered glass, porcelain and baked on enamel is a non-streaking formula which will quickly remove layers of smoke stains from your wood, coal or pellet burning stoves. Also, Stove Bright Glass Cleaner is an excellent choice for preparing your wood stove for painting and a good general cleaner. FP03M00316 Thick Glass Cleaner, 16 oz. 31956222055 1.5 lbs. \$ 11.29 Y Gas Appliance Glass Cleaner Stove Bright Gas Stove & Fireplace Glass Cleaner is designed for use on gas appliance glass doors to remove most white deposits the develop. Leaves a film that resists the white build-up during future appliance use. Formulated with a thick, creamy, no scratch consistency that is designed to cling. Apply to glass and allow to stand 3-5 minutes before buffing with a soft cloth to restore clarity Frequent use will prevent hard baked on deposits. Always wear rubber gloves before applying or removing. Immediately discard all cleaning rags and newspaper into the garbage. Glass must be free of all cleaning agent materials before lighting fire. FP03M1014 Gas Appliance Glass Cleaner, 4.oz. 31956031022 N/A \$ 7.79 Y | | | | | | |
| Stove Bright Glass Cleaner is a concentrated liquid specially formulated to cut through baked on carbon and creosote deposits. This spray-on cleaner for tempered glass, porcelain and baked on enamel is a non-streaking formula which will quickly remove layers of smoke stains from your wood, coal or pellet burning stoves. Also, Stove Bright Glass Cleaner is an excellent choice for preparing your wood stove for painting and a good general cleaner. FP03M00316 Thick Glass Cleaner, 16 oz. 31956222055 1.5 lbs. \$ 11.29 Y Gas Appliance Glass Cleaner Stove Bright Gas Stove & Fireplace Glass Cleaner is designed for use on gas appliance glass doors to remove most white deposits the develop. Leaves a film that resists the white build-up during future appliance use. Formulated with a thick, creamy, no scratch consistency that is designed to cling. Apply to glass and allow to stand 3-5 minutes before buffing with a soft cloth to restore clarity Frequent use will prevent hard baked on deposits. Always wear rubber gloves before applying or removing. Immediately discard all cleaning rags and newspaper into the garbage. Glass must be free of all cleaning agent materials before lighting fire. FP03M1014 Gas Appliance Glass Cleaner, 4.oz. 31956031022 N/A \$ 7.79 Y | | Gelled Firestarter, 4 oz. | 31956804046 | 1 lbs. | \$ 5.79 | Υ |
| This spray-on cleaner for tempered glass, porcelain and baked on enamel is a non-streaking formula which will quickly remove layers of smoke stains from your wood, coal or pellet burning stoves. Also, Stove Bright Glass Cleaner is an excellent choice for preparing your wood stove for painting and a good general cleaner. FP03M00316 Thick Glass Cleaner, 16 oz. 31956222055 1.5 lbs. \$ 11.29 Y Gas Appliance Glass Cleaner Stove Bright Gas Stove & Fireplace Glass Cleaner is designed for use on gas appliance glass doors to remove most white deposits the develop. Leaves a film that resists the white build-up during future appliance use. Formulated with a thick, creamy, no scratch consistency that is designed to cling. Apply to glass and allow to stand 3-5 minutes before buffing with a soft cloth to restore clarity Frequent use will prevent hard baked on deposits. Always wear rubber gloves before applying or removing. Immediately discard all cleaning rags and newspaper into the garbage. Glass must be free of all cleaning agent materials before lighting fire. FP03M1014 Gas Appliance Glass Cleaner, 4.0z. 31956031022 N/A \$ 7.79 Y | | | | | | |
| layers of smoke stains from your wood, coal or pellet burning stoves. Also, Stove Bright Glass Cleaner is an excellent choice for preparing your wood stove for painting and a good general cleaner. FP03M00316 Thick Glass Cleaner, 16 oz. 31956222055 1.5 lbs. \$ 11.29 Y Gas Appliance Glass Cleaner Stove Bright Gas Stove & Fireplace Glass Cleaner is designed for use on gas appliance glass doors to remove most white deposits the develop. Leaves a film that resists the white build-up during future appliance use. Formulated with a thick, creamy, no scratch consistency that is designed to cling. Apply to glass and allow to stand 3-5 minutes before buffing with a soft cloth to restore clarity Frequent use will prevent hard baked on deposits. Always wear rubber gloves before applying or removing. Immediately discard all cleaning rags and newspaper into the garbage. Glass must be free of all cleaning agent materials before lighting fire. FP03M1014 Gas Appliance Glass Cleaner, 4.0z. 31956031022 N/A \$ 7.79 Y | _ | | _ | | | • |
| preparing your wood stove for painting and a good general cleaner. FP03M00316 Thick Glass Cleaner, 16 oz. 31956222055 1.5 lbs. \$ 11.29 Y Gas Appliance Glass Cleaner Stove Bright Gas Stove & Fireplace Glass Cleaner is designed for use on gas appliance glass doors to remove most white deposits the develop. Leaves a film that resists the white build-up during future appliance use. Formulated with a thick, creamy, no scratch consistency that is designed to cling. Apply to glass and allow to stand 3-5 minutes before buffing with a soft cloth to restore clarity Frequent use will prevent hard baked on deposits. Always wear rubber gloves before applying or removing. Immediately discard all cleaning rags and newspaper into the garbage. Glass must be free of all cleaning agent materials before lighting fire. FP03M1014 Gas Appliance Glass Cleaner, 4.0z. 31956031022 N/A \$ 7.79 Y | | | | _ | | |
| FP03M00316 Thick Glass Cleaner, 16 oz. 31956222055 1.5 lbs. \$ 11.29 Y Gas Appliance Glass Cleaner Stove Bright Gas Stove & Fireplace Glass Cleaner is designed for use on gas appliance glass doors to remove most white deposits the develop. Leaves a film that resists the white build-up during future appliance use. Formulated with a thick, creamy, no scratch consistency that is designed to cling. Apply to glass and allow to stand 3-5 minutes before buffing with a soft cloth to restore clarity Frequent use will prevent hard baked on deposits. Always wear rubber gloves before applying or removing. Immediately discard all cleaning rags and newspaper into the garbage. Glass must be free of all cleaning agent materials before lighting fire. FP03M1014 Gas Appliance Glass Cleaner, 4.oz. 31956031022 N/A \$ 7.79 Y | layers of smo | · · · · · · · · · · · · · · · · · · · | • | | an excellent ch | oice for |
| Gas Appliance Glass Cleaner Stove Bright Gas Stove & Fireplace Glass Cleaner is designed for use on gas appliance glass doors to remove most white deposits the develop. Leaves a film that resists the white build-up during future appliance use. Formulated with a thick, creamy, no scratch consistency that is designed to cling. Apply to glass and allow to stand 3-5 minutes before buffing with a soft cloth to restore clarity Frequent use will prevent hard baked on deposits. Always wear rubber gloves before applying or removing. Immediately discard all cleaning rags and newspaper into the garbage. Glass must be free of all cleaning agent materials before lighting fire. FP03M1014 Gas Appliance Glass Cleaner, 4.oz. 31956031022 N/A \$ 7.79 Y | | preparing your wood stove for painting an | d a good genera | l cleaner. | | |
| Stove Bright Gas Stove & Fireplace Glass Cleaner is designed for use on gas appliance glass doors to remove most white deposits the develop. Leaves a film that resists the white build-up during future appliance use. Formulated with a thick, creamy, no scratch consistency that is designed to cling. Apply to glass and allow to stand 3-5 minutes before buffing with a soft cloth to restore clarity Frequent use will prevent hard baked on deposits. Always wear rubber gloves before applying or removing. Immediately discard all cleaning rags and newspaper into the garbage. Glass must be free of all cleaning agent materials before lighting fire. FP03M1014 Gas Appliance Glass Cleaner, 4.oz. 31956031022 N/A \$ 7.79 Y | FP03M00316 | Thick Glass Cleaner, 16 oz. | 31956222055 | 1.5 lbs. | \$ 11.29 | Υ |
| develop. Leaves a film that resists the white build-up during future appliance use. Formulated with a thick, creamy, no scratch consistency that is designed to cling. Apply to glass and allow to stand 3-5 minutes before buffing with a soft cloth to restore clarity Frequent use will prevent hard baked on deposits. Always wear rubber gloves before applying or removing. Immediately discard all cleaning rags and newspaper into the garbage. Glass must be free of all cleaning agent materials before lighting fire. FP03M1014 Gas Appliance Glass Cleaner, 4.oz. 31956031022 N/A \$ 7.79 Y | Gas Appliance | Glass Cleaner | | | | |
| consistency that is designed to cling. Apply to glass and allow to stand 3-5 minutes before buffing with a soft cloth to restore clarity Frequent use will prevent hard baked on deposits. Always wear rubber gloves before applying or removing. Immediately discard all cleaning rags and newspaper into the garbage. Glass must be free of all cleaning agent materials before lighting fire. FP03M1014 Gas Appliance Glass Cleaner, 4.oz. 31956031022 N/A \$ 7.79 Y | Stove Bright Gas | Stove & Fireplace Glass Cleaner is designed for use on gas | appliance glass | doors to remov | e most white de | posits that |
| Frequent use will prevent hard baked on deposits. Always wear rubber gloves before applying or removing. Immediately discard all cleaning rags and newspaper into the garbage. Glass must be free of all cleaning agent materials before lighting fire. FP03M1014 Gas Appliance Glass Cleaner, 4.oz. 31956031022 N/A \$ 7.79 Y | _ | | | | | - |
| Frequent use will prevent hard baked on deposits. Always wear rubber gloves before applying or removing. Immediately discard all cleaning rags and newspaper into the garbage. Glass must be free of all cleaning agent materials before lighting fire. FP03M1014 Gas Appliance Glass Cleaner, 4.oz. 31956031022 N/A \$ 7.79 Y | consistency that | t is designed to cling. Apply to glass and allow to stand 3-5 | minutes before l | ouffing with a se | oft cloth to rest | ore clarity. |
| FP03M1014 Gas Appliance Glass Cleaner, 4.oz. 31956031022 N/A \$ 7.79 Y | Frequent use w | ill prevent hard baked on deposits. Always wear rubber glo | ves before apply | ying or removin | g. Immediately | discard all |
| FP03M1014 Gas Appliance Glass Cleaner, 4.oz. 31956031022 N/A \$ 7.79 Y | | | | _ | - | |
| | FP03M1014 | | | | | |
| | FP03M1018 | | | | | |

100

500

Maintenance, Installation & Testing Equipment

Forrest Paint

Stove Bright Products



| Forrest Pa | int - Stove Bright Products | | | | |
|----------------------|--------------------------------|-----------------|-------------|--------------|---------|
| | | | | | |
| Item Code | Item Name | UPC Code | Ship Weight | Retail Price | Stocked |
| Surface Mount | ed Thermometer | | | | |
| FP2TSBTHERM | Magnetic Stovepipe Thermometer | Unavailable | 1 lbs. | \$ 40.79 | N |

| Dealer Sho | owroom Display Items | | | | | |
|--|--|---------------------------|-----------------------------|----------------|---------|--|
| Item Code | Item Name | UPC Code | Ship Weight | Retail Price | Stocked | |
| FPSMDISPLAY | (FP1MJWP000024) Counter Top Display | Unavailable | 4 lbs. | \$ 74.79 | N | |
| | 24-can rack with POP display card. "FREE" with a 3 case pa | int order (no bro | oken cases). 17' | 'W x 12"D. | | |
| FPLGDISPLAY | (FP1MJWP000120) Large Floor Display | Unavailable | 28 lbs. | \$ 195.99 | N | |
| 120-0 | an rack with POP display card. "FREE" with a 10 case paint | order (no brok | en cases). 58"H | x 24"W x 18"D. | | |
| FPMLGDISPLAY | (FP1MJWP000121) Modified Floor Display | Unavailable | 28 lbs. | \$ 195.99 | N | |
| "FREE" with a 10 case paint or glass cleaner order (no broken cases). 58"H x 24"W x 18"D Dimensions depend on how far back you set the prop: it can set between 9" and 18" from the wall. Item Code | | | | | | |
| Item Code | Item Name | ween 9" and 18' UPC Code | from the wall. Ship Weight | Net Price | Stocked | |
| Item Code | | | | Net Price | Stocked | |
| Item Code FPZBRO | | | | Net Price | Stocked | |
| | Item Name | UPC Code | Ship Weight | | | |
| FPZBRO | Forrest Paint Consumer Products Brochure | UPC Code | Ship Weight | \$ - | Υ | |
| FPZBRO FPZBROGS | Forrest Paint Consumer Products Brochure Forrest Paint Gas Vent Paint Charts | UPC Code | Ship Weight | \$ - \$ - | Y Y | |

Black Stove Touch-Up Paint Reference List

The following is a general list of classic/standard black touch-up paints used by the specified manufacturers. Please verify the color you need before ordering.

| Manufacturer/Model | Forrest Paint Color |
|--------------------|---------------------|
| Country Flame | FP1990 |
| Enviro | FP6309 |
| ICC Ultra Black | FP6304 |
| Kingsman/Marquis | FP6304 |
| Kingsman Venting | FP6201 |
| Kozy Heat | FP1990 |
| Majestic | FP6309 |

| Forrest Paint Color |
|---------------------|
| FP6309 |
| FP6309 |
| FP6304 |
| FP6309 |
| FP6309 |
| FP1990 |
| |

Meeco

Cleaners, Paints, Polishes & Firestarters



| Meeco's | Red Devil | | | | |
|--------------|--|----------------|-------------|--------------|---------|
| Item Code | Item Name | UPC Code | Ship Weight | Retail Price | Stocked |
| Creosote Co | | OPC Code | Ship weight | Ketali Price | Stocked |
| ME12 | Creosote Destroyer - Liquid | 0 7419700012 3 | 2.3125 lbs. | \$ 24.50 | Y |
| ME13 | Creosote Destroyer - 3 oz. | 0 7419700013 6 | 0.225 lbs. | \$ 4.40 | Y |
| ME14 | Creosote Destroyer - 1 lb. | 0 7419700014 3 | 1.125 lbs. | \$ 12.80 | Y |
| ME25 | Creosote Destroyer - 2 lb. | 0 7419700025 9 | 2.2 lbs. | \$ 23.70 | Y |
| ME27 | Creosote Destroyer - 5 lb. | 0 7419700027 3 | 5.75 lbs. | \$ 54.30 | Y |
| ME1004 | Creosote Control FireBricks (4 pack) | 0 7419701004 3 | 3.3875 lbs. | \$ 28.60 | Y |
| MEFireEx | FireEx™ (Chimney Fire Suppressant) | 0 7419703412 4 | N/A | \$ 39.90 | Y |
| Soot Remov | , , , , , | | | , | |
| ME163 | Powder Soot Remover - 3 oz. | 0 7419710016 4 | 0.225 lbs. | \$ 4.50 | N |
| ME16 | Powder Soot Remover - 1 lb. | 0 7419700016 7 | 1.125 lbs. | \$ 8.60 | N |
| ME17 | Powder Soot Remover - 2 lb. | 0 7419700017 4 | 2.2 lbs. | \$ 16.90 | Y |
| | nes and Sticks | | | 7 | |
| ME88110 | ColorGlo Pine Cones - 1 lb. (30 pieces) | 0 7419788110 7 | 1 lbs. | \$ 24.20 | N |
| ME88310 | ColorGlo Sticks - 1 lb. (30 pieces) | 0 7419788310 7 | 1.2833 lbs. | \$ 24.20 | Y |
| ME40 | ColorGlo Crystals - 1 lb. | #N/A | #N/A | \$ 24.20 | N |
| Fuel Oil Add | | #IV/A | πIN/A | ÿ 12.40 | 14 |
| ME15 | Liquid Soot Remover - Pint | 0 7419700015 0 | 1.025 lbs. | \$ 18.90 | N |
| ME19 | Liquid Soot Remover - Quart | 0 7419700013 0 | 1.8917 lbs. | \$ 31.50 | Y |
| ME26448 | 10 GPH Oil Filter Element | 6 6312109012 2 | 0.125 lbs. | \$ 9.30 | N |
| | Glass Cleaners | 0 0312109012 2 | 0.123 lbs. | \$ 9.50 | IN |
| ME504 | Brick & Masonry Cleaner - 32 oz. | 0 7419700504 9 | 2.375 lbs. | \$ 17.20 | Y |
| ME700 | Conditioning Glass Cleaner - 8 oz. | 0 7419700700 5 | 0.825 lbs. | \$ 17.20 | Y |
| ME704 | Glass Cleaner - Woodstoves - 4 oz. | 0 7419700704 3 | 0.3167 lbs. | \$ 4.70 | Y |
| ME701 | Glass Cleaner - Woodstoves - 16 oz. | 0 7419700701 2 | 1.3333 lbs. | \$ 11.70 | Y |
| ME702 | Glass Cleaner - Woodstoves - 64 oz. Refill | 0 7419700701 2 | 4.8333 lbs. | \$ 30.00 | Y |
| ME710 | Glass Cleaner - Gas Stoves - 8 oz. | 0 7419700710 4 | 0.75 lbs. | \$ 11.00 | Y |
| Paints & Pol | | | | 7 | |
| ME401 | Black Stove Polish - 8 oz. | 0 7419700401 1 | 0.6667 lbs. | \$ 11.50 | Y |
| ME402 | RAVEN BLACK Stove Polish - 4 oz. | 0 7419700402 8 | 0.4167 lbs. | \$ 10.50 | Y |
| ME403 | HI-TEMP Stove Finish | 0 7419700403 5 | 1.3333 lbs. | \$ 39.50 | N |
| ME404 | Flat Black Spray Paint | #N/A | #N/A | \$ 23.80 | N |
| ME405 | Black Spray Paint | 0 7419700405 9 | 1.0667 lbs. | \$ 23.80 | Y |
| ME409 | Black Spray Paint | #N/A | #N/A | \$ 28.00 | N |
| Firestarters | | | · | · | |
| ME416 | Firestarter - 16 oz GEL | 0 7419700416 5 | 1.0833 lbs. | \$ 14.30 | Y |
| ME432 | Firestarter - 32 oz GEL | 0 7419700432 5 | 2.1167 lbs. | \$ 21.10 | Y |
| ME417 | MultiFuel Firelighting Pellets | 0 7419700417 2 | 1.8833 lbs. | \$ 18.20 | Y |
| ME420 | Firelighting Squares - 4 pack | 0 7419700420 2 | 0.1458 lbs. | \$ 2.50 | N |
| ME418 | Firelighting Squares - 24 pack | 0 7419700418 9 | 0.9333 lbs. | \$ 6.70 | Y |
| ME419 | Firelighting Squares - 144 pack | 0 7419700419 6 | 4.65 lbs. | \$ 34.10 | Y |
| ME422 | Cedar Firelighting Disc | 0 7419700422 6 | 0.2417 lbs. | \$ 2.50 | N |
| ME42304 | Wooly 4 pc | #N/A | #N/A | \$ 3.00 | N |
| ME42332 | Wooly 32 pc | #N/A | #N/A | \$ 16.00 | N |
| MEN12EB | Lightning Nuggets - 12 pack | 04781514175 7 | 0.625 lbs. | \$ 13.40 | Y |
| MEN50LBOX | Lightning Nuggets - 50 pack | 04781500050 4 | 3 lbs. | \$ 39.30 | N |
| MEN100SEB | Lightning Nuggets - 100 pack | 04781500100 6 | 6 lbs. | \$ 62.90 | N |
| ME442 | Fatwood - 2 lb. Polybag | 0 7419700442 4 | 2.1143 lbs. | \$ 11.60 | Υ |
| ME4424 | Fatwood - 4 lb. Box | #N/A | #N/A | \$ 18.20 | N |
| ME4428 | Fatwood - 8 lb. Box | #N/A | #N/A | \$ 33.30 | N |
| ME44210 | Fatwood - 10 lb. Box | #N/A | #N/A | \$ 35.70 | N |
| ME446 | Fireplace Safety Matches - 90 Count | 0 7419700446 2 | 0.3583 lbs. | \$ 6.80 | Y |

Meeco

Gasket, Cement, & Silicone Sealants



900

| | | | | | O DE |
|--------------|--|------------------|----------------------------|--------------|--------|
| Meeco's | Red Devil | | | | |
| | | | | | |
| tem Code | Item Name | UPC Code | Ship Weight | Retail Price | Stocke |
| Gasket Cem | ent | | | | |
| ME110 | Gasket Cement - 3 oz. | 0 7419700110 2 | 0.3833 lbs. | \$ 8.60 | Y |
| ME109 | Gasket Cement - Clear - 2oz. | 0 7419700109 6 | 0.2583 lbs. | \$ 8.10 | Υ |
| ME110C | Gasket Cement - 10 oz. Cartridge | 0 7419700111 9 | 1.35 lbs. | \$ 9.50 | Υ |
| Furnace Cer | ments & Mortars | | | | |
| ME120 | Black - Cartridge | 0 7419700120 1 | 1.5 lbs. | \$ 8.00 | Υ |
| ME1332 | Black - 1/2 Pint | 0 7419701332 7 | 1.125 lbs. | \$ 7.80 | Y |
| ME1333 | Black - Pint | 0 7419701333 4 | 2.1667 lbs. | \$ 11.60 | Y |
| ME1334 | Black - Quart | 0 7419701334 1 | 4.1167 lbs. | \$ 19.30 | N |
| ME121 | Gray - Cartridge | 0 7419700121 8 | 1.4167 lbs. | \$ 8.00 | Y |
| ME1352 | Gray - 1/2 Pint | 0 7419701352 5 | 1.125 lbs. | \$ 7.80 | N |
| ME1353 | Gray - Pint | 0 7419701353 2 | 2.1667 lbs. | \$ 11.60 | N |
| ME1354 | Gray - Quart | 0 7419701354 9 | 4.1167 lbs. | \$ 19.30 | Υ |
| ME1355 | Gray - 1/2 Gallon | 0 7419701355 6 | 9.625 lbs. | \$ 28.30 | N |
| ME122 | Buff - Cartridge | 0 7419700122 5 | 1.4167 lbs. | \$ 8.00 | Y |
| ME1373 | Buff - Pint | 0 7419701373 0 | 2.1667 lbs. | \$ 11.60 | N |
| ME1374 | Buff - Quart | 0 7419701374 7 | 4.1167 lbs. | \$ 19.30 | |
| Refractory (| Cement | | | | |
| ME608 | Contractor Grade Cement - 16 oz. | 0 7419700608 4 | N/A | \$ 14.90 | N |
| ME610 | Refractory Cement - 1/2 Gallon | 0 7419710610 4 | 8.75 lbs. | \$ 31.20 | N |
| ME611 | Refractory Cement - Gallon | 0 7419700611 4 | 14.85 lbs. | \$ 59.00 | Y |
| ME1611 | Castable Refractory Cement - 25 lbs. | #N/A | #N/A | \$ 100.20 | N |
| Silicone Sea | <u>'</u> | | 7114771 | φ 100.20 | |
| ME600B | | 0 7419710600 5 | 0.2417 lbs. | \$ 11.90 | Υ |
| ME601B | Black Silicone - 2.8 oz Tube (500 F) Black Silicone - Cartridge (500F) | 0 7419710600 3 | 0.2417 lbs. 0.8333 lbs. | \$ 11.90 | Y |
| ME600C | Clear Silicone - 2.8 oz Tube (500 F) | 0 7419710601 2 | 0.8333 lbs. 0.2417 lbs. | \$ 21.70 | Y |
| ME601C | Clear Silicone - Cartridge (500F) | 0 7419700600 8 | 0.8333 lbs. | \$ 22.30 | Y |
| ME600R | Red Silicone - 2.8 oz Tube (600 F) | 0 7419700001 5 | 0.8333 lbs. 0.2417 lbs. | \$ 22.30 | Y |
| ME613 | Red Silicone Cartridge - (600 F) | 0 7419710013 3 | 0.8333 lbs. | \$ 32.00 | Y |
| Specialty Se | | 0 7413700013 8 | 0.0555 103. | \$ 32.00 | ' |
| | | 0.744.07004.25.6 | 4.4467.11- | ¢ 40.00 | V |
| ME125 | Exterior Mortar Patch | 0 7419700125 6 | 1.1167 lbs. | \$ 19.90 | |
| ME90100 | Crown Repair - 1/2 Gallon | #N/A | #N/A | \$ 105.60 | N |
| ME614 | Direct- Vent - 2 oz Tube | 0 7419700614 5 | 0.2167 lbs. | \$ 12.80 | Y |
| ME615 | Direct-Vent Cartridge (1050 degree F) | 0 7419700615 2 | 0.9167 lbs. | \$ 27.40 | Υ |
| Insulating P | | | | | |
| ME1105 | 10' x 1-1/2" Self-Adhesive Insul Roll | 0 7419701105 7 | 0.4 lbs. | \$ 25.20 | Y |
| ME623 | Insulating Cement - 2 lb. | 0 7419700623 7 | 2.475 lbs. | \$ 22.00 | N |
| Gas Log Ma | intenance Products | | | | |
| ME503 | Gas Log Cleaner - 16 oz. | 0 7419700503 2 | 1.3167 lbs. | \$ 12.60 | Y |
| ME580 | Silica Sand - 6 lb. | 0 7419700580 3 | 6.5 lbs. | \$ 22.70 | Υ |
| ME585 | Glowing Embers - 12 oz. | 0 7419700585 8 | 1.3 lbs. | \$ 23.90 | _ |
| ME590 | Vermiculite - 1 lb. | 0 7419700590 2 | 1.55 lbs. | \$ 18.90 | |
| ME595 | Lava Rock - 5 lb. | 0 7419700595 7 | 5.9 lbs. | \$ 21.10 | Υ |
| Firewood A | ccessories | | | | |
| ME5110 | Heat Resistant Gloves - Pair | 0 7419705110 7 | 0.9167 lbs. | \$ 36.50 | Υ |
| ME5120 | CarryAll Tote - Medium | 0 7419705120 6 | 1.2333 lbs. | \$ 56.00 | Υ |
| ME5130 | CarryAll Tote - Large | 0 7419705130 5 | 1.55 lbs. | \$ 70.10 | Υ |
| ME5140 | CarryAll Apron | 0 7419705140 4 | 1.25 lbs. | \$ 49.40 | _ |
| Firebrick | | | | | |
| MEFBP6 | Firebrick - 6 Pack Box | 0 7419704000 2 | 21.5 lbs. | \$ 56.60 | Y |
| | tors & Mantel Protectors | | | | |
| ME5101 | Single Deflector | 0 7419705101 5 | 5.3 lbs. | \$ 106.70 | Υ |
| | - | | | | Y |
| ME5050 | Mantel Protector | 0 7419705050 6 | 6.1 lbs. | \$ 118.60 | Y |

01/25

Meeco

Thermometers, Ash Cleanup, Glass, Rope & Tape



| Pod Dovil | | | | | |
|---|--|-------------|-----------|-----------|--|
| s Red Devil | | | | | |
| Item Name | UPC Code | Ship Weight | Retail | Price | Stocke |
| | 01 0 0000 | omp weight | rtetun | 11166 | Stocke |
| · | 0.7410705020.0 | 0.0922 lbc | ć | 0.00 | V |
| | | | | | <u> Ү</u> Ү |
| | | | | | Y |
| | 0 9308330302 7 | 1.7667 105. | Ş | 64.40 | r |
| - | 0.74407077700.0 | 0.5.11 | | | |
| | 0 /419/05/00 0 | 0.5 lbs. | Ş | 23.30 | Υ |
| ters | | | | | |
| Thermometer Standard | 0 7419700425 7 | 0.1833 lbs. | \$ | 32.00 | Υ |
| n and Accessories | | | | | |
| Motor-Less Ash Collector | 0 7419700400 4 | N/A | \$ | 116.80 | N |
| Moisture Meter | 0 7419700360 1 | 0.55 lbs. | \$ | 55.90 | Υ |
| | | | | | |
| Mica Glass 2" x 4" Clear | 0 7419705224 1 | 0.0667 lbs. | Ś | 4.90 | N |
| | | | | 8.00 | N N |
| | | 0.0667 lbs. | | | N N |
| | | 0.0667 lbs. | | 16.00 | N N |
| · | | | T | | |
| | 0.7410700301.7 | 0.1417 lbc | ć | 12 10 | Υ |
| | | | | | |
| | | | | | <u>'</u> Y |
| | | | | | <u>'</u> Y |
| | | | | | |
| | | | | | |
| | | | | | Y |
| | | | | | |
| | | | | | |
| | | | | | |
| | | | | | <u>'</u> Y |
| | | | | | |
| | | | | | |
| | | | | | |
| | | | | | <u>'</u> Ү |
| | | | | | |
| | | | | | N N |
| | | | | | N N |
| | | | | | Y |
| | | | | | |
| | | | | | |
| | | | | | N N |
| | | | | | Y |
| | | | | | |
| | | | | | |
| | | | | | N |
| 1/2" x 6' Rope, write - High Density 1/2" x 6' Rope w/cement, White - High Density | 0 7419730203 2 | 0.6167 lbs. | \$ | 24.70 | N |
| | 1 0 /419/30203 2 | 1 0 95 105 | | 24./U | N |
| t | Motor-Less Ash Collector Moisture Meter Mica Glass 2" x 4" Clear Mica Glass 3" x 4" Clear Mica Glass 3" x 5" Clear Mica Glass 4" x 6" Rope Woment, White - Medium Density 5/16" x 6' Rope, White - Medium Density 5/16" x 6' Rope, White - Medium Density 3/8" x 6' Rope, White - Medium Density 3/8" x 6' Rope, White - Medium Density 7/16" x 6' Rope, White - Medium Density 7/16" x 6' Rope, White - Medium Density 1/2" x 6' Rope, White - Medium Density 1/2" x 6' Rope, White - Medium Density 5/8" x 6' Rope, White - Medium Density 5/8" x 6' Rope, White - Medium Density 5/8" x 6' Rope, White - Medium Density 1" x 6' Rope, White - Medium Density 1" x 6' Rope, White - Medium Density 1-1/4" x 6' Rope, White - Medium Density 1-1/4" x 6' Rope, White - Medium Density 1/2" x 6' Tape, White - Medium Density 1/2" x 6' Tape, White - Medium Density 5/8" x 6' Tape, White - Medium Density 3/4" x 6' Tape, White - High Density, (202F) 3/8" x 6' Rope, White - High Density 1/2" x 6' Rope, White - High Density | Item Name | Item Name | Item Name | them Name OPC Code Ship Weight Retail Price |

Index

700

Maintenance, Installation & Testing Equipment

500

Meeco

Rope & Tape Continued



| Meeco's Red Devil | | | | | | |
|-------------------|--|----------------------------------|-----------------|----------|-----------------|--------|
| Item Code | Item Name | UPC Code | Ship Weight | Rot | ail Price | Stocke |
| Pre-Cut Rop | | 01 € €04€ | Ship Weight | - NCU | an i ricc | Stocke |
| ME204FK | 5/8" x 6' Rope w/cement, White - High Density | 0 7419730204 9 | 1.0833 lbs. | \$ | 31.40 | N |
| ME205F | 3/4" x 6' Rope, White - High Density | 0 7419730204 9 | 1.3167 lbs. | \$ | 27.00 | N |
| ME212F | 7/8" x 6' Rope (LOPI), White - High Density | 0 7419720203 9 | 1.1667 lbs. | \$ | 39.60 | N |
| ME201B | 1/4" x 6' Rope, Bronze - Medium Density | 0 7419740201 5 | 0.3167 lbs. | \$ | 13.90 | Y |
| ME201BK | 1/4" x 6' Rope w/cement, Bronze - Medium Density | 0 7419750201 2 | 0.65 lbs. | \$ | 22.20 | N |
| ME202B | 3/8" x 6' Rope, Bronze - Medium Density | 0 7419740202 2 | 0.3167 lbs. | \$ | 15.40 | Y |
| ME202BK | 3/8" x 6' Rope w/cement, Bronze - Medium Density | 0 7419750202 9 | 0.65 lbs. | \$ | 23.70 | Y |
| ME207B | 7/16" x 6' Rope, Bronze - Medium Density | 0 7419740207 7 | 0.3167 lbs. | \$ | 15.40 | N |
| ME207BK | 7/16" x 6' Rope w/cement, Bronze - Medium Density | 0 7419750207 4 | 0.65 lbs. | \$ | 23.70 | N |
| ME203B | 1/2" x 6' Rope, Bronze - Medium Density | 0 7419740203 9 | 0.3167 lbs. | \$ | 16.40 | Y |
| ME203BK | 1/2" x 6' Rope w/cement, Bronze - Medium Density | 0 7419750203 6 | 0.65 lbs. | \$ | 24.70 | Y |
| ME204B | 5/8" x 6' Rope, Bronze - Medium Density | 0 7419740204 6 | 0.65 lbs. | \$ | 23.10 | Y |
| ME204BK | 5/8" x 6' Rope w/cement, Bronze - Medium Density | 0 7419750204 3 | 0.9833 lbs. | \$ | 31.40 | Y |
| ME205B | 3/4" x 6' Rope, Bronze - Medium Density | 0 7419740205 3 | 0.375 lbs. | \$ | 28.70 | Y |
| ME212B | 7/8" x 6' Rope (LOPI), Bronze - Medium Density | 0 7419740212 1 | 1.4167 lbs. | \$ | 39.60 | Y |
| ME206B | 1" x 6' Rope, Bronze - Medium Density | 0 7419740206 0 | 1.4167 lbs. | \$ | 44.50 | Y |
| ME3053B | 5/8" x 6' Tape, Bronze - Medium Density | 0 7419743053 7 | 0.375 lbs. | \$ | 12.80 | Y |
| ME3053BK | 5/8" x 6' Tape w/cement, Bronze - Medium Density | 0 7419753053 4 | 0.7083 lbs. | \$ | 21.10 | N |
| ME3102B | 3/4" x 6' Tape, Bronze - Medium Density | Unavailable | 0.375 lbs. | \$ | 14.70 | N |
| ME3102BK | 3/4" x 6' Tape w/cement, Bronze - Medium Density | 0 7419753102 9 | 0.7083 lbs. | \$ | 23.00 | N |
| Rope & Tap | | 0 7413733102 3 | 0.7003 103. | Ÿ | 23.00 | - '\ |
| ME101VC | 3/16" x 200' (Verm Cast), White - Medium Density | 0.7410702101.7 | NI/A | ċ | 175.90 | Υ |
| ME101VC | 1/4" x 200' (Verificast), White - Medium Density | 0 7419703101 7 0 7419700101 0 | N/A 2.3 lbs. | \$ | | Y |
| ME100 | 5/16" x 75' Rope, White - Medium Density | 0 7419700101 0 | 2.3 lbs. | \$ \$ | 175.90 66.00 | N N |
| ME100X | 5/16" x 200' Rope, White - Medium Density | 0 7419700100 3 | 2.3 lbs. | \$ | 175.90 | Y |
| ME100X | 3/8" x 75' Rope, White - Medium Density | 0 7419701100 2 | 2.3 lbs. | \$ | 91.90 | Y |
| ME102X | 3/8" x 150' Rope, White - Medium Density | 0 7419700102 7 | 2.3 lbs. | \$ | 183.80 | Y |
| ME107 | 7/16" x 100' Rope, White - Medium Density | 0 7419701102 0 | 2.3 lbs. | \$ | 122.50 | N |
| ME103 | 1/2" x 50' Rope, White - Medium Density | 0 7419700107 2 | 2.3 lbs. | \$ | 92.70 | N |
| ME103X | 1/2" x 100' Rope, White - Medium Density | 0 7419700103 4 | 2.3 lbs. | \$ | 185.40 | N |
| ME104 | 5/8" x 40' Rope, White - Medium Density | 0 7419700104 1 | 2.3 lbs. | \$ | 99.30 | Y |
| ME104X | 5/8" x 70' Rope, White - Medium Density | 0 7419701104 0 | 2.3 lbs. | \$ | 173.70 | N |
| ME105 | 3/4" x 35' Rope, White - Medium Density | 0 7419700105 8 | 2.3 lbs. | \$ | 121.00 | N |
| ME105X | 3/4" x 40' Rope, White - Medium Density | 0 7419701105 7 | 2.3 lbs. | \$ | 138.20 | N |
| ME112 | 7/8" x 25' Rope (LOPI), White - Medium Density | 0 7419700112 6 | 2.3 lbs. | \$ | 112.30 | N |
| ME106 | 1" x 25' Rope, White - Medium Density | 0 7419700112 0 | 2.3 lbs. | \$ | 146.10 | N |
| ME116 | 1-1/4" x 20' Rope, White - Medium Density | 0 7419700116 4 | 2.3 lbs. | \$ | 144.50 | N |
| ME2052 | 1/2" x 100' Tape, White - Medium Density | 0 7419702052 3 | 2.3 lbs. | \$ | 94.30 | N |
| ME2053 | 5/8" x 100' Tape, White - Medium Density | 0 7419702053 0 | 2.3 lbs. | \$ | 94.30 | N |
| ME2053X | 5/8" x 150' Tape, White - Medium Density | 0 7419712053 7 | 2.3 lbs. | \$ | 141.40 | N |
| ME2072 | 3/4" x 100' Tape, White - Medium Density | 0 7419702072 1 | 2.3 lbs. | \$ | 119.40 | Y |
| ME2102 | 1"x 100' Tape, White - Medium Density | 0 7419702102 5 | 2.3 lbs. | \$ | 138.20 | N |
| ME300W | Window Tape - White - 100', White - Medium Density | 0 7419700300 7 | 2.3 lbs. | \$ | 267.00 | N |
| ME102F | 3/8" x 75' Rope, White - Medium Density | 0 7419720102 1 | 2.3 lbs. | \$ | 106.10 | N |

Meeco

Rope & Tape Continued, Chimney Brushes & Rods



| Meeco's | Red Devil | | | | | |
|------------|---|----------------|-------------|------|-----------|--------|
| | | | | | | |
| Item Code | Item Name | UPC Code | Ship Weight | Reta | ail Price | Stocke |
| Rope & Tap | e Spools | | | | | |
| ME103F | 1/2" x 50' Rope, White - Medium Density | 0 7419720103 8 | 2.3 lbs. | \$ | 106.80 | N |
| ME104F | 5/8" x 40' Rope, White - Medium Density | 0 7419720104 5 | 2.3 lbs. | \$ | 114.40 | N |
| ME105F | 3/4" x 35' Rope, White - Medium Density | 0 7419720105 2 | 2.3 lbs. | \$ | 139.10 | N |
| ME112F | 7/8" x 25' Rope (LOPI), White - Medium Density | 0 7419720112 0 | 2.3 lbs. | \$ | 129.60 | N |
| ИЕ101B | 1/4" x 200' Rope, Bronze - Medium Density | 0 7419740101 8 | 3 lbs. | \$ | 202.30 | Υ |
| ME100B | 5/16" x 75' Rope, Bronze - Medium Density | 0 7419740100 1 | 2.3 lbs. | \$ | 75.90 | N |
| ME100XB | 5/16" x 200' Rope, Bronze - Medium Density | 0 7419741100 0 | 3 lbs. | \$ | 202.30 | Υ |
| ME102B | 3/8" x 75' Rope, Bronze - Medium Density | 0 7419740102 5 | 2.3 lbs. | \$ | 106.10 | N |
| ME102XB | 3/8" x 150' Rope, Bronze - Medium Density | 0 7419741102 4 | 3 lbs. | \$ | 212.00 | N |
| ME107B | 7/16 x 100' Rope, Bronze - Medium Density | 0 7419740107 0 | 3 lbs. | \$ | 141.40 | Υ |
| ME103B | 1/2" x 50' Rope, Bronze - Medium Density | 0 7419740103 2 | 2.3 lbs. | \$ | 106.80 | N |
| ME103B | 1/2" x 100' Rope, Bronze - Medium Density | 0 7419741103 1 | 3 lbs. | \$ | 213.60 | N |
| ME104B | 5/8" x 40' Rope, Bronze - Medium Density | 0 7419740104 9 | 2.3 lbs. | \$ | 114.40 | N |
| ME104XB | 5/8" x 70' Rope, Bronze - Medium Density | 0 7419741104 8 | 2.3 lbs. | \$ | 200.10 | N |
| ME105B | 3/4" x 35' Rope, Bronze - Medium Density | 0 7419740105 6 | 2.3 lbs. | \$ | 139.10 | N |
| ME105XB | 3/4" x 40' Rope, Bronze - Medium Density | 0 7419741105 5 | 2.3 lbs. | \$ | 159.00 | N |
| √E112B | 7/8" x 25' Rope (LOPI), Bronze - Medium Density | 0 7419740112 4 | 2.3 lbs. | \$ | 129.60 | N |
| √E2052B | 1/2" x 100' Tape, Bronze - Medium Density | 0 7419742052 1 | 3 lbs. | \$ | 108.40 | N |
| ME2053B | 5/8" x 100' Tape, Bronze - Medium Density | 0 7419742053 8 | 3 lbs. | \$ | 108.40 | Υ |
| ME2053XB | 5/8" x 150' Tape, Bronze - Medium Density | 0 7419732053 1 | 3 lbs. | \$ | 162.60 | N |
| ME2072B | 3/4" x 100' Tape, Bronze - Medium Density | 0 7419742072 9 | 3 lbs. | \$ | 141.40 | N |
| ME300B | Window Tape - Black - 100', Bronze - Medium Density | 0 7419740300 5 | 3 lbs. | \$ | 307.80 | Y |
| ME310 | 5/16" x 75' Griddle Gasket, Bronze - Medium Density | 0 7419700310 6 | 3 lbs. | \$ | 219.10 | N |
| | ushes, Rods, & Accessories | 074137003100 | 3 103. | ٧ | 213.10 | ., |
| ME84332 | 3" Fiber Pellet Brush, 1/4 - 20 Thread | 0 7419784332 0 | 0.2167 lbs. | \$ | 23.90 | N |
| ME84333 | 4" Fiber Pellet Brush, 1/4 - 20 Thread | 0 7419784333 7 | 0.2167 lbs. | \$ | 26.80 | Y |
| ME84352 | 3" S.S. Pellet Brush, 1/4 - 20 Thread | 0 7419784352 8 | 0.2333 lbs. | \$ | 29.00 | N |
| ME84372 | 4" S.S. Pellet Brush, 1/4 - 20 Thread | 0 7419784372 6 | 0.2667 lbs. | \$ | 31.80 | N |
| ME84373 | 4" Dryer Vent Brush, 1/4 - 20 Thread | 0 7419784373 3 | 0.2833 lbs. | \$ | 31.00 | N |
| ME65012 | 4' Flexible Extension Rod, 1/4 - 20 Thread | 0 7419765012 6 | 2.0333 lbs. | \$ | 20.60 | Y |
| ME30600 | 6" Round Wire Brush, 1/4" NPT | 0 7419730600 9 | 0.9 lbs. | \$ | 32.00 | Υ |
| ИE30700 | 7" Round Wire Brush, 1/4" NPT | 0 7419730700 6 | 0.9 lbs. | \$ | 32.60 | N |
| √E30800 | 8" Round Wire Brush, 1/4" NPT | 0 7419730800 3 | 0.9 lbs. | \$ | 40.20 | N |
| ME30900 | 9" Round Wire Brush, 1/4" NPT | 0 7419730900 0 | 1 lbs. | \$ | 43.90 | N |
| ME31000 | 10" Round Wire Brush, 1/4" NPT | 0 7419731000 6 | 1 lbs. | \$ | 50.10 | Υ |
| ИЕ31200 | 12" Round Wire Brush, 1/4" NPT | 0 7419731200 0 | 1.2 lbs. | \$ | 54.00 | N |
| ИЕ30606 | 6" Square Wire Brush, 1/4" NPT | 0 7419730606 1 | 0.9 lbs. | \$ | 45.50 | N |
| ЛЕ30707 | 7" Square Wire Brush, 1/4" NPT | 0 7419730707 5 | 0.9 lbs. | \$ | 46.60 | N |
| ЛЕ30808 | 8" Square Wire Brush, 1/4" NPT | 0 7419730808 9 | 0.9 lbs. | \$ | 50.20 | N |
| ИЕ31010 | 10" Square Wire Brush, 1/4" NPT | 0 7419731010 5 | 1 lbs. | \$ | 75.30 | Υ |
| ИЕ31111 | 11" Square Wire Brush, 1/4" NPT | 0 7419731111 9 | 1 lbs. | \$ | 78.50 | N |
| ME31212 | 12" Square Wire Brush, 1/4" NPT | 0 7419731212 3 | 1.5 lbs. | \$ | 85.60 | Υ |
| ИЕ31006 | 10" x 6" Rectangular Wire Brush, 1/4" NPT | 0 7419731006 8 | 1.5 lbs. | \$ | 72.50 | N |
| ИЕ31107 | 11" x 7" Rectangular Wire Brush, 1/4" NPT | 0 7419731107 2 | 1.5 lbs. | \$ | 78.70 | N |
| ME31208 | 12" x 8" Rectangular Wire Brush, 1/4" NPT | 0 7419731208 6 | 2 lbs. | \$ | 83.20 | N |

Meeco

Chimney Brushes & Rods



900

| Meeco's | Red Devil | | | | |
|-----------|---|----------------|---------------|--------------|---------|
| WICCCO 3 | , ned bevil | | | | |
| Item Code | Item Name | UPC Code | Ship Weight | Retail Price | Stocked |
| | ushes, Rods, & Accessories | | omp stellgree | | |
| ME33140 | 6" Round Poly Brush, 1/4" NPT | 0 7419733140 7 | 0.9 lbs. | \$ 28.30 | N |
| ME33170 | 7" Round Poly Brush, 1/4" NPT | 0 7419733170 4 | 0.9 lbs. | \$ 30.10 | N |
| ME33190 | 8" Round Poly Brush, 1/4" NPT | 0 7419733190 2 | 0.9 lbs. | \$ 31.90 | Y |
| ME30023 | 4' Fiberglass Extension Rod, 1/4" NPT | 0 7419730023 6 | 0.4792 lbs. | \$ 18.30 | Y |
| ME30018 | 18' Rod Kit (6 ea. of 3'), 1/4" NPT | 0 7419730018 2 | N/A | \$ 97.90 | N |
| ME30024 | 20' Rod Kit (5 ea. of 4'), 1/4" NPT | 0 7419730024 3 | N/A | \$ 82.00 | N |
| ME30071 | 6' Fiberglass Extension Rod, 1/4" NPT | 0 7419730071 7 | N/A | \$ 23.60 | Υ |
| ME70011 | Eye Socket Nipple (Pull Ring), 1/4" NPT | 0 7419770011 1 | 0.0833 lbs. | \$ 9.10 | N |
| ME30601 | 6" Round Wire Brush, 3/8" NPT | 0 7419730601 6 | 0.9 lbs. | \$ 51.70 | N |
| ME30701 | 7" Round Wire Brush, 3/8" NPT | 0 7419730701 3 | 0.9 lbs. | \$ 61.20 | Y |
| ME30801 | 8" Round Wire Brush, 3/8" NPT | 0 7419730801 0 | 0.9 lbs. | \$ 62.30 | Y |
| ME30901 | 9" Round Wire Brush, 3/8" NPT | 0 7419730901 7 | 1 lbs. | \$ 66.70 | N |
| ME31001 | 10" Round Wire Brush, 3/8" NPT | 0 7419731001 3 | 1 lbs. | \$ 70.50 | N |
| ME31201 | 12" Round Wire Brush, 3/8" NPT | 0 7419731201 7 | 1.2 lbs. | \$ 89.30 | N |
| ME30607 | 6" Square Wire Brush, 3/8" NPT | 0 7419730607 8 | 0.9 lbs. | \$ 76.40 | N |
| ME30708 | 7" Square Wire Brush, 3/8" NPT | 0 7419730708 2 | 0.9 lbs. | \$ 80.20 | N |
| ME30809 | 8" Square Wire Brush, 3/8" NPT | 0 7419730809 6 | 0.9 lbs. | \$ 83.80 | N |
| ME31011 | 10" Square Wire Brush, 3/8" NPT | 0 7419731011 2 | 1 lbs. | \$ 97.00 | N |
| ME31112 | 11" Square Wire Brush, 3/8" NPT | 0 7419731112 6 | 1 lbs. | \$ 117.90 | N |
| ME31213 | 12" Square Wire Brush, 3/8" NPT | 0 7419731213 0 | 1.2 lbs. | \$ 132.80 | N |
| ME31007 | 10" x 6" Rectangular Wire Brush, 3/8" NPT | 0 7419731007 5 | 1.5 lbs. | \$ 104.60 | N |
| ME31108 | 11" x 7" Rectangular Wire Brush, 3/8" NPT | 0 7419731108 9 | 1.5 lbs. | \$ 111.80 | N |
| ME31205 | 12" x 8" Rectangular Wire Brush, 3/8" NPT | 0 7419731205 5 | 2 lbs. | \$ 116.50 | N |
| ME33141 | 6" Round Poly Brush, 3/8" NPT | 0 7419733141 4 | 0.9 lbs. | \$ 40.00 | Y |
| ME33171 | 7" Round Poly Brush, 3/8" NPT | 0 7419733171 1 | 0.9 lbs. | \$ 40.70 | N |
| ME33191 | 8" Round Poly Brush, 3/8" NPT | 0 7419733191 9 | 0.9 lbs. | \$ 46.40 | N |
| ME30035 | 4' Fiberglass Extension Rod, 3/8" NPT | 0 7419730035 9 | N/A | \$ 26.70 | N |
| ME30065 | 6' Fiberglass Extension Rod, 3/8" NPT | 0 7419730065 6 | N/A | \$ 30.70 | Y |
| ME70016 | Eye Socket Nipple (Pull Ring), 3/8" NPT | 0 7419770016 6 | 0.075 lbs. | \$ 10.40 | N |

Condar

Thermometers & Matches



Surface Mounted Thermometers

Patented surface mounted thermometers are accurate and long-lasting. Magnetic attachment, wire handle and safety screw included.

| | salet, selen meladear | | | | |
|----------|---|------|-------|---------|---------|
| Item No. | Description | Pkg. | Wt. | Retail | Stocked |
| CD316 | WoodSaver Stovepipe Thermometer | 12 | 1 lb. | \$23.99 | Υ |
| | Economy version in black aluminum with silver markings and red pointer. Markings indicate ranges for too cool (creosote), best operation and overheating. Temperatures up to 900°F. | | | | |
| CD330 | Inferno StoveTop Thermometer | 12 | 1 lb. | 31.99 | Υ |
| CD326 | StoneGard Thermometer for Soapstone Stove Top | | | 29.99 | N |
| CD345 | Optimiser Dual-Zone Stovepipe/Stove Top | 12 | | 29.99 | N |



Chimgard^o



WoodSave

Probe Thermometers

Patented design for corrosion resistance and swift heat transmission. Complete with mounting hardware.

| CD339 | FlueGard™ Thermometer | 6 | 1 lb. | 38.99 | Υ |
|-------|--|---|-------|-------|---|
| | Best probe thermometer for flue pipes up to 8" in diameter. Durable genuine porcelain | | | | |
| | enamel with yellow and orange zones clearly indicated on brown case showing | | | | |
| | temperatures in the center of the flue pipe at a glance. 4" stem length; requires 1/4" | | | | |
| | access. Readings up to 1700°F. Rugged steel case. | | | | |



Flue Gas



FlueGard™

300

Condar

Combustors & Air Supply Ventilator


Catalytic Combustors

More heat from less wood! Replacing a worn-out combustor brings new life to an aging stove! Condar uses the highest grade ceramics and verified platinum/palladium catalyst loading for peak performance. Sizes not listed below are available by special order for any EPA-certified catalytic stove.

| Item No. | Description | Height | Pkg. | Cells | Wt. per inch | Retail | Stocked |
|----------|----------------|--------|------|-------|--------------|----------|---------|
| CDCC001 | 6" Round | 2" | 1 | 25 | 3 lbs. | \$327.99 | Υ |
| CDCC100 | 7" Round | 2" | 1 | 16 | 4 lbs. | 405.99 | N |
| CDCC251 | 2.5"W x 6.5"L | 2" | 1 | 16 | 3 lbs. | 245.99 | N |
| CDCC255 | 2.5"W x 15.3"L | 3" | 1 | | 3 lbs. | 878.99 | N |
| CDCC257 | 2.5"W x 13"L | 2" | 1 | | 4 lbs. | 440.99 | N |
| CDCC508 | 3.5"W x 5.5"L | 2" | 2 | | 3 lbs. | 338.99 | N |
| CDCC555 | Opel 2000 | | | | | 479.99 | N |



Catalytic Combustors



Catalytic Combustors material close up

Combustor Reference List

This is a partial list of stove models and their corresponding catalytic combustors. Please call AES Inside Sales for additional makes and models that are not listed.

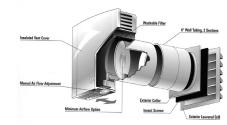
| Blaze King | | | | |
|-------------------------------------|---------|--|--|--|
| 2200 | CDCC508 | | | |
| KEJ-1100 | CDCC100 | | | |
| KEJ-1300 | CDCC100 | | | |
| KING (early) | CDCC100 | | | |
| PRINCESS | CDCC100 | | | |
| Consolidated Dutchwest | | | | |
| ANDIRONDACK | CDCC001 | | | |
| DUTCHWEST (224, 264, 288 - 1990) | CDCC001 | | | |
| FEDERAL/AIRTIGHT | CDCC001 | | | |
| ROCKY MOUNTAIN | CDCC001 | | | |
| SENECA | CDCC001 | | | |
| SEQUOIA PRE 1990 | CDCC100 | | | |
| SEQUOIA (1990+) | CDCC001 | | | |

| Earthstove | | | | | |
|------------------|---------|--|--|--|--|
| 1000C | CDCC001 | | | | |
| 1003C | CDCC255 | | | | |
| BV400 | CDCC255 | | | | |
| BV4000 | CDCC255 | | | | |
| Hearthstone | | | | | |
| I, II (85-88) | CDCC001 | | | | |
| Vermont Castings | | | | | |
| DEFIANT | CDCC257 | | | | |
| ENCORE | CDCC257 | | | | |
| FEDERAL (1990+) | CDCC001 | | | | |
| INTREPID | CDCC251 | | | | |
| SENECA | CDCC001 | | | | |
| SEQUOIA PRE 1990 | CDCC100 | | | | |
| SEQUOIA (1990+) | CDCC001 | | | | |
| WINTERWARM | CDCC257 | | | | |

Air Supply Ventilator

Every home needs fresh air. Whether to provide make-up air for a stove or fireplace, helping to prevent negative pressure drafting problems or to improve the quality of the indoor environment. Condar's Air Supply Ventilator is the smart way to provide your home with filtered, draft-free fresh air. Requires no electricity and only a 4" hole in the wall. Simple to use and install. Made of tough paintable ABS polymer plastic. Comes complete with two tubes, dust filter and hardware pack. Dimensions: Interior cover 6" x 6" x 2". Exterior grille 5.5" x 5.5". Tube dimensions 4" diameter x 6" long. Three-year limited warranty.

| Item No. | Description | Wt. | Retail | Stocked |
|----------|-----------------------|--------|----------|---------|
| CDASV90 | Air Supply Ventilator | 2 lbs. | \$129.99 | Υ |





See section 600 of this catalog for additional accessory products from Condar!

HY-C Stoveboard



Protect floors from intense heat, hot coals, ashes and soot that wood stoves can produce. Extend and protect the floor in front of a fireplace or place under other heating appliances such as kerosene, gas and electric heaters. These UL listed stoveboards may also be used as wall shields. A wall spacing kit is recommended for mounting all types of stoveboards. HCULSK includes necessary hardware and metal spacers to extend stoveboard 1" from walls, providing air space that helps protect combustible walls from heat and fire damage.

| Item No. | Description | Pkg. | Wt. | Retail | Stocked |
|---------------|---|------|---------|----------|---------|
| HCT2UL1848BL1 | Hearth Extender, Black Oxide, 18" x 48" | 1 | 12 lbs. | \$110.99 | Υ |
| HCT2UL3648BL1 | Floor Protector, Black Oxide, 36" x 48" | 1 | 25 lbs. | 243.99 | Υ |
| HCULSK | Wall Spacing Kit, 8 Metal Spacers | 1 | 2 lbs. | 35.99 | Υ |

Perma-Chink

Acrylic Mortar Sealant

Excellent for exterior and interior use. Won't "flake" or "powderout" like conventional mortar. Perma-Chink is textured mortar made of pure flexible acrylic that adheres and stretches to maintain a tight seal eliminating heat loss and air infiltration. An excellent product for minor mortar repair. Professionals in the glass fireplace door business make Perma-Chink their choice for final finish grout work on custom and standard fit doors. Gray tinted formula. 12 tubes per case.

| Item No | Description | Wt. | Retail | Stocked |
|----------|--|---------|---------|---------|
| AESTG224 | Perma Chink Mortar Sealant, 11oz. tube | 14 lbs. | \$30.10 | Υ |



Flitz

Metal Polish

Metal Polish



Watch oxidation, tarnish and rust melt away with ease. Flitz Metal Polish is a concentrated cream that is unequaled in its ability to clean, polish, deodorize and protect for up to six months. Unsurpassed for removing rust, tarnish, heat discoloration, lime deposits, hard water stains, fresh and salt water corrosion, oxidation, lead and powder residue, fingerprints, graffiti, flies, tar, tree sap and more! Safe for stove tops, window and door frames, leaded glass, antique jewelry and silver.

| FIBU03511 | 1.76 oz. Tubes w/Counter Display | 20 | 4 lbs. | \$18.99 | Υ |
|-----------|----------------------------------|----|---------|---------|---|
| FIBU03515 | 5.29 oz. Tubes w/Counter Display | 10 | 6 lbs. | 37.79 | Υ |
| FICA03518 | 2 lb. Industrial Can | 6 | 15 lbs. | 87.79 | N |



FIBU03511



FIBU03515



FICA03518

Maintenance, Installation & Testing Equipment

500

Speedy White

Hearth & Stove Cleaner

Speedy White Hearth and Stove Cleaner is the only truly versatile fireplace cleaner on the market today. Due to its special cleaning capabilities and dirt-cutting formula, there's really nothing like it out there now!

Speedy White cleans and beautifies all fireplaces and stove surfaces. This versatile product also cleans brick and stone, cloth, vinyl, carpeting and plastics. Consumers have found countless uses for Speedy White including cleaning whitewall tires, grimy plastic computer enclosures, keyboards and much more. It's an all purpose cleaner that will make your customers return for more. Complete with a "hassle-free" Complete Satisfaction Guarantee!

| Item No. | Description | Pkg. | Wt./Cs. | Retail | Stocked |
|-----------|--|------|---------|---------|---------|
| SW22 | Speedy White Cleaner, 22 oz. Trigger Spray | 12 | 22 lbs. | \$14.49 | Υ |
| SWGAL4000 | Speedy White Cleaner, 1 Gallon | 4 | | 39.99 | N |

Forrest Paint

Gasket and Sealant



| Forrest Pa | int - Gasket and Sealant | | | | |
|-----------------------|---|-------------|-------------|--------------|---------|
| | | | | | |
| Item Code | Item Name | UPC Code | Ship Weight | Retail Price | Stocked |
| White Fibergla | ss Rope Gasket | | | | |
| FPW1408 | 1/4" Width - 8' Length | 31956304997 | 1 lbs. | \$ 13.49 | Υ |
| FPW3808 | 3/8" Width - 8' Length | 31956305000 | 1 lbs. | \$ 15.19 | Υ |
| FPW1208 | 1/2" Width - 8' Length | 31956305017 | 1 lbs. | \$ 20.49 | Υ |
| FPW5808 | 5/8" Width - 8' Length | 31956305024 | 1 lbs. | \$ 25.19 | Υ |
| FPW3408 | 3/4" Width - 8' Length | 31956305031 | 1 lbs. | \$ 28.19 | Υ |
| FPW10008 | 1" Width - 8' Length | 31956305048 | 1 lbs. | \$ 42.79 | Υ |
| FPW11408 | 1-1/4" Width - 8' Length | 31956305055 | 2 lbs. | \$ 53.99 | Υ |
| Black Fiberglas | s Rope Gasket | | | | |
| FPB7808L | 7/8" Width - 8' Length - for Lopi Products | 31956305062 | 1 lbs. | \$ 40.29 | Υ |
| FPB7808CS | 7/8" Width - 8' Length - for Country Products | 31956305079 | 1 lbs. | \$ 45.49 | Υ |
| Black Tape Gas | ket w/Adhesive Back | | | | |
| FPTB780316 | 7/8" Width - 3/16" Channel - 1/2" Adhesive | 31956305086 | 1 lbs. | \$ 23.99 | Υ |
| FPTB180316VC | 3/16" V.C. | 31956305093 | 2 lbs. | \$ 21.29 | N |
| FPTB18058 | 5/8" Matrix | 31956305109 | 1 lbs. | \$ 25.19 | Υ |
| FPTB18034 | 3/4" Matrix | 31956305116 | 1 lbs. | \$ 26.79 | N |
| Accessories | | | | | |
| FP13M200 | Gasket Cement, 4 oz. Bottle | 31956305123 | 1 lbs. | \$ 7.99 | Υ |
| Silicone Sealan | t | | | | |
| FP13M050 | RTV Clear Silicone Sealant, 10.1 oz. | 31956308247 | 1 lbs. | \$ 25.19 | Υ |
| FP13M250 | RTV Black Silicone Sealant, 10.1 oz. | 31956014315 | 1 lbs. | \$ 25.19 | Υ |
| FP13M350 | RTV Red Oxide Silicone Sealant, 10.1 oz. | 31956014322 | 1 lbs. | \$ 27.49 | Υ |
| High Temperat | ure Sealant | | | | |
| FP13M230 | High Temperature Sealant-Black | 31956311278 | 1 lbs. | \$ 41.99 | Υ |

Stove Gasket

AES and Rutland Brands

Rope Gasket Spools

| Item No. | Width | Length/Type | Pkg. | Wt. | Retail | Stocked |
|----------------|--------------|--|------|--------|---------|---------|
| AES12 | 1/2" | 50' Rope Gasket | 1 | 3 lbs. | \$99.00 | Υ |
| AES12-30 | 1/2" | 30' Rope Gasket LIMITED TO STOCK ON HAND | 1 | 3 lbs. | 51.99 | Υ |
| AES34 | 3/4" | 35' Rope Gasket | 1 | 6 lbs. | 152.00 | Υ |
| AES38 | 3/8" | 75' Rope Gasket | 1 | 4 lbs. | 115.00 | Υ |
| AES58 | 5/8" | 40' Rope Gasket | 1 | 3 lbs. | 127.00 | Υ |
| AES78C | 7/8" | 30' Rope For Country Products Rope (firm, dense) | 1 | 4 lbs. | 169.00 | Υ |
| AES78L | 7/8" | 25' Rope For Lopi Products (loose weave) | 1 | 3 lbs. | 128.00 | Υ |
| AES1 | 1" | 30' Rope Gasket | 1 | 6 lbs. | 168.00 | Υ |
| AES114 | 1-1/4" | 25' Rope Gasket | 1 | 8 lbs. | 212.00 | Υ |
| AES516 | 5/16" | 75' Rope Gasket | 1 | lbs. | 101.00 | Υ |
| AESTADPOLE | 1/2" - 1" | 30' Tape Gasket | 1 | lbs. | 197.00 | Υ |
| Flat Gasket Sp | ools, 1/8" T | hick | | | | |
| AES118 | 1" | 100' Tape Gasket | 1 | 4 lbs. | 186.00 | Υ |
| AES3418 | 3/4" | 100' Non-Adhesive | 1 | 4 lbs. | 163.00 | Υ |
| AES301W | 3/4" | 100' Self-adhesive Window Channel (white) | 1 | 3 lbs. | 173.00 | Υ |
| AES301B | 3/4" | 100' Self-adhesive Window Channel (black) | 1 | 3 lbs. | 249.00 | Υ |
| AES304B | 1/2" - 1" | 30' Self-adhesive (black) | 1 | 1 lbs. | 345.00 | Υ |
| | | | | | | |

Rutland PrePackaged Gasket

GraphoGlas black graphite impregnated fiberglass for greater resistance.

| Item No. | Width | Length/Type | Pkg. | Wt. | Retail | Stocked |
|----------|------------|---|------|--------|---------|---------|
| RT91N | 1/4"-5/16" | 7' Rope Gasket | 12 | 2 lbs. | \$12.88 | Υ |
| RT91 | 3/8" | 7' Rope Gasket | 12 | 3 lbs. | 13.78 | Υ |
| RT92 | 1/2"-5/8" | 5' Rope Gasket | 12 | 4 lbs. | 16.13 | Υ |
| RT92W | 3/4" | 7' Rope Gasket | 12 | 7 lbs. | 21.97 | Υ |
| RT94 | 1" | 6' Rope Gasket | 6 | 7 lbs. | 43.97 | Υ |
| RT96W-6 | 5/8" | 7' Rope Gasket | 6 | 6 lbs. | 28.93 | N |
| RT90 | 5/8" | 7' Tape Gasket | 12 | 3 lbs. | 12.19 | Υ |
| RT95-6 | 5/8" | 7' Tape Gasket | 6 | 4 lbs. | 22.62 | N |
| RT93 | 11/16" | 4-1/2' Self-adhesive Window Channel (Black) | 12 | 2 lbs. | 17.35 | Υ |
| RT105 | 1-1/2" | 10' Insert Surround Insulation | 6 | 3 lbs. | 29.33 | Υ |
| RT720 | 5/8" | 157' Tape Gasket | 1 | 4 lbs. | 157.77 | N |
| RT721 | 5/16" | 200' Rope Gasket | 1 | 4 lbs. | 174.15 | Υ |
| RT721N | 1/4" | 200' Rope Gasket | 1 | 4 lbs. | 188.19 | N |
| RT722 | 3/8" | 132' Rope Gasket | 1 | 5 lbs. | 172.43 | Υ |
| RT723 | 1/2" | 88' Rope Gasket | 1 | 5 lbs. | 168.07 | N |
| RT726 | 1" | 25' Rope Gasket | 1 | 6 lbs. | 155.36 | Υ |
| RT729 | 13/16" | 90' Thin Style Window Tape 1/8" Thick | 1 | 4 lbs. | 239.07 | N |

Rutland Gasket Cement

Black silicate-ceramic type stove cement adheres all types of gasket materials to airtight stoves. Bonds metal to metal and fiberglass gaskets to metal. Withstands temperatures to 2000° F.

| RT77 | Gasket Cement, 3 oz. Tube | 12 | 6 lbs. | \$9.46 | Υ |
|-------|---|----|---------|--------|---|
| RT78 | Gasket Cement, 11 oz. Cartridge | 12 | 18 lbs. | 10.39 | Υ |
| RT77E | Gasket Cement, Thin EZ Spread, 3 oz. Tube | 12 | 5 lbs. | 8.94 | Υ |
| RT78E | Gasket Cement, Thin-EZ Spread, 11 oz. Cartridge | 12 | 14 lbs. | 10.36 | Υ |
| | Comes with handy brush top applicator. | | | | |



Gasket Cement

100

Rutland Service Products

300

500

Maintenance, Installation & Testing Equipment

Cements & Mortars

Black Furnace Cement

Highly adhesive non-asbestos formula that sticks to metal and withstands over 2000°F.

| Item No. | Description | Pkg. | Wt./Cs. | Retail | Stocked |
|----------|--|------|---------|--------|---------|
| RT64C | Black Furnace Cement, 10 oz. Cartridge | 12 | 18 lbs. | \$9.97 | Υ |
| RT64A | Black Furnace Cement, 1/2 Pint | 12 | 14 lbs. | 8.62 | Υ |
| RT64 | Black Furnace Cement, 1 Pint | 12 | 26 lbs. | 12.94 | Υ |
| RT65 | Black Furnace Cement, 1 Quart | 6 | 26 lbs. | 20.90 | Υ |



Black Furnace Cement

Fireplace Mortar

A strong bonding cement that cures rock hard with heat for rejointing and repairing fireplaces.

| RT63 | Fireplace Mortar, Black, 10 oz. Cartridge | 12 | 16 lbs. | \$8.56 | Υ |
|-------|---|----|---------|--------|---|
| RT63B | Fireplace Mortar, Buff, 10 oz. Cartridge | 12 | 17 lbs. | 8.56 | Υ |
| RT63G | Fireplace Mortar, Gray, 10 oz. Cartridge | 12 | 16 lbs. | 8.56 | Υ |



STOVO Stove Mortar

A premixed general purpose asbestos-free cement for repairing stoves, fireplaces and furnaces. Can

Stovo Stove Mortar, Buff, 1 Quart 6 25 lbs. \$18.94

Gray Furnace Cement



Fireplace Mortar



Refractory Cement









RT211



also be used for relining firebrick in boilers and incinerators.

| Cements and Adhesives | | | | | | |
|-----------------------|--|----|---------|---------|---|--|
| IRIX9 | Chimney Masonry Patch, 10 oz. Cartridge NOT FOR SALE IN CALIFORNIA | 12 | 18 lbs. | \$13.78 | Υ | |

| The Follow | ving Items Do NOT Qualify For Freight Allowance: | | | | |
|------------|--|----------------|--------------------|-----------|---|
| RT610 | Refractory Cement (Mortar), 1/2 Gal. | 6 | 50 lbs. | \$35.81 | Υ |
| RT611 | Refractory Cement (Mortar), 1 Gal. | 2 | 32 lbs. | 66.57 | Υ |
| | A high-temperature silicate cement for setting of pre-mixed formula. | r resurfacing | firebrick. Asbes | tos-free, | |
| RT600 | Castable Refractory Cement, 12-1/2 lb. Pail | 2 | 27 lbs. | \$71.52 | Υ |
| RT601 | Castable Refractory Cement, 25 lb. Bag | 1 | 27 lbs. | 114.38 | Υ |
| | A dry mix fire clay that allows the ability to cast f | firebrick on-s | ite as well as rel | line wood | |

| RT211 | Dry Mix 211-Refractory Mortar, 10 lb. Pail | 4 | 45 lbs. | \$55.70 | N | 1 |
|-------|--|----------|--------------|---------------|-------|---|
| | A dry blend which, when mixed as directed with water | er produ | ces a medium | า-duty, non-v | vater | |
| | | | | | | , |

stove fire beds and repair fireplace floors. Withstands 2000ºF.

soluble, calcium aluminate refractory mortar which meets or exceeds all the requirements of the National Fire Protection Association standard NFPA211.

Fire Brick

01/25

| RT6041 | Firebrick Intermediate Duty, 6 bricks per box | 2 | 48 lbs. | \$66.15 | N |
|--------|--|-----------|-----------------|---------|---|
| | Rebuild or repair fireboxes, for temperatures up to 22 | .00° F. 9 | " x 4.5" x 1.25 | ;" | |

Rutland Service Products

Silicone Sealants & Log Bright

Black Latex 800° Seal It Right Silicone Sealant

Apply for installation and maintenance of direct-vent gas burning systems. Seals gas duct and pipe flanges as well as the firebox of direct-vent fireplaces and sealing pellet stove vent applications. Acid-resistant seal remains flexible in heat environments of up to 800°F and will not shrink or turn brittle.

| Item No. | Description | Pkg. | Wt./Cs. | Retail | Stocked |
|----------|--|------|---------|---------|---------|
| RT641 | 800° Seal It Right Silicone Sealant, 10.3 oz. Cartridge NOT FOR SALE IN CALIFORNIA | 12 | 15 lbs. | \$24.90 | Υ |

Black Later Black

RTV Silicone Cartridge

Super Red 600° RTV Silicone Sealant

An odorless ultra-performance sealant that prevents corrosion to copper or galvanized chimney flashings. Forms a tough rubbery seal and stays flexible even in heat environments of up to 550°F.

| RT76R 600° RTV Silicone Super Red, 10 oz. Cartridge | 12 | 10 lbs. | \$49.85 | Υ | |
|---|----|---------|---------|---|--|
|---|----|---------|---------|---|--|

500° RTV Silicone Sealant

500°F heat resistant silicone sealant forms a tough rubbery adhesive seal. Used for sealing fireplace inserts, stoves, flashings - anywhere a black or translucent permanent elastic seal is needed.

| RT76 | 500° RTV Silicone Sealant, Black, 11 oz. Cartridge | 12 | 10 lbs. | \$33.04 | Υ |
|--------|--|----|---------|---------|---|
| RT76A | 500° RTV Silicone Sealant, Black, 2.7 oz. Tube | 12 | 3 lbs. | 18.06 | Υ |
| RT76C | 500° RTV Silicone Sealant, Clear, 11 oz. Cartridge | 12 | 10 lbs. | 33.38 | Υ |
| RT76CT | 500° RTV Silicone Sealant, Clear, 2.7 oz. Tube | 12 | 3 lbs. | 17.81 | Υ |

Paint

| RT80 | 1200°F Flat Black Stove Spray Paint, 16 oz. | 12 | 13 lbs. | \$25.91 | Υ |
|------|---|---------|---------|---------|---|
| RT81 | 1200°F Flat Black Stove Paint, 1 Pint | 6 | 7 lbs. | 46.64 | Υ |
| | Resists peeling and blistering to 1200°F. Renews finish on steel of | r iron. | | | |

| LUE DI IEITE GAS LUE NEDIACEITICITE ACCESSUITES | Log Bright | Gas Log | Replacement | Accessories |
|---|------------|---------|-------------|-------------|
|---|------------|---------|-------------|-------------|

| 0 0 | • . | | | | |
|---------|------------------------------------|---|--------|---------|---|
| RT570-6 | Gas Log Soot Remover, 16 oz. Spray | 6 | 8 lbs. | \$19.49 | Υ |



RTV Silicone



RT5CS



Gas Log Soot Remover

300

Maintenance, Installation & Testing Equipment

Rutland Service Products

100

Soot Removers & Cleaners

Soot Sweep Remover

Lower the ignition temperature of carbon to effectively aid soot removal. Unlike competitive products, Soot Sweep doesn't contain sodium chloride which attacks iron or steel stoves. Use in non-airtight stoves or fireplaces.

| Item No. | Description | Pkg. | Wt./Cs. | Retail | Stocked |
|----------|---|------|---------|--------|---------|
| RT100 | Soot Sweep Soot Remover, 1 lb. | 12 | 14 lbs. | \$9.36 | Υ |
| RT100B | Soot Sweep Soot Remover, 2 lbs. | 6 | 14 lbs. | 18.65 | Υ |
| RT100S | Kwik-Shot Soot Stopper, 3 oz. Stick | 36 | 10 lbs. | 5.27 | Υ |
| | No mess, toss-in stick for easy chimney soot removal. | | | | |
| | Removes creosote while producing colorful flames. | | | | |

Creosote Remover

Weekly application helps prevent creosote and soot build-up in chimneys. Catalytic action reduces accumulated deposits and lets fire burn cleaner. Not a substitute for regular thorough cleaning, but it makes that job easier.

| RT97 | Creosote Remover, 1 lb. Powder | 12 | 14 lbs. | \$12.80 | Υ |
|-------|--------------------------------------|----|---------|---------|---|
| RT98 | Creosote Remover, 2 lb. Powder | 6 | 14 lbs. | 26.69 | Υ |
| RT97L | Creosote Remover, 1 Quart Spray | 6 | 15 lbs. | 25.74 | Υ |
| RT97S | Toss-In Creosote Remover, 3 oz. Tube | 36 | 10 lbs. | 4.92 | N |

THE SHAPE STATE OF THE STATE OF

RT100S

White-Off Glass Cleaner

Formulated to remove the white mineral build-up on glass fireplace doors caused by gas log or coal fires. Guaranteed against harming glass, stainless steel, porcelain, chrome or ceramic tile.

| RT565 | White-off Glass Cleaner, 8 oz. | 12 | 9 lbs. | \$12.02 | Υ |
|------------|--|----|---------|---------|---|
| Deodorants | , Cleaners and Polish | | | | |
| RT836 | Brick & Stone Cleaner, 1 Pint Spray | 6 | 8 lbs. | \$11.75 | Υ |
| RT84 | Hearth Conditioning Glass Cleaner, 8 oz. | 12 | 9 lbs. | 10.97 | Υ |
| RT82 | Fireplace, Glass & Hearth Cleaner, 1 Qt. Spray | 6 | 15 lbs. | 15.84 | Υ |
| RT72 | Liquid Stove Polish, 1/2 Pint NOT FOR SALE IN CALIFORNIA | 12 | 9 lbs. | 13.05 | Υ |
| RT70 | Paste Stove Polish, 5-1/2 oz. Tube NOT FOR SALE | 12 | 7 lbs. | 11.29 | Υ |



Soot Sweep



RT565

Rutland Service Products

Firestarters & Misc.

One Match Gelled Firestarter

The convenient, safe "one match" firestarter in a bottle. Ignites easily and safely without splashing or dangerous flare-ups.

| Item No. | Description | Pkg. | Wt./Cs. | Retail | Stocked |
|----------|--------------------------------------|------|---------|--------|---------|
| RT48 | One Match Gelled Firestarter, 8 oz. | 12 | 7 lbs. | \$10.8 | Υ |
| RT49 | One Match Gelled Firestarter, 16 oz. | 12 | 13 lbs. | 16.07 | Υ |
| RT49Q | One Match Gelled Firestarter, 1 qt. | 12 | 25 lbs. | 23.75 | Υ |



Safe Lite Firelighters

Lights quickly and easily burns 8-12 minutes even when wet! Suitable for charcoal grills, fireplaces, wood and pellet stoves as well as campfires. The solid fuel alternative to liquid charcoal firestarters. A non-explosive, non-toxic product that won't produce dangerous flare-ups and will not flavor food. These compressed woodchip and wax-based squares contain 10% recycled wood and paper fiber. Meets or exceeds California and SCAQMD rules for clean-burning charcoal-lighter.

| RT50B | Safe Lite Firelighter, Carton, 144 Piece | 8 | 42 lbs. | \$39.50 | Υ |
|-------|--|----|---------|---------|---|
| RT50C | Safe Lite Firelighter, Carton, 24 Piece | 24 | 22 lbs. | 7.78 | Υ |

One Match Firestarter



RT50C

Rainbow Flame Crystals

Granular crystals. Relax and enjoy a colorful fiesta of intense blue and green flames in a gas log or natural wood fireplace. Packaged in a convenient counter display box.

| RT715 | Rainbow Flame Crystals, 16 oz. | 12 | 15 lbs. | \$14.04 | Υ |
|--------|---------------------------------------|----|---------|---------|---|
| RT715S | Rainbow Flame Crystal Stick, 1.45 oz. | 24 | 3 lbs. | 5.33 | Υ |

Hearth Accessories

| | Almost a foot long for added safety and longer burn time. Strike on box. HAZARDOUS MATERIAL. AUTO FREIGHT ONLY, NO GROUND OR AIR SHIPMENTS VIA UPS. | | | | |
|----------|---|----|---------|---------|------|
| RT701 | Stove Thermometer | 12 | 3 lbs. | \$34.96 | LTSD |
| | Placed on flue pipe, stovetop or door this magnetic thermometer tells at a glance whether your stove is operating efficiently. | | | | |
| RT620 | Damp Gone, 12 oz. | 12 | 11 lbs. | \$9.93 | N |
| RT30360R | Stack-N-Store Log Rack Bracket, 4 brackets | 6 | 27 lbs. | 37.11 | Υ |



RI/1



RT716



RT701

Rutland Service Products

Chimney Brushes



Fires are great when they're blazing away in stoves and fireplaces. But if there's a fire roaring up your chimney, you have a real problem. Surprisingly, 8% of all home fires start in the chimney. Talk to people who have had chimney fires and they will tell you about the telltale "freight train" inside the wall - the ominous sound of burning creosote.

Creosote is the highly combustible tarry residue that collects on chimney walls. The more softwood you burn or the "cooler" the fire, the more buildup you get. The best way to prevent chimney fires is to reduce creosote buildup. Using a creosote fighter on a regular basis is a good first step and is quick and easy to do. But there is no alternative for a thorough chimney cleaning- and for that you need a good chimney brush.

Rutland has chimney brushes for every shape and size flue. Extensions allow you to reach from rooftop to cellar cleanout where you may be amazed at the pile of creosote that's been scrubbed off by the brush's stiff bristles.

Pellet Stove Brushes

For cleaning pellet stoves, turns sharp radius without getting caught in tight corners. Brush filament is 0.020" poly.

| Item No. | Description | Pkg. | Wt. | Retail | Stocked |
|----------|------------------------------|------|---------|---------|---------|
| RT17409 | 3" w/10' Flexible Handle | 4 | 3 lb. | \$33.21 | Υ |
| RT17410 | 4" w/10' Flexible Handle | 4 | 3 lb. | 33.92 | Υ |
| RT17419 | 3" w/20' Flexible Handle | 4 | 4 lb. | 34.76 | Υ |
| RT17420 | 4" w/20' Flexible Handle | 4 | 4 lb. | 35.96 | Υ |
| RT10672 | 72" Fiberglass Extension Rod | 24 | 16 lbs. | 26.52 | N |

Pellet Stove Brushes

Made from quality nylon bristles. Exceptional heavy-duty ball tip that guides the bristles through the narrow flue. Slender rods (.240) are manufactured in 5' lengths with 1/4" fittings, made from reinforced poly and designed to easily maneuver through 30° and 40° offsets. Handle length may vary slightly.

| RTPS3 | 3" Round | 4 | 1 lb. | \$19.30 | Υ |
|--------|---------------|----|-------|---------|---|
| RTPS4 | 4" Round | 4 | 1 lb. | 24.53 | Υ |
| RT25P5 | Extension Rod | 10 | 4 lb. | 24.74 | Υ |

Rutland Service Products

Chimney Brushes & Accessories

Round, Square & Rectangular Chimney Sweep Wire Chimney Brushes

Pipe thread is 1/4". Individual Package.

| Item No. | Description | Pkg. | Wt. | Retail | Stocked |
|----------|----------------------|------|--------|---------|---------|
| RT16406 | 6" Round | 4 | 7 lbs. | \$34.43 | Υ |
| RT16408 | 8" Round | 4 | 7 lbs. | 46.18 | N |
| RT16409 | 9" Round | 4 | 7 lbs. | 49.66 | N |
| RT16506 | 6" Square | 1 | 3 lbs. | 48.55 | N |
| RT16510 | 10" Square | 1 | 3 lbs. | 83.61 | N |
| RT16511 | 11" Square | 1 | 3 lbs. | 89.08 | N |
| RT16532 | 11" x 7" Rectangular | 1 | 3 lbs. | 86.54 | N |
| RT16533 | 12" x 8" Rectangular | 1 | 3 lbs. | 91.12 | Ν |



Polypro Chimney Brush

Round Poly Chimney Sweep Poly Chimney Brushes

Pipe thread is 1/4". For insulated metal chimneys and oil flues. Helps prevent damage.

| - | - | - | _ | | | |
|---------|----------|---|--------|---------|---|--|
| RT16906 | 6" Round | 4 | 5 lbs. | \$30.88 | Υ | |
| RT16908 | 8" Round | 4 | 6 lbs. | 35.04 | N | |

ProKleen Wizard Rotary Loop Brush

Rotary action removes thin layers of accumulated glazed creosote, roughing up surface glaze for faster penetration of liquid creosote remover treatments.

| RTWRL14 | 14" Replacement Loop | 5 | 4 lbs. | \$62.32 | LTSD |
|---------|----------------------|---|--------|---------|------|
| RTWRL24 | 24" Replacement Loop | 5 | 6 lbs. | 63.04 | LTSD |



Sweeps All Chimney Brush

Super Duty Fiberglass Extension Rods

Rods snap together, adapter needed to properly secure

| | , | | | | |
|---------|---|----|---------|---------|------|
| RT60XT6 | 6' x .480" Diameter x 3/8" NPT | 10 | 13 lbs. | \$30.70 | LTSD |

Pull-through Loops

A loop designed to attach to the line of chimney brushes for two rope or rope and weight method of chimney cleaning. Packaged for display.

| • | | | | | |
|----------|-----------|----|-------|--------|---|
| RTW38PTL | 3/8" Loop | 12 | 1 lb. | \$5.73 | Υ |
| RT16202 | 1/4" Loop | 12 | 1 lb. | 5.35 | Υ |

Brush and Rod Adapters

Adapts varying sizes of chimney brushes and rods together. Packaged for display.

| RT1438 | 1/4" to 3/8" NPT Adapter | 12 | 2 lb. | \$12.63 | Υ |
|--------|--------------------------|----|-------|---------|---|



Wizard Loop Brush

Jacuum Accossorios

| acuum Accessories | | | | | | | |
|-------------------|--|---|--------|---------|------|--|--|
| RTAWS211FK | Sentinel Diffuser Filter for Sootsweeper | 5 | 2 lbs. | \$44.16 | LTSD | | |
| RTAWS900 | Black PVC/Poly Hose 4" x 10' | | 9 lbs. | 250.49 | ITSD | | |



200

600

700

Maintenance, Installation & Testing Equipment

Rutland Service Products

TLC Chimney Brushes & Accessories



Introducing the new Torque Lock Connector (TLC) from Rutland! This quick disconnect system is easy-to-use and will save you time. The TLC system is being used on all of Rutland's brushes, rods and tools, eliminating the need for adapters! The large button is easy to press with gloves on, also its recessed design helps avoid unexpected disconnects.

Fiberglass Extension Rods - TLC

Rods snap together to extend into chimney.

| Item No. | Description | Pkg. | Wt. | Retail | Stocked |
|----------|---------------------------------|------|---------|---------|---------|
| RT59FT4 | 4' x .440" Dia. x TLC Connector | 25 | 20 lbs. | \$20.92 | LTSD |

ProFlex Heavy Duty Polypropylene Rods - TLC

Flexible extension rods that can reach where others can't. Use TLC SweepsAll brushes with these rods.

| RTPFT785 5' x 7/8" Diameter | 10 | 12 lbs. | \$48.94 | LTSD | |
|-----------------------------|----|---------|---------|------|--|
|-----------------------------|----|---------|---------|------|--|

Extension Rods

ProKleen Steel Extension Rods - TLC

For use with TLC ProKleen brushes, these rods have snap-lock fittings that allow them to rotate in either direction while connected to 1/2" drill without coming apart.

| RT57ST25 30" x 1/4" Diameter | 10 | 8 lbs. | \$37.76 | LTSD | |
|------------------------------|----|--------|---------|------|--|
|------------------------------|----|--------|---------|------|--|

Adapters

Allows you to use older style brushes and rods with the new TLC system.

| RT38FTF | 3/8" Female to TLC Female | 6 | 2 lbs. | \$11.32 | LTSD | |
|---------|---------------------------|---|--------|---------|------|--|
|---------|---------------------------|---|--------|---------|------|--|

Polypro Chimney Brushes - TLC

Use on coal and oil flues where the acids deteriorate steel bristles. 0.075" Poly filaments resist acids.

| RTPBT8 8" Round | 4 | 7 lbs. | \$40.74 | Υ | |
|-----------------|---|--------|---------|---|--|
|-----------------|---|--------|---------|---|--|



Polypro Chimney Brush

Rutland Service Products

TLC Chimney Brushes & Accessories

Professional Choice Wire Brushes - Heavy Duty - TLC

Single spiral 0.177 diameter spindle design with heavy duty plated TLC connector. 22-gauge 0.028" oil tempered wire bristles.

| Item No. | Description | Pkg. | Wt. | Retail | Stocked |
|----------|-------------|------|--------|---------|---------|
| RTPCT8 | 8" Round | 4 | 8 lbs. | \$36.80 | LTSD |



Master Sweep Wire Chimney Brush, Round

Master Sweep Wire Brushes - Commercial Duty - TLC

Constructed in a heavy duty double spiral configuration, 0.177 diameter spindle design with a plated TLC connector plus 7" of fill of 2 on 2 high-density, oil-tempered wire bristles in 22-gauge 0.028" for uniform, rugged bristle distribution.

| RTMST6 | 6" Round | 1 | 2 lbs. | \$45.40 | LTSD | |
|---------|----------------|---|--------|---------|------|--|
| RTMST8 | 8" Round | 1 | 2 lbs. | 54.70 | LTSD | |
| RTMST66 | 6" x 6" Square | 1 | 2 lbs. | 67.12 | LTSD | |

Sooteater Chimney Cleaning Accessories

| Item No. | Description | Wt. | Retail | Stocked |
|-----------|--|-----|---------|---------|
| HCRCH205B | Sooteater Rotary Chimney Cleaning System | | \$95.99 | N |
| HCRPS204B | Sooteater Rotary Pellet Cleaning System | | 52.99 | N |
| HCSLK24 | Sooteater Liner Kit, 8 Flex Rods - 24' Reach | | 143.99 | N |





Maintenance, Installation & Testing Equipment

500

Saver Systems

ChimneySaver Chimney Maintenance Supplies

<u>Saver</u>Systems[®]

ChimneySaver Water Repellent

ChimneySaver prevents costly damage to masonry chimneys by reducing water penetration by 99.9%. It also allows water vapor to pass through the chimney quickly while in use to prevent condensation inside the brick; which can lead to spalling and freeze/thaw damage to the masonry. ChimneySaver comes in a water-based and a solvent-based formula, the solvent-based is recommended for chimneys that have been previously treated.

| Item No. | Description | Qty/ Pkg. | Wt./Cs. | Retail | Stocked |
|----------|--------------------------------|--------------|---------|----------|---------|
| SSCS5W | (300035) Water-Based, 5 Gallon | 1 | 46 lbs. | \$300.30 | LTSD |

ChimneySaver



Brick and Mortar Cleaner





CrackMagik







CrownSeal

Brick and Mortar Cleaner

This powerful cleaner removes most stains from masonry, including rust, efflorescence and mortar splatter. It accomplishes this (when used as directed) without releasing toxic fumes, burns or streaking or damaging metals like aluminum. It comes in a 2.5 gallon container that covers 50-150 sq. feet depending on the surface.

| SSSMC25 | (300133) Brick & Mortar Cleaner 2.5 Gallon | 1 | 24 lbs. | 60.20 | LTSD |
|---------|---|---|---------|-------|------|
|---------|---|---|---------|-------|------|

CrackMagik Crack Sealant

CrackMagik prevents water from entering small holes and cracks (up to 1/8") that can't be treated with water repellents. Use it to treat these small defects and avoid the expense and time of tuckpointing

| water rependings. o. | se it to treat these small derects and avoid the | . cxpciii | c arra cirric | or tackpor | | |
|----------------------|---|-----------|---------------|------------|------|--|
| SSCRMG | (300018) 1/2 Gallon Pail with 1" and 4" Application Brushes | 1 | 5 lbs. | 158.90 | LTSD | |

FlashSeal

This easy to use flashing repair system forms a flexible waterproof membrane when dry. It will adhere to asphalt shingles, metal flashing, brick and other chimney and roofing materials. It remains permanently flexible and comes with a 7-year warranty when used with the FlashSeal Reinforcement Fabric. The 1 gallon pail will cover 2-4 average chimneys and the Reinforcement Fabric will last 4-6 pails of FlashSeal

| Banon pan win cover | 2 Taverage crimine young the nemotechien | ciabile | will last i | o pans or rr | asi iscai. |
|---------------------|--|---------|-------------|--------------|------------|
| SSFS1 | (300049) FlashSeal - Black 1 Gallon | 1 | 14 lbs. | 104.10 | LTSD |
| SSFSF | (300052) FlashSeal Reinforcement Fabric | 12 | 13 lbs. | 36.40 | LTSD |

CrownSeal Flexible Coating

Premixed, trowel grade, elastomeric coating that when cured (24 hours) forms a flexible waterproof mambrane to protect chimney crowns and other areas that need protection from water

| membrane to protect | it chilling crowns and other areas that need | protection from water. | | | | | |
|---------------------|--|------------------------|---------|--------|------|--|--|
| SSCRS2 | (300023) 2 Gallon Container | 1 | 16 lbs. | 151.50 | LTSD | | |
| SSCRS5 | (300025) 5 Gallon Container | 1 | 38 lbs. | 397.90 | ITSD | | |

Saver Systems

ACS Maintenance Supplies

SaverSystems®

ACS Home & Hearth Cleaner

Safely cleans smoke and creosote stains from fireplace glass, hearths, stoves, brick, stone and most hard surfaces. This powerful, biodegradable cleaner has unlimited uses around the house.

| Item No. | Description | Pkg. | Wt./Cs. | Retail | Stocked |
|----------|-------------------------------|------|---------|---------|---------|
| SSACSHH | (300204) Spray Bottle, 32 oz. | 12 | 30 lbs. | \$10.50 | LTSD |

Anti-Creo-Soot Liquid

ACS is an easy-to-use liquid manganese catalyst to help improve the safety of your wood or coal burning appliance. Daily use during the heating season will attack creosote and soot, helping prevent chimney fires and making chimney cleaning easier.

| SSACSGLCS (300001) Refill, 1 Gallon | 4 | 36 lbs. | 47.40 | LTSD |
|-------------------------------------|---|---------|-------|------|
|-------------------------------------|---|---------|-------|------|

Miniature Brick Set

5 Treated, 5 untreated.

| SSBK10 | (300206) Miniature Brick Set (5 Treated, 5 Untreated) | 10 | 2 lbs. | 19.90 | LTSD |
|--------|---|----|--------|-------|------|
|--------|---|----|--------|-------|------|

500

Maintenance, Installation & Testing Equipment

SkyTech Remote Controls

Index



277.00

Υ

1 lbs.

| Remote Co | ontrols | | | | |
|--|--|-----------------|-----------------|------------|--|
| | | | | | |
| Item Code | Item Name | Ship Weight | Retail Price | Stocked | |
| On/Off Remote | e Controls | | | | |
| ST7001 | On/Off Remote w/Battery Powered Receiver - Sky Bridge Compatible | 1 lbs. | \$ 191.00 | N | |
| Single push buttor | n, click for on and double click for off, mounting hardware included, receiver | will learn up t | o two addition | al Skytech | |
| | transmitters. | | | | |
| ST7060 | Sky Bridge Kit w/Battery Powered Transmitter and Receiver | 1 lbs. | \$ 299.00 | N | |
| Capable of conne | ecting to your phone or smart device, easy setup and app tutorial, single pus | h button, click | for on and dou | ıble click | |
| f | or off, programmable on/off operation, Receiver will learn up to two additio | nal Skytech re | ceivers. | | |
| ST1001A | Battery Operated Remote and Receiver, On/Off, Wall Clip Included | 1 lbs. | \$ 185.00 | Υ | |
| ST1001DA | Battery Operated Wireless Wall Switch, w/On/Off Receiver | 1 lbs. | \$ 216.00 | Y | |
| ST1001TLCDA | Battery Operated On/Off Transmitter w/LCD Temperature Display, 3 Hour | 1 lbs. | \$ 200.00 | Y | |
| STIDUTTEDA | Countdown Timer, Child Safety Lock Out | 1 105. | \$ 200.00 | 1 | |
| ST1420A | Remote Control includes Battery Operated On/Off Transmitter, 110V | 1 lbs. | \$ 195.00 | Y | |
| 311420A | Receiver | 1 105. | Ş 195.00 | 1 | |
| ST1420TLCDA | On/Off Remote Control w/110V Receiver, Battery Operated Transmitter, | 1 lbs. | \$ 222.00 | Y | |
| ST1420TLCDA | LCD Display | 1 105. | \$ 222.00 | Ť | |
| Thermal Remot | e Controls | | | | |
| ST5301 | Skytouch Touch Screen Thermostat Remote | 1 lbs. | \$ 323.00 | Y | |
| Features full blu | ie backlit LCD touch-screen that lights up and operates at the touch of a fing | er. All battery | operated, LCD | displays | |
| both room | and thermostat set temps, 24-hour clock, 9-hour countdown timer and man | ual on/off, low | battery indica | tor. | |
| ST5320 | Skytech Touchscreen Thermostat Remote w/110VAC Plug-In Receiver | 1 lbs. | \$ 336.00 | Υ | |
| Battery operate | d, touchscreen transmitter, backlit LCD screen, thermostatic control, flame in | ndicator, low b | attey indicator | , 9-hour | |
| | countdown timer, child safety lock out, wall mount docking st | tation. | | | |
| ST5301P | Skytouch Touch Screen Programmable Remote | 1 lbs. | \$ 331.00 | Υ | |
| Featu | res full blue backlit LCD touch-screen that lights up, 110V receiver and opera | tes at the touc | ch of a finger. | | |
| ST1001THA | Model 1001THA Remote Control, On/Off | 1 lbs. | \$ 247.00 | Y | |
| | All battery operated, thermostatically or manually operated On/Off, trans | | | | |
| LC | D screen that displays room or set temperature in F or C degrees, flame icon | to show unit | on or off. | | |
| | Transmitter features velvet touch coating. Includes 4 control b | uttons. | | | |
| ST3301 | Model 3301 Remote Control, On/Off | 1 lbs. | \$ 289.00 | Υ | |
| All battery operated, LCD displays both room and thermostat set temps, 24-hour clock, 9-hour countdown timer and manual on/off, low battery indicator, wall cover plate/holder and velvet touch coating. Flame icon illuminates when unit is on. | | | | | |
| | On/Off Remote Control w/110V Receiver/Battery Operated Transmitter, | | | | |
| ST1420THA | LCD Display | 1 lbs. | \$ 271.00 | Y | |

Skytech 3002 All Battery Operated R.F. LCD Displays Both Room & Set

Temp 9-Hour Countdown Timer 24-Hour Clock Flame Icon & Low Battery

ST3002

Indicator

SkyTech

Remote Controls and Display Items



| Remote Contro | ls | ` | | | | | |
|------------------|---|--------------------|---------------------|---------|--|--|--|
| Item Code | Item Name | Ship Weight | Retail Price | Stocked | | | |
| ST3301P2 | Model 3301P2 Programmable Weekday/Weekend | 2 lbs. | \$ 329.00 | Y | | | |
| STRCAFLMF | On/Off Remote for STAFLMF Valve Kits | 1 lbs. | \$ 273.00 | N | | | |
| STRCAFLMFV | Variable Control Remote for STAFLMF Valve Kits | 1 lbs. | \$ 328.00 | N | | | |
| STTSR2A | Model TS/R2A Wireless Manual Remote Thermostat | 1 lbs. | \$ 247.00 | Υ | | | |
| AII | All battery operated wireless manual thermostat. Large LCD screen displays room and set temperature. Simple operation with 3 push buttons: on/off/set. 255 unique security codes. Wall and hearth mount plate, wire kit and batteries included. | | | | | | |
| STTS3 | Model TS3 Wired On/Off Thermostat Millivolt or 24V Wired Thermostat | 1 lbs. | \$ 105.00 | Y | | | |
| Electric Firepla | Electric Fireplace Remote Controls | | | | | | |
| ST7015 | Button On/Off RF Remote - Replaces ST1315G - Sky Bridge Compatible | 1 lbs. | \$ 140.00 | Y | | | |
| 110V input | 110V input receiver/output 1800 watt capacity with ground leg, 255 unique security codes and 12V battery included. | | | | | | |

| Dealer Showroom Display Items | | | | | | |
|-------------------------------|--|----------|--|--|--|--|
| STZZPOPKIT | POP Kit, (3) Easel Backed Showroom Display Cards | N/C | | | | |
| STPOPCOUNTER | POP Spinning Counter Display for Skytech | \$ 81.00 | | | | |













Mantel Cards

These mantel cards have been designed to be seen against any background Feature the following remotes: 1001-A / 3301 / 5301 P Easy kick-stand type design allows set-up anywhere

SkyTech

Accessories & Gas Log Valve Kits



| Accessorie | s & Gas Log Valve Kits | | | |
|-----------------------|--|------------------|---------------------------------------|-----------|
| | | | | |
| Item Code | Item Name | Ship Weight | Retail Price | Stocked |
| Accessories | | | | |
| STRS1A | Remote Receiver Shield | 1 lbs. | \$ 21.00 | Υ |
| 4-sided | , open on bottom. Made of high-quality POM material. Enhanced radio frequ | ency and UL li | isted with heat | |
| d | istortion rating of 230 degrees F. Provides limited amount of heat protection | for Skytech re | eceivers. | |
| STRS2 | Decorative Log-Style Receiver Shield | 1 lbs. | \$ 35.00 | N |
| | decorative log refractory material provides the receiver with a limited amou | | | |
| STTM3 | Battery Operated Wired Timer | 1 lbs. | \$ 118.00 | Y |
| ST1001DAF1TX | Wireless Wall Mount Switch (On/Off) for Use w/STAFVKSP | 1 lbs. | \$ 132.00 | Υ |
| STTMRAF1TX | Wireless Wall Timer Transmitter 30/60/120 | 2 lbs. | \$ 148.00 | Υ |
| Valve Kits | | | | |
| | from Skytech use the American Flame 2000 series valve. This kit operates mo | • | | |
| BTU. Features gro | eat space efficiency so the unit nearly disappears in the firebox, quiet operat | | - | naximum |
| | 50% reduction in flame height. Valves are easily convertible in the field an | d installer frie | ndly. | |
| STAFLMFR | AF-1000 Natural Gas Valve | 2 lbs. | \$ 522.00 | Υ |
| Designed for ga | s logs. Features on/off valve OR it can be upgraded to a remote on/off switc | h capable valv | e. Includes 30 r | millivolt |
| thermocouple p | ilot assembly, damper clamp and stainless connector for main burner and pil | ot. RCAF-LMF | On/off remote | control. |
| STAFLMFRVS | Valve Kit with Manual On/Off | 2 lbs. | \$ 531.00 | Υ |
| | s on/off valve, 30 millivolt thermocouple pilot assembly, damper clamp and | stainless conn | ector for main | |
| | burner and pilot. High/Medium/Low remote control. SPECIAL (| | | |
| STAFVKSP | AF-4000 Spark to Pilot Natural Gas Valve | 3 lbs. | \$ 749.00 | Y |
| All battery | operated valve kit. System includes battery pack, ignition module, on/off ro | cker switch. m | anual high to l | ow |
| | mote control receiver, damper clamp and stainless connector for main burn | | _ | |
| STAFLMF | Valve Kit with Manual On/Off | 4 lbs. | \$ 268.00 | N |
| STAI LIVII | · | | , | ĬŃ |
| | Features on/off valve, 30 millivolt thermocouple pilot assembly, damp | • | | |
| CTAEN ((CDI II CDI IT | stainless connector for main burner and pilot. SPECIAL ORD | | 4 000 00 | |
| | Solenoid Hi/Low Split Valve Kit w/Manual On/Off Switch | 4 lbs. | \$ 889.00 | N |
| | park-to-Pilot Assembly, Ignition Module, Battery Pack, Damper Clamp & Con | | T T T T T T T T T T T T T T T T T T T | |
| STLPK18 | Propane conversion kit for AFLMF/AFVK/AFVKSP Valve Kits - SPECIAL ORDER | 2 lbs. 4 lbs. | \$ 57.00 \$ 799.00 | N Y |
| STAFVKSPMHL | Motorized Hi/Low Spark to Pilot Valve Kit - SPECIAL ORDER | 4 105. | \$ 799.00 | Ť |
| Fan Kits | For It's Consoliste on Mariable Calid Chate Consol Control (FI/FCC) | | | |
| STEL 4 00 E C C | Fan Kit Complete w/Variable Solid State Speed Control (FKESC), | 2.11 | 4 245.00 | |
| STFK180ESC | Temperature Sensor & Wiring Accessories. Magnetic Mounting System | 2 lbs. | \$ 215.00 | N |
| | and Cord Set, Universal Solid State Speed Control. Includes Cord Set, Wiring and Fan | | | |
| STFKESC | , | 2 lbs. | \$ 127.00 | N |
| Claute als Course | Control for 4 Levels of Fan Speed Control, | | | |
| • | ct Standing Pilot Valve Kit and Accessories | 4.11 | A | |
| STAF1000S | Solenoid for ST1001DAF1 Wall Switch. | 1 lbs. | \$ 58.91 | Υ |

Flame Tec

Controls and Receivers



| Flame-Tec Ele | ectronic Controls | | | | | |
|---------------|---|-------------|----|----------|----------------|---------|
| | | | | | | |
| Item Code | Item Name | Ship Weight | Ne | et Price | Retail | Stocked |
| FTWBECS1 | Outdoor Ignition and Control 260,000 BTU's | 1 lb. | \$ | 820.00 | \$ 1,399.97 | N |
| FTWBECSHC | Hi-Capacity Electronic Control 500,000 BTU's | 1 lb. | \$ | 860.00 | \$ 1,459.97 | N |
| FTWS1 | WeatherSmart Bluetooth/WiFi Controls | 1 lb. | \$ | 115.00 | \$ 199.97 | N |
| FTTFYR | TrueFyre Modulating Valve Kit 60,000 BTU's | 1 lb. | \$ | 180.00 | \$ 299.97 | N |
| FTTFYRHC | TrueFyre Modulating Valve Kit Hi Capacity 175,000 BTU | 1 lb. | \$ | 315.00 | \$ 519.00 | N |

| I-Flame Mill | volt Remote Controls | | | | | | |
|--------------|---|-------------|----|----------|--------|--------|---------|
| | | | | | | | |
| Item Code | Item Name | Ship Weight | Ne | et Price | Retail | | Stocked |
| FTIF10 | One Button RF Remote Control Kit | 1 lb. | \$ | 40.00 | \$ | 79.97 | Υ |
| FTIF20 | One Button Remote w/Bluetooth WiFi Case | 1 lb. | \$ | 115.00 | \$ | 199.97 | Υ |
| FTIFSSKT | SkySmart Bluetooth Enabled Millivolt Remote Kit | 1 lb. | \$ | 115.00 | \$ | 199.97 | Υ |

| I-Flame Smar | t Receivers (Uses Smart Devices as Transmitter | ·) | | | | |
|--------------|---|-------------|----|----------|--------------|---------|
| Item Code | Item Name | Ship Weight | Ne | et Price | Retail | Stocked |
| | Mertik GV60 Smart Receiver | 1 lb. | \$ | 115.00 | \$ 199.97 | N |
| FTIFBTSR | Firebug Remote Receiver | 1 lb. | \$ | 77.50 | \$ 129.97 | Υ |
| FTEFSR | Echofire On/Off Wall Switch Bluetooth Receiver | 1 lb. | \$ | 92.00 | \$ 159.97 | Υ |
| FTBTLB | LightBug Bluetooth WiFi Control for Hearth and Lights | 1 lb. | \$ | 92.00 | \$ 159.97 | N |

| Flame Tec Re | lame Tec Remote Upgrade (Smart Chip) | | | | | | | |
|--------------|---|-------------|----|----------|----|--------|---------|--|
| | Remote sold seperately ~ Customer must supply remotes for chip addition | | | | | | | |
| | | | | | | | | |
| Item Code | Item Name | Ship Weight | N | et Price | | Retail | Stocked | |
| FTMERUG | Smart Upgrade to Transmitter for Mertik GV60 - Remote Sold Seperately - TEMPORARILY UNAVAILABLE | 1 lb. | \$ | 115.00 | \$ | 199.97 | TBD | |
| FTSITUG | Smart upgrade to transmitter SIT - Remote Sold Seperately - TEMPORARILY UNAVAILABLE | 1 lb. | \$ | 115.00 | \$ | 199.97 | TBD | |

| Flame-Tec Sn | nart Transmitter for Compatible Receivers | | | | | |
|--------------|--|-------------|-----|---------|--------------|---------|
| Item Code | Item Name | Ship Weight | Net | t Price | Retail | Stocked |
| FTIFBTSS | SkySmart Transmitter 24 - Works with SkyTech and Other Receivers | 1 lb. | \$ | 65.00 | \$ 109.97 | N |

| I-Flame Sma | I-Flame Smart Enhancements | | | | | | | |
|-------------|---|-------------|----|----------|----|--------|---------|--|
| | | | | | | | | |
| Item Code | Item Name | Ship Weight | N | et Price | | Retail | Stocked | |
| FTIFWFH3002 | WiFi Hub Connects Smart Devices | 1 lb. | \$ | 115.00 | \$ | 199.97 | Υ | |
| FTIFLED60B | 60" LED Light Kit for WeatherSmart Blue | 1 lb. | \$ | 40.00 | \$ | 79.97 | N | |
| FTIFLED60R | 60" LED Light Kit for WeatherSmart Red | 1 lb. | \$ | 40.00 | \$ | 79.97 | N | |
| FTIFLED120B | 120" LED Light Kit for WeatheSmart Blue | 1 lb. | \$ | 77.50 | \$ | 129.97 | N | |
| FTIFLED120R | 120" LED Light Kit for WeatheSmart Red | 1 lb. | \$ | 77.50 | \$ | 129.97 | N | |
| FTIFLEDRGB | 36" Multicolor Light Kit | 1 lb. | \$ | 40.00 | \$ | 79.97 | N | |

100

600

Maintenance, Installation & Testing Equipment

500

Robertshaw

Thermostats & Thermocouples

Thermocouples

| Item No. | | Pkg. | Wt. | Retail | Stocked | |
|-----------|---|--------------|--------------|----------|---------|--|
| RS785002 | Automatic Pilot Re-light Kit | 15 | | \$274.00 | Υ | |
| | Automatically re-lights pilot light. 9V DC. Includes ignitor and Designed for use on water heaters, boilers, space heaters, ga appliances where the problem of pilot outage may occur. Bat | s fireplaces | and othe | , | | |
| RS1970024 | 24" Thermocouple (10 to 24 Millivolt) | 20 | | 21.00 | Υ | |
| RS1970036 | 36" Thermocouple (10 to 24 Millivolt) | 10 | | 25.00 | Υ | |
| | Lock washer equipped coaxial connection resists loosening d in temperature. Extended cold junction for greater voltage or installation to most pilot burners. Copper tube for corrosion for longer life. | ıtput poter | ntial. Allov | vs for | | |
| RS1960027 | 27" Low Mass Thermocouple | 10 | | 38.00 | Υ | |
| | Low-mass or quick dropout thermocouple usually found on applications requiring O.D.S. on the thermo safety. Also found on many LP gas applications that require a quick dropout of the thermo safety if there is a loss of pilot flame. Standard thermocouple threads, will not fit metric threads. | | | | | |

Robertshaw.



RS785002 Automatic Pilot Re-light Kit

Robertshaw

Thermopiles, Regulators & CO Alarm

Robertshaw.

Thermopiles and Accessories

| Item No. | Description | Pkg. | Wt. | Retail | Stocked |
|-----------|---|-------------|-------------|----------|---------|
| RS1950018 | 18" Thermopile with PG9 Adapter | 10 | | \$117.00 | Υ |
| | Designed for use on self-powered gas control systems. Includes multi-sized pilot adapters. | PG9 ada | pter for us | se on | |
| RS1950518 | 18" Thermopile (250 to 750 Millivolt) | 10 | | 97.00 | Υ |
| RS1950532 | 36" Thermopile (250 to 750 Millivolt) | 10 | | 85.00 | Υ |
| RS1950548 | 48" Thermopile (500 to 600 Millivolts | 10 | | 98.00 | Υ |
| | Designed for use on self-powered gas control systems. Includes | mountin | g nuts. | | |
| RS11293 | Aluminum Tubing O.D. 1/4"x 5' | 1 | | 32.00 | Υ |
| | Packaged with compression nut, ball sleeves and break away fe supply line. | rrule. Fits | Robertsh | aw pilot | |
| RS11610 | Electrical Connectors - Insulated Terminals, .250 Female Tab - Fully Insulated - Wire Size 16-14 | 10 | | 13.00 | Υ |





RS11293

Valves and Regulators

| RS710502 | Millivolt Valve Body, Natural Gas | 12 | 269.00 | Υ |
|-----------|--|-------------------------------|---|---|
| | Designed for gas stoves, logs and other applications with lin hi-low regulator. 3.5" water column natural gas. Three-posit end position left or right gas outlet. 2-1/2" x 3/8" reducer b or outlet to 3/8". Maximum flow capacity 70,000 BTU. End | ion outlet w ushings inclu | Thermopile only, no ith 1/2" plugs for uded to reduce inlet | |
| RS710508 | Millivolt Valve Body, Natural Gas | 12 | 368.00 | Υ |
| | 3.5" water column natural gas. Maximum flow capacity, 70, and outlet. Thermocouple/thermopile, no hi-low regulator. | | d position 3/8" inlet | |
| RS710503 | Millivolt Valve Body w/Hi-Low Regulator, NG | 12 | 451.00 | Υ |
| | Equipped with hi-low adjustable knob from 1.3" to 3.5" wat thermopile only. Three-position 3/8" outlet with 3/8" plug foutlet. 1-1/2" x 3/8" reducer bushing included to reduce in inlet. Top mounted inlet and manifold pressure taps. Maxim | or end posit et to 3/8". E | ion left or right gas nd position 1/2" | |
| RS1751005 | Hi-Low Adjustable Regulator, Natural Gas | 12 | 119.00 | Υ |
| RS1751021 | Hi-Low Adjustable Regulator, Propane Gas | 12 | 119.00 | Υ |
| | Use on electric or millivolt controls only. Allows adjustment controls. Fits Robertshaw 7000 series valve bodies above. | of the BTU o | output from the | |
| RS900106 | Gas Pressure Test Kit | | 424.00 | N |
| RS9204V | Mechanical Thermostat | | 51.00 | Υ |
| | 50 to 90 Degrees, Millivolt Compatible, 24V AC/2 Amps, Positive-Off Switch, J-Box Compatible | | | |



Millivolt Valve Body



Adjustable Regulator

600

Maintenance, Installation & Testing Equipment

SIT

Gas Regulators & Controls

100



820 Nova Valve

Eurosit Valve

The 820 Nova Millivolt combination gas control is an On/Off gas valve suitable for use with gas fireplaces, log sets, gas space heaters and other gas heating equipment. Millivolt control permits complete regulation of the appliance, without requiring main supply voltage. The 820 Nova control features: three-position control knob ("Off/Pilot/On"), thermo-electric flame failure device with re-start interlock, servo controlled pressure regulator, manual "Hi/Lo" adjustment, millivolt operator, pilot outlet with flow adjustment screw, inlet and pilot filters and inlet and outlet pressure test ports. Nova Kit replaces 820/634/652/704/635/706/655/644/654. For use with 3/8" inlet, use RO4886 fitting for 1/2" inlet.

| Item No. | Description | Wt. | Retail | Stocked |
|-----------------|--|---------|----------|---------|
| SC820844 | NG/LP Nova Valve 820 w/Regulator | 1 lb. | \$469.00 | Υ |
| Accessories | for 820 Nova Valve | | | |
| Highly reliable | devices suitable for use with all types of gas appliances. Ignition time is less than 6 seconds. | | | |
| SC916188 | On/Off Pilot Knob Extension 3.0" | 10 lbs. | \$8.00 | Υ |
| SC916189 | Hi/Lo Knob Extension 3.0" | 10 lbs. | 8.00 | Υ |
| SC073952 | Piezo with Nut | 10 lbs. | TBD | Υ |
| SC290216 | Universal SIT Thermocouple (Vented Product Only) | 10 lbs. | 18.00 | Υ |
| SC907201 | 33% NG Manual Hi/Lo Regulator Kit, 3.5-1.6 | 10 lbs. | 97.00 | Υ |
| SC907207 | 50% NG Manual Hi/Lo Regulator Kit, 3.5-1.3 | 10 lbs. | 97.00 | Υ |
| SC907202 | 33% LP Manual Hi/Lo Regulator Kit, 10.0-6.4 | 10 lbs. | 92.00 | Υ |
| SC907206 | 50% LP Manual Hi/Lo Regulator Kit, 10.0-3.6 | 10 lbs. | 97.00 | Υ |
| SC73801 | Battery Spark Box w/Switch | 10 lbs. | 55.00 | Υ |
| SC2182280 | 1/8" Pilot Tube w/ end Ferules | | 28.00 | Υ |

Eurosit Kit Replaces 630 (504/510/553/554/555). Combination gas control with a snap-action modulating thermostat, safety interlock and on/ off function. No electrical supply needed. Threaded for 3/8" NPT or 9/16" UNEF gas inlet and outlet connections. Suitable for use in gas space heaters, fireplaces, log sets and all appliances that require accurate temperature control.

| SC630516 | NG Modulating Valve (Vented Appliances) | 1 lb. | \$403.00 | N |
|----------|---|-------|----------|---|
| SC630509 | LP Modulating Valve (Vented Appliances) | 1 lb. | 393.00 | Υ |

820 Nova Technical Data

Maximum Outlet Pressure Setting Range3.5" - 6" w.c., NG; 8" - 12" w.c., LP Pressure Regulator Servo Regulated

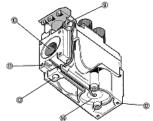
VALVE DESCRIPTION

- ① Gas cock knob
- Manual HI-LO adjustment or pressure regulator adjustment
- 3 Pilot adjustment
- Termocouple connection
- Mounting for piezo & bracket
- Outlet pressure test point Mein gas outlet

Main operator

Pilot outlet

- D Additional valve mounting hole
- Alternative TC connection point
- @- INLET





820 NOVA

SIT

Gas Regulators & Controls



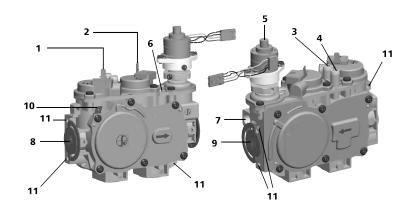
| 885 Proflan | ne Valve | | | |
|-------------|---|-------|----------|---------|
| Item No. | Description | Wt. | Retail | Stocked |
| SC880001 | Proflame Valve - NG | 1 lb. | \$370.00 | N |
| SC880002 | Proflame Valve - LP | 1 lb. | 361.00 | N |
| Remote Tra | nsmitters for 885 Proflame Valve | | | |
| SC584021 | Proflame GT Transmitter | | \$424.00 | N |
| SC584022 | Proflame GTM Transmitter | | 434.00 | N |
| SC584023 | Proflame TRMF Transmitter | | 434.00 | N |
| SC584026 | Proflame GTMFS Transmitter | | 424.00 | N |
| Accessories | for 885 Proflame Valve | | | |
| SC907012 | LP Servo Valve | | \$239.00 | N |
| SC907013 | Stepper Motor Kit NG | | 245.00 | N |
| SC907843 | Millivolt Stepper Motor NG | | 239.00 | N |
| SC907844 | Millivolt Stepper Motor LP | | 239.00 | N |
| SC584121 | Fan Control Module | | 577.00 | N |
| SC584521 | ProFlame Receiver Kit | | 392.00 | N |
| SC584523 | ProFlame S-Receiver Kit | | 392.00 | N |
| SC584803 | ProFlame White Wall Cover for Receiver | | 8.00 | N |
| SC584912 | Proflame Cold Climate Switch | | 85.00 | N |
| SC584806 | *Receiver Battery Door Cover (SC9999905 / 575-5017) | | 22.00 | N |

885 PROFLAME TECHNICAL DATA

| Gas inlet and outlet connections | 3/8" - 18 NPT ANSI B 1.20.1 5/8" - 18 SAE J512 9/16" - 24 UNEF ANSI B 1.1 |
|----------------------------------|--|
| Pilot outlet | 7/16" - 24 UNS - 2B ANSI |
| Installation position | Upright, LTD horizontal (Never Upside Down) |
| Gas families | Natural Gas LNG, LPG |
| Maximum gas inlet pressure | 1/2 PSI |
| Outlet pressure setting range | LPG: 10" to 6.4" w.c. (SIT code 0.885.001) NG: 3.5" to 1.6" w.c. (SIT Code 0.885.002) |

VALVE DESCRIPTION

- ① On-Off solenoid EV1 terminals
- 2 On-Off solenoid EV2 terminals
- 3 Inlet pressure test point
- 4 Outlet pressure test point
- (5) Pressure modulator device
- 6 Pilot adjusting screw
- 7 Pilot outlet
- 8 Gas inlet with protective seal
- Gas outlet with protective seal
- (10) Ground connection
- 11) Mounting holes



Maintenance, Installation & Testing Equipment

500

Ritchie

Testing Equipment

| Item No. | Description | Retail | Stocked | |
|--|---|----------|---------|--|
| RE78060 | Ritchie Complete Gas Pressure Test Kit | \$155.00 | Υ | |
| Accurately sets manifold pressure for Natural or LP gas. Easier to use than a manometer and more compact too! Special sensitive diaphragm gauge is calibrated in inches of water column. A tube nipple allows easy connection to system manifold. Range: 0-35 inches water column. | | | | |
| RE78064 | Brass Adapter | 10.00 | Υ | |
| RE78080 | Ritchie Gas Test Gauge, 0-30 lbs. | 66.00 | Υ | |
| , , | Easy-to-read pressure test system for leaks in new construction. Leak is indicated by pressure drop on gauge. 0-30 is in 1/4 lb. increments to meet some inspection regulations. 3/4" NPT pipe end. | | | |
| RE60991 | MINI-SPLIT TOOL KIT, Includes: Heat Pump Manifold, 60" PLUS II Hoses (RYB), 1/4" with 1/4" flare fittings, Eccentric Cone Flare Tool, Hex Key Set, Vacuum /Charge Valve with side port 5/16" x 1/4" x 1/4", Adjustable Metric Torque Wrench 16, 17, 21, 22, 24, 26, 27 and 29 mm flare nuts, Tube Cutter and Deburring Tool | 1,159.00 | Υ | |





TIF

Testing Equipment

| Item No. | Description | Retail | Stocked | |
|--|---------------------------------|----------|---------|--|
| TI8800X | TIF Combination Gas Detector | \$739.00 | Υ | |
| Portable; battery operated; UL approved; one-year warranty. Rechargeable battery. Long, flexible probe. | | | | |
| Geiger counter signal. 50 ppm sensitivity; replaceable tip; comes complete with case and recharge adapter. | | | | |
| TIF8801 | Replacement Tip | 72.00 | Υ | |
| TI8809 | Nickel Battery Pack for TI8800X | 311.00 | Υ | |





TI8800X

Dwyer

Testing Equipment

| 0 1 1 | | | | |
|---|--|----------|---------|--|
| Item No. | Description | Retail | Stocked | |
| DIAES2000-0 | Dwyer Pellet Pressure Magnahelic Gauge | \$166.99 | Υ | |
| 4" dial, easy-to-read gauge, 05" water column. Featuring a precision made helix, red tipped pointer, pointer stops, "wishbone" assembly, jeweled bearings, die cast aluminum case to withstand 168 hour salt spray corrosion test and more. | | | | |
| DIA432 Portable Accessory Kit for Magnahelic Gauge 99.10 Y | | | | |
| Includes carry case, 9 feet of 3/16" I.D. rubber tubing, stand hang bracket and terminal tube with holder. | | | | |





Magnahelic Gauge & Portable Accessory Kit

600

800

Maintenance, Installation & Testing Equipment

Service Products

Screws

Installation Screws

| Item No | Description | Retail | Stocked | |
|------------|--|---------|---------|--|
| SR20TORX | #20 Torx with Tamper Proof Divet | \$15.00 | Υ | |
| | High quality, long lasting nut setters with magnetic tip for professional work. | | | |
| MPHW7X1/2Z | Malco 1/2" Zip Screw w/1/4" Hex Head, 1,000 Count | 45.00 | Υ | |
| | Combination lead double thread design, single starting thread machined down to very tip of screw poinstantly penetrates and engages in heavy gauge sheet metal and layered light gauge. A consistent, he treated, sharp and tapered point that won't mushroom or break. Installers using lower speed, battery power drills will especially save time, effort and battery life by using the Zip-in Screw. | | | |
| SR1 | #7 x 1/2" Black Pipe Screws, "Streakers", 200 Count | 22.00 | Υ | |
| SR2 | #7 x 1/2" Black Pipe Screws, "Streakers", 500 Count | 54.00 | Υ | |
| | Professional-looking, 1/4" hex head screws with fast drilling "Streakers" point. Permanent, black oxide finish. 1/4" hex head driver required, not slotted. | | | |
| SRDURA | #7 x 1/4" Short Screw, 100 Count | 7.00 | Υ | |
| | For attaching pellet vent or gas vent together. Will not penetrate inner liner and requires 1/4" hex head driver. | | | |
| SR3 | #8 x 1/2" Stainless Steel "Tek" Screw, 50 Count | 14.00 | Υ | |
| SR4 | #8 x 1/2" Stainless Steel "Tek" Screw, 100 Count | 28.00 | Υ | |
| | A self-drilling stainless screw for relines. Requires a 1/4" hex head driver. | | | |
| SR5 | 1/4" x 3/4" Steel "Tek" Screw, 25 Count | 4.00 | Υ | |
| SR6 | 1/4" x 3/4" Steel "Tek" Screw, 100 Count | 16.00 | Υ | |
| | Excellent for mounting glass fireplace doors and screens. This self-drilling screw drills up to 1/4" ste Requires a 3/8" hex head driver. | | | |
| SR7 | 1/4" x 1/2", 1/2" Zinc Thread Cutting Screw, 25 Count | 34.00 | Υ | |
| SR8 | 1/4" x 1/2", 1/2" Zinc Thread Cutting Screw, 100 Count | 136.00 | Υ | |
| | Excellent for mounting glass fireplace doors and fireplace screens. 7/32" hole and 3/8" hex head driver required. | | | |





Malco 1/2" Zip Screw



Screw





Stainless Steel "Tek" Screw



Steel "Tek" Screw

Stove Pipe Anchor Screws

Keeps stove pipe firmly in place despite constant expansion and contraction from heat. Self-drilling, builtin drill tip makes for easy one-step installation. Black oxide finish for permanent durability.

| SR22 | #8 x 1/2" Stove Pipe Anchor Screws, 200 Count | \$28.00 | Υ |
|------|---|---------|---|
| SR23 | #8 x 1/2" Stove Pipe Anchor Screws, 500 Count | 69.00 | Υ |

Lag Bolts

For use with lead expansion shield to mount on masonry or directly drives into wood surfaces 3/8" hex head driver required.

| SR11 | 1/4" x 1-1/4" Lag Bolt, 25 Count | 8.00 | Υ |
|------|-----------------------------------|-------|---|
| SR12 | 1/4" x 1-1/4" Lag Bolt, 100 Count | 29.00 | N |

Zinc Thread Cutting

Stove Pipe Anchor



Screw

Lead Expansion Shield

For use with 1-1/4" lag bolt to mount on masonry. Requires 5/16" hole.

| SR13 | 1" Lead Expansion Shield, 25 Count | \$49.00 | N |
|------|-------------------------------------|---------|---|
| SR14 | 1" Lead Expansion Shield, 100 Count | 194.00 | N |



Service Products

Cobalt Drill Bits

| Item No. | Description | Pkg. | Retail | Stocked |
|----------|---|------|---------|---------|
| SR15 | 1/8" Drill Bit | | \$9.00 | N |
| | For drilling 1/8" rivets or #8 "Tek" screws into single wall stainless steel liner. | | | |
| SR16 | 5/32" Drill Bit | | \$10.00 | Υ |
| | For drilling into stove collars, steel and cast iron. | | | |
| SR17 | 1/4" Drill Bit | | \$18.00 | N |
| | For draft meter holes and cast iron key dampers. | | | |



900

Cobalt Drill Bits

Stainless Rivets

| SR18 | 1/8" x 3/16" Grip Range, 50 Count | \$19.00 | N |
|------|---|---------|---|
| SR19 | 1/8" x 3/16" Grip Range, 100 Count | 37.00 | N |
| | For stainless steel liner to liner installations. | | |
| SR20 | 1/8" x 3/8" Grip Range, 50 Count | \$20.00 | Υ |
| SR21 | 1/8" x 3/8" Grip Range, 100 Count | 40.00 | |
| | For flex pipe to stainless liner installations. | | Υ |



Stainless Rivets

Robertshaw

Service Products

Robertshaw.

Electrical Connectors

UR and CSA approved, clamshell packed.

| Item No. | Description | Pkg. | Retail | |
|----------|---------------------------------|------|---------|---|
| RS11606 | Male Tab, 250 | 10 | \$13.00 | Υ |
| RS11610 | Fully Insulated Female Tab, 250 | 10 | 13.00 | Υ |



RS11606



RS11610

Malco

LIMITED TO STOCK ON HAND

Install Tools

| Item No. | Description | Wt. | Retail | Stocked |
|----------|---|-----------------|--------------|------------|
| MPM2007 | Offset Cutting Zip Snips, Cuts Right Circles | 2 lbs. | \$78.00 | LTSD |
| | For continuous cuts in sheet metal stock, round and square d These highly maneuverable snips are ideal for flush cuts and to pattern configuration. 5" diameter cuts right and left angles a 22-gauge stainless steel. 1.25" cut length. | for cutting any | angle, conto | ur hole or |
| MPM2002 | Aviation Snips, Cuts Right | 2 lbs. | 64.00 | LTSD |
| | Dual serrations, adjustable crossover disk, jam proof latch, lifetime spring and ergonomic handles. Cut length 1.375". | | | |
| MPTB1026 | Tube Bender, 3/8" O.D. Spring | 1 lb. | 14.00 | LTSD |
| | This budget priced tool is for bending soft tubing to any shape without collapsing walls. One end is flared for quick tube insertion and removal. Made of special spring steel that is zinc finished. | | | |
| MPMSH14 | 1/4" Magnetic Hex Chuck Driver | 1 lb. | 10.00 | LTSD |
| | 1/4" hex opening, 1/4" shank diameter, 7/16" nose diameter, 1-3/4" overall length. | | | |
| MPMSH516 | 5/16" Magnetic Hex Chuck Driver | 1 lb. | 11.00 | LTSD |
| | 5/16" hex opening, 1/4" shank diameter, 1/2" nose diameter, | 1-3/4" overal | l length. | |





Offset Cutting Zip Snips



Aviation Snips



Tube Benders



Magnetic Hex Chuck Drivers

ENERVEX® NENTING DESIGN SOLUTIONS

Chimney Fans & Accessories

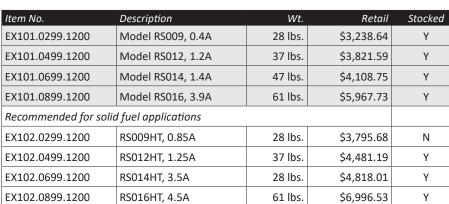


Chimney Fans

- Creates proper draft to eliminate fireplace smoking
- Energy efficient and quiet operation
- Easy installation, maintenance-free
- ISO 9001 certified
- RS Fan for non-solid fuel (gas/oil) up to 482°F
- RSHT Fan for solid fuel (wood/pellet/coal/etc.) up to 1000°F

Chimney Fans

For the mechanical venting of fireplaces and stoves. Includes RS-fan with horizontal discharge equipped with bird screen, fan speed control and pre-wired junction box. 120V, 1600 RPM, Axial Vane. To select the proper fan model for your application, a combination of the size and design of the fireplace AND the inner dimension of the flue is used. Please call AES Inside Sales for assistance.





RSHT Chimney Fan

"Nothing is more important than proper draft for the safe and clean operation of your fireplace."

ENERVEX has manufactured chimney fans for more than 40 years. Only the best materials and components are used. Housing is made of cast aluminum and all other components are made in stainless steel to assure a long product life and reliability. In addition, all product components, including the motor, are produced by ENERVEX according to certified quality assurance which provides the user with products of uniform quality. ISO 9001 certified. 2-year guarantee against mechanical problems. 10-year warranty against corrosion perforation. 6-month unconditional guarantee.

With ENERVEX's extremely quiet and reliable chimney fan system, your draft problems will be cured. It doesn't matter whether you have a wood or gas-burning fireplace, stove, oven or BBQ!

- Easy to Install The Chimney Fan is easy to install. No mess from tearing down or rebuilding.
- Low Operating Cost The Chimney Fan is very energy efficient. In most cases, it consumes less energy than a regular light bulb!
- Easy to Operate Every Chimney Fan is virtually maintenance-free. All that is required is a periodic cleaning something your chimney sweep will take care of during the annual chimney inspection.



Chimney Fans & Accessories

Chimney Adapters

Use ENERVEX steel chimney adapters when installing the ENERVEX chimney fan on the top of a single, double or triple wall steel chimney. Adapter is designed to slide into the steel chimney for a tight fit. The outer diameter of the collar is 1/8" smaller than the inner diameter of the steel chimney and has a 5" deep collar. Made of 16-gauge, 304 stainless steel. 2-year warranty. Steel chimney adapters for air cooled chimneys are also available. Please call AES Inside Sales for more information.



Steel Chimney Adapter

Model RS009 Steel Chimney Adapters

| Item No. | Chimney Size | Retail | Stocked |
|-----------------|--------------|----------|---------|
| EX221.0300.2005 | 5" | \$492.64 | N |
| EX221.0300.2006 | 6" | 492.64 | N |
| EX221.0300.2008 | 8" | 492.64 | N |
| EX221.0300.2010 | 10" | 468.55 | N |

Model RS012/RS014 Steel Chimney Adapters

| Item No. | Chimney Size | Retail | Stocked |
|-----------------|------------------------------------|----------|---------|
| EX221.0300.3006 | 6" | \$492.64 | N |
| EX221.0300.3008 | 8" | 492.64 | Υ |
| EX221.0300.3010 | 10" | 468.55 | Υ |
| EX221.0300.3012 | 12" | 596.64 | Υ |
| EX221.0300.3014 | 14" | 596.64 | Υ |
| EX222.0400.3011 | 11" Adapter for Air Cooled Chimney | 641.52 | N |

Model RS016 Steel Chimney Adapters

| Item No. | Chimney Size | Retail | Stocked |
|-----------------|-------------------------------------|----------|---------|
| EX221.0300.4008 | 8" | \$610.87 | N |
| EX221.0300.4010 | 10" | 596.64 | N |
| EX221.0300.4012 | 12" | 596.64 | N |
| EX221.0300.4014 | 14" | 596.64 | N |
| EX221.0300.4016 | 16" | 596.64 | Υ |
| EX221.0300.4018 | 18" | 596.64 | N |
| EX221.0300.4020 | 20" | 1,047.68 | N |
| EX221.0300.4022 | 22" | 1,047.68 | N |
| EX221.0300.4024 | 24" | 1,047.68 | N |
| EX222.0400.4016 | 16" Adapter for Air Cooled Chimneys | 641.52 | Υ |

Parts & Accessories

| Description | Retail | Stocked | | |
|---|---|--|--|--|
| Proven Draft Switch, 0.08" - 0.60" W.C. | \$318.57 | Υ | | |
| An adjustable differential pressure switch for proven fan operation, suitable for switching a circuit on, off or over on changes in actual pressure value relative to the set reference value. The reference value (switching point) is adjusted on a setting wheel provided with a scale. Pressure setting range is .08" W.C. to .60" W.C. Suitable for air, flue and exhaust gasses. Maximum load 5 amps @ 120-240VAC. 2-year warranty. | | | | |
| Fan Speed Control, 5 Amp | 91.96 | Υ | | |
| Fan Speed Control, 8 Amp | 223.33 | Υ | | |
| Used in conjunction with all single-phased ENERVEX chimney fans to provide variable speed control of split-capacitor motors. Control is accomplished by reducing the line voltage to the motor and using only the necessary energy to maintain the desired volume of air flow (fan speed). | | | | |
| Dilution Bolts, RDS, Set of 4 | 77.73 | N | | |
| Used to lift the fan above the chimney or adapter. Designed to obtain a vibration-free operation and allow dilution air to enter the fan to cool off the flue gases. Used for application where the gas temperature or exhaust exceeds 575°F. 2-year warranty. | | | | |
| ADC100 Universal Control w/Variable Speed & PDS-1 | 1,123.21 | Υ | | |
| ADC150 Modulating Fan & Damper Control w/ XTP2 | 2,361.38 | Υ | | |
| | Proven Draft Switch, 0.08" - 0.60" W.C. An adjustable differential pressure switch for proven fan operation, suitable for on changes in actual pressure value relative to the set reference value. The ref adjusted on a setting wheel provided with a scale. Pressure setting range is .08 flue and exhaust gasses. Maximum load 5 amps @ 120-240VAC. 2-year warrant Fan Speed Control, 5 Amp Fan Speed Control, 8 Amp Used in conjunction with all single-phased ENERVEX chimney fans to provide vapacitor motors. Control is accomplished by reducing the line voltage to the renergy to maintain the desired volume of air flow (fan speed). Dilution Bolts, RDS, Set of 4 Used to lift the fan above the chimney or adapter. Designed to obtain a vibrati dilution air to enter the fan to cool off the flue gases. Used for application whe exceeds 575°F. 2-year warranty. ADC100 Universal Control w/Variable Speed & PDS-1 | Proven Draft Switch, 0.08" - 0.60" W.C. \$318.57 An adjustable differential pressure switch for proven fan operation, suitable for switching a circu on changes in actual pressure value relative to the set reference value. The reference value (swit adjusted on a setting wheel provided with a scale. Pressure setting range is .08" W.C. to .60" W.C flue and exhaust gasses. Maximum load 5 amps @ 120-240VAC. 2-year warranty. Fan Speed Control, 5 Amp 91.96 Fan Speed Control, 8 Amp 223.33 Used in conjunction with all single-phased ENERVEX chimney fans to provide variable speed con capacitor motors. Control is accomplished by reducing the line voltage to the motor and using or energy to maintain the desired volume of air flow (fan speed). Dilution Bolts, RDS, Set of 4 77.73 Used to lift the fan above the chimney or adapter. Designed to obtain a vibration-free operation dilution air to enter the fan to cool off the flue gases. Used for application where the gas temper exceeds 575°F. 2-year warranty. ADC100 Universal Control w/Variable Speed & PDS-1 1,123.21 | | |



Fan Control



Dilution Bolts

200

Maintenance, Installation & Testing Equipment

500



Chimney Fans & Accessories

Fireplace Dampers

- Prevents backdraft/excess heat from escaping fireplace
- Easy installation, maintenance-free

Mechanical Fireplace Dampers

 $These \ automated \ fireplace \ dampers \ prevent \ excess \ heat \ from \ escaping \ when \ your \ gas \ fireplace \ is \ not \ in \ use. \ Made \ from \ escaping \ when \ your \ gas \ fireplace \ is \ not \ in \ use.$ 304 Stainless Steel, must be installed along with EX30201001200



Mechanical Fireplace

Damper

| | | | IVIC |
|-----------------|---|------------|---------|
| Item No. | Description | Retail | Stocked |
| EX302.0100.1200 | ADC100 - Universal Control w/Variable Speed & PDS-1 | \$1,123.21 | Υ |
| | | | |
| EX216.0100.1208 | 8" MFD for RS9 and RS12, S/S, 120V | 2,537.63 | N |
| EX216.0100.1210 | 10" MFD for RS9 and RS12, S/S, 120V | 2,661.34 | Υ |
| EX216.0100.0610 | 10" MFD for RS9 and RS12 , S/S, 24V | 2,661.34 | N |
| EX216.0100.0612 | 12" Mechanical Fireplace Damper 24V | 2,840.88 | N |
| EX216.0100.1212 | 12" MFD for RS9 and RS12, S/S, 120V | 2,840.88 | N |
| EX216.0200.1208 | 8" MFD for RS14 and RS16, S/S, 120V | 2,639.44 | N |
| EX216.0200.1210 | 10" MFD for RS14 and RS16, S/S, 120V | 2,840.88 | N |
| EX216.0200.0610 | 10" MFD for RS14 and RS16, 304 S/S, 24V | 2,840.88 | N |
| EX216.0200.1212 | 12" MFD for RS14 and RS16, S/S, 120V | 3,036.84 | Υ |
| EX216.0200.1214 | 14" MFD for RS14 and RS16, S/S, 120V | 3,137.55 | Υ |
| EX216.0200.1216 | 16" Mechanical Fireplace Damper | 3,458.32 | N |

MFD Slip Rings for Air Cooled Chimneys

| Will D Slip Killigs for | All cooled chillineys | | |
|-------------------------|--------------------------|----------|---------|
| Item No. | Description | Retail | Stocked |
| EX216.0900.0010 | 10" MFD Slip Ring, 304SS | \$332.80 | N |
| EX216.0900.0011 | 11" MFD Slip Ring, 304SS | 332.80 | N |
| EX216.0900.0012 | 12" MFD Slip Ring, 304SS | 332.80 | N |
| EX216.0900.0013 | 13" MFD Slip Ring, 304SS | 332.80 | N |
| EX216.0900.0014 | 14" MFD Slip Ring, 304SS | 332.80 | N |
| EX216.0900.0016 | 16" MFD Slip Ring, 304SS | 332.80 | N |

| | Dealer Showroom Display Items | |
|----------|---|------------|
| Item No. | Description | Retail |
| | Chimney Fan Display Package - Includes EXEXH0021 chimney fan, model chimney brochure holder and brochures, press release for local media and full color cloth poster. | \$1,713.00 |

Skamol

SKAMOLEX FIREBOX LINER REPLACEMENT PANELS



Skamolex firebox liner replacement panels allow you to reline fireplaces and stoves with ease. The panels can be easily cut with everyday wood working tools, even a hand saw will do the job. Simply measure the needed dimensions, and remembering to allow for 1% heat expansion, cut and then insert the new panels into the firebox. These panels withstand heat up to 2012º F and have been tested to UL 127 standards. Panels measure 24" H x 39 5/8" W x 1" D.

Skamol - Skamolex Firebox Replacement Panels

| Item Number | Description | Wt. | Retail | Stocked |
|-------------|---|----------|----------|---------|
| LC620100 | Skamolex Replacement Panel - Brick Pattern - 5 Pack | 145 lbs. | \$888.00 | Υ |
| LC6201002 | Skamolex Replacement Panel - Brick Pattern - 2 Pack | 58 lbs. | 406.00 | Υ |
| LC620101 | Skamolex Replacement Panel - Herringbone Pattern - 5 Pack | 145 lbs. | 888.00 | N |
| LCSAMPLE | Skamolex Sample | | 0.00 | Υ |

^{*}Panels only come in sand color.



Measuring Old Panel



Drilling a Hole for the Gas Line



Cutting the Panel to Size



Before Relining



After Relining

100

300

Maintenance, Installation & Testing Equipment

500

Greenfan

REPLACEMENT FIREPLACE BLOWERS



A customer walks into your store and says that the blower in their (insert brand here) gas fireplace just went out. This is no problem if they bought their fireplace from you-just pull a replacement blower off your back shelf. But what do you do if they have a brand you don't carry or their fireplace is more than 10 years old? Greenfan has the answer for you and your customer.

With just 5 Greenfan replacement blowers on the shelf you can replace blowers on all these brands: *Enviro, Heat-n-Glo, Heatilator, Lennox, Regency, Napoleon, QuadraFire, Archgard, Empire and Continental.* They also have blowers available for Majestic and Monessen fireplaces as well! Instead of having to make a weeks worth of calls to find an outdated fan kit to pull a blower from, why not have the Greenfan on the shelf and have your customer on their way in less than 5 minutes?

| Greenfan Replacement Blowers | | | | | | |
|------------------------------|--|-----|----------|---------|--|--|
| Item Number | Description | Wt. | Retail | Stocked | | |
| GF120.65LT | Crossflow - 80 CFM | | \$199.00 | Υ | | |
| GF180.65L | Crossflow - 110 CFM | | 209.00 | Υ | | |
| GF180.65R | Crossflow - 110 CFM, Right Hand Motor | | 219.00 | Υ | | |
| GF240.65L | Crossflow - 130 CFM | | 199.00 | Υ | | |
| GF240.65R | Crossflow - 130 CFM, Right Hand Motor | | 199.00 | Υ | | |
| GFDCHG | Dual Centrifugal - Heat-n-Glo mount | | 209.00 | Υ | | |
| GFUWH | High temp wiring harness with 63" Plug-In, Rheostat, Velco Attachment and "Fits Anywhere" Magnetic Thermo Sensor with 53" leads. <i>Combine with any replacement blower to create a Universal Fan Kit.</i> | | 134.00 | Υ | | |



GFDCHG



GFUWH w/ GF120.65LT



GF240.65R



GF180.65L

Greenfan

REPLACEMENT FIREPLACE FAN KITS



| Greenfan Rep | lacement Fan Kits | | | |
|--------------|--|-----|----------|---------|
| Item Number | Description | Wt. | Retail | Stocked |
| GF160AKIT | GFDCHG w/Thermal Disk, Rheostat & 24" Plug-In | | \$289.00 | Υ |
| GFBLOTKIT | GF240.65 w/Air Deflector, Thermal Disk, Rheostat & 40" Plug-In | | 289.00 | Υ |
| GFBLOTSCKIT | GF240.65 w/Air Deflector & Velcro Attachment | | 219.00 | Υ |
| GFFK12KIT | GF240.65R w/Velcro Attachment & 40" Plug-In | | 229.00 | Υ |
| GFFKB200KIT | GF240.65L w/Mounting Bracket, Wall Rheostat and 68" Plug-In Cord | | 304.00 | Υ |
| GFFKB250KIT | GF240.65L w/Mounting Bracket, Thermal Disk, Rheostat and 68" Plug-In | | 409.00 | Υ |
| GFGZ550KIT | GF180.65L w/Mounting Bracket, Thermal Disk, Rheostat and 27" Plug-In | | 284.00 | Υ |
| GFZ36FKKIT | GF240.65L w/Mounting Bracket, Thermal Disk, Wall Rheostat and 60" Cord | | 324.00 | Υ |
| GF30398 | 120 Degree Fan Temp Sensor w/Magnetic Mounting Plate | | 64.00 | Υ |









GFGZ550KIT





GFFKB200KIT

Maintenance, Installation & Testing Equipment

500

Greenfan

REPLACEMENT BLOWER/FAN KIT MATRIX

100



| | | Greent | Greenfan Replacement | | |
|-------------------------------|--|----------------|---|--|--|
| Manufacturer | OEM Blower or Fan Kit | Blower | Fan Kit | | |
| Archgard | FK36, FK38 (All Models) | GF18065L | _ | | |
| Continental | GZ550 (All Models) | GF18065L | _ | | |
| Empire Comfort | FBB4 (All American Hearth and White Mountain DV Fireplace Models) | GF24065L | - | | |
| Enviro | ECO6 (All Models) | GF24065R | _ | | |
| Heat-n-Glo | 160A (All Models) | GFDCHG | GF160AKIT | | |
| | GFK21 (Novus 3630 exclusive - All models possible) | GF12065LT | - | | |
| Heatilator | GFK4 (Novus 3933/4236, NXT and Caliber series) | GF1865L | _ | | |
| | 160B (Multi-sided series) | GFDCHG | _ | | |
| Kingsman | Z36, Z35 and Z33 (Respective Models) | GF24065L | GFZ36FKKIT | | |
| Lennox | 250, 200 and 100 (All Models) | GF24065L | GFFKB200KIT (Wall Rheostat) or GFFKB250KIT (Internal Rheostat & Temperature Sensor) | | |
| Majestic (Pre 2010) | FK12¹ (All Models) | GF24065R | GFF12KIT | | |
| InstaFlame/ Northern Flame | FK24¹ (All Models) | GF24065R | _ | | |
| Majestic (New) | BLOT ² and BLOTSC ² (All Models) | GF24065R | GFBLOTKIT | | |
| Monessen | BLOT ² and BLOTSC ² (All Models) | or GF24065L | or GFBLOTSCKIT | | |
| Napoleon | GZ550 (All Models) | GF18065L | GFGZ550KIT | | |
| Quadra Fire | 160A (All Models) | GFDCHG | GF160AKIT | | |
| Baganay | 910-331P Fan (U20-31, U32 [1999-2000], U33-39, E21-33, P33-39, P90 and P95) | GF24065R | _ | | |
| Regency | 910-215P Fan (U32 [2001-Current], P40, L234, B36 and B41) | GF18065L | _ | | |
| Westgate | ECO6 (Heat Distribution Kit) | GF24065R | _ | | |

¹Majestic FK12 and FK24 blowers require Velco attachment.

²Monessen BLOT and BLOTSC blowers require air deflector and bracing.

200

500

Electric Fireplaces

Section 900

| Page Number | Vendor | Product | Sold Regionally | Publish Date |
|----------------|---------------|--|--------------------|-----------------|
| 901-904 | Modern Flames | Landscape Pro Multi-Sided Fireplace | | 04/22 |
| 905 | Modern Flames | Landscape Pro Slim Fireplace | | 04/22 |
| 906 | Modern Flames | Spectrum Series Fireplace | | 04/22 |
| 907 | Modern Flames | Redstone Fireplace | | 04/22 |
| 908 | Modern Flames | Challenger Series Fireplace | | 04/22 |
| 909 | Modern Flames | Orion Slim Fireplace | | 04/22 |
| 910-911 | Modern Flames | Orion Multi-Sided Fireplace | | 04/22 |
| 912-913 | Modern Flames | Orion Traditional Fireplace | | 05/23 |
| 915 | Dimplex | Ignite Ultra Linear Fireplace | | 10/24 |
| 916 | Dimplex | Ignite Aspire Portrait Fireplace | | 10/24 |
| 917 | Dimplex | Ignite XL Bold Linear Fireplace | | 10/24 |
| 918 | Dimplex | Ignite Evolve Linear Fireplace | | 10/24 |
| 919 | Dimplex | IgniteXL Linear Fireplace | | 10/24 |
| 920-921 | Dimplex | Revillusion Firebox | | 10/24 |
| 922 | Dimplex | Revillusion Log Set | | 10/24 |
| 923 | Dimplex | Multi-Fire XHD Firebox | | 10/24 |
| 924 | Dimplex | Opti-Myst Revive Fireplace | | 10/24 |
| 924 | Dimplex | Opti-Myst Aura Fireplace | | 10/24 |
| 925-926 | Dimplex | Opti-Myst Fireboxes and Cassettes (OLF, GBF & CDFI Series) | | 10/24 |
| 927 | Dimplex | Deluxe Firebox | | 10/24 |
| 928 | Dimplex | Standard/Slim-Line/Self-Trimming Firebox | | 10/24 |
| 928 | Dimplex | Standard Insert | | 10/24 |
| 929 | Dimplex | Multi-Fire Slim Linear Fireplace | | 10/24 |
| 929 | Dimplex | Winslow Wall Mount or Table Top Fireplace | | 10/24 |
| 930 | Faber | E Matrix Fireplaces | | 10/24 |
| 931 | Empire | Nexfire Electric Fireplaces (Traditional and Linear) | | 10/24 |

PLEASE NOTE: Not all products are sold throughout all AES territories/regions. If "Sold Regionally" please contact AES Inside Sales for availability 800-682-9722









For same day shipping, place order by: 1pm (CO), 2pm (CA, WA) and 11am (MN, TX). Give us a call at 1-800-682-9722 Associated Energy Systems - Serving you with distribution centers in: Kent, WA | West Sacramento, CA | Denver, CO | Dallas, TX | Rogers, MN

Electric Fireplaces

Modern Flames Electric Fireplaces

Landscape Pro Multi-Sided

100



Landscape Pro Multi-Sided Electric Fireplace

Up to 12 installation configurations ~ Clear acrylic stone media ~ Black smoke acrylic crystals ~ Hand painted canyon driftwood logs ~ RGB flame colors ~ RGB ember bed colors ~ RGB downlighting colors ~ Individually controlled lighting or synchronized ~ Full feature remote control with color wheel and brightness slide bar ~ Whisper quiet, high efficiency PTC ceramic heater with up to 10,000 BTU output ~ Compatible with Modern Flames app "V2" ~ Units Include 1-Piece Magnetic Trim Kit ~ Outdoor Rated

| Item Code | Item Name | Weight | Retail Price | Stocked |
|---------------------|--|----------|---|---------|
| Landscape Pro Mu | ılti 44" | | | |
| | 44" Landscape Pro Multi-Sided Fireplace LIMITED TO STOCK ON | 145 lbs. | \$ 2,500,00 | |
| MFLPM4416 | HAND | 145 105. | \$ 2,599.00 | Y |
| MFLPM4416 V2 | 44" Landscape Pro Multi-Sided Fireplace - Outdoor Rated WILL | 145 lbs. | \$ 2500.00 | Y |
| IVII LFIVI4410VZ | NOT SHIP UNTIL MFLPM4416 STOCK DEPLETED | 145 103. | \$ 2,399.00 | ' |
| Landscape Pro Mu | ılti 44" Options | | | |
| MF020029101 | 5-Piece Trim Kit for Multi-Side Installs - fits 44" Model (1-piece | | ¢ 111.60 | N |
| WIF020029101 | kit included w/unit) | | Ş 111.00 | IN |
| MFTWL4244SP | TruWood Premium Timber Log Kit for LPM 44" NEW ETA Late- | _ | \$ 350.00 | Υ |
| 1011 1 00 2 7 7 7 1 | Sept | | 3 330.00 | |
| | Ready to Finish Wall Mount Cabinet for LPM4416 Multi - | | - \$ 1,250.00 | |
| MFWMC44LPMRTF | Includes Top/Bottom Mantel, "Notch" for Electrical and | _ | \$ 1,250,00 | N |
| | Installation Components - Ready to Finish "Pro-Tip" Paint Prior to | | 7 1,230.00 | ., |
| | Install | | | |
| | Coastal Sand (Light Tan w/Wood Grain) Wall Mount Cabinet for | 4 | | |
| MFWMC44LPMCS | LPM4416 Multi - Includes Top/Bottom Mantel, "Notch" for | - | \$ 1,250.00 | N |
| | Electrical and Installation Components | | \$ 2,599.00 \$ 111.60 \$ 350.00 \$ 1,250.00 \$ 1,250.00 \$ 1,250.00 \$ 1,250.00 | |
| | Driftwood Gray (Light/Medium Gray w/Wood Grain) Wall | | | |
| MFWMC44LPMDW | Mount Cabinet for LPM4416 Multi - Includes Top/Bottom | - | \$ 2,599.00 \$ 111.60 \$ 350.00 \$ 1,250.00 \$ 1,250.00 \$ 1,250.00 \$ 2,999.00 | N |
| | Mantel, "Notch" for Electrical and Installation Components | | | |
| | Weathered Walnut (Medium Brown w/Wood Grain) Wall Mount | | | |
| MFWMC44LPMWW | Cabinet for LPM4416 Multi - Includes Top/Bottom Mantel, | - | \$ 1,250.00 | N |
| | "Notch" for Electrical and Installation Components | | | |
| Landscape Pro Mu | ılti 56" | | | |
| MFLPM5616 | 56" Landscape Pro Multi-Sided Fireplace LIMITED TO STOCK ON | 175 lbs. | \$ 2,000,00 | |
| INII FUNIOUTO | HAND | 1/3 103. | ب کری جاتی ہے۔ پاکستان | Y |
| MFLPM5616 V2 | 56" Landscape Pro Multi-Sided Fireplace - Outdoor Rated WILL | 175 lbs. | \$ 111.60 \$ 350.00 \$ 1,250.00 \$ 1,250.00 \$ 1,250.00 \$ 2,999.00 | Υ |
| INILILINIDATAA | NOT SHIP UNTIL MFLPM5616 STOCK DEPLETED | 1/3 ID2. | 2,555.00 | , i |

Electric Fireplaces

Modern Flames Electric Fireplaces

Landscape Pro Multi-Sided



| Landscape Pi | ro Multi-Sided Electric Fireplace | | | |
|---|--|---------------|---|--------|
| | | | | |
| Item Code | Item Name | Weight | Retail Price | Stocke |
| Landscape Pro Mu | lti 56" Options | | | |
| MF020029102 | 5-Piece Trim Kit for Multi-Side Installs - fits 56" Model (1-piece | | \$ 130.80 | N |
| WIFU2UU291U2 | kit included w/unit) | _ | \$ 150.60 | IN |
| MFTWL5260SP | TruWood Premium Timber Log Kit for LPM 56" NEW ETA Late- | _ | \$ 400.00 | Υ |
| 1011 1 00 25 200 51 | Sept | | 7 400.00 | · · |
| | Ready to Finish Wall Mount Cabinet for LPM5616 Multi - | | | |
| MFWMC56LPMRTF | Includes Top/Bottom Mantel, "Notch" for Electrical and | _ | \$ 1,400.00 | N |
| WIN WINIESOLI WINNI | Installation Components - Ready to Finish "Pro-Tip" Paint Prior to | | 7 1,100.00 | ., |
| | Install | | | |
| | Coastal Sand (Light Tan w/Wood Grain) Wall Mount Cabinet for | | | |
| MFWMC56LPMCS | LPM5616 Multi - Includes Top/Bottom Mantel, "Notch" for | - | \$ 1,400.00 | N |
| | Electrical and Installation Components | | | |
| | Driftwood Gray (Light/Medium Gray w/Wood Grain) Wall | | | |
| MFWMC56LPMDW | Mount Cabinet for LPM5616 Multi - Includes Top/Bottom | - | \$ 1,400.00 | N |
| | Mantel, "Notch" for Electrical and Installation Components | | | |
| MFWMC56LPMWW | Weathered Walnut (Medium Brown w/Wood Grain) Wall Mount | | | |
| | Cabinet for LPM5616 Multi - Includes Top/Bottom Mantel, | - | \$ 1,400.00 | N |
| | "Notch" for Electrical and Installation Components | | | |
| Landscape Pro Mu | | | | |
| MFLPM6816 V2 | 68" Landscape Pro Multi-Sided Fireplace - Outdoor Rated | 235 lbs. | \$ 3,599.00 | Υ |
| Landscape Pro Mu | · · · · · · · · · · · · · · · · · · · | | | |
| MF020029103 | 5-Piece Trim Kit for Multi-Side Installs - fits 68" Model (1-piece | _ | \$ 145.20 | N |
| | kit included w/unit) | | ÿ 143.20 | ., |
| MFTWL6880SP | TruWood Premium Timber Log Kit for LPM 68" NEW ETA Late- | _ | - \$ 1,400.00 - \$ 1,400.00 235 lbs. \$ 3,599.00 - \$ 145.20 - \$ 450.00 - \$ 1,550.00 | Υ |
| | Sept | | | · |
| | Ready to Finish Wall Mount Cabinet for LPM6816 Multi - | | | |
| MFWMC68LPMRTF | Includes Top/Bottom Mantel, "Notch" for Electrical and | _ | \$ 1.550.00 | N |
| | Installation Components - Ready to Finish "Pro-Tip" Paint Prior to | | , 2,223.22 | |
| | Install | | | |
| | Coastal Sand (Light Tan w/Wood Grain) Wall Mount Cabinet for | | | |
| MFWMC68LPMCS | LPM6816 Multi - Includes Top/Bottom Mantel, "Notch" for | - | \$ 1,550.00 | N |
| | Electrical and Installation Components | | | |
| | Driftwood Gray (Light/Medium Gray w/Wood Grain) Wall | | | |
| MFWMC68LPMDW | Mount Cabinet for LPM6816 Multi - Includes Top/Bottom | - | \$ 1,550.00 | N |
| | | | | |
| | Mantel, "Notch" for Electrical and Installation Components | | | |
| | Weathered Walnut (Medium Brown w/Wood Grain) Wall Mount | | | |
| MFWMC68LPMWW | Weathered Walnut (Medium Brown w/Wood Grain) Wall Mount Cabinet for LPM6816 Multi - Includes Top/Bottom Mantel, | - | \$ 1,550.00 | N |
| | Weathered Walnut (Medium Brown w/Wood Grain) Wall Mount Cabinet for LPM6816 Multi - Includes Top/Bottom Mantel, "Notch" for Electrical and Installation Components | - | \$ 1,550.00 | N |
| | Weathered Walnut (Medium Brown w/Wood Grain) Wall Mount Cabinet for LPM6816 Multi - Includes Top/Bottom Mantel, "Notch" for Electrical and Installation Components Iti 80" | - | \$ 1,550.00 | N |
| | Weathered Walnut (Medium Brown w/Wood Grain) Wall Mount Cabinet for LPM6816 Multi - Includes Top/Bottom Mantel, "Notch" for Electrical and Installation Components Iti 80" 80" Landscape Pro Multi-Sided Fireplace LIMITED TO STOCK ON | - 170 lhs | | N |
| MFWMC68LPMWW Landscape Pro Mu MFLPM8016 | Weathered Walnut (Medium Brown w/Wood Grain) Wall Mount Cabinet for LPM6816 Multi - Includes Top/Bottom Mantel, "Notch" for Electrical and Installation Components Iti 80" 80" Landscape Pro Multi-Sided Fireplace LIMITED TO STOCK ON HAND | - 170 lbs. | \$ 1,550.00 \$ 4,249.00 | N |
| Landscape Pro Mu | Weathered Walnut (Medium Brown w/Wood Grain) Wall Mount Cabinet for LPM6816 Multi - Includes Top/Bottom Mantel, "Notch" for Electrical and Installation Components Iti 80" 80" Landscape Pro Multi-Sided Fireplace LIMITED TO STOCK ON | 170 lbs. | | |

300

600

Electric Fireplaces

Modern Flames Electric Fireplaces

Landscape Pro Multi-Sided



| Landscape Pi | o Multi-Sided Electric Fireplace | | | |
|----------------------|--|----------|---------------|---------|
| Item Code | Item Name | Weight | Retail Price | Stocked |
| Landscape Pro Mu | • | TTCIBITE | rictan i ricc | Stocked |
| MF020029104 | 5-Piece Trim Kit for Multi-Side Installs - fits 80" Model (1-piece kit included w/unit) | - | \$ 159.60 | N |
| MFTWL6880SP | TruWood Premium Timber Log Kit for LPM 80" NEW ETA Late- Sept | - | \$ 450.00 | Y |
| MFWMC80LPMRTF | Ready to Finish Wall Mount Cabinet for LPM8016 Multi - Includes Top/Bottom Mantel, "Notch" for Electrical and Installation Components - Ready to Finish "Pro-Tip" Paint Prior to Install | - | \$ 1,700.00 | N |
| MFWMC80LPMCS | Coastal Sand (Light Tan w/Wood Grain) Wall Mount Cabinet for LPM8016 Multi - Includes Top/Bottom Mantel, "Notch" for Electrical and Installation Components | - | \$ 1,700.00 | N |
| MFWMC80LPMDW | Driftwood Gray (Light/Medium Gray w/Wood Grain) Wall Mount Cabinet for LPM8016 Multi - Includes Top/Bottom Mantel, "Notch" for Electrical and Installation Components | - | \$ 1,700.00 | N |
| MFWMC80LPMWW | Weathered Walnut (Medium Brown w/Wood Grain) Wall Mount Cabinet for LPM8016 Multi - Includes Top/Bottom Mantel, "Notch" for Electrical and Installation Components | - | \$ 1,700.00 | N |
| Landscape Pro Mu | lti 96" | | | |
| MFLPM9616 V2 | 96" Landscape Pro Multi-Sided Fireplace - Outdoor Rated | - | \$ 5,199.00 | Y |
| Landscape Pro Mu | | | | |
| MF020029105 | 5-Piece Trim Kit for Multi-Side Installs - fits 96" Model (1-piece included w/unit) | - | \$ 186.00 | N |
| MFTWL96120SP | TruWood Premium Timber Log Kit for LPM 96" NEW ETA Late- Sept | - | \$ 500.00 | Y |
| Landscape Pro Mu | lti 120" | | | |
| MFLPM12016 V2 | 120" Landscape Pro Multi-Sided Fireplace - Outdoor Rated | - | \$ 5,999.00 | N |
| Landscape Pro Mu | Iti 120" Options | | | |
| MF020029106 | 5-Piece Trim Kit for Multi-Side Installs - fits 120" Model (1-piece kit included w/unit) | - | \$ 238.00 | N |
| MFTWL96120SP | TruWood Premium Timber Log Kit for LPM 120" NEW ETA Late- Sept | - | \$ 500.00 | Υ |

Electric Fireplaces

Modern Flames Electric Fireplaces

Landscape Pro Multi-Sided



| Landscape Pro Multi-Sided Electric Fireplace | | | | | |
|--|--|----------|--------------|---------|--|
| | | | | | |
| Item Code | Item Name | Weight | Retail Price | Stocked | |
| Additional Options | S | | | | |
| MFCRS16RED | Colorado River Stones - Red - 16 PCS LIMITED TO STOCK ON HAN | 2 lbs. | \$ 120.00 | Υ | |
| MFCRS16SILVER | Colorado River Stones - Silver - 16 PCS LIMITED TO STOCK ON HA | 2 lbs. | \$ 120.00 | Υ | |
| MFCRS16BROWN | Colorado River Stones - Brown - 16 PCS LIMITED TO STOCK ON HA | 2 lbs. | \$ 120.00 | Y | |
| MFRFG10VB | 1/2" Vesper Black Glass - 10lb. Jug | - | \$ 40.00 | N | |
| MFRFG10AT | 1/2" Adriatic Topaz Glass - 10lb. Jug | - | \$ 40.00 | N | |
| MFRFG10AB | 1/2" Apollo Bronze Glass - 10lb. Jug | - | \$ 40.00 | N | |
| MFRFG10TC | 1/2" Terra Copper Glass - 10lb. Jug | - | \$ 40.00 | N | |
| MFRFG10AG | 1/2" Amber Diamond Glass - 10lb. Jug | - | \$ 40.00 | N | |
| MFRFG10KD | 1/2" Krystallo Diamond Glass - 10lb. Jug | - | \$ 40.00 | N | |
| MFRFG10PB | 1/2" Poseiden Blue Glass - 10lb. Jug | - | \$ 40.00 | N | |
| MFGCDIAMOND3.5 | Diamond Glacier Crystals - Medium | 3.5 lbs. | \$ 24.00 | N | |
| MFGCDIAMOND5 | Diamond Glacier Crystals - Medium - 5 lb. Bag | 5 lbs. | \$ 36.00 | N | |
| MFGCSMOKE3.5 | Smoke Black Glacier Crystals - Crystal | 3.5 lbs. | \$ 24.00 | N | |
| MFGCSMOKE5 | Smoke Black Glacier Crystals - Crystal - 5 lb. Bag | 5 lbs. | \$ 36.00 | N | |
| MFLGADIAMOND5 | Diamond Large Glacier Accents - 5 Piece Set | 2 lbs. | \$ 60.00 | N | |
| MFLGADIAMOND7 | Diamond Large Glacier Accents - 7 Piece Set | 2 lbs. | \$ 84.00 | N | |
| MFTHWTCLP | Thermostat and Full Wall Control | 3 lbs. | \$ 120.00 | N | |

500

Electric Fireplaces MODERN FLAMES

Modern Flames Electric Fireplaces

200

Landscape Pro Slim

Landscape Pro Slim Electric Fireplace

Independently controlled flame ~ Up and down lighting ~ Hybrid-FX flame technology ~ Active ember bed ~ Driftwood logs $^{\sim}$ Compatible with Modern Flames app $^{\sim}$ 5,000 BTU heater $^{\sim}$ Remote and wireless control $^{\sim}$ 1-Piece Magnetic Trim Kit $^{\sim}$ **Outdoor Rated**

| | Outdoor Rated | | | |
|---------------------|---|----------|--------------|---------|
| Item Code | Item Name | Weight | Retail Price | Stocked |
| Landscape Pro Sli | im 44" | | | |
| MFLPS4414 V2 | 44" Landscape Pro Slim Fireplace - Outdoor Rated | 95 lbs. | \$ 2,149.00 | Υ |
| 44" Options | | | , , , | |
| MFTWS4452SP | TruWood Slim Premium Timber Log Kit for LPS 44 NEW ETA November | - | \$ 250.00 | Y |
| MFSCREEN44LPS | Invisible Non-Glare Mesh Screen for 44" Landscape Pro Slim (Inside Fit w/Magnets) | 3 lbs. | \$ 170.00 | N |
| Landscape Pro Sli | im 56" | | | |
| MFLPS5614 V2 | 56" Landscape Pro Slim Fireplace - Outdoor Rated | 125 lbs. | \$ 2,349.00 | Y |
| 56" Options | | | | |
| MFTWS5660SP | TruWood Slim Premium Timber Log Kit for LPS 56 NEW ETA November | - | \$ 300.00 | Υ |
| MFSCREEN56LPS | Invisible Non-Glare Mesh Screen for 56" Landscape Pro Slim (Inside Fit w/Magnets) | 5 lbs. | \$ 180.00 | N |
| Landscape Pro Sli | | | | |
| MFLPS6814 V2 | 68" Landscape Pro Slim Fireplace - Outdoor Rated | 165 lbs. | \$ 2,899.00 | Υ |
| 68" Options | | | · · · / | |
| MFTWS6876SP | TruWood Slim Premium Timber Log Kit for LPS 68 NEW ETA November | - | \$ 350.00 | Υ |
| MFSCREEN68LPS | Invisible Non-Glare Mesh Screen for 68" Landscape Pro Slim (Inside Fit w/Magnets) | 6 lbs. | \$ 210.00 | N |
| Landscape Pro Sli | im 80" | | | |
| MFLPS8014 V2 | 80" Landscape Pro Slim Fireplace - Outdoor Rated | 190 lbs. | \$ 3,399.00 | Υ |
| 80" Options | | | | |
| MFTWS80100SP | TruWood Slim Premium Timber Log Kit for LPS 80 NEW ETA November | - | \$ 400.00 | N |
| MFSCREEN80LPS | Invisible Non-Glare Mesh Screen for 80" Landscape Pro Slim (Inside Fit w/Magnets) | 8 lbs. | \$ 240.00 | N |
| Landscape Pro Sli | im 96" | | | |
| MFLPS9614 V2 | 96" Landscape Pro Slim Fireplace - Outdoor Rated | - | \$ 4,349.00 | N |
| 96" Options | | | | |
| MFTWS80100SP | TruWood Slim Premium Timber Log Kit for LPS 96 NEW ETA November | - | \$ 400.00 | N |
| MFSCREEN96LPS | Invisible Non-Glare Mesh Screen for 96" Landscape Pro Slim (Inside Fit w/Magnets) | - | \$ 320.00 | N |
| Options (All) | | | | |
| MFTHWTCLP | Thermostat and Full Wall Control | 3 lbs. | \$ 120.00 | Υ |
| MFRFG10VB | 1/2" Vesper Black Glass - 10lb. Jug | - | \$ 40.00 | N |
| MFRFG10AT | 1/2" Adriatic Topaz Glass - 10lb. Jug | - | \$ 40.00 | N |
| MFRFG10AB | 1/2" Apollo Bronze Glass - 10lb. Jug | - | \$ 40.00 | N |
| MFRFG10TC | 1/2" Terra Copper Glass - 10lb. Jug | - | \$ 40.00 | N |
| MFRFG10AG | 1/2" Amber Diamond Glass - 10lb. Jug | - | \$ 40.00 | N |
| MFRFG10KD | 1/2" Krystallo Diamond Glass - 10lb. Jug | - | \$ 40.00 | N |
| MFRFG10PB | 1/2" Poseiden Blue Glass - 10lb. Jug | | \$ 40.00 | N |

Electric Fireplaces

Modern Flames Electric Fireplaces

Landscape Pro Slim



| Landscape Pro Slim Electric Fireplace | | | | |
|---------------------------------------|--|----------|--------------|---------|
| Item Code | Item Name | Weight | Retail Price | Stocked |
| Options Continue | | v c.g.iv | Tictum Filec | Stocked |
| MFGCDIAMOND3.5 | Diamond Glacier Crystals - Medium | 3.5 lbs. | \$ 24.00 | N |
| MFGCDIAMOND5 | Diamond Glacier Crystals - Medium - 5 lb. Bag | 5 lbs. | \$ 36.00 | N |
| MFGCSMOKE3.5 | Smoke Black Glacier Crystals - Crystal | 3.5 lbs. | \$ 24.00 | N |
| MFGCSMOKE5 | Smoke Black Glacier Crystals - Crystal - 5 lb. Bag | 5 lbs. | \$ 36.00 | N |
| MFLGADIAMOND5 | Diamond Large Glacier Accents - 5 Piece Set | 2 lbs. | \$ 60.00 | N |
| MFLGADIAMOND7 | Diamond Large Glacier Accents - 7 Piece Set | 2 lbs. | \$ 84.00 | N |

300

500

Electric Fireplaces

Modern Flames Electric Fireplaces

Spectrum Slimline

MODERN FLAMES

| Spectrum Slimline Electric Fireplace | | | | | |
|--------------------------------------|---|----------|--------------|---------|--|
| Hybrid-FX flame to | Hybrid-FX flame technology ~ 12 Color flame combinations ~ Glacier glass ember bed and driftwood ~ Touch button | | | | |
| | controls ~ Remote ~ Variable and thermostatic heat ~ Tir | ner | | | |
| | | | | | |
| Item Code | Item Name | Weight | Retail Price | Stocked | |
| | line Electric Fireplace | | | | |
| MFSPS50B | 50" Spectrum Slimline | 75 lbs. | \$ 1,499.00 | Υ | |
| Spectrum 60" Slim | line Electric Fireplace | | | | |
| MFSPS60B | 60" Spectrum Slimline | 100 lbs. | \$ 1,699.00 | Υ | |
| 60" Spectrum Slim | line Allwood Media Wall | | | | |
| MFAFWSMAINCS | Coastal Sand (Light Tan w/Wood Grain) Allwood Media Wall for SPS-60B - Includes (2) Main Wall Sections (Top/Bottom) and Installation Components (6'W x 12"D x 7'-10"H) | - | \$ 3,000.00 | N | |
| MFAFWSSIDECS | Coastal Sand (Light Tan w/Wood Grain) Allwood Media Wall SIDE SHELF for SBS-60B - Includes (1) Side Shelf Section, (4) Shelves and Installation Components (2'W x 7-10"H) | - | \$ 700.00 | N | |
| MFAFWSMAINDW | Driftwood Gray (Light/Medium Gray w/Wood Grain) Allwood Media Wall for SBS-60B - Includes (2) Main Wall Sections (Top/Bottom) and Installation Components (6'W x 12"D x 7'-10"H) | - | \$ 3,000.00 | N | |
| MFAFWSSIDEDW | Driftwood Gray (Light/Medium Gray w/Wood Grain) Allwood Media Wall SIDE SHELF for SBS-60B - Includes (1) Side Shelf Section, (4) Shelves and Installation Components (2'W x 7-10"H) | - | \$ 700.00 | N | |
| MFAFWSMAINWW | Weathered Walnut (Medium Brown w/Wood Grain) Allwood Media Wall for SBS-60B - Includes (2) Main Wall Sections (Top/Bottom) and Installation Components (6'W x 12"D x 7'-10"H) | - | \$ 3,000.00 | N | |
| MFAFWSSIDEWW | Weathered Walnut (Medium Brown w/Wood Grain) Allwood Media Wall SIDE SHELF for SBS-60B - Includes (1) Side Shelf Section, (4) Shelves and Installation Components (2'W x 7-10"H) | - | \$ 700.00 | N | |
| Spectrum 74" Slim | line Electric Fireplace | | | | |
| MFSPS74B | 74" Spectrum Slimline | 140 lbs. | \$ 2,149.00 | Υ | |
| Spectrum 100" Slir | mline Electric Fireplace | | | | |
| MFSPS100B | 100" Spectrum Slimline | 190 lbs. | \$ 2,699.00 | N | |
| Options | | | | | |
| MFGCDIAMOND3.5 | Diamond Glacier Crystals - Medium | 3.5 lbs. | \$ 24.00 | N | |
| MFGCDIAMOND5 | Diamond Glacier Crystals - Medium - 5 lb. Bag | 5 lbs. | \$ 36.00 | N | |
| MFGCSMOKE3.5 | Smoke Black Glacier Crystals - Crystal | 3.5 lbs. | \$ 24.00 | N | |
| MFGCSMOKE5 | Smoke Black Glacier Crystals - Crystal - 5 lb. Bag | 5 lbs. | \$ 36.00 | N | |
| MFLGADIAMOND5 | Diamond Large Glacier Accents - 5 Piece Set | 2 lbs. | \$ 60.00 | N | |
| MFLGADIAMOND7 | Diamond Large Glacier Accents - 7 Piece Set | 2 lbs. | \$ 84.00 | N | |

Electric Fireplaces

Modern Flames Electric Fireplaces Redstone



Redstone Electric Fireplace

Hybrid-FX flame technology ~ 10 Unique flame colors ~ Ember bed and downlighting ~ Acrylic crystal ember bed ~ Low energy LED flame technology ~ Touch button controls ~ Remote control ~ Variable heat with thermostat ~ Variable flame controls ~ 120 Volt plug ~ Finish trim kit included (1) 5/8" and (1) 1.5"

| | controls 120 voit plug Fillish trilli kit ilicidaea (1) 5/8 and | (1) 1.5 | | |
|-----------------|---|---------|--------------|---------|
| | | | | |
| Item Code | Item Name | Weight | Retail Price | Stocked |
| Redstone 26" | | | | |
| MFRS2621 | 26" Redstone Electric Fireplace - Viewing Area 23"W x 15 1/2"H | - | \$ 949.00 | Υ |
| Redstone 26" Op | otions | | | |
| MFTWL2630SP | TruWood Premium Timber Log Kit for Redstone 26" NEW ETA Late-Sept | - | \$ 250.00 | Y |
| MFTKRS263324 | Small 5" Trim Kit for Redstone 26" - Covers 33"W x 24"H | - | \$ 150.00 | Υ |
| MFTKRS263726 | Large 7" Trim Kit for Redstone 26" - Covers 37"W x 26"H | - | \$ 225.00 | Υ |
| Redstone 30" | | | | |
| MFRS3021 | 30" Redstone Electric Fireplace - Viewing Area 28"W x 15 1/2"H | - | \$ 1,099.00 | Υ |
| Redstone 30" Op | otions | | | |
| MFTWL2630SP | TruWood Premium Timber Log Kit for Redstone 30" NEW ETA Late-Sept | - | \$ 250.00 | Υ |
| MFTKRS303824 | Small 5" Trim Kit for Redstone 30" - Covers 38"W x 24"H | - | \$ 150.00 | Υ |
| MFTKRS304427 | Large 8" Trim Kit for Redstone 30" - Covers 44"W x 27"H | - | \$ 225.00 | Υ |
| MFPTORS30BLK | Hammered Front, Black, Magnet Install, Fits Over All Trim Kits - 30" Redstone Model Only | 7 lbs. | \$ 550.00 | N |
| MFPTORS30BC | Hammered Front, Burnished Bronze, Magnet Install, Fits Over All Trim Kits - 30" Redstone Model Only | - | \$ 650.00 | N |
| Redstone 36" | | | | |
| MFRS3626 | 36" Redstone Electric Fireplace - Viewing Area 32 1/2"W x 21"H | - | \$ 1,399.00 | Υ |
| Redstone 36" Op | otions | | | |
| MFTWL36SP | TruWood Premium Timber Log Kit for Redstone 36" NEW ETA Late-Sept | - | \$ 300.00 | Y |
| MFTKRS364128 | Small 4" Trim Kit for Redstone 36" - Covers 41"W x 28"H | - | \$ 150.00 | Υ |
| MFTKRS364530 | Large 6" Trim Kit for Redstone 36" - Covers 45"W x 30"H | - | \$ 225.00 | Υ |
| Redstone 42" | | | | |
| MFRS4229 | 42" Redstone Electric Fireplace - Viewing Area 38 1/2"W x 24"H | - | \$ 1,599.00 | Υ |
| Redstone 42" Op | otions | | | |
| MFTWL4244SP | TruWood Premium Timber Log Kit for Redstone 42" NEW ETA | - | \$ 350.00 | Υ |
| Redstone 54" | | | | |
| MFRS5435 | 54" Redstone Electric Fireplace - 50 1/2"W x 30"H | - | \$ 2,949.00 | Y |
| Redstone 54" Op | | | | |
| MFTWL5260SP | TruWood Premium Timber Log Kit for Redstone 54" NEW ETA Late-Sept | - | \$ 400.00 | Υ |
| | | | - | - |

Modern Flames Electric Fireplaces Challenger



Challenger Series Electric Fireplaces

Flush mount $^{\sim}$ Controlled RGB ember flame $^{\sim}$ Standard media includes glacier crystals $^{\sim}$ 10 Vibrant flame and ember bed colors $^{\sim}$ 5 Selective dimmer options for flame $^{\sim}$ 7 $^{1/2}$ Hour auto/off timer $^{\sim}$ 3 Heat level options $^{\sim}$ 5.75" Deep $^{\sim}$ 45" x 12" Viewing area

| Item Code | Item Name | Weight | Retail Price | Stocked |
|----------------|--|--------|--------------|---------|
| 50" Challenger | | | | |
| MFCEF50B | 50" Challenger Recessed Electric Fireplace | - | \$ 899.00 | Y |
| 60" Challenger | | | | |
| MFCEF60B | 60" Challenger Recessed Electric Fireplace | - | \$ 999.00 | Y |

Electric Fireplaces

Modern Flames Electric Fireplaces Orion Slim



Orion Slim Electric Fireplaces

Single sided ~ Slide-in installation into 6" wall or wall mount ~ 15" Tall viewing area ~ 3 Flame patters ~ 6 Flame colors ~ Adjustable flame speed ~ Ambient crackling sound ~ Multi-color ember bed ~ Multi-color downlighting ~ Multi-dimensional flame appearance ~ 5,000 BTU heater ~ Heats up to 1,000 square feet ~ Wi-fi controlled via Modern Flames app

| | ed ~ Ambient crackling sound ~ Multi-color ember bed ~ Multi-color nce ~ 5,000 BTU heater ~ Heats up to 1,000 square feet ~ Wi-fi contr | _ | _ | | |
|--------------------|--|--------|---|---------|--|
| | | | | | |
| Item Code | Item Name | Weight | Retail Price | Stocked | |
| 52" Orion Slim | | | | | |
| MFOR52SLIM | 52" Orion Slim Electric Fireplace | - | \$ 4,499.00 | Y | |
| 52" Orion Slim Op | tions | | | | |
| MFTWS4452SP | TruWood Slim Premium Timber Log Kit for OR52 Slim NEW ETA | | \$ 250.00 | Y | |
| | November | - | \$ 250.00 | Ť | |
| 60" Orion Slim | | | | | |
| MFOR60SLIM | 60" Orion Slim Electric Fireplace | - | \$ 4,999.00 | Y | |
| 60" Orion Slim Op | tions | | | | |
| MFTWS5660SP | TruWood Slim Premium Timber Log Kit for OR60 Slim NEW ETA | _ | \$ 300.00 | Y | |
| | November | | 3 300.00 | ' | |
| 60" Orion Slim All | wood Media Wall | | | | |
| | Coastal Sand (Light Tan w/Wood Grain) Allwood Media Wall for | | | | |
| MFOFWSMAINCS | OR60 Slim - Includes (2) Main Wall Sections (Top/Bottom) and | - | \$ 3,000.00 | N | |
| | Installation Components (6'W x 12"D x 7'-10"H) | | | | |
| | Coastal Sand (Light Tan w/Wood Grain) Allwood Media Wall | | | | |
| MFOFWSSIDECS | SIDE SHELF for OR60 Slim - Includes (1) Side Shelf Section, (4) | - | \$ 700.00 | N | |
| | Shelves and Installation Components (2'W x 7-10"H) | | | | |
| | Driftwood Gray (Light/Medium Gray w/Wood Grain) Allwood | | | | |
| MFOFWSMAINDW | Media Wall for OR60 Slim - Includes (2) Main Wall Sections | _ | \$ 3,000.00 | N | |
| | (Top/Bottom) and Installation Components (6'W x 12"D x 7'- | | 3,000.00 | ., | |
| | 10"H) | | | | |
| | Driftwood Gray (Light/Medium Gray w/Wood Grain) Allwood | | | | |
| MFOFWSSIDEDW | Media Wall SIDE SHELF for OR60 Slim - Includes (1) Side Shelf | - | \$ 700.00 | N | |
| | Section, (4) Shelves and Installation Components (2'W x 7-10"H) | | | | |
| | Weathered Walnut (Medium Brown w/Wood Grain) Allwood | | | | |
| MFOFWSMAINWW | Media Wall for OR60 Slim - Includes (2) Main Wall Sections | - | \$ 3.000.00 | N | |
| | (Top/Bottom) and Installation Components (6'W x 12"D x 7'- | | \$ 3,000.00 \$ 700.00 \$ 3,000.00 | | |
| | 10"H) | | | | |
| | Weathered Walnut (Medium Brown w/Wood Grain) Allwood | | | | |
| MFOFWSSIDEWW | Media Wall SIDE SHELF for OR60 Slim - Includes (1) Side Shelf | - | \$ 700.00 | N | |
| | Section, (4) Shelves and Installation Components (2'W x 7-10"H) | | | | |
| 76" Orion Slim | | | | | |
| MFOR76SLIM | 76" Orion Slim Electric Fireplace | - | \$ 6,499.00 | Υ | |
| 76" Orion Slim Op | | | | | |
| MFTWS6876SP | TruWood Slim Premium Timber Log Kit for OR76 Slim NEW ETA | - | \$ 350.00 | Y | |
| | November | | , 300.30 | | |
| 100" Orion Slim | | | | | |
| MFOR100SLIM | 100" Orion Slim Electric Fireplace | - | \$ 7,999.00 | N | |
| 100" Orion Slim O | •, | | | | |
| MFTWS80100SP | TruWood Slim Premium Timber Log Kit for OR100 Slim NEW ETA | _ | \$ 400.00 | N | |
| 1 ***30010031 | November | | 7 -100.00 | '` | |

300

700

Electric Fireplaces

Modern Flames Electric Fireplaces Orion Multi



Orion Multi-Sided Electric Fireplaces

Front, left corner, right corner or bay installation options ~ Built-in clean face or wall mount ~ Wall mount installs only 1 1/2" from the wall ~ 18" Tall viewing area ~ 3 Flame patters ~ 6 Flame colors ~ Adjustable flame speed ~ Ambient crackling sound ~ Multi-color ember bed ~ Multi-color downlighting ~ Multi-dimensional flame appearance ~ Heats up to 1,000 square feet ~ 5,000 or 10,000 BTU heater ~ Wi-fi controled via Modern Flames app

| Item Code | Item Name | Weight | Retail Price | Stocked | | |
|-------------------------------|--|--------|--------------|---------|--|--|
| 52" Orion Multi-Sided | | | | | | |
| MFOR52MULTI | 52" Orion Multi-Sided Electric Fireplace | - | \$ 5,499.00 | Y | | |
| 52" Orion Multi-Sided Options | | | | | | |
| MFTWL5260SP | TruWood Premium Timber Log Kit for OR52 Multi NEW ETA Late- | _ | \$ 400.00 | Y | | |
| | Sept | | 7 400.00 | ' | | |
| MFUSBLINEARFLAME | , , , , | _ | \$ 40.00 | Y | | |
| V3 | Flames, Linear Models Only NEW ETA Late-Sept | _ | 7 40.00 | ' | | |
| MFWSSOR52RTF | Ready to Finish Wall Mount Cabinet for OR52 Multi - Includes | - | \$ 1,250.00 | N | | |
| | Top/Bottom Mantel, "Notch" for Electrical and Installation | | | | | |
| | Components (64 1/2"W x 30 1/2"H) - Ready to Finish "Pro-Tip" | | | | | |
| | Paint Prior to Install | | | | | |
| MFWSSOR52CS | Coastal Sand (Light Tan w/Wood Grain) Wall Mount Cabinet for | | | N | | |
| | OR52 Multi - Includes Top/Bottom Mantel, "Notch" for Ele ctrical | - | \$ 1,250.00 | | | |
| | and Installation Components (64 1/2"W x 30 1/2"H) | | | | | |
| MEMICCODE 2DVV | Driftwood Gray (Light/Medium Gray w/Wood Grain) Wall | | | N | | |
| | Mount Cabinet for OR52 Multi - Includes Top/Bottom Mantel, | - | \$ 1,250.00 | | | |
| MFWSSOR52DW | "Notch" for Electrical and Installation Components (64 1/2"W x | | | | | |
| | 30 1/2"H) | | | | | |
| | Weathered Walnut (Medium Brown w/Wood Grain) Wall Mount | - | \$ 1,250.00 | N | | |
| MFWSSOR52WW | Cabinet for OR52 Multi - Includes Top/Bottom Mantel, "Notch" | | | | | |
| | for Electrical and Installation Components (64 1/2"W x 30 1/2"H) | | | | | |
| 60" Orion Multi-Sid | ded | | | | | |
| MFOR60MULTI | 60" Orion Multi-Sided Electric Fireplace | - | \$ 5,999.00 | Y | | |
| 60" Orion Multi-Sided Options | | | | | | |
| MFTWL5260SP | TruWood Premium Timber Log Kit for OR60 Multi NEW ETA Late- | - | d 400.00 | Y | | |
| | Sept | | \$ 400.00 | | | |
| MFUSBLINEARFLAME | TruWood USB Upgrade - for use w/TruWood Logs, Displays Taller | | 40.00 | ., | | |
| V3 | Flames, Linear Models Only NEW ETA Late-Sept | - | \$ 40.00 | Y | | |
| MFWSSOR60RTF | Ready to Finish Wall Mount Cabinet for OR60 Multi - Includes | | | N | | |
| | Top/Bottom Mantel, "Notch" for Electrical and Installation | | \$ 1,400.00 | | | |
| | Components (73"W x 30 1/2"H) - Ready to Finish "Pro-Tip" Paint | - | | | | |
| | Prior to Install | | | | | |
| MFWSSOR60CS | Coastal Sand (Light Tan w/Wood Grain) Wall Mount Cabinet for | | \$ 1,400.00 | N | | |
| | OR60 Multi - Includes Top/Bottom Mantel, "Notch" for Electrical | | | | | |
| | and Installation Components (73"W x 30 1/2"H) | | | | | |
| MFWSSOR60DW | Driftwood Gray (Light/Medium Gray w/Wood Grain) Wall | | | N | | |
| | Mount Cabinet for OR60 Multi - Includes Top/Bottom Mantel, | - | \$ 1,400.00 | | | |
| | "Notch" for Electrical and Installation Components (73"W x 30 | | | | | |
| | 1/2"H) | | | | | |
| | +/ · · · | | | | | |

Electric Fireplaces

Modern Flames Electric Fireplaces Orion Multi



| Outon Naulai (| Cided Floatsia Finantana | | | |
|--------------------|---|--------|--------------|-------------|
| Orion Multi-S | Sided Electric Fireplaces | | | |
| | | | | |
| Item Code | Item Name | Weight | Retail Price | Stocked |
| 60" Orion Multi-Si | ded Options (Continued) | | | |
| MFWSSOR60WW | Weathered Walnut (Medium Brown w/Wood Grain) Wall Mount | | | |
| | Cabinet for OR60 Multi - Includes Top/Bottom Mantel, "Notch" | - | \$ 1,400.00 | N |
| | for Electrical and Installation Components (73"W x 30 1/2"H) | | | |
| 76" Orion Multi-Si | ded | | | |
| MFOR76MULTI | 76" Orion Multi-Sided Electric Fireplace | - | \$ 7,999.00 | Υ |
| 76" Orion Multi-Si | ded Options | | | |
| MFTWL6880SP | TruWood Premium Timber Log Kit for OR76 Multi NEW ETA Late- | | ć 450.00 | V |
| | Sept | - | \$ 450.00 | Y |
| MFUSBLINEARFLAME | TruWood USB Upgrade - for use w/TruWood Logs, Displays Taller | | \$ 40.00 | Υ |
| V3 | Flames, Linear Models Only NEW ETA Late-Sept | | \$ 40.00 | ī |
| | Ready to Finish Wall Mount Cabinet for OR76 Multi - Includes | | \$ 1,550.00 | N |
| MFWSSOR76RTF | Top/Bottom Mantel, "Notch" for Electrical and Installation | _ | | |
| | Components (88"W x 30 1/2"H) - Ready to Finish "Pro-Tip" Paint | | 7 1,550.00 | '` |
| | Prior to Install | | | |
| | Coastal Sand (Light Tan w/Wood Grain) Wall Mount Cabinet for | | | |
| MFWSSOR76CS | OR76 Multi - Includes Top/Bottom Mantel, "Notch" for Electrical | - | \$ 1,550.00 | N |
| | and Installation Components (88"W x 30 1/2"H) | | | |
| MFWSSOR76DW | Driftwood Gray (Light/Medium Gray w/Wood Grain) Wall | | | |
| | Mount Cabinet for OR76 Multi - Includes Top/Bottom Mantel, | _ | \$ 1,550.00 | N |
| | "Notch" for Electrical and Installation Components (88"W x 30 | | | |
| | 1/2"H) Weathered Walnut (Medium Brown w/Wood Grain) Wall Mount | | | |
| MFWSSOR76WW | Cabinet for OR76 Multi - Includes Top/Bottom Mantel, "Notch" | | \$ 1,550.00 | N |
| | for Electrical and Installation Components (88"W x 30 1/2"H) | - | \$ 1,550.00 | IN |
| 100" Orion Multi-S | | | | |
| | | | ¢ 0.000.00 | V |
| MFOR100MULTI | 100" Orion Multi-Sided Electric Fireplace | - | \$ 9,999.00 | Υ |
| 100" Orion Multi-S | | | | |
| MFTWL96120SP | TruWood Premium Timber Log Kit for OR100 Multi NEW ETA | _ | \$ 500.00 | Y |
| | Late-Sept | | 300.00 | |
| | TruWood USB Upgrade - for use w/TruWood Logs, Displays Taller | _ | \$ 40.00 | Y |
| V3 | Flames, Linear Models Only NEW ETA Late-Sept | | | |
| 120" Orion Multi-S | | | , | |
| MFOR120MULTI | 120" Orion Multi-Sided Electric Fireplace | - | \$ 12,999.00 | N |
| 120" Orion Multi-S | ided Options | | | |
| MFTWL96120SP | TruWood Premium Timber Log Kit for OR120 Multi NEW ETA | | ¢ 500.00 | V |
| | Late-Sept | - \$ | \$ 500.00 | Y |
| MFUSBLINEARFLAME | TruWood USB Upgrade - for use w/TruWood Logs, Displays Taller | | \$ 40.00 | Υ |
| V3 | Flames, Linear Models Only NEW ETA Late-Sept | | 7 40.00 | ' |

300

600

500

Electric Fireplaces

Modern Flames Electric Fireplaces

Orion Traditional



| Orion Tradi | tional Electric Fireplaces | | | |
|------------------------|--|--------------|-----------------|---------|
| | ames included ~ Six flame colors (yellow, blue, green, orange, purple | and white) ' | ~ Ten different | emher |
| | ng colors ~ Adjustable flame speed ~ Ambient crackling sound ~ WiFi | | | |
| _ | 4" models ~ Lit RGB logs included ~ Up to 9,000 BTU heater ~ Installs | | | - |
| | | | , | |
| Item Code | Item Name | Weight | Retail Price | Stocked |
| 26" Orion Traditi | ional | | | |
| MFOR26TRAD | 26" Orion Traditional Built-In Electric Fireplace (10"Deep - 22- | - | \$ 2,249.00 | Υ |
| Out on a Cill Too dist | 7/16"W x 16-1/4"H Viewing) | | | |
| Orion 26" Traditi | | il | | |
| MFTWL2630SP | TruWood Premium Timber Log Kit for OR26 Trad NEW ETA Late- Sept | - | \$ 250.00 | Y |
| | Small 5" Surround (Covers 32-3/4"W x 23-1/4"H - 32-3/4"W x | | | |
| MFOTKOR26SM | 27"H) Pair w/Orion 26" Traditional Unit Body for Insert Installation | - | \$ 150.00 | Y |
| | Large 7" Surround (Covers 36-3/4"W x 25-1/4"H - 36-3/4"W x | | | |
| MFOTKOR26LG | 31"H) Pair w/Orion 26" Traditional Unit Body for Insert | - | \$ 225.00 | Y |
| | Installation | | | |
| 30" Orion Traditi | | | | |
| MFOR30TRAD | 30" Orion Traditional Built-In Electric Fireplace (10"Deep - 27-5/8"W x 16-1/4"H Viewing) | - | \$ 2,499.00 | Υ |
| Orion 30" Traditi | | | | |
| Chon 30 Traditi | TruWood Premium Timber Log Kit for OR30 Trad NEW ETA Late- | | | |
| MFTWL2630SP | Sept Sept | - | \$ 250.00 | Y |
| MFOTKOR30SM | Small 5" Surround (Covers 38"W x 23-1/4"H - 38"W x 27"H) <i>Pair</i> | - | \$ 150.00 | Y |
| 1 1 1 1 1 1 | w/Orion 30" Traditional Unit Body for Insert Installation | | , , , | |
| MFOTKOR30LG | Large 7" Surround (Covers 44"W x 26-1/4"H - 44"W x 33"H) Pair | - | \$ 225.00 | Y |
| 2611.0 : # 1111 | w/Orion 30" Traditional Unit Body for Insert Installation | | | |
| 36" Orion Traditi | | | | |
| MFOR36TRAD | 36" Orion Traditional Built-In Electric Fireplace (10"Deep - 32-1/8"W x 21-3/8"H Viewing) | - | \$ 2,999.00 | Y |
| Orion 36" Traditi | | | | |
| MFTWL36SP | TruWood Premium Timber Log Kit for OR36 Trad NEW ETA Late- Sept | - | \$ 300.00 | Υ |
| | Small 4" Surround (Covers 40- 1/2"W x 27-3/8"H - 40 1/2"W x | | | |
| MFOTKOR36SM | 30"H) Pair w/Orion 36" Traditional Unit Body for Insert | - | \$ 150.00 | Y |
| | Installation | | | |
| | Large 6" Surround (Covers 44-1/2"W x 29 -3/8"H - 44-1/2"W x | | | |
| MFOTKOR36LG | 34"H) Pair w/Orion 36" Traditional Unit Body for Insert | - | \$ 225.00 | Y |
| 4211 0 : | Installation | | | |
| 42" Orion Traditi | | | | |
| MFOR42TRAD | 42" Orion Traditional Built-In Electric Fireplace (10"Deep - 38-1/8"W x 24-3/8"H Viewing) | - | \$ 3,499.00 | Υ |
| Orion 42" Traditi | | | | |
| MFTWL4244SP | TruWood Premium Timber Log Kit for OR42 Trad NEW ETA Late- | - | \$ 350.00 | Υ |
| | Sept | | | |

Modern Flames Electric Fireplaces Orion Traditional



| Orion Traditional Electric Fireplaces | | | | | | | | | | |
|---------------------------------------|--|--------|--------------|---------|--|--|--|--|--|--|
| | | | | | | | | | | |
| Item Code | Item Name | Weight | Retail Price | Stocked | | | | | | |
| 54" Orion Tradition | | | | | | | | | | |
| MFOR54TRAD | 54" Orion Traditional Built-In Electric Fireplace (12"Deep - 50-1/2"W x 30-1/2"H Viewing) | - | \$ 5,499.00 | Y | | | | | | |
| Orion 54" Tradition | nal Options | | | | | | | | | |
| MFTWL5260SP | TruWood Premium Timber Log Kit for OR54 Trad NEW ETA Late- Sept | - | \$ 400.00 | Y | | | | | | |

Dimplex Electric Fireplaces

Ignite Ultra Linear



Ignite Ultra Linear Electric Fireplaces

Dynamic-Fire flame effect ~ Includes rythmic inner-glow logs, pulsating ember bed and crackling sound effect ~ Edge-to-edge viewing area ~ Installs as front, left, right or bay ~ Comfort\$aver heater ~ Heats up to 2,000 sq. ft ~ Control via remote or Flame Connect app

NEW

| Item Code | Item Name | Ship Weight | Retail Price | MAP | Stocke |
|-------------------|--|-------------|--------------|-------------|--------|
| 50" Ignite Ultra | | | | | |
| DX500003149 | 50" Ignite Ultra Linear Electric Fireplace NEW AVAILABLE NOW! | 92 lbs. | \$ 4,099.99 | \$ 4,099.99 | Y |
| 60" Ignite Ultra | | | | | |
| DX500003151 | 60" Ignite Ultra Linear Electric Fireplace NEW AVAILABLE NOW! | 97 lbs. | \$ 4,799.99 | \$ 4,799.99 | Y |
| 74" Ignite Ultra | | | | | |
| DX500003152 | 74" Ignite Ultra Linear Electric Fireplace NEW AVAILABLE NOW! | 104 lbs. | \$ 5,499.99 | \$ 5,499.99 | Y |
| 88" Ignite Ultra | | | | | |
| DX500003154 | 88" Ignite Ultra Linear Electric Fireplace NEW AVAILABLE NOW! | 111 lbs. | \$ 5,699.99 | \$ 5,699.99 | Y |
| 100" Ignite Ultra | | | | | |
| DX500003155 | 100" Ignite Ultra Linear Electric Fireplace - NEW AVAILABLE NOW! | 118 lbs. | \$ 5,999.99 | \$ 5,999.99 | Y |
| Accessories | | | | | |
| DX500003421 | Tumbled Glass Ember Bed - Order (x1) for 40-60" Fireplaces, and Order (x2) for 70-100" Fireplaces NEW | 1 lbs. | \$ 99.99 | - | Y |

Dimplex Electric Fireplaces

Ignite Aspire Portrait Fireplace



Ignite Aspire Built-In Portrait Electric Firebox

Dynamic-Fire flame effect ~ Includes rythmic inner-glow logs, pulsating ember bed and crackling sound effect ~ Unique, "portrait" viewing area ~ Installs as front, left, right or bay ~ Comfort\$aver heater ~ Heats up to 2,000 sq. ft ~ Control via remote or Flame Connect

| | арр | | | | |
|---------------------|--|-------------|----------------|-------------|---------|
| Item Code | Item Name | Ship Weight | Retail Price | MAP | Stocked |
| 30" Ignite Aspire | Nem value | omp weight | Tietaii T Tiec | 1017 (1 | Stocked |
| DX500003050 | 30" Ignite Aspire Built-In Portrait Electric Firebox NEW AVAILABLE NOW! | 92 lbs. | \$ 4,299.99 | \$ 4,299.99 | Υ |
| 36" Ignite Aspire | | | | | |
| DX500003051 | 36" Ignite Aspire Built-In Portrait Electric Firebox NEW AVAILABLE NOW! | 98 lbs. | \$ 5,199.99 | \$ 5,199.99 | Υ |
| 42" Ignite Aspire | | | | | |
| DX500003049 | 42" Ignite Aspire Built-In Portrait Electric Firebox NEW AVAILABLE NOW! | 104 lbs. | \$ 5,999.99 | \$ 5,999.99 | Υ |
| 48" Ignite Aspire | | | | | |
| DX500003060 | 48" Ignite Aspire Built-In Portrait Electric Firebox NEW AVAILABLE NOW! | 110 lbs. | \$ 7,399.99 | \$ 7,399.99 | Υ |
| Trim Kits - Require | ed for Left, Right or Bay Install | | | | |
| DX500003783 | Trim Accessory Kit for 30" Ignite Aspire - Required for Left, Right or Bay Install | 12 lbs. | \$ 109.99 | - | Υ |
| DX500003784 | Trim Accessory Kit for 36" Ignite Aspire - Required for Left, Right or Bay Install | 13 lbs. | \$ 119.99 | - | Υ |
| DX500003785 | Trim Accessory Kit for 42" Ignite Aspire - Required for Left, Right or Bay Install | 14 lbs. | \$ 129.99 | - | Υ |
| DX500003786 | Trim Accessory Kit for 48" Ignite Aspire - Required for Left, Right or Bay Install | 15 lbs. | \$ 139.99 | - | Υ |
| Accessories | | | | | |
| DX500003421 | Tumbled Glass Ember Bed - Order (x1) for 40-60" Fireplaces, and Order (x2) for 70-100" Fireplaces NEW | 1 lbs. | \$ 99.99 | - | Υ |

600

Electric Fireplaces

Dimplex Electric Fireplaces

IgniteXL Bold Linear



IgniteXL Bold Linear Electric Fireplaces

Multi-Fire XD flame effect ~ Media accent and top lighting ~ Modern media bed (acrylic glass and driftwood logs) ~ Large viewing height (16") ~ Heats up to 2,000 sq. ft. ~ Up to 8,530 BTU's ~ Eco/heat boost/air circulation modes ~ Ambient light sensor adjusts firebox lighting ~ Timer ~ Self-diagnostics ~ Hardwire or plug-in (not included) ~ Left, right or front installation configurations ~ Control via remote or Flame Connect app

| Item Code | Item Name | Ship Weight | Retail Price | MAP | Stocked |
|--------------------|--|-------------|--------------|-------------|---------|
| 50" IgniteXL Bol | d | | | | |
| DXXLF5017XD | 50" IgniteXL Bold Linear Electric Fireplace - 50 1/2"W x 12 1/14"D x 23 7/8"H | 121 lbs. | \$ 3,699.99 | \$ 3,699.99 | Υ |
| 60" IgniteXL Bol | d | | | | |
| DXXLF6017XD | 60" IgniteXL Bold Linear Electric Fireplace - 63 1/8"W x 12 1/14"D x 23 7/8"H | 147 lbs. | \$ 4,319.99 | \$ 4,319.99 | Υ |
| 74" IgniteXL Bol | d | | | | |
| DXXLF7417XD | 74" IgniteXL Bold Linear Electric Fireplace - 75 5/8"W x 12 1/14"D x 23 7/8"H | 171 lbs. | \$ 4,949.99 | \$ 4,949.99 | Υ |
| 88" IgniteXL Bol | d | | | | |
| DXXLF8817XD | 88" IgniteXL Bold Linear Electric Fireplace - 88 1/4"W x 12 1/14"D x 23 7/8"H | 179 lbs. | \$ 5,149.99 | \$ 5,149.99 | Υ |
| 100" IgniteXL Bo | old | | | | |
| DXXLF10017XD | 100" IgniteXL Bold Linear Electric Fireplace - 100 3/4"W x 12 1/14"D x 23 7/8"H | 223 lbs. | \$ 5,499.99 | \$ 5,499.99 | Υ |
| Accessories | | | | | |
| DX500003421 | Tumbled Glass Ember Bed - Order (x1) for 40-60" Fireplaces, and Order (x2) for 70-100" Fireplaces NEW | 1 lbs. | \$ 99.99 | - | Υ |
| <u>DXXLFXDLINK</u> | Linking Kit Bracket | 1 lbs. | \$ 27.99 | - | Y |
| DXXLFXDPLUG | Plug Kit | 1 lbs. | \$ 71.99 | - | Υ |

Dimplex Electric Fireplaces

Ignite Evolve Linear



Ignite Evolve Linear Electric Fireplaces

Multi-Fire XD flame effect ~ Clean face front, edgeless design ~ Includes frosted, tumbled glass and driftwood media ~ Media accent colors (7 "flame themes" and 5 "media bed themes") ~ 5 Flame speed settings ~ 3 Pre-set media modes (prism, kaleidoscope and midnight) ~ Ambient light sensor ~ Comfort\$aver heat system (heats up to 2,000 sq. ft.) ~ Heat boost mode (quickly heats room) ~ Smart self-diagnostics ~ Hardwire or plug-in ~ Control via smart device (flame connect app), remote or hidden touch controls

| Item Code | Item Name | Ship Weight | Retail Price | MAP | Stocked |
|--------------------|---|-------------|--------------|-------------|---------|
| 50" Ignite Evolve | | | | | |
| DX500002573 | 50" Ignite Evolve Linear Electric Fireplace, Includes Frosted Glass and Driftwood - Up to 8,530 BTU's | 73 lbs. | \$ 3,179.99 | \$ 3,179.99 | Y |
| Accessories | | | | | |
| DXXLFTRIM50 | Black Metal Trim - Allows for Installation into 2" x 4" Wall Construction | 5.9 lbs. | \$ 184.99 | \$ 184.99 | Υ |
| DXLF50DWSKIT | Driftwood & River Rock Accessory Kit - Includes Loose River Rock, 1 Large and 1 Small Driftwood Pieces | 5 lbs. | \$ 134.99 | \$ 134.99 | Y |
| DX500003421 | Tumbled Glass Ember Bed - Order (x1) for 40-60" Fireplaces NEW | 1 lbs. | \$ 99.99 | - | Y |
| 60" Ignite Evolve | | | | | |
| DX500002574 | 60" Ignite Evolve Linear Electric Fireplace, Includes Frosted Glass and Driftwood - Up to 8,530 BTU's | 86 lbs. | \$ 3,549.99 | \$ 3,549.99 | Y |
| Accessories | | | | | |
| DXXLFTRIM60 | Black Metal Trim - Allows for Installation into 2" x 4" Wall Construction | 5.8 lbs. | \$ 204.99 | \$ 204.99 | Y |
| DXLF74DWSKIT | Driftwood & River Rock Accessory Kit - Includes Loose River Rock, 2 Large and 1 Small Driftwood Pieces | 8 lbs. | \$ 174.99 | \$ 174.99 | Y |
| DX500003421 | Tumbled Glass Ember Bed - Order (x1) for 40-60" Fireplaces NEW | 1 lbs. | \$ 99.99 | - | Υ |
| 74" Ignite Evolve | _ | | | | |
| DX500002608 | 74" Ignite Evolve Linear Electric Fireplace, Includes Frosted Glass and Driftwood - Up to 8,530 BTU's | 104 lbs. | \$ 3,999.99 | \$ 3,999.99 | Y |
| Accessories | | | | | |
| DXXLFTRIM74 | Black Metal Trim - Allows for Installation into 2" x 4" Wall Construction | 8.5 lbs. | \$ 257.99 | \$ 257.99 | Y |
| DXLF74DWSKIT | Driftwood & River Rock Accessory Kit - Includes Loose River Rock, 2 Large and 1 Small Driftwood Pieces | 8 lbs. | \$ 174.99 | \$ 174.99 | Y |
| DX500003421 | Tumbled Glass Ember Bed - Order (x2) for 70-100" Fireplaces NEW | 1 lbs. | \$ 99.99 | - | Y |
| 100" Ignite Evolve | | | | | |
| DX500002563 | 100" Ignite Evolve Linear Electric Fireplace, Includes Frosted Glass and Driftwood - Up to 8,530 BTU's | 137 lbs. | \$ 4,699.99 | \$ 4,699.99 | Υ |
| Accessories | | | | | |
| DXXLFTRIM100 | Black Metal Trim - Allows for Installation into 2" x 4" Wall Construction | 11 lbs. | \$ 309.99 | \$ 309.99 | Υ |
| DXLF100DWSKIT | Driftwood & River Rock Accessory Kit - Includes Loose River Rock and 2 Large Driftwood Pieces | 10 lbs. | \$ 269.99 | \$ 269.99 | Υ |
| DX500003421 | Tumbled Glass Ember Bed - Order (x2) for 70-100" Fireplaces NEW | 1 lbs. | \$ 99.99 | - | Υ |

600

Electric Fireplaces

Dimplex Electric Fireplaces

100

Ignite XL Linear



| | | X D | Ш | mp | IEX | | | | |
|--|----|-------------|----|----------|------------|--|--|--|--|
| | | | | | | | | | |
| Red, blue or clear light options ~ Backlit ut Multi-function remote control | | | | | | | | | |
| eight | Re | etail Price | | MAP | Stocked | | | | |
| ıs. | \$ | 2,689.99 | \$ | 2,689.99 | Y | | | | |
| | | | | | | | | | |
| os. | \$ | 184.99 | \$ | 184.99 | Υ | | | | |
| S. | \$ | 134.99 | \$ | 134.99 | Υ | | | | |
| S. | \$ | 99.99 | | - | Y | | | | |
| | | | | | | | | | |
| S. | \$ | 2,999.99 | \$ | 2,999.99 | Y | | | | |
| | | | | | | | | | |
| os. | \$ | 204.99 | \$ | 204.99 | Y | | | | |
| S. | \$ | 174.99 | \$ | 174.99 | Y | | | | |
| S. | \$ | 99.99 | | - | Υ | | | | |
| | | | | | | | | | |
| S. | \$ | 3,249.99 | \$ | 3,249.99 | Υ | | | | |
| | | | | | | | | | |
| os. | \$ | 257.99 | \$ | 257.99 | Y | | | | |
| S. | \$ | 174.99 | \$ | 174.99 | Y | | | | |
| S. | \$ | 99.99 | | - | Υ | | | | |
| | | | | | | | | | |

| | near Electric Fireplaces | shunks ~ Dod | blu | ا مد ماممد ان | ah+ | ontions ~ I | Do okli+ |
|---------------|--|--------------|-----|---------------|-------|-------------|----------|
| | ame effect ~ Clean face design ~ Diamond-like acrylic ember bed s hidden when not in use ~ Heat boost delivers timed maximum h | | | | _ | • | заскит |
| | | | | | 11100 | | Charles |
| Item Code | Item Name | Ship Weight | Re | etail Price | | MAP | Stocke |
| 50" IgniteXL | FOUL 12 MILE FLOOR | 70.11 | 4 | 2 600 00 | 6 | 2 600 00 | V |
| DXXLF50 | 50" IgniteXL Linear Electric Fireplace - Up to 8,530 BTU's | 70 lbs. | \$ | 2,689.99 | \$ | 2,689.99 | Υ |
| Accessories | | | | | | | |
| DXXLFTRIM50 | Black Metal Trim - Allows for Installation into 2" x 4" Wall Construction | 5.9 lbs. | \$ | 184.99 | \$ | 184.99 | Υ |
| DXLF50DWSKIT | Driftwood & River Rock Accessory Kit - Includes Loose River Rock, 1 Large and 1 Small Driftwood Pieces | 5 lbs. | \$ | 134.99 | \$ | 134.99 | Y |
| DX500003421 | Tumbled Glass Ember Bed - Order (x1) for 40-60" Fireplaces NEW | 1 lbs. | \$ | 99.99 | | - | Y |
| 60" IgniteXL | | | | | | | |
| DXXLF60 | 60" IgniteXL Linear Electric Fireplace - Up to 8,530 BTU's | 82 lbs. | ¢ | 2,999.99 | ¢ | 2,999.99 | Υ |
| | of igniteat Electric Fireplace op to 6,550 BTO 3 | 02 103. | ۲ | 2,333.33 | Ų | 2,333.33 | <u>'</u> |
| Accessories | | | | | | | |
| DXXLFTRIM60 | Black Metal Trim - Allows for Installation into 2" x 4" Wall Construction | 5.8 lbs. | \$ | 204.99 | \$ | 204.99 | Υ |
| DXLF74DWSKIT | Driftwood & River Rock Accessory Kit - Includes Loose River Rock, 2 Large and 1 Small Driftwood Pieces | 8 lbs. | \$ | 174.99 | \$ | 174.99 | Υ |
| DX500003421 | Tumbled Glass Ember Bed - Order (x1) for 40-60" Fireplaces NEW | 1 lbs. | \$ | 99.99 | | - | Υ |
| 74" IgniteXL | | | | | | | |
| DXXLF74 | 74" IgniteXL Linear Electric Fireplace - Up to 8,530 BTU's | 99 lbs. | Ś | 3,249.99 | Ś | 3,249.99 | Y |
| Accessories | ор со сусте в совети | | Ť | 0,2 10 10 0 | T | 0,21010 | |
| DXXLFTRIM74 | Black Metal Trim - Allows for Installation into 2" x 4" Wall Construction | 8.5 lbs. | \$ | 257.99 | \$ | 257.99 | Υ |
| DXLF74DWSKIT | Driftwood & River Rock Accessory Kit - Includes Loose River Rock, 2 Large and 1 Small Driftwood Pieces | 8 lbs. | \$ | 174.99 | \$ | 174.99 | Υ |
| DX500003421 | Tumbled Glass Ember Bed - Order (x2) for 70-100" Fireplaces NEW | 1 lbs. | \$ | 99.99 | | - | Υ |
| 100" IgniteXL | Theplaces NEW | | | | | | |
| DXXLF100 | 100" IgnitaVI Linear Floctric Firenlace Lines 9 530 PTU's | 131.5 lbs. | \$ | 3,699.99 | ċ | 3,699.99 | Y |
| | 100" IgniteXL Linear Electric Fireplace - Up to 8,530 BTU's | 131.3 IDS. | Ş | 3,525.59 | Ş | 3,033.33 | Y |
| Accessories | | | | | | | |
| DXXLFTRIM100 | Black Metal Trim - Allows for Installation into 2" x 4" Wall Construction | 11 lbs. | \$ | 309.99 | \$ | 309.99 | Υ |
| DXLF100DWSKIT | Driftwood & River Rock Accessory Kit - Includes Loose River Rock and 2 Large Driftwood Pieces | 10 lbs. | \$ | 269.99 | \$ | 269.99 | Υ |
| DX500003421 | Tumbled Glass Ember Bed - Order (x2) for 70-100" Fireplaces NEW | 1 lbs. | \$ | 99.99 | | - | Υ |

Dimplex Electric Fireplaces Revillusion Firebox



| Revillusion | Electric Fireboxes & Firebox Accessor | ies | | | | |
|-------------------|--|-------------|-----|--------------|-------------------|-----------|
| Revillusion flame | technology ~ ThruView design ~ Mirage flame panel ~ Realogs ^ enhancement (red or blue flame base) ~ Brightness/flicker ad | | | | | g ~ Color |
| Item Code | Item Name | Ship Weight | P | etail Price | MAP | Stocked |
| 24" Revillusion | item value | Ship Weight | 110 | etali i rice | IVIAI | Stocked |
| DXRBF24DLX | 24" Revillusion Electric Firebox - Herringbone | 55 lbs. | \$ | 1,359.99 | \$ 1,359.99 | Υ |
| DXRBF24DLXWC | 24" Revillusion Electric Firebox - Weathered Concrete | 55 lbs. | \$ | 1,359.99 | \$ 1,359.99 | Y |
| Accessories | | 00 .00. | Ť | 2,000.00 | Ÿ 2,000.00 | |
| DXRBFL24FC | Fresh Cut Log Set LIMITED TO STOCK ON HAND | 6 lbs. | \$ | 309.99 | - | LIMITE |
| DXRBFL24BR | Birch Log Set LIMITED TO STOCK ON HAND | 6 lbs. | \$ | 309.99 | - | LIMITE |
| DXRBF24TRIM36 | Trim 36" | 12 lbs. | \$ | 179.99 | - | Υ |
| DXRBF24TRIM40 | Trim 40" | 14 lbs. | \$ | 189.99 | - | Υ |
| 30" Revillusion | | | | | | |
| DX500002388 | 30" Revillusion Electric Firebox - Herringbone - Up to 8,794 BTU's - Includes Glass Front and Plug Kit | 94 lbs. | \$ | 1,959.99 | \$ 1,959.99 | Υ |
| DX500002389 | 30" Revillusion Electric Firebox - Weathered Concrete - Up to 8,794 BTU's - Includes Glass Front and Plug Kit | 94 lbs. | \$ | 1,959.99 | \$ 1,959.99 | Υ |
| 30" Revillusion A | | | | | | |
| DXRBFL30FC | Fresh Cut Log Set LIMITED TO STOCK ON HAND | 6 lbs. | \$ | 349.99 | - | LIMITED |
| DXRBFL30BR | Birch Log Set LIMITED TO STOCK ON HAND | 6 lbs. | \$ | 339.99 | - | LIMITE |
| DXRBF30TRIM38 | Trim 38" | 9 lbs. | \$ | 219.99 | - | Υ |
| DXRBF30TRIM44 | Trim 44" | 14 lbs. | \$ | 229.99 | - | Υ |
| 36" Revillusion | | | | | | |
| DX500002400 | 36" Revillusion Electric Firebox - Herringbone - Up to 8,794 BTU's - Includes Glass Front and Plug Kit | 101 lbs. | \$ | 2,399.99 | \$ 2,399.99 | Υ |
| DX500002401 | 36" Revillusion Electric Firebox - Weathered Concrete - Up to 8,794 BTU's - Includes Glass Front and Plug Kit | 101 lbs. | \$ | 2,399.99 | \$ 2,399.99 | Υ |
| Accessories | | | | | | |
| DXRBFL42BR | Birch Log Set - for Revillusion 36/42 LIMITED TO STOCK ON HAND | 8 lbs. | \$ | 399.99 | - | LIMITE |
| 36" Portrait Revi | llusion | | | | | |
| DX500002398 | 36" Revillusion Portrait Electric Firebox - Herringbone - Up to 8,794 BTU's - Includes Glass Front and Plug Kit | 109 lbs. | \$ | 2,439.99 | \$ 2,439.99 | Υ |
| DX500002399 | 36" Revillusion Portrait Electric Firebox - Weathered Concrete - Up to 8,794 BTU's - Includes Glass Front and Plug Kit | 109 lbs. | \$ | 2,439.99 | \$ 2,439.99 | Y |
| Accessories | | | | | | |
| DXRBFL42BR | Birch Log Set - for Revillusion 36/42 LIMITED TO STOCK ON HAND | 8 lbs. | \$ | 399.99 | - | LIMITED |

Dimplex Electric Fireplaces

Revillusion Firebox





Dimplex Electric Fireplaces Revillusion Log Sets



| Revillusio | n Electric Log Sets | | | | | | | | | | |
|---|---|-------------|------|----------|-----|---------|--|--|--|--|--|
| Revillusion flame technology ~ Mirage flame panel ~ ThruView full depth design ~ Mood lighting ~ Logs and ember mat (included with 25" log set) ~ Multi-function remote control | | | | | | | | | | | |
| | 25 108 000/ 111011011011011011011011011011011011011 | | | | | | | | | | |
| Item Code | Item Name | Ship Weight | Reta | il Price | MAP | Stocked | | | | | |
| 20" Revillusio | n Log Set | | | | | | | | | | |
| DXRLG20 | 20" Revillusion Electric Log Set with Logs | 14.5 lbs. | \$ | 379.99 | - | Υ | | | | | |
| Accessories | | | | | | | | | | | |
| <u>DXREMKIT</u> | Log Grate Ember Mat for 20" Log Set | 1 lbs. | \$ | 106.99 | - | Υ | | | | | |
| 25" Revillusio | n Log Set | | | | | | | | | | |
| DXRLG25 | 25" Revillusion Electric Log Set with Logs | 15.5 lbs. | \$ | 659.99 | - | Υ | | | | | |
| DXRLG25BR | 25" Revillusion Electric Log Set with Birch Logs LIMITED TO STOCK ON HAND | 15.5 lbs. | \$ | 709.00 | - | LIMITED | | | | | |

Dimplex Electric Fireplaces

Multi-Fire XHD Fiebox



| Multi-Fire XHL | Of flame effect ~ Realistic logs ~ Customizable flame speed ~ Blue | | | n controls ~ I | Remote ~ |
|----------------|--|----------------------|--------------|----------------|----------|
| | Timer ~ LED lighting ~ Heats 1,000 square | e feet ~ 5,118 BTU's | | | |
| Item Code | Item Name | Ship Weight | Retail Price | MAP | Stocke |
| 23" Multi-Fire | XHD Plug-In | | | | |
| DXXHD23L | 23" Firebox, Landscape, Logs | 30 lbs. | \$ 709.99 | - | Υ |
| DXXHD23G | 23" Firebox, Landscape, Acrylic Glass | 30 lbs. | \$ 709.99 | - | Y |
| 26" Multi-Fire | XHD Plug-In | | | | |
| DXXHD26L | 26" Firebox, Landscape, Logs | 30 lbs. | \$ 899.99 | - | Y |
| DXXHD26G | 26" Firebox, Landscape, Acrylic Glass | 30 lbs. | \$ 899.99 | - | Y |
| 28" Multi-Fire | XHD Plug-In | | | | |
| DXXHD28L | 28" Firebox, Landscape, Logs | 37 lbs. | \$ 1,049.99 | - | Υ |
| DXXHD28G | 28" Firebox, Landscape, Acrylic Glass | 37 lbs. | \$ 1,049.99 | - | Y |
| 33" Multi-Fire | XHD Plug-In | | | | |
| DXXHD33L | (500001756) 33" Firebox, Landscape, Logs | 46 lbs | \$ 1,299.99 | - | Y |
| DXXHD33G | (500001757) 33" Firebox, Landscape, Acrylic Glass | 46 lbs | \$ 1,299.99 | - | Y |
| Accessories | | | | | |
| DX500001758 | Driftwood and River Rock Ember Bed | - | \$ 374.99 | - | Υ |

Dimplex Electric Fireplaces

Opti-Myst Revive and Aura Fireplaces



Opti-Myst Revive Fireplace

True 3D flame effect (water vapor and light) ~ Single-sided, traditional fireplace ~ Pull-our drawer for water refills (no plumbing required) ~ Heats 1,000 square feet ~ Glowing logs ~ Remote control (not app compatible)

| Item Code | Item Name | Ship Weight | Retail Price | MAP | Stocked |
|--------------|--|-------------|--------------|-------------|---------|
| 25" Revive | | | | | |
| IDX200003883 | 25" Opti-Myst Revive Fireplace w/Logs, Remote, Heater and Pull-Out Water Reservoir Drawer NEW ETA Q1 2025 | - | \$ 1,899.99 | \$ 1,899.99 | TBD |



Opti-Myst Aura Fireplace

True 3D flame effect (water vapor and light) ~ 4 Install configurations (single, left, right or bay) ~ Pull-our drawer for water refills (no plumbing required) ~ Heats 1,000 square feet ~ Standard logs ~ Customizable flame (change color, speed and on/off crackling sound) ~ Control via remote or Dimplex Flame Connect App

| Item Code | Item Name | Ship Weight | Retail Price | MAP | Stocked |
|--------------|--|-------------|--------------|-------------|---------|
| 28" Aura | | | | | |
| IDX500003866 | 28" Opti-Myst Aura Fireplace w/Logs, Remote, Heater and Pull-Out Water Reservoir Drawer NEW ETA Q1 2025 | - | \$ 3,699.99 | \$ 3,699.99 | TBD |

300

700

Electric Fireplaces

Dimplex Electric Fireplaces

Opti-Myst Fireboxes and Cassettes

100



| Opti-Myst B | Built-In Electric Fireboxes and Cassette | es | | | | |
|-------------------|---|------------------|----------------|----------------|---------|---|
| Cassette with cu | stomizable flame width ~ Single sided or see-through ~ Adjustab | ole flame intens | sity ~ Supplem | ental heat ~ O | ptional | |
| | plumbed water supply kit ~ Crackling sound effects ~ Remote | ~ Front glass p | ane ~ Media tr | ay | | |
| Item Code | Item Name | Ship Weight | Retail Price | MAP | Stocked | |
| OLF Series | | | | | | |
| 46" Opti-Myst Pr | o (Firebox and Cassette) | | | | | |
| . , | (OLF46-AM) 46" Opti-Myst Pro Linear Electric Firebox and | | | | | |
| DX136786 | Cassette - Includes Adjustable Flame Color, Driftwood | 122 lbs | \$ 5,599.99 | \$ 5,599.99 | Υ | |
| | Logs, Acrylic "Ice" Media and Flame Connect App Control | | | | | |
| 66" Opti-Myst (F | irebox and Cassette) | | | | | |
| | (OLF66-AM) 66" Opti-Myst Linear Electric Firebox and | | | | | |
| DX136793 | Cassette - Includes Adjustable Flame Color, Driftwood | 177 lbs | \$ 7,699.99 | \$ 7,699.99 | Y | |
| | Logs, Acrylic "Ice" Media and Flame Connect App Control | | | | | |
| 86" Opti-Myst (F | irebox and Cassette) | | | | | |
| | (OLF86-AM) 86" Opti-Myst Linear Electric Firebox and | | | | | |
| DX136809 | Cassette - Includes Adjustable Flame Color, Driftwood | 232 lbs | \$ 8,599.99 | \$ 8,599.99 | Y | |
| | Logs, Acrylic "Ice" Media and Flame Connect App Control | | | | | |
| Accessories | | | | | | |
| <u>DXOLFPLUG</u> | 120 V Plug Kit (for OLF86/66/46-AM Models) | 1 lbs. | \$ 79.99 | - | Y | |
| DX500003421 | Tumbled Glass Ember Bed - Order (x1) for 40-60" Fireplaces, | 1 lbs. | 1 lhs | \$ 99.99 | _ | Υ |
| DX300003421 | and Order (x2) for 70-100" Fireplaces NEW | | \$ 33.33 | | ' | |
| DX00275 | Air Intake Grille | - | \$ 31.99 | - | N | |
| GBF Series | | | | | | |
| 40" Opti-Myst Pr | o (Firebox and Cassette) | | | | | |
| DXGBF1000PRO | 40" Opti-Myst Pro Built-In Electric Firebox and Cassette | 128 lbs. | \$ 5,399.99 | \$ 5,399.99 | Y | |
| Accessories | | | | | | |
| DXGBF1000GLASS | Rear Glass Pane for See-Through Application (for 40" Opti- | 9 lbs. | \$ 349.99 | \$ 349.99 | Y | |
| DAGBETUUUGLASS | Myst Pro GBF Series/GBF1000PRO) | 9 105. | \$ 349.99 | \$ 349.99 | Y | |
| DX00275 | Air Intake Grille | - | \$ 31.99 | - | N | |
| 60" Opti-Myst Pr | o (Firebox and Cassette) | | | | | |
| DXGBF1500PRO | 60" Opti-Myst Pro Built-In Electric Firebox and Cassette | 132 lbs. | \$ 8,299.99 | \$ 8,299.99 | Y | |
| Accessories | | | | | | |
| DXGBF1500GLASS | Rear Glass Pane for See-Through Application (for 60" Opti- | 13 lbs | \$ 579.99 | \$ 579.99 | Y | |
| DVQDLT200QTV22 | Myst Pro GBF Series/GBF1500PRO) | T2 ID2 | 975.99 | 3/3.99 | l i | |

Dimplex Electric Fireplaces Opti-Myst Fireboxes and Cassettes



| Opti-Myst Fireboxes and Cassettes Continued | | | | | | | | |
|---|---|-------------|--------------|-------------|---------|--|--|--|
| CDFI Series | | | | | | | | |
| Item Code | Item Name | Ship Weight | Retail Price | MAP | Stocked | | | |
| 20" Opti-Myst Pro | (Cassette Only) | | | | | | | |
| DXCDFI500PRO | (X-2113053) 20" Opti-Myst Pro Electric Cassette | 24 lbs. | \$ 2,029.99 | \$ 2,029.99 | Υ | | | |
| Accessories | | | | | | | | |
| <u>DXCDFILOG</u> | (X-206176) Logs (for CDFI100 order 2, for CDFI1500 order 3) | 28 lbs. | \$ 359.99 | - | Υ | | | |
| DXCDFI500DWSKIT | Driftwood Logs (for CDFI500) | 6 lbs | \$ 144.99 | - | Υ | | | |
| DXCDFI500BLKRCK | Black Rock Media (for CDFI1500 Models) | 6 lbs | \$ 129.99 | - | Y | | | |
| DXCDFI500RVRCK | River Rock Media (for CDFI500 Models) | 6 lbs | \$ 129.99 | - | Υ | | | |
| Additional Access | ories | | | | | | | |
| DXCDFIPLUMBKIT | (X-206213) Plumbing Kit for Continuous Water Supply | 1 lbs. | \$ 103.99 | - | Υ | | | |
| DXCDFIPLUGKIT | Plug Kit - For CDFI500 models | - | \$ 79.99 | - | Υ | | | |
| DXCDFITMHEAT | Independent Built-in Heater - Can be used independently or can be paired with CDFI1000-PRO or CDFI500-PRO | 8 lbs. | \$ 224.99 | - | Υ | | | |
| DXCDFIBX1000 | 40" Firebox Only w/Heat - REQUIRES (2x) 20" Cassettes (DX2113053/DXCDFI500PRO) - Glass not Included | 75 lbs. | \$ 999.99 | \$ 999.99 | Y | | | |
| DXCDFIBX1500 | 60" Firebox Only w/Heat - REQUIRES (3x) 20" Cassettes (DX2113053/DXCDFI500PRO) - Glass not Included | 99 lbs | \$ 1,649.99 | \$ 1,649.99 | Y | | | |
| DXFG1000 | Pro Box Front Glass Pane for 40" Firebox | 13 lbs. | \$ 349.99 | \$ 349.99 | Υ | | | |
| DXFG1500 | Pro Box Front Glass Pane for 60" Firebox | 9 lbs. | \$ 579.99 | \$ 579.99 | Υ | | | |
| DX00275 | Air Intake Grille | - | \$ 31.99 | - | N | | | |

Dimplex Electric Fireplaces



| Dimplex El | ectric Fireplaces Firebox | | X D | imp | lex ® | 2 |
|------------------|---|------------------|-----------------|-------------|--------------|---|
| Deluxe Built- | In Electric Firebox | | | | | (|
| | Pulsating embers and LED inner glow logs ~ Refractory brid | k lining ~ Therm | nostatic blower | • | | |
| Item Code | Item Name | Ship Weight | Retail Price | MAP | Stocked | |
| 33" Deluxe | | omp to e.g. | | | | |
| DXBF33DXP | (X-781052045781) 33" Deluxe Built-In Electric Firebox - Up to 9,200 BTU's | 75 lbs. | \$ 1,099.99 | - | Υ | |
| Accessories | | | | | | |
| DXBFSDOOR33BLK | Swing Glass Door with Black Accents | 14 lbs. | \$ 427.99 | - | Υ | |
| DXBFDOOR33BLKSM | Black, Single Pane, Bi-Fold Glass Door | 13 lbs. | \$ 279.99 | - | Υ | |
| DXBFGLASS33BLK | Black, Single Pane, Tamperproof Glass Door | 12 lbs. | \$ 289.99 | - | Υ | |
| DXBF4TRIM33 | 4 Piece Black Decorative Trim | 3.5 lbs. | \$ 169.99 | - | Υ | |
| <u>DXBFPLUGE</u> | Plug Kit to Convert to Outlet - 120V Only | 1 lbs. | \$ 79.99 | - | Υ | |
| 39" Deluxe | | | | | | |
| DXBF39DXP | 39" Deluxe Built-In Electric Firebox - Up to 9,200 BTU's | 82 lbs. | \$ 1,329.99 | \$ 1,129.99 | Υ | |
| Accessories | | | | | | |
| DXBFSDOOR39BLK | Swing Glass Door with Black Accents | 14 lbs. | \$ 449.99 | - | Υ | |
| DXBFDOOR39BLKSM | Black, Single Pane, Bi-Fold Glass Door | 18 lbs. | \$ 349.99 | - | Υ | |
| DXBFGLASS39BLK | Black, Single Pane, Tamperproof Glass Door | 24 lbs. | \$ 349.99 | - | Υ | (|
| DXBF4TRIM39 | 4 Piece Black Decorative Trim | 3.8 lbs. | \$ 174.99 | - | Υ | |
| DXBFPLUGE_ | Plug Kit to Convert to Outlet - 120V Only | 1 lbs. | \$ 79.99 | - | Υ | |
| 45" Deluxe | | | | | | |
| DXBF45DXP | 45" Deluxe Built-In Electric Firebox - Up to 9,200 BTU's | 100 lbs. | \$ 1,609.99 | - | Υ | |
| Accessories | | | | | | _ |
| DXBFDOOR45BLKSM | Black, Single Pane, Bi-Fold Glass Door | 18 lbs. | \$ 389.99 | - | Υ | |
| DXBF4TRIM45 | 4 Piece Black Decorative Trim | 3.9 lbs. | \$ 179.99 | - | Υ | (|
| DXBFPLUGE | Plug Kit to Convert to Outlet - 120V Only | 1 lbs. | \$ 79.99 | - | Υ | |

Dimplex Electric Fireplaces
Standard/Slim-Line/Self-Trimming Fireboxes and Standard Insert



| Standard/Slim-Line/Self Trimming Built-In Electric Firebox | | | | | | | | |
|--|---|-------------|----|-------------|-----------|---------|--|--|
| | Flame effect ~ Inner glow logs ~ 3-Stag | ge remote | | | | | | |
| | | | | | | | | |
| Item Code | Item Name | Ship Weight | Re | etail Price | MAP | Stocked | | |
| 39" Standard | | | | | | | | |
| DXBF39STP | 39" Standard Built-In Electric Firebox | 84 lbs. | \$ | 1,239.99 | - | Υ | | |
| Accessories | | | | | | | | |
| DXBFSDOOR39BLK | Swing Glass Door with Black Accents | 14 lbs. | \$ | 449.99 | - | Υ | | |
| DXBFDOOR39BLKSM | Black, Single Pane, Bi-Fold Glass Door | 18 lbs. | \$ | 349.99 | - | Υ | | |
| DXBFGLASS39BLK | Black, Single Pane, Tamperproof Glass Door | 24 lbs. | \$ | 349.00 | - | Υ | | |
| DXBF4TRIM39 | 4 Piece Black Decorative Trim | 3.8 lbs. | \$ | 174.99 | - | Υ | | |
| DXBFPLUGE | Plug Kit to Convert to Outlet - 120V Only | 1 lbs. | \$ | 79.99 | - | Υ | | |
| 33" Slim Line | | | | | | | | |
| DXBFSL33 | 33" Slim Line Built-In Electric Firebox | 64.5 lbs. | \$ | 1,099.99 | \$ 949.99 | Υ | | |
| Accessories | | | | | | | | |
| DXBFSL33DOOR | Black, Single Pane, Tamperproof Glass Door | 13 lbs. | \$ | 139.99 | - | Υ | | |
| DXBFPLUGE | Plug Kit to Convert to Outlet - 120V Only | 1 lbs. | \$ | 79.99 | - | Υ | | |
| 33" Self Trimming | 33" Self Trimming | | | | | | | |
| DXPF2325HG | 25" Self Trimming , Multi-Fire XD Firebox with Acrylic Ice | 46 lbs. | \$ | 599.99 | - | LIMITED | | |
| | LIMITED TO STOCK ON HAND | | Ľ | | | | | |

| Standard Electric Insert | | | | | | | | | |
|---|--|--------------------|------|-----------|-----|---------|--|--|--|
| Flame effect ~ Inner glow logs ~ Thermostat control ~ On/off remote | | | | | | | | | |
| | | | | | | | | | |
| Item Code | Item Name | Ship Weight | Reta | ail Price | MAP | Stocked | | | |
| 23" Standard Ins | sert | | | | | | | | |
| DXDFI2310 | Firebox 23" Insert With LED Log Set, On/Off Remote Control | 28.2 lbs. | \$ | 484.99 | - | Υ | | | |
| Accessories | | | | | | | | | |
| DXDFI23TRIMX | Expandable Trim Kit - Includes Trim and Spark Screen | 15 lbs. | \$ | 309.99 | - | Υ | | | |

Dimplex Electric Fireplaces

Multi-Fire Slim Linear and Winslow Fireplaces



Multi-Fire Slim Linear Electric Fireplace

Multi-Fire SL flame effect ~ Acrylic glass media ~ Media accent colors ~ Customizable flame (speed and color) ~ 14" Glass height and mirror technology for depth ~ Heats up to 1,000 sq. ft. ~ Up to 5,000 BTU's ~ Slim design installs flush into a 2x4 wall ~ Ambient light sensor adjusts firebox lighting ~ Built-in timer ~ Smart self-diagnostics ~ Hardwire or plug-in (not included) ~ Control via remote or Flame Connect app

| Item Code | Item Name | Ship Weight | Retail Price | MAP | Stocked |
|---------------------|--|-------------|--------------|-----|---------|
| 36" Multi-Fire Slim | 1 | | | | |
| DXPLF3614XS | 36" Multi-Fire Slim Linear Electric Fireplace - 37 1/4"W x 3 7/8"D x 19 5/8"H LIMITED TO STOCK ON HAND | 57 lbs. | \$ 1,239.99 | - | LIMITED |
| 42" Multi-Fire Slim | 1 | | | | |
| DXPLF4214XS | 42" Multi-Fire Slim Linear Electric Fireplace - 43 1/4"W x 3 7/8"D x 19 5/8"H LIMITED TO STOCK ON HAND | 64 lbs. | \$ 1,439.99 | - | LIMITED |
| 50" Multi-Fire Slim | 1 | | | | |
| DXPLF5014XS | 50" Multi-Fire Slim Linear Electric Fireplace - 51 1/4"W x 3 7/8"D x 19 5/8"H LIMITED TO STOCK ON HAND | 74 lbs. | \$ 1,649.99 | - | LIMITED |
| 60" Multi-Fire Slim | 1 | | | | |
| DXPLF6014XS | 60" Multi-Fire Slim Linear Electric Fireplace - 61 1/4"W x 3 7/8"D x 19 5/8"H LIMITED TO STOCK ON HAND | 87 lbs. | \$ 1,854.99 | - | LIMITED |
| Accessories | | | | | |
| <u>DXPLFXSPLUG</u> | Plug Kit | 1 lbs. | \$ 79.99 | - | Υ |

Winslow Linear Electric Fireplaces - Wall Mount or Table Top

High contrast flames ~ Interchangeable media bed between the three included options (crystals, logs or pebbles) ~ Eight ember bed colors ~ Timer ~ Hidden controls ~ Remote

| Item Code | Item Name | Ship Weight | Retail Pri | ce MAP | Stocked |
|-------------|---|--------------------|------------|--------|---------|
| 36" Winslow | | | | | |
| DXSWM3520 | 36" Winslow Linear Electric Fireplace - 4,777 BTU's LIMITED TO STOCK ON HAND | 37 lbs. | \$ 499. | 99 - | LIMITED |
| 42" Winslow | | | | | |
| DXSWM4220 | 42" Winslow Linear Electric Fireplace - 4,777 BTU's LIMITED TO STOCK ON HAND | 42 lbs. | \$ 599. | 99 - | LIMITED |
| 48" Winslow | | | | | |
| DXSWM4820 | 48" Winslow Linear Electric Fireplace - 4,777 BTU's LIMITED TO STOCK ON HAND | 50 lbs. | \$ 649. | 99 - | LIMITED |

Faber

E Matrix Electric Fireplaces



E-MatriX Fireboxes (Faber) SPECIAL ORDER ONLY

Opti-Myst water vapour and LED technology ~ Realistic charred log set ~ Water connection (hard plumbed to provide consistent wate flow) ~ Light module (provides pulsating burn on logs for lifelike effect) ~ Sound module (crackling sound) ~ Rear steel wall (solid, dark interior finish) ~ Remote control ~ 32"x26" Firebox size

| Item Code | Item Name | Ship Weight | Retail Price | MAP | Stocke |
|--------------------|---|-------------|---------------------|-------------|--------|
| E-Matrix (Choose I | nstall Configuration) | | | | |
| DXFEF3226L1 | E-MatriX Fireplace (Front Facing/Single Sided) SPECIAL ORDER ONLY | - | \$ 6,699.99 | \$ 6,699.99 | s/o |
| DXFEF3226L2L | E-MatriX Fireplace (Left Facing) SPECIAL ORDER ONLY | - | \$ 6,899.99 | \$ 6,899.99 | S/O |
| DXFEF3226L2R | E-MatriX Fireplace (Right Facing) SPECIAL ORDER ONLY | - | \$ 6,899.99 | \$ 6,899.99 | S/O |
| DXFEF3226L3 | E-MatriX Fireplace (Bay/3-Sided) SPECIAL ORDER ONLY | - | \$ 7,149.99 | \$ 7,149.99 | S/O |

500

Electric Fireplaces

700

Nexfire

Electric Fireplaces



| Nexfire Traditional Electric Fireplace | | | | | | | | | |
|--|---|-------------|--------------|---------|--|--|--|--|--|
| | Must be framed into the wall or installed in a mantel | | | | | | | | |
| | | | | | | | | | |
| Item Code | Item Name | Ship Weight | Retail Price | Stocked | | | | | |
| Unit Body | | | | | | | | | |
| EHEF39 | 39" Electric Fireplace w/Glowing Logs, Brick Effect Liner and Mesh Pull Liner - 4,198 BTU's | 87 lbs. | \$ 1,249.00 | Υ | | | | | |
| Accessories | | | | | | | | | |
| EHEFGLASS | Black Door with Glass | 26.5 lbs. | \$ 349.00 | Υ | | | | | |
| EHEFRC | Remote Control | 1.1 lbs. | \$ 139.00 | Υ | | | | | |
| EHBFPLUGE | Plug Kit, Converts EF39 to Plug-In | 0.5 lbs. | \$ 72.00 | Υ | | | | | |

Nexfire Linear Electric Fireplace

Must be framed into the wall or surface mounted ~ Requires 1 sq. ft. of media for EHEBL34/EHEBL50 and 3 sq. ft. for EHEBL74

| | EHEBE/4 | | | |
|---------------|---|-------------|--------------|---------|
| | | | | |
| Item Code | Item Name | Ship Weight | Retail Price | Stocked |
| Unit Body | | | | |
| EHEBL34 | 34" Linear Electric Fireplace w/On/Off Color Remote and | 39 lbs. | \$ 1,059.00 | Υ |
| ЕПЕВЬЗ4 | Decorative Media - 4,198 BTU's | 39 105. | \$ 1,059.00 | T |
| EHEBL50 | 50" Linear Electric Fireplace w/On/Off Color Remote and | 86.4 lbs. | \$ 1,699.00 | Υ |
| LITEBLOO | Decorative Media - 4,198 BTU's | 00.4 103. | 7 1,055.00 | ' |
| EHEBL74 | 74" Linear Electric Fireplace w/On/Off Color Remote and | 134.5 lbs. | \$ 2,399.00 | Υ |
| LITEBE/4 | Decorative Media - 4,198/8,290 BTU's | 134.3 103. | \$ 2,399.00 | ' |
| Decorative Me | edia | | | |
| EHDG1CLF | Crushed Glass, Clear Frost - 1 Sq. Ft. | 2.5 lbs. | \$ 78.00 | N |
| EHDG1BCR | Crushed Glass, Copper Reflective - 1 Sq. Ft. | 2.5 lbs. | \$ 78.00 | N |
| EHDG1BZR | Crushed Glass, Bronze Reflective - 1 Sq. Ft. | 2.5 lbs. | \$ 78.00 | N |
| EHDG1BKP | Crushed Glass, Black Polished - 1 Sq. Ft. | 2.5 lbs. | \$ 78.00 | N |
| EHDG1BUC | Crushed Glass, Blue Clear - 1 Sq. Ft. | 2.5 lbs. | \$ 78.00 | N |
| EHDG1GC | Droplets, 1/2-in., Glacier Ice - 1 Sq. Ft. | 3 lbs. | \$ 46.00 | N |
| EHDG1NXS | Drops 1-in., Onyx Solid - 1 Sq. Ft. | 3.8 lbs. | \$ 64.00 | N |
| EHDR1FMA | Decorative Rocks Assortment - 1 Sq. Ft. | 1.8 lbs. | \$ 169.00 | N |
| EHDRFPA | Decorative Pebble Assortment - 1/2 Sq. Ft. | 0.5 lbs. | \$ 169.00 | N |
| EHEK1 | Ember Kit - 3 Sq. Ft. | 7 lbs. | \$ 89.00 | Υ |
| EHEKBF | Blacksmith Forge Ember Kit - 8 Sq Ft. | 25 lbs. | \$ 539.00 | N |
| EHEKCK | Kindling Crumble Ember Kit - 8 Sq. Ft. | 25 lbs. | \$ 539.00 | N |
| Accessories | | | | |
| EHEBL34TK | Surround for 34" Linear, Black | 15.8 lbs. | \$ 339.00 | Υ |
| EHEBL50TK | Surround for 50" Linear, Black | 20.5 lbs. | \$ 599.00 | Υ |
| EHEBL74TK | Surround for 74" Linear, Black | 33 lbs. | \$ 799.00 | Υ |
| | | | | |